ZANEEN.

Finish Options

FRISBEE

E10A0079-

base number

DESCRIPTION

Frisbee Pole 900 - 900mm / 35 1/2"

1.To build a product code in our configurator select the specify button on the base model # product page


2. To build a manual product code on this datasheet choose from the options listed below in blue font and add the suffix to the base model #

GENERAL

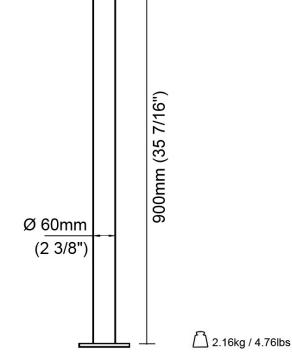
Series: Frisbee		
Brand: Side		
Division: Exterior		
PHYSICAL		
Shape: Cylinder		
Diameter (mm): 60		
Diameter (in): 2 ³ / ₈		
Height (mm): 900		
Height (in): 35 $\frac{7}{16}$		
Weight (kg): 2.16		
Weight (lbs): 4.67		
Fixture Finish: WHI / BLK / GRY / BRN		
Fixture Material: Metal		
RATINGS AND CERTIFICATIONS		

Certified By: Certified for North American Standards

IP rating: IP65







Zaneen Group Inc. © 2024, T 1800-388-3382, F 416-247-9319, www.zaneen.com

Available for International specifications by adding 'INT' at the end of the existing Model #. For assistance on 'custom' specifications, contact zteam@zaneen.com.

In a constant effort to supply the best product, we reserve the right to change specifications or materials without notice. The most recent specification sheets are found at zaneen.com

F

ZANEEN.

FRISBEE

E10A0079-

PROJECT		
ТҮРЕ		
SPECIFIER		
QUANTITY		
DATE		

Zaneen Group Inc. © 2024, T 1800-388-3382, F 416-247-9319, www.zaneen.com

Available for International specifications by adding 'INT' at the end of the existing Model #. For assistance on 'custom' specifications, contact zteam@zaneen.com. In a constant effort to supply the best product, we reserve the right to change specifications or materials without notice. The most recent specification sheets are found at zaneen.com

October 18, 2024, 3:11 am

Page 2/4







FRISBEE


PROJECT			
TYPE			
SPECIFIER			
QUANTITY			
DATE			

Fixture Finish









Digital: Not all screens are calibrated the same, and therefore, colors will appear differently between screens. Physical: When texture is involved, there will be variations in color, character and tone within a product series and between product families.



Available for International specifications by adding 'INT' at the end of the existing Model #. For assistance on 'custom' specifications, contact zteam@zaneen.com. In a constant effort to supply the best product, we reserve the right to change specifications or materials without notice. The most recent specification sheets are found at zaneen.com

ZANEEN.

FRISBEE

LEGEND

PROJECT

TYPE

SPECIFIER QUANTITY

DATE

special LED (upon request) RGB, RGBW, tunable, gold+, meat+, art+, fashion+____ 1 floor-mounted Y pivotable \circledast 1 wall and ceiling: recessed and surface mounted 0 rotating warm dim / natural dimming LED Œ illuminate tilted Î ceiling-mounted and wall-mounted rechargeable battery powered Ø Ţ wall-mounted color of suspension cable fixture with natural vivid LED (upon request) -> \mathbb{Y} omni-directional light distribution 1 length of suspension cable CRI color rendering index Ä direct light distribution Δ reflector degree selection °K) color temperature direct/indirect light distribution s s LM) super spot lumen (luminous flux) Ť Y LM indirect light distribution lens efficacy (lumens per watt) asymmetric light distribution Q UGR Unified Glare Rating (UGR) range from 5-40 lens pack aura light distribution 0 ÷ marine grade (AISI 316 stainless steel) Ă shine ring 9 round wall or ceiling cut-out lacksquareintegrated shine ring with diffuser 1 walk on 5 square wall or ceiling cut-out Ö free individual colors 01-29 . drive on individual colors: 00 (free of charge), 01-25 (extra d the supplied jig specifies the cutout dimensions Ċ DSC Dark Sky Compliance charge) Americans with Disabilities Act (less than 4" off the wall located between 27"-84" from floor) minimum distance (meters) lamp - object (++) luminaire part to be colored (F1) Ġ • Î recessed depth lamp protected against explosion luminaire part to be colored (F2) blown glass using traditional methods by master € ceiling thickness in mm luminaire part to be colored (F3) Å glass blower T ceiling thickness selection luminaire part to be colored (F4) 1) acoustic material dimmable DP (phase), DV (0-10V), DD (dali), DS Direction class l, protection insulation luminaire part to be colored (F5)

	(step-dim)		idifilialle part to be colored (15)		protection class i, protection insulation
6	included or excluded LED driver/transformer/ control gear		color of 3-circuit adaptor		protection class II, protection insulation
r	separately switchable	\odot	indirect diffuser		ETL Certified to UL and CSA Standards
シ	sensor	D	direct diffuser	c(H) us	UL Certified to UL and CSA Standards
	remote control	\odot	ball-proof (upon request)	(CSA Certified to UL and CSA Standards
2	available upon request	U	accessory	Z	Certified for North American Standards
-					

IP RATING

IP20	protected against ingress of solid bodies greater than 12.5mm (finger)
IP33	protected against ingress of solid bodies greater than 2.5mm protected against sprays of water up to 60 degrees from the vertical (rain)
IP40	protected against ingress of solid bodies greater than 1mm (wire) no protection against the ingress of moisture
IP43	protected against ingress of solid bodies greater than 1mm (wire) protected against sprays of water up to 60 degrees from the vertical (rain)
IP44	protected against ingress of solid bodies greater than 1mm (wire) protected against water splashed from all directions
IP54	protected against limited ingress of dust (wet rooms/covered outdoor areas) protected against water splashed from all directions
1965	protected against ingress of dust protected against jets of water
1966	protected against ingress of dust protected against powerful jets of water or heavy seas
IP67	protected against ingress of dust protected against immersion of water between 15cm - 1m for 30 minutes
IP68	protected against ingress of dust protected against immersion of water under pressure for long periods

IK RATING

КО1	protected against 0.14 joules impact (equivalent to 0.25kg mass dropped from 56mm above the surface)
IK02	protected against 0.2 joules impact (equivalent to 0.25kg mass dropped from 80mm above the surface)
КОЗ	protected against 0.35 joules impact (equivalent to 0.25kg mass dropped from 140mm above the surface)
КО4	protected against 0.5 joules impact (equivalent to 0.25kg mass dropped from 200mm above the surface)
КО5	protected against 0.7 joules impact (equivalent to 0.25kg mass dropped from 280mm above the surface)
1606	protected against 1 joules impact (equivalent to 0.25kg mass dropped from 400mm above the surface)
IK07	protected against 2 joules impact (equivalent to 0.5kg mass dropped from 400mm above the surface)
КОВ	protected against 5 joules impact (equivalent to 1.7kg mass dropped from 300mm above the surface)
1609	protected against 10 joules impact (equivalent to 5.0kg mass dropped from 200mm above the surface)
IK10	protected against 20 joules impact (equivalent to 5.0kg mass dropped from 400mm above the surface)

Available for International specifications by adding 'INT' at the end of the existing Model #. For assistance on 'custom' specifications, contact zteam@zaneen.com.