# **ZANEEN**®

# **ARENA SUSPENSION**

# D81693-

base number

Finish Options

1.To build a product code in our configurator select the specify button on the base model # product page

2. To build a manual product code on this datasheet choose from the options listed below in blue font and add the suffix to the base model #

CENTRAL	
Series: Arena	
Brand: Panzeri	
Division: Design	
Mounting Type: Suspension	
Mounting Location: Ceiling	
Cubcatagona Dondant	

Subcategory: Pendant
PHYSICAL
Shape: Round
Diameter (mm): 980
Diameter (in): 38 % 16
Height (mm): 53
Height (in): 2 ½
Max. Overall Height (mm): 5053
Max. Overall Height (in): 198 $^{15}\!\!/_{16}$
Light Distribution: Direct / Indirect
Weight (kg): 4.82
Weight (lbs): 10.63
Diffuser: Polycarbonate - Opal
Fixture Finish: WHI / BLK / BRZ / MBR / TIM
Fixture Material: Aluminum

ELECTRICAL
Lamp Type: LED
Input Wattage (W): 94.26
Total Output Wattage (W): 44.3 / 36.46 (Spots)
Dimming: Non-Dimmable / 0-10V Dimming
Driver Included: Yes
Driver Location: Integrated
Driver Type: Constant Current - Universal Constant Voltage - Universal
Driver Class: Class 2
Input Voltage (V): 120 - 277

Cable Details: Transparent PVC 5000mm / 196 7/8"

Output Voltage (V): 24 Constant Current (MA): 1050

LED
Color Temperature (°K): 2700
Max. Delivered Lumen (lm): 6732
Nominal Lumen (lm): 9840
CRI: >90 CRI
Efficiency (%): 68.4
Lamp Life (hrs): 60000
OPTICAL

#### OPTICAL

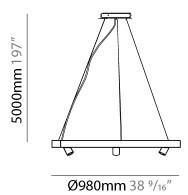
Beam Angle: 30 Adjustability: Tilting and rotating

#### **RATINGS AND CERTIFICATIONS**

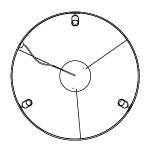
Certified By: Certified for North American Standards IP rating: IP40











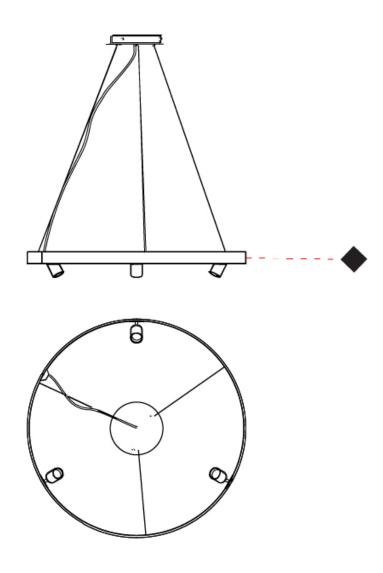






D81693-

PROJECT	
ТҮРЕ	
SPECIFIER	
QUANTITY	
DATE	







# D81694-

base number

Options

1.To build a product code in our configurator select the specify button on the base model # product page

2. To build a manual product code on this datasheet choose from the options listed below in blue font and add the suffix to the base model #

#### **GENERAL**

Series: Arena Brand: Panzeri Division: Design Mounting Type: Suspension Mounting Location: Ceiling

Subcategory: Pendant **PHYSICAL** Shape: Round Diameter (mm): 1470 Diameter (in): 57  $\frac{7}{8}$ Height (mm): 53 Height (in): 2 1/16 Max. Overall Height (mm): 5053 Max. Overall Height (in): 198 15/16 Light Distribution: Direct / Indirect Weight (kg): 7.52 Weight (lbs): 16.58 Diffuser: Polycarbonate - Opal Fixture Finish: WHI / BLK / BRZ / MBR / TIM Fixture Material: Aluminum

### **ELECTRICAL**

Lamp Type: LED Input Wattage (W): 131.85 Total Output Wattage (W): 67.3 / 48.36 (Spots) Dimming: Non-Dimmable / 0-10V Dimming Driver Included: Yes Driver Location: Integrated Driver Type: Constant Current - Universal Constant Voltage - Universal Driver Class: Class 2 Input Voltage (V): 120 - 277

Cable Details: Transparent PVC 5000mm / 196 7/8"

#### LED

Output Voltage (V): 24 Constant Current (MA): 1400

Color Temperature (°K): 2700 Max. Delivered Lumen (lm): 9675 Nominal Lumen (lm): 140665 CRI: >90 CRI Efficiency (%): 68.4 Lamp Life (hrs): 60000

## OPTICAL

Beam Angle: 30 Adjustability: Tilting and rotating

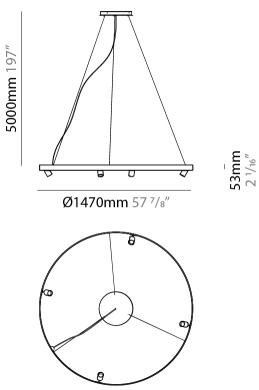
#### **RATINGS AND CERTIFICATIONS**

Certified By: Certified for North American Standards

IP rating: IP40

PROJECT			
TYPE			
SPECIFIER			
QUANTITY			
DATE			



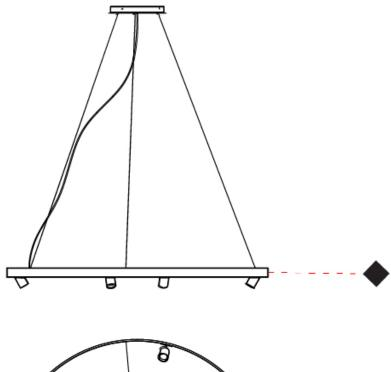


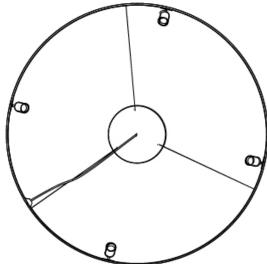




D81694-

PROJECT			
TYPE			
SPECIFIER			
QUANTITY			
DATE			







# ZANEEN

# **ARENA SUSPENSION**

# D81695-

base number

Options

1.To build a product code in our configurator select the specify button on the base model # product page

2. To build a manual product code on this datasheet choose from the options listed below in blue font and add the suffix to the base model #

#### **GENERAL**

Series: Arena Brand: Panzeri Division: Design Mounting Type: Suspension Mounting Location: Ceiling

Subcategory: Pendant **PHYSICAL** Shape: Round Diameter (mm): 1940 Diameter (in): 76  $\frac{3}{8}$ Height (mm): 53 Height (in): 2 1/16 Max. Overall Height (mm): 5053 Max. Overall Height (in): 198 15/16 Light Distribution: Direct / Indirect Weight (kg): 8.80 Weight (lbs): 19.40 Diffuser: Polycarbonate - Opal Fixture Finish: WHI / BLK / BRZ / MBR / TIM Fixture Material: Aluminum

### **ELECTRICAL**

Lamp Type: LED Input Wattage (W): 160 Total Output Wattage (W): 73.6 / 60.76 (Spots) Dimming: Non-Dimmable / 0-10V Dimming Driver Included: Yes Driver Location: Integrated Driver Type: Constant Current - Universal Constant Voltage - Universal Driver Class: Class 2 Input Voltage (V): 120 - 277 Output Voltage (V): 24

Cable Details: Transparent PVC 5000mm / 196 7/8"

## LED

Color Temperature (°K): 2700 Max. Delivered Lumen (lm): 12618 Nominal Lumen (lm): 18290 CRI: >90 CRI Efficiency (%): 68.4 Lamp Life (hrs): 60000

## OPTICAL


Beam Angle: 30 Adjustability: Tilting and rotating

Constant Current (MA): 350

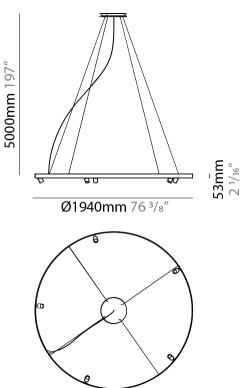
#### **RATINGS AND CERTIFICATIONS**

Certified By: Certified for North American Standards

IP rating: IP40







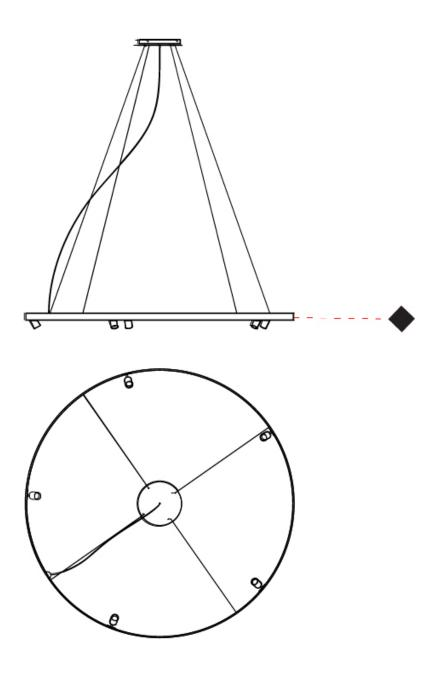




D81695-

PROJECT
TYPE

SPECIFIER
QUANTITY
DATE







# **ARENA**

PROJECT		
TYPE		
SPECIFIER		
QUANTITY		
DATE		

#### **Fixture Finish**











**Digital:** Not all screens are calibrated the same, and therefore, colors will appear differently between screens. **Physical:** When texture is involved, there will be variations in color, character and tone within a product series and between product families.





# **ARENA**

PROJECT
TYPE
SPECIFIER
QUANTITY
DATE

# **LEGEND**

Т		_			special LED (upon request) RGR_RGRW_tunable
	floor-mounted	¥	pivotable	⊛	special LED (upon request) RGB, RGBW, tunable, gold+, meat+, art+, fashion+
7	wall and ceiling: recessed and surface mounted	S	rotating	0	warm dim / natural dimming LED
$\uparrow$	ceiling-mounted and wall-mounted	Œ	illuminate tilted	0	rechargeable battery powered
$\rightarrow$	wall-mounted	I	color of suspension cable	THESE	fixture with natural vivid LED (upon request)
Y	omni-directional light distribution	↓	length of suspension cable	CRI	color rendering index
	direct light distribution		reflector degree selection	<b>(K)</b>	color temperature
X	direct/indirect light distribution	s s	super spot	(LM)	lumen (luminous flux)
Y	indirect light distribution	*	lens	₩ <u></u>	efficacy (lumens per watt)
	asymmetric light distribution	$\otimes$	lens pack	UGR	Unified Glare Rating (UGR) range from 5-40
X	aura light distribution	0	shine ring	*	marine grade (AISI 316 stainless steel)
R	round wall or ceiling cut-out	0	integrated shine ring with diffuser	3	walk on
7	square wall or ceiling cut-out		free individual colors 01-29	<b>②</b>	drive on
4	the supplied jig specifies the cutout dimensions	Ĉ	individual colors: 00 (free of charge), 01-25 (extra charge)	DSC	Dark Sky Compliance
<b>□+,</b> +	minimum distance (meters) lamp - object	<b>•</b>	luminaire part to be colored (F1)	Ġ	Americans with Disabilities Act (less than 4" off the wall located between 27"-84" from floor)
$\hat{\pm}$	recessed depth	lack	luminaire part to be colored (F2)		lamp protected against explosion
<b></b>	ceiling thickness in mm		luminaire part to be colored (F3)		blown glass using traditional methods by master glass blower
1	ceiling thickness selection		luminaire part to be colored (F4)	<b>♦</b> ®	acoustic material
	dimmable DP (phase), DV (0-10V), DD (dali), DS (step-dim)	•	luminaire part to be colored (F5)		protection class I, protection insulation
<b>₹</b>	included or excluded LED driver/transformer/ control gear	•	color of 3-circuit adaptor		protection class II, protection insulation
8	separately switchable	$\odot$	indirect diffuser	. <b>(1)</b>	ETL Certified to UL and CSA Standards
<b>9</b>	sensor	O	direct diffuser	։ (Մ) ու	UL Certified to UL and CSA Standards
	remote control	1	ball-proof (upon request)	<b>(1)</b>	CSA Certified to UL and CSA Standards
9	available upon request	0	accessory	<b>(Z</b> )	Certified for North American Standards

# **IP RATING**

IP20	protected against ingress of solid bodies greater than 12.5mm (finger)
IP33	protected against ingress of solid bodies greater than 2.5mm protected against sprays of water up to 60 degrees from the vertical (rain)
IP40	protected against ingress of solid bodies greater than 1mm (wire) no protection against the ingress of moisture
IP43	protected against ingress of solid bodies greater than 1mm (wire) protected against sprays of water up to 60 degrees from the vertical (rain)
IP44	protected against ingress of solid bodies greater than 1mm (wire) protected against water splashed from all directions
IP54	protected against limited ingress of dust (wet rooms/covered outdoor areas) protected against water splashed from all directions
IP65	protected against ingress of dust protected against jets of water
IP66	protected against ingress of dust protected against powerful jets of water or heavy seas
IP67	protected against ingress of dust protected against immersion of water between 15cm - 1m for 30 minutes
IP68	protected against ingress of dust protected against immersion of water under pressure for long periods

# **IK RATING**

above the surface)

above the surface)

IK03	protected against 0.35 joules impact (equivalent to 0.25kg mass dropped from 140mm above the surface)
IK04	protected against 0.5 joules impact (equivalent to 0.25kg mass dropped from 200mm above the surface)
IK05	protected against 0.7 joules impact (equivalent to 0.25kg mass dropped from 280mm above the surface)
IKO6	protected against 1 joules impact (equivalent to 0.25kg mass dropped from 400mm above the surface)
IK07	protected against 2 joules impact (equivalent to 0.5kg mass dropped from 400mm above the surface)
IKOB	protected against 5 joules impact (equivalent to 1.7kg mass dropped from 300mm above the surface)
IK09	protected against 10 joules impact (equivalent to 5.0kg mass dropped from 200mm above the surface)
IK10	protected against 20 joules impact (equivalent to 5.0kg mass dropped from 400mm above the surface) $$

protected against 0.14 joules impact (equivalent to 0.25kg mass dropped from 56mm

protected against 0.2 joules impact (equivalent to 0.25kg mass dropped from 80mm