

# **BIONIQ ROUND ADJUSTABLE TRIMLESS**

A35188	-		-	-
base number	LED	Color	Finishes	Ceiling
	Dimming	Temperature	(Diamond)	Thickness

1.To build a product code in our configurator select the specify button on the base model # product page

2. To build a manual product code on this datasheet choose from the options listed below in blue font and add the suffix to the base model #

#### **GENERAL**

Series: Bioniq	
Subseries: Bioniq Round Adjustable	
Brand: Prolicht	
Division: Architectural	
Mounting Type: Trimless	
Mounting Location: Ceiling	
Subcategory: Downlight	

Mounting Location: Ceiling
Subcategory: Downlight
PHYSICAL
Shape: Round
Diameter (mm): 136
Diameter (in): 5 $\frac{3}{8}$
Height (mm): 136
Height (in): 5 <sup>3</sup> / <sub>8</sub>
Ceiling Thickness (mm): 10 / 12.5 / 15 / 25
Ceiling Thickness (in): 3/8 or 1/2 or 9/16 or 1
Min. Recessing Depth (mm): 150
Min. Recessing Depth (in): 5 1/8
Light Distribution: Adjustable / Downlight
Weight (kg): 1.02
Weight (lbs): 2.24

Fixture Finish: SSR / BKV / CWI / CRY / HAB / LAG / UFT / ITA / RUA / RUR / MIC / FTG / MYG / TWT / LOD / PUS / FRO / FUP / KIA / POP / BLS / SPG / MEY / GOH / GUM / CHC / COM / ABZ / JAG / OBR / MOS / ROR

Fixture Material: Aluminum Die Cast
Cut-out Measurements: 🛭 140mm / 5 1/2"
Upon Request: Unique Ceiling Thickness

# ELECTRICAL

Lamp Type: LED (Zhaga Standard)

Input Wattage (W): 13.2 / 16.5

Total Output Wattage (W): 12.1 / 14.7

Dimming: Tri-Mode (Non-Dimming and Phase Dimming (120Vac only) and 0-10V Dimming)

Driver Included: No

Driver Location: Recessed Housing

Driver Type: Constant Current - Universal

Driver Class: Class 2

Housing: See components

Input Voltage (V): 120 - 277

Constant Current (MA): 350

## LED

Number of LEDs: 1

Color Temperature (°K): 2700 / 3000 / 3500 / 4000

Max. Delivered Lumen (lm): 870 / 970 / 1038 / 1060

Nominal Lumen (lm): 960 / 1070 / 1156 / 1180

CRI: >90 CRI

Efficiency (%): 90.5

Lamp Life (hrs): 50000

Upon Request: RGB-W Tunable White Special Color Temperature

Special LED

OPTICAL

Reflector°: 10 Beam Angle: Narrow

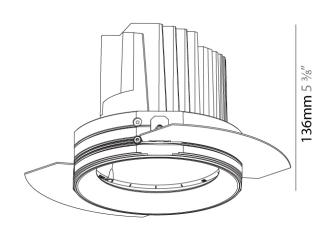
Adjustability: Rotational 355°; Tilt 30°

Upon Request: Special Beam Angles

RATINGS AND CERTIFICATIONS 382, F 416-247-9319, www.zaneen.com

PROJECT
TYPE
SPECIFIER
QUANTITY
DATE





Ø 136mm 5 3/8"





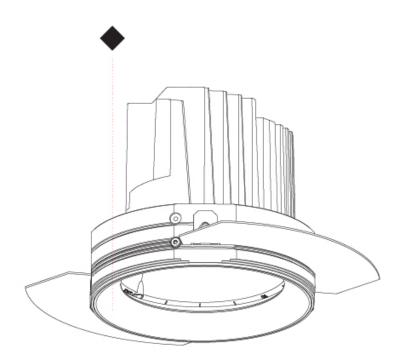
Page 1/20



# **BIONIQ ROUND ADJUSTABLE TRIMLESS**

A35188-

PROJECT			
TYPE			
SPECIFIER			
QUANTITY			
DATE			







# **BIONIQ ROUND SEMI ADJUSTABLE TRIMLESS**

A35209	-	-	-	-
base number	LED	Color	Finishes	Ceiling

1.To build a product code in our configurator select the specify button on the base model # product page

2. To build a manual product code on this datasheet choose from the options listed below in blue font and add the suffix to the base model #

#### **GENERAL**

Series: Bioniq	
Subseries: Bioniq Round Semi Adjustable	
Brand: Prolicht	
Division: Architectural	
Mounting Type: Trimless	
Mounting Location: Ceiling	
Subcategory: Downlight	

Mounting Location: Ceiling
Subcategory: Downlight
PHYSICAL
Shape: Round
Diameter (mm): 136
Diameter (in): 5 3/8
Height (mm): 136
Height (in): 5 3/8
Ceiling Thickness (mm): 10 / 12.5 / 15 / 25
Ceiling Thickness (in): 3/8 or 1/2 or 9/16 or 1
Min. Recessing Depth (mm): 150
Min. Recessing Depth (in): 5 $\frac{7}{4}$
Light Distribution: Adjustable / Downlight
Weight (kg): 1.04
Weight (lbs): 2.29
F F I

Fixture Finish: SSR / BKV / CWI / CRY / HAB / LAG / UFT / ITA / RUA / RUR / MIC / FTG / MYG / TWT / LOD / PUS / FRO / FUP / KIA / POP / BLS / SPG / MEY / GOH / GUM / CHC / COM / ABZ / JAG / OBR / MOS / ROR

Fixture Material: Aluminum Die Cast Cut-out Measurements: 

□ 140mm / 5 1/2" Upon Request: Unique Ceiling Thickness

## **ELECTRICAL**

Lamp Type: LED (Zhaga Standard) Input Wattage (W): 13.2 / 16.5 Total Output Wattage (W): 12.1 / 14.7 Dimming: Tri-Mode (Non-Dimming and Phase Dimming (120Vac only) and 0-10V Dimming) Driver Included: No Driver Location: Recessed Housing Driver Type: Constant Current - Universal Driver Class: Class 2 Housing: See components Input Voltage (V): 120 - 277

# LED

## Number of LEDs: 1

Constant Current (MA): 350

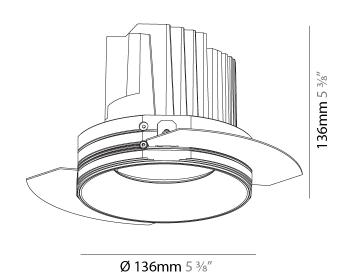
Color Temperature (°K): 2700 / 3000 / 3500 / 4000 Max. Delivered Lumen (lm): 870 / 970 / 1038 / 1060 Nominal Lumen (lm): 960 / 1070 / 1156 / 1180 CRI: >90 CRI Efficiency (%): 90.5 Lamp Life (hrs): 50000 Upon Request: RGB-W Tunable White Special Color Temperature Special LED

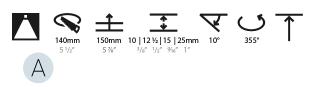
## OPTICAL

Reflector°: 10 Adjustability: Rotational 355°; Tilt 10° Upon Request: Special Beam Angles

**PROJECT** TYPE SPECIFIER QUANTITY DATE







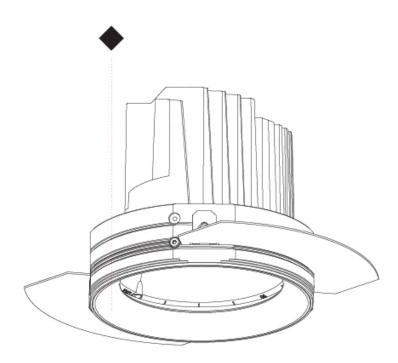
Page 3/20



# **BIONIQ ROUND SEMI ADJUSTABLE TRIMLESS**

A35209-

PROJECT		
TYPE		
SPECIFIER		
QUANTITY		
DATE		







**TRIMLESS** 

A35215	•	-	-	-	-	-
base number	LED	Color	Finishes	Finishes	Finishes	Ceiling

1.To build a product code in our configurator select the specify button on the base model # product page

2. To build a manual product code on this datasheet choose from the options listed below in blue font and add the suffix to the base model #

#### **GENERAL**

Series: Bioniq
Subseries: Bioniq Square Adjustable Comfort
Brand: Prolicht
Division: Architectural
Mounting Type: Trimless
Mounting Location: Ceiling
Subcategory: Downlight
Mounting Location: Ceiling

PHYSICAL	
Shape: Square	
Length (mm): 106	
Length (in): 4 <sup>3</sup> / <sub>16</sub>	
Width (mm): 106	
Width (in): 4 <sup>3</sup> / <sub>16</sub>	
Height (mm): 134	
Height (in): 5 1/4	
Ceiling Thickness (mm): 10 / 12.5 / 15 / 25	

Ceiling Thickness (in): 3/8 or 1/2 or 9/16 or 1

Min. Recessing Depth (mm): 150

Min. Recessing Depth (in):  $5\frac{7}{8}$ 

Light Distribution: Adjustable / Downlight

Weight (kg): 0.655

Weight (lbs): 1.44

Fixture Finish: SSR / BKV / CWI / CRY / HAB / LAG / UFT / ITA / RUA / RUR / MIC / FTG / MYG / TWT / LOD / PUS / FRO / FUP / KIA / POP / BLS / SPG / MEY / GOH / GUM / CHC / COM / ABZ / JAG / OBR / MOS / ROR

Fixture Material: Aluminum Die Cast

Cut-out Measurements: 120mm / 4 3/4" x 120mm / 4 3/4" Upon Request: Unique Ceiling Thickness

### **ELECTRICAL**

Lamp Type: LED (Zhaga Standard)

Input Wattage (W): 13.2 / 16.5

Total Output Wattage (W): 12.1 / 14.7

Dimming: Tri-Mode (Non-Dimming and Phase Dimming (120Vac only) and 0-10V Dimming)

Driver Included: No

Driver Location: Recessed Housing

Driver Type: Constant Current - Universal

Driver Class: Class 2

Housing: See components

Input Voltage (V): 120 - 277

Constant Current (MA): 350

### LED

## Number of LEDs: 1

Color Temperature (°K): 2700 / 3000 / 3500 / 4000

Max. Delivered Lumen (lm): 850 / 950 / 1019 / 1040

Nominal Lumen (lm): 960 / 1070 / 1156 / 1180

CRI: >90 CRI

Efficiency (%): 88.5

Lamp Life (hrs): 50000

Upon Request: RGB-W Tunable White Special Color Temperature Special LED

# OPTICAL

Reflector°: 10

Adjustability: Rotational 355°; Tilt 30°

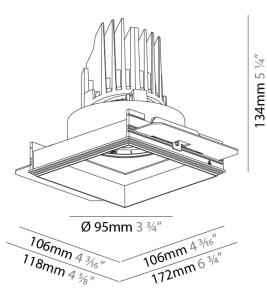
Upon Request: Special Beam Angles

**₹ዶዋተ፣ቡ** ፍታ **ኤክስ**ታር ድድሞ የተመረጃ ተመሰለት የተመሰለት የተመሰለት



**PROJECT** TYPE SPECIFIER

QUANTITY DATE







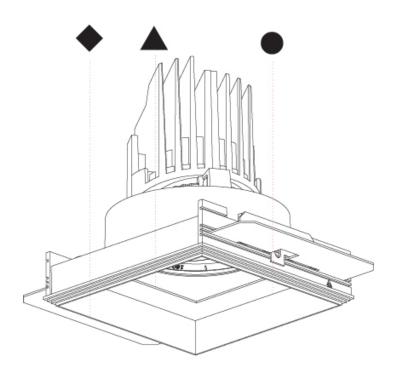
Page 5/20



**TRIMLESS** 

A35215-

PROJECT	
ТҮРЕ	
SPECIFIER	
QUANTITY	_
DATE	







A35233-

base	10.11	 h.

Temperature (Diamond)

1.To build a product code in our configurator select the specify button on the base model # product page

2. To build a manual product code on this datasheet choose from the options listed below in blue font and add the suffix to the base model #

#### GENERAL

Series: Bioniq Subseries: Bioniq Round Adjustable Brand: Prolicht Division: Architectural Mounting Type: Recessed Mounting Location: Ceiling

Subcategory: Downlight **PHYSICAL** Shape: Round Diameter (mm): 139 Diameter (in): 5 1/2 Height (mm): 137 Height (in): 5 \( \frac{3}{8} \) Ceiling Thickness (mm): 10 / 12.5 / 15 Ceiling Thickness (in): 3/8 or 1/2 or 9/16 Min. Recessing Depth (mm): 150 Min. Recessing Depth (in):  $5\frac{7}{8}$ Light Distribution: Adjustable / Downlight Weight (kg): 0.805 Weight (lbs): 1.77

Fixture Finish: SSR / BKV / CWI / CRY / HAB / LAG / UFT / ITA / RUA / RUR / MIC / FTG / MYG / TWT / LOD / PUS / FRO / FUP / KIA / POP / BLS / SPG / MEY / GOH / GUM / CHC / COM / ABZ / JAG / OBR / MOS / ROR

Fixture Material: Aluminum Die Cast Cut-out Measurements: 130mm / 5 1/8"

## **ELECTRICAL**

Lamp Type: LED (Zhaga Standard) Input Wattage (W): 13.2 / 16.5 Total Output Wattage (W): 12 / 14 Dimming: Tri-Mode (Non-Dimming and Phase Dimming (120Vac only) and 0-10V Dimming) Driver Included: No Driver Location: Recessed Housing Driver Type: Constant Current - Universal Driver Class: Class 2 Housing: See components Input Voltage (V): 120 - 277

Number of LEDs: 1

Constant Current (MA): 350

Color Temperature (°K): 2700 / 3000 / 3500 / 4000 Max. Delivered Lumen (lm): 870 / 970 / 1039 / 1060 Nominal Lumen (lm): 960 / 1070 / 1156 / 1180 CRI: >90 CRI Efficiency (%): 0.905 Lamp Life (hrs): 50000

## OPTICAL

Reflector°: 10 Optic°: Lens Pack - No Lens Adjustability: Rotational 355°; Tilt 30°

## **RATINGS AND CERTIFICATIONS**

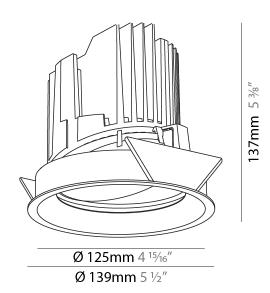
Certified By: CSA Certified to UL and CSA Standards

IP rating: IP20

Zaneen Group Inc. © 2024, T 1800-388-3382, F 416-247-9319, www.zaneen.com

**PROJECT** TYPE SPECIFIER QUANTITY DATE

























A35233-

PROJECT	
ТҮРЕ	_
SPECIFIER	_
QUANTITY	_
DATE	_







A35245-

base number

Color Finishes
Temperature (Diamond)

1.To build a product code in our configurator select the specify button on the base model # product page

2. To build a manual product code on this datasheet choose from the options listed below in blue font and add the suffix to the base model #

#### **GENERAL**

Series: Bioniq
Subseries: Bioniq Round Adjustable
Brand: Prolicht
Division: Architectural
Mounting Type: Recessed
Mounting Location: Ceiling
Subcategory: Downlight

Subcategory: Downlight

PHYSICAL

Shape: Round

Diameter (mm): 139

Diameter (in): 5 ½

Height (mm): 137

Height (in): 5 ¾

Ceiling Thickness (mm): 10 / 12.5 / 15

Ceiling Thickness (in): 3/8 or 1/2 or 9/16

Min. Recessing Depth (mm): 150

Min. Recessing Depth (in): 5 ¾

Light Distribution: Adjustable / Downlight

Weight (kg): 0.849

Weight (lbs): 1.87

Fixture Finish: SSR / BKV / CWI / CRY / HAB / LAG / UFT / ITA / RUA / RUR / MIC / FTG / MYG / TWT / LOD / PUS / FRO / FUP / KIA / POP / BLS / SPG / MEY / GOH / GUM / CHC / COM / ABZ / JAG / OBR / MOS / ROR

Fixture Material: Aluminum Die Cast Cut-out Measurements: 130mm / 5 1/8"

## **ELECTRICAL**

Lamp Type: LED (Zhaga Standard)
Input Wattage (W): 13.2 / 16.5

Total Output Wattage (W): 12 / 14

Dimming: Tri-Mode (Non-Dimming and Phase Dimming (120Vac only) and 0-10V Dimming)

Driver Included: No

Driver Location: Recessed Housing

Driver Type: Constant Current - Universal

Driver Class: Class 2

Housing: See components

Input Voltage (V): 120 - 277

### LED

Number of LEDs: 1

Constant Current (MA): 350

Color Temperature (°K): 2700 / 3000 / 3500 / 4000

Max. Delivered Lumen (lm): 810 / 900 / 970 / 990

Nominal Lumen (lm): 960 / 1070 / 1156 / 1180

CRI: >90 CRI

Efficiency (%): 0.905

Lamp Life (hrs): 50000

### OPTICAL

Reflector°: 10 Adjustability: Rotational 355°; Tilt 30°

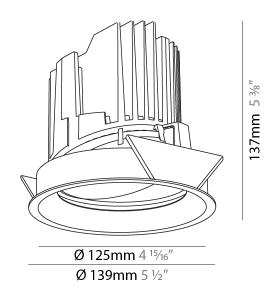
# **RATINGS AND CERTIFICATIONS**

Certified By: Certified for North American Standards

IP rating: IP54

























A35245-

PROJECT		
TYPE		
SPECIFIER		
QUANTITY		
DATE		







		^	^	

base number

Color	Finishes
Temperature	(Diamond)

1.To build a product code in our configurator select the specify button on the base model # product page

2. To build a manual product code on this datasheet choose from the options listed below in blue font and add the suffix to the base model #

#### **GENERAL**

Series: Bioniq	
Subseries: Bioniq Round Semi Adjustable	
Brand: Prolicht	
Division: Architectural	
Mounting Type: Recessed	
Mounting Location: Ceiling	
Code and a man Decomplish t	

Subcategory: Downlight
PHYSICAL
Shape: Round
Diameter (mm): 139
Diameter (in): 5 ½
Height (mm): 137
Height (in): 5 3/8
Ceiling Thickness (mm): 10 / 12.5 / 15
Ceiling Thickness (in): 3/8 or 1/2 or 9/16
Min. Recessing Depth (mm): 150
Min. Recessing Depth (in): 5 1/8
Light Distribution: Adjustable / Downlight
Weight (kg): 0.814
Weight (lbs): 1.79

Fixture Finish: SSR / BKV / CWI / CRY / HAB / LAG / UFT / ITA / RUA / RUR / MIC / FTG / MYG / TWT / LOD / PUS / FRO / FUP / KIA / POP / BLS / SPG / MEY / GOH / GUM / CHC / COM / ABZ / JAG / OBR / MOS / ROR

Fixture Material: Aluminum Die Cast Cut-out Measurements: 130mm / 5 1/8"

# ELECTRICAL

Lamp Type: LED (Zhaga Standard)
Input Wattage (W): 13.2 / 16.5

Total Output Wattage (W): 12 / 14

Dimming: Tri-Mode (Non-Dimming and Phase Dimming (120Vac only) and 0-10V Dimming)

Driver Included: No

Driver Location: Recessed Housing

Driver Type: Constant Current - Universal

Driver Class: Class 2

Housing: See components

Input Voltage (V): 120 - 277

### LED

Number of LEDs: 1

Constant Current (MA): 350

Color Temperature (°K): 2700 / 3000 / 3500 / 4000

Max. Delivered Lumen (lm): 870 / 970 / 1039 / 1060

Nominal Lumen (lm): 960 / 1070 / 1156 / 1180

CRI: >90 CRI

Efficiency (%): 90.5

Lamp Life (hrs): 50000

# OPTICAL

Reflector°: 10 Adjustability: Rotational 355°; Tilt 10°

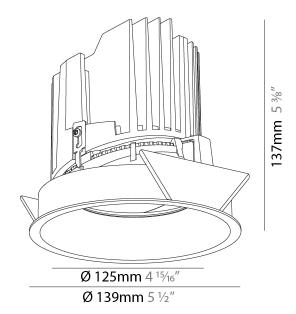
# RATINGS AND CERTIFICATIONS

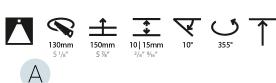
Certified By: Certified for North American Standards

IP rating: IP20











A35299-

PROJECT	
ТҮРЕ	
SPECIFIER	
QUANTITY	
DATE	







A35311-

base	nu	m	h	,

Color	Finishes
Temperature	(Diamond)

1.To build a product code in our configurator select the specify button on the base model # product page

2. To build a manual product code on this datasheet choose from the options listed below in blue font and add the suffix to the base model #

#### **GENERAL**

Series: Bioniq
Subseries: Bioniq Round Semi Adjustable
Brand: Prolicht
Division: Architectural
Mounting Type: Recessed
Mounting Location: Ceiling
Subcategory: Downlight

oubcategor), bonning.ic
PHYSICAL
Shape: Round
Diameter (mm): 139
Diameter (in): 5 ½
Height (mm): 137
Height (in): 5 <sup>3</sup> / <sub>8</sub>
Ceiling Thickness (mm): 10 / 12.5 / 15
Ceiling Thickness (in): 3/8 or 1/2 or 9/16
Min. Recessing Depth (mm): 150
Min. Recessing Depth (in): 5 1/8
Light Distribution: Adjustable / Downlight
Weight (kg): 0.851
Weight (lbs): 1.88

Fixture Finish: SSR / BKV / CWI / CRY / HAB / LAG / UFT / ITA / RUA / RUR / MIC / FTG / MYG / TWT / LOD / PUS / FRO / FUP / KIA / POP / BLS / SPG / MEY / GOH / GUM / CHC / COM / ABZ / JAG / OBR / MOS / ROR

Fixture Material: Aluminum Die Cast Cut-out Measurements: 130mm / 5 1/8"

## **ELECTRICAL**

Lamp Type: LED (Zhaga Standard) Input Wattage (W): 13.2 / 16.5 Total Output Wattage (W): 12 / 14 Dimming: Tri-Mode (Non-Dimming and Phase Dimming (120Vac only) and 0-10V Dimming) Driver Included: No Driver Location: Recessed Housing Driver Type: Constant Current - Universal Driver Class: Class 2 Housing: See components Input Voltage (V): 120 - 277 Constant Current (MA): 350

Number of LEDs: 1

Color Temperature (°K): 2700 / 3000 / 3500 / 4000 Max. Delivered Lumen (lm): 810 / 900 / 970 / 990 Nominal Lumen (lm): 960 / 1070 / 1156 / 1180 CRI: >90 CRI Efficiency (%): 0.905 Lamp Life (hrs): 50000


# OPTICAL

Reflector°: 10 Adjustability: Rotational 355°; Tilt 10°

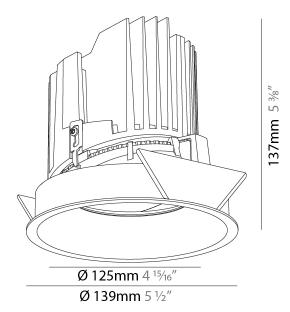
# **RATINGS AND CERTIFICATIONS**

Certified By: Certified for North American Standards

IP rating: IP54





















A35311-

ROJECT
YPE
PECIFIER
DUANTITY
ATE







**RECESSED** 

A35365		-	-	-
base number	Color	Finishes	Finishes	Finishes
	Temperature	(Diamond)	(Triangle)	(Circle)

- 1.To build a product code in our configurator select the specify button on the base model # product page
- 2. To build a manual product code on this datasheet choose from the options listed below in blue font and add the suffix to the base model #

Series: Bioniq	
Subseries: Bioniq Square Adjustable Comfort	
Brand: Prolicht	
Division: Architectural	

Mounting Type: Recessed

Mounting Type: Necessed
Mounting Location: Ceiling
Subcategory: Downlight
PHYSICAL
Shape: Square
Length (mm): 119
Length (in): 4 11/ <sub>16</sub>
Width (mm): 119
Width (in): 4 11/16
Depth (mm): 132
Depth (in): 5 <sup>3</sup> / <sub>16</sub>
Ceiling Thickness (mm): 10 / 12.5 / 15
Ceiling Thickness (in): 3/8 or 1/2 or 9/16
Min. Recessing Depth (mm): 150
Min. Recessing Depth (in): 5 1/8
Light Distribution: Adjustable / Downlight
Weight (kg): 0.608

Weight (lbs): 1.34 Fixture Finish: SSR / BKV / CWI / CRY / HAB / LAG / UFT / ITA / RUA / RUR / MIC / FTG / MYG / TWT / LOD / PUS / FRO / FUP / KIA / POP / BLS / SPG / MEY / GOH / GUM / CHC / COM / ABZ / JAG / OBR / MOS / ROR

Fixture Material: Aluminum Die Cast

Cut-out Measurements: 114mm / 4 1/2" x 114mm / 4 1/2"

### **ELECTRICAL**

Lamp Type: LED (Zhaga Standard)
Input Wattage (W): 13.2 / 16.5
Total Output Wattage (W): 12 / 14
Dimming: Tri-Mode (Non-Dimming and Phase Dimming (120Vac only) and 0-10V Dimming)
Driver Included: No
Driver Location: Recessed Housing
Driver Type: Constant Current - Universal
Driver Class: Class 2
Housing: See components
Input Voltage (V): 120 - 277
Constant Current (MA): 350

# LED

# Number of LEDs: 1

Color Temperature (°K): 2700 / 3000 / 3500 / 4000 Max. Delivered Lumen (lm): 850 / 950 / 1029 / 1050 Nominal Lumen (lm): 960 / 1070 / 1156 / 1180 CRI: >90 CRI

Lamp Life (hrs): 50000

## OPTICAL

Reflector°: 10 Adjustability: Rotational 355°; Tilt 30°

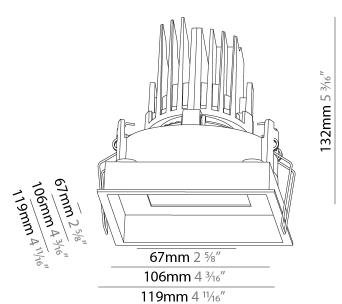
# **RATINGS AND CERTIFICATIONS**

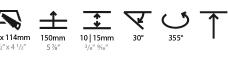
Certified By: Certified for North American Standards

ĀPIER GOVP 20. © 2024, T 1800-388-3382, F 416-247-9319, www.zaneen.com

**PROJECT** TYPE SPECIFIER QUANTITY DATE







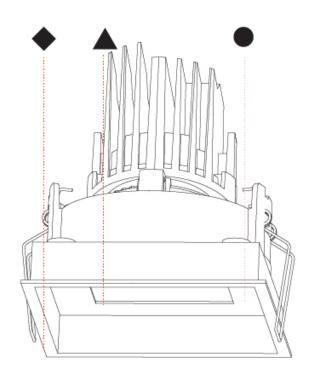
Page 15/20



**RECESSED** 

A35365-

PROJECT
ГҮРЕ
SPECIFIER
QUANTITY
DATE







# **BIONIQ SQUARE ADJUSTABLE TRIMLESS**

A37884				-	
base number	LED	Color	Finishes (Diamond)	Finishes	Ceiling

- 1.To build a product code in our configurator select the specify button on the base model # product page
- 2. To build a manual product code on this datasheet choose from the options listed below in blue font and add the suffix to the base model #

GENERAL
Series: Bioniq
Subseries: Bioniq Square Adjustable
Brand: Prolicht
Division: Architectural
Mounting Type: Trimless
Mounting Location: Ceiling
Subcategory: Downlight
DHYSICAI

Mounting Location: Ceiling Subcategory: Downlight  PHYSICAL  Shape: Square Diameter (mm): 95 Diameter (in): 3 $\frac{3}{4}$ Length (mm): 106 Length (in): 4 $\frac{3}{16}$ Width (mm): 106 Width (in): 4 $\frac{3}{16}$ Height (mm): 134 Height (in): 5 $\frac{1}{4}$ Ceiling Thickness (mm): 10 / 12.5 / 15 / 25 Ceiling Thickness (in): 3/8 or 1/2 or 9/16 or 1 Min. Recessing Depth (mm): 150 Min. Recessing Depth (in): 5 $\frac{7}{6}$ Light Distribution: Adjustable / Downlight Weight (kg): 0.657 Weight (lbs): 1.45	
PHYSICAL  Shape: Square  Diameter (mm): 95  Diameter (in): 3 <sup>3</sup> / <sub>4</sub> Length (mm): 106  Length (in): 4 <sup>3</sup> / <sub>16</sub> Width (mm): 106  Width (in): 4 <sup>3</sup> / <sub>16</sub> Height (mm): 134  Height (in): 5 <sup>1</sup> / <sub>4</sub> Ceiling Thickness (mm): 10 / 12.5 / 15 / 25  Ceiling Thickness (in): 3/8 or 1/2 or 9/16 or 1  Min. Recessing Depth (mm): 150  Min. Recessing Depth (in): 5 <sup>7</sup> / <sub>8</sub> Light Distribution: Adjustable / Downlight  Weight (kg): 0.657	Mounting Location: Ceiling
Shape: Square Diameter (mm): 95 Diameter (in): $3\frac{3}{4}$ Length (mm): 106 Length (in): $4\frac{3}{16}$ Width (mm): 106 Width (in): $4\frac{3}{16}$ Height (mm): 134 Height (in): $5\frac{1}{4}$ Ceiling Thickness (mm): $10/12.5/15/25$ Ceiling Thickness (in): $3/8$ or $1/2$ or $9/16$ or $1$ Min. Recessing Depth (mm): $150$ Min. Recessing Depth (in): $5\frac{7}{8}$ Light Distribution: Adjustable / Downlight Weight (kg): $0.657$	Subcategory: Downlight
Diameter (mm): 95  Diameter (in): $3\frac{3}{4}$ Length (mm): 106  Length (in): $4\frac{3}{1_{16}}$ Width (mm): 106  Width (in): $4\frac{3}{1_{16}}$ Height (in): $5\frac{1}{4}$ Ceiling Thickness (mm): $10 / 12.5 / 15 / 25$ Ceiling Thickness (in): $3/8$ or $1/2$ or $9/16$ or $1$ Min. Recessing Depth (mm): $150$ Min. Recessing Depth (in): $5\frac{7}{8}$ Light Distribution: Adjustable / Downlight  Weight (kg): $0.657$	PHYSICAL
Diameter (in): $3\frac{3}{4}$ Length (mm): $106$ Length (in): $4\frac{3}{2}$ Width (mm): $106$ Width (mm): $106$ Width (in): $4\frac{3}{2}$ Height (mm): $134$ Height (in): $5\frac{1}{4}$ Ceiling Thickness (mm): $10 / 12.5 / 15 / 25$ Ceiling Thickness (in): $3/8$ or $1/2$ or $9/16$ or $1$ Min. Recessing Depth (mm): $150$ Min. Recessing Depth (in): $5\frac{7}{8}$ Light Distribution: Adjustable / Downlight Weight (kg): $0.657$	Shape: Square
Length (mm): 106  Length (in): $4\frac{3}{1_{16}}$ Width (mm): 106  Width (in): $4\frac{3}{1_{16}}$ Height (in): $5\frac{1}{1_{4}}$ Height (in): $5\frac{1}{1_{4}}$ Ceiling Thickness (mm): $10 / 12.5 / 15 / 25$ Ceiling Thickness (in): $3/8$ or $1/2$ or $9/16$ or $1$ Min. Recessing Depth (mm): $150$ Min. Recessing Depth (in): $5\frac{7}{1_{6}}$ Light Distribution: Adjustable / Downlight  Weight (kg): $0.657$	Diameter (mm): 95
Length (in): $4\frac{3}{1_{16}}$ Width (mm): 106 Width (in): $4\frac{3}{1_{16}}$ Height (mm): 134 Height (in): $5\frac{1}{4}$ Ceiling Thickness (mm): 10 / 12.5 / 15 / 25 Ceiling Thickness (in): 3/8 or 1/2 or 9/16 or 1 Min. Recessing Depth (mm): 150 Min. Recessing Depth (in): $5\frac{7}{6}$ Light Distribution: Adjustable / Downlight Weight (kg): 0.657	Diameter (in): 3 <sup>3</sup> / <sub>4</sub>
Width (mm): 106 Width (in): $4\frac{3}{16}$ Height (in): $5\frac{1}{4}$ Height (in): $5\frac{1}{4}$ Ceiling Thickness (mm): $10 / 12.5 / 15 / 25$ Ceiling Thickness (in): $3/8$ or $1/2$ or $9/16$ or $1$ Min. Recessing Depth (mm): $150$ Min. Recessing Depth (in): $5\frac{7}{8}$ Light Distribution: Adjustable / Downlight Weight (kg): $0.657$	Length (mm): 106
Width (in): $4\frac{3}{16}$ Height (in): $5\frac{1}{4}$ Height (in): $5\frac{1}{4}$ Ceiling Thickness (mm): $10 / 12.5 / 15 / 25$ Ceiling Thickness (in): $3/8$ or $1/2$ or $9/16$ or $1$ Min. Recessing Depth (mm): $150$ Min. Recessing Depth (in): $5\frac{7}{8}$ Light Distribution: Adjustable / Downlight Weight (kg): $0.657$	Length (in): 4 <sup>3</sup> / <sub>16</sub>
Height (mm): 134  Height (in): $5\frac{1}{4}$ Ceiling Thickness (mm): $10 / 12.5 / 15 / 25$ Ceiling Thickness (in): $3/8$ or $1/2$ or $9/16$ or $1$ Min. Recessing Depth (mm): $150$ Min. Recessing Depth (in): $5\frac{7}{8}$ Light Distribution: Adjustable / Downlight  Weight (kg): $0.657$	Width (mm): 106
Height (in): $5\frac{1}{4}$ Ceiling Thickness (mm): $10 / 12.5 / 15 / 25$ Ceiling Thickness (in): $3/8$ or $1/2$ or $9/16$ or $1$ Min. Recessing Depth (mm): $150$ Min. Recessing Depth (in): $5\frac{7}{8}$ Light Distribution: Adjustable / Downlight Weight (kg): $0.657$	Width (in): 4 <sup>3</sup> / <sub>16</sub>
Ceiling Thickness (mm): 10 / 12.5 / 15 / 25 Ceiling Thickness (in): 3/8 or 1/2 or 9/16 or 1 Min. Recessing Depth (mm): 150 Min. Recessing Depth (in): 5 ½ Light Distribution: Adjustable / Downlight Weight (kg): 0.657	Height (mm): 134
Ceiling Thickness (in): $3/8$ or $1/2$ or $9/16$ or $1$ Min. Recessing Depth (mm): $150$ Min. Recessing Depth (in): $5\frac{7}{8}$ Light Distribution: Adjustable / Downlight  Weight (kg): $0.657$	Height (in): 5 ½
Min. Recessing Depth (mm): 150  Min. Recessing Depth (in): $5\frac{7}{8}$ Light Distribution: Adjustable / Downlight  Weight (kg): 0.657	Ceiling Thickness (mm): 10 / 12.5 / 15 / 25
Min. Recessing Depth (in): 5 \( \frac{7}{8} \) Light Distribution: Adjustable / Downlight Weight (kg): 0.657	Ceiling Thickness (in): 3/8 or 1/2 or 9/16 or 1
Light Distribution: Adjustable / Downlight Weight (kg): 0.657	Min. Recessing Depth (mm): 150
Weight (kg): 0.657	Min. Recessing Depth (in): 5 1/8
	Light Distribution: Adjustable / Downlight
Weight (lbs): 1.45	Weight (kg): 0.657
	Weight (lbs): 1.45

Fixture Finish: SSR / BKV / CWI / CRY / HAB / LAG / UFT / ITA / RUA / RUR / MIC / FTG / MYG / TWT / LOD / PUS / FRO / FUP / KIA / POP / BLS / SPG / MEY / GOH / GUM / CHC / COM / ABZ / JAG / OBR / MOS / ROR

Fixture Material: Aluminum Die Cast

Cut-out Measurements: 120mm / 4 3/4" x 120mm / 4 3/4"

Upon Request: Unique Ceiling Thickness

Lamp Type: LED (Zhaga Standard) Input Wattage (W): 13.2 (2700K) / 16.5 Total Output Wattage (W): 12 (2700K) / 15 Dimming: Tri-Mode (Non-Dimming and Phase Dimming (120Vac only)

and 0-10V Dimming)

Driver Included: No

**Driver Location: Recessed Housing** 

Driver Type: Constant Current - Universal

Driver Class: Class 2

Housing: See components

Input Voltage (V): 120 - 277

Constant Current (MA): 350

LED

Number of LEDs: 1

Color Temperature (°K): 2700 / 3000 / 3500 / 4000

Max. Delivered Lumen (lm): 850 / 950 / 1019 / 1040

Nominal Lumen (lm): 960 / 1070 / 1156 / 1180

CRI: >90 CRI

Efficiency (%): 88.5

Lamp Life (hrs): 50000

Upon Request: RGB-W Tunable White Special Color Temperature

Special LED

OPTICAL

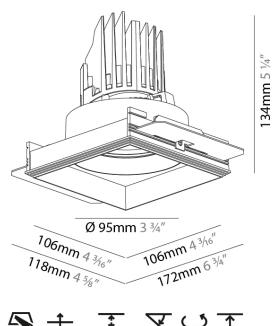
Reflector°: 10 Adjustability: Rotational 355°; Tilt 30°

Upon Request: Special Beam Angles

**RATTN 65 AND CERTIFICATIONS**-3382, F 416-247-9319, www.zaneen.com

**PROJECT** TYPE SPECIFIER QUANTITY DATE







120 x 120mm 150mm 10 | 12 1/2 | 15 | 25mm 30°

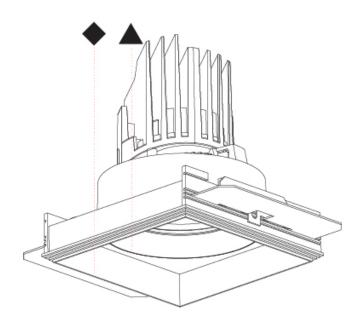
Page 17/20



# **BIONIQ SQUARE ADJUSTABLE TRIMLESS**

A37884-

PROJECT	
ТҮРЕ	
SPECIFIER	
QUANTITY	
DATE	







# **BIONIQ**

PROJECT	
ТҮРЕ	
SPECIFIER	
QUANTITY	
DATE	

#### **Fixture Finish**



Digital: Not all screens are calibrated the same, and therefore, colors will appear differently betwee Physical: When texture is involved, there will be variations in color, character and tone within a pro



and between product families.



# **BIONIQ**

PROJECT
ТҮРЕ
SPECIFIER
QUANTITY
DATE

# **LEGEND**

					special LED (upon request) PGB_PGBW_tunable
<u></u>	floor-mounted	¥	pivotable	⊛	special LED (upon request) RGB, RGBW, tunable, gold+, meat+, art+, fashion+
7	wall and ceiling: recessed and surface mounted	C	rotating	0	warm dim / natural dimming LED
$\overline{\uparrow}$	ceiling-mounted and wall-mounted	Œ	illuminate tilted	0	rechargeable battery powered
$\rightarrow$	wall-mounted	I	color of suspension cable		fixture with natural vivid LED (upon request)
Y	omni-directional light distribution	1	length of suspension cable	CRI	color rendering index
$\dot{\Delta}$	direct light distribution		reflector degree selection	(K)	color temperature
X	direct/indirect light distribution	s s	super spot	LM	lumen (luminous flux)
Y	indirect light distribution	*	lens	₩	efficacy (lumens per watt)
	asymmetric light distribution	8	lens pack	UGR	Unified Glare Rating (UGR) range from 5-40
	aura light distribution	0	shine ring	*	marine grade (AISI 316 stainless steel)
R	round wall or ceiling cut-out	0	integrated shine ring with diffuser	<b>3</b>	walk on
Z)	square wall or ceiling cut-out		free individual colors 01-29	<b>②</b>	drive on
4	the supplied jig specifies the cutout dimensions	Ĉ	individual colors: 00 (free of charge), 01-25 (extra charge)	DSC	Dark Sky Compliance
<b>□</b> ←,→	minimum distance (meters) lamp - object	<b>♦</b>	luminaire part to be colored (F1)	Ġ	Americans with Disabilities Act (less than 4" off the wall located between 27"-84" from floor)
$\hat{\pm}$	recessed depth		luminaire part to be colored (F2)		lamp protected against explosion
<u></u>	ceiling thickness in mm	•	luminaire part to be colored (F3)		blown glass using traditional methods by master glass blower
1	ceiling thickness selection		luminaire part to be colored (F4)	<b>●</b> ®	acoustic material
	dimmable DP (phase), DV (0-10V), DD (dali), DS (step-dim)	•	luminaire part to be colored (F5)		protection class I, protection insulation
C. CO	included or excluded LED driver/transformer/ control gear	•	color of 3-circuit adaptor		protection class II, protection insulation
8	separately switchable	$\odot$	indirect diffuser	. <b>.</b>	ETL Certified to UL and CSA Standards
<b>9</b>	sensor	0	direct diffuser	շ (Մ <u>)</u> սո	UL Certified to UL and CSA Standards
	remote control	(1)	ball-proof (upon request)	<b>®</b> :	CSA Certified to UL and CSA Standards
9	available upon request	O	accessory	<b>②</b>	Certified for North American Standards

# **IP RATING**

IP20	protected against ingress of solid bodies greater than 12.5mm (finger)
IP33	protected against ingress of solid bodies greater than 2.5mm protected against sprays of water up to 60 degrees from the vertical (rain)
IP40	protected against ingress of solid bodies greater than 1mm (wire) no protection against the ingress of moisture
IP43	protected against ingress of solid bodies greater than 1mm (wire) protected against sprays of water up to 60 degrees from the vertical (rain)
IP44	protected against ingress of solid bodies greater than 1mm (wire) protected against water splashed from all directions
IP54	protected against limited ingress of dust (wet rooms/covered outdoor areas) protected against water splashed from all directions
IP65	protected against ingress of dust protected against jets of water
IP66	protected against ingress of dust protected against powerful jets of water or heavy seas
IP67	protected against ingress of dust protected against immersion of water between 15cm - 1m for 30 minutes
IP68	protected against ingress of dust protected against immersion of water under pressure for long periods

# **IK RATING**

above the surface)

IK02	above the surface)
IK03	protected against 0.35 joules impact (equivalent to 0.25kg mass dropped from 140mm above the surface)
IK04	protected against 0.5 joules impact (equivalent to 0.25kg mass dropped from 200mm above the surface)
IK05	protected against 0.7 joules impact (equivalent to 0.25kg mass dropped from 280mm above the surface)
IKO6	protected against 1 joules impact (equivalent to 0.25kg mass dropped from 400mm above the surface)
IK07	protected against 2 joules impact (equivalent to 0.5kg mass dropped from 400mm above the surface) $$
IK08	protected against 5 joules impact (equivalent to 1.7kg mass dropped from 300mm above the surface)
IK09	protected against 10 joules impact (equivalent to 5.0kg mass dropped from 200mm above the surface)

protected against 20 joules impact (equivalent to 5.0kg mass dropped from 400mm above the surface)

protected against 0.14 joules impact (equivalent to 0.25kg mass dropped from 56mm

protected against 0.2 joules impact (equivalent to 0.25kg mass dropped from 80mm