

A35371		-	-	-	-
base number	Color	Finishes (Diamond)	Finishes (Triangle)	Finishes (Circle)	Reflector

1.To build a product code in our configurator select the specify button on the base model # product page

2. To build a manual product code on this datasheet choose from the options listed below in blue font and add the suffix to the base model #

#### **GENERAL**

Series: Bioniq	
Subseries: Bioniq Square Deep Comfort	
Brand: Prolicht	
Division: Architectural	
Mounting Type: Recessed	
Mounting Location: Ceiling	
Subcategory: Downlight	

Mounting Location: Ceiling Subcategory: Downlight  PHYSICAL  Shape: Square  Length (mm): 119  Length (in): $4^{11}/_{16}$ Width (mm): 119  Width (in): $4^{11}/_{16}$ Depth (mm): 150  Depth (in): $5^{7}/_{8}$ Ceiling Thickness (mm): $10 / 12.5 / 15$ Ceiling Thickness (in): $3/8$ or $1/2$ or $9/16$ Min. Recessing Depth (in): $6^{11}/_{16}$ Light Distribution: Downlight  Weight (kg): $0.69$ Weight (lbs): $1.5$	mountaing ryper necessed
PHYSICAL Shape: Square Length (mm): 119 Length (in): $4^{11}/_{15}$ Width (mm): 119 Width (in): $4^{11}/_{15}$ Depth (mm): 150 Depth (in): $5^{1}/_{8}$ Ceiling Thickness (mm): $10 / 12.5 / 15$ Ceiling Thickness (in): $3/8$ or $1/2$ or $9/16$ Min. Recessing Depth (mm): $170$ Min. Recessing Depth (in): $6^{11}/_{15}$ Light Distribution: Downlight Weight (kg): $0.69$	Mounting Location: Ceiling
Shape: Square  Length (mm): 119  Length (in): $4^{11}/_{16}$ Width (mm): 119  Width (in): $4^{11}/_{16}$ Depth (mm): 150  Depth (in): $5^{7}/_{8}$ Ceiling Thickness (mm): $10 / 12.5 / 15$ Ceiling Thickness (in): $3/8$ or $1/2$ or $9/16$ Min. Recessing Depth (mn): $170$ Min. Recessing Depth (in): $6^{11}/_{16}$ Light Distribution: Downlight  Weight (kg): $0.69$	Subcategory: Downlight
Length (mm): 119  Length (in): $4^{11}/_{16}$ Width (mm): 119  Width (in): $4^{11}/_{16}$ Depth (mm): 150  Depth (in): $5^{7}/_{8}$ Ceiling Thickness (mm): $10 / 12.5 / 15$ Ceiling Thickness (in): $3/8$ or $1/2$ or $9/16$ Min. Recessing Depth (mm): $170$ Min. Recessing Depth (in): $6^{11}/_{16}$ Light Distribution: Downlight  Weight (kg): $0.69$	PHYSICAL
Length (in): 4 $^{11}\!\!\!/_{16}$ Width (mm): 119 Width (in): 4 $^{11}\!\!\!/_{16}$ Depth (mm): 150 Depth (in): 5 $^{7}\!\!\!/_{8}$ Ceiling Thickness (mm): 10 / 12.5 / 15 Ceiling Thickness (in): 3/8 or 1/2 or 9/16 Min. Recessing Depth (mm): 170 Min. Recessing Depth (in): 6 $^{11}\!\!\!/_{16}$ Light Distribution: Downlight Weight (kg): 0.69	Shape: Square
Width (mm): 119  Width (in): $4^{11}\!$	Length (mm): 119
Width (in): $4^{11}\!\!/_{16}$ Depth (mm): 150 Depth (in): $5^{7}\!\!/_{8}$ Ceiling Thickness (mm): $10 / 12.5 / 15$ Ceiling Thickness (in): $3/8$ or $1/2$ or $9/16$ Min. Recessing Depth (mm): $170$ Min. Recessing Depth (in): $6^{11}\!\!/_{16}$ Light Distribution: Downlight Weight (kg): $0.69$	Length (in): 4 11/16
Depth (mm): 150  Depth (in): $5\frac{7}{8}$ Ceiling Thickness (mm): $10 / 12.5 / 15$ Ceiling Thickness (in): $3/8$ or $1/2$ or $9/16$ Min. Recessing Depth (mm): $170$ Min. Recessing Depth (in): $6\frac{11}{16}$ Light Distribution: Downlight  Weight (kg): $0.69$	Width (mm): 119
Depth (in): $5\frac{7}{8}$ Ceiling Thickness (mm): $10 / 12.5 / 15$ Ceiling Thickness (in): $3/8$ or $1/2$ or $9/16$ Min. Recessing Depth (mm): $170$ Min. Recessing Depth (in): $6\frac{11}{16}$ Light Distribution: Downlight Weight (kg): $0.69$	Width (in): 4 11/16
Ceiling Thickness (mm): 10 / 12.5 / 15  Ceiling Thickness (in): 3/8 or 1/2 or 9/16  Min. Recessing Depth (mm): 170  Min. Recessing Depth (in): 6 11/16  Light Distribution: Downlight  Weight (kg): 0.69	Depth (mm): 150
Ceiling Thickness (in): 3/8 or 1/2 or 9/16  Min. Recessing Depth (mm): 170  Min. Recessing Depth (in): 6 11/16  Light Distribution: Downlight  Weight (kg): 0.69	Depth (in): 5 ½
Min. Recessing Depth (mm): 170 Min. Recessing Depth (in): 6 11/16 Light Distribution: Downlight Weight (kg): 0.69	Ceiling Thickness (mm): 10 / 12.5 / 15
Min. Recessing Depth (in): 6 $^{11}\!\!\!\!/_{16}$ Light Distribution: Downlight Weight (kg): 0.69	Ceiling Thickness (in): 3/8 or 1/2 or 9/16
Light Distribution: Downlight Weight (kg): 0.69	Min. Recessing Depth (mm): 170
Weight (kg): 0.69	Min. Recessing Depth (in): 6 11/16
	Light Distribution: Downlight
Weight (lbs): 1.5	Weight (kg): 0.69
	Weight (lbs): 1.5
Fixture Finish: SSR / BKV / CWI / CRY / HAB / LAG / UFT / ITA / RUA / RUR /	Fixture Finish: SSR / BKV / CWI / CRY / HAB / LAG / UFT / ITA / RUA / RUR /

Fixture Finish: SSR / BKV / CWI / CRY / HAB / LAG / UFT / ITA / RUA / RUR / MIC / FTG / MYG / TWT / LOD / PUS / FRO / FUP / KIA / POP / BLS / SPG / MEY / GOH / GUM / CHC / COM / ABZ / JAG / OBR / MOS / ROR

Fixture Material: Aluminum Die Cast

Cut-out Measurements: 114mm / 4 1/2" x 114mm / 4 1/2"

#### **ELECTRICAL**

Lamp Type: LED (Zhaga Standard)
Input Wattage (W): 16.5
Total Output Wattage (W): 14
Dimming: Tri-Mode (Non-Dimming and Phase Dimming (120Vac only) and 0-10V Dimming)
Driver Included: No
Driver Location: Recessed Housing
Driver Type: Constant Current - Universal
Driver Class: Class 2
Input Voltage (V): 120 - 277
Constant Current (MA): 350

## LED

Number of LEDs: 1

Number of LEDs: 1

Color Temperature (°K): 2700 / 3000 / 3500 / 4000

Max. Delivered Lumen (lm): 940 / 980 / 1029 / 1050

Nominal Lumen (lm): 1386 / 1438 / 1511 / 1542

CRI: >90 CRI

Lamp Life (hrs): 50000


#### OPTICAL

Reflector°: 20 / 40 / 60

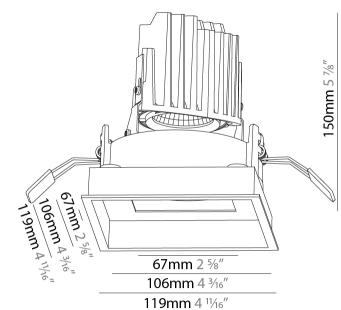
## RATINGS AND CERTIFICATIONS

Certified By: Certified for North American Standards

IP rating: IP20





















PROJECT
TYPE
SPECIFIER
QUANTITY
DATE

A35371-

For Color / Finish Chart & Symbology see Appendix or product page downloadable area.







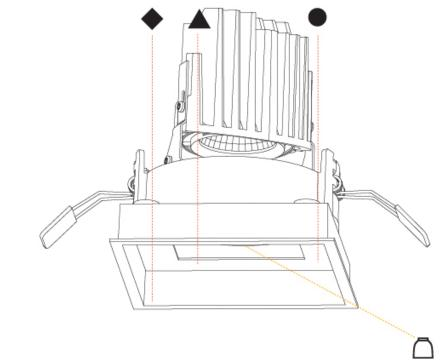












Color	27K	35K	30K	40K	°K
Temperature	2700K	3500K	3000K	4000K	
	20	40		60	
Reflector	20°	40°		60°	

ORDER-EXAMPLE: ♠ ▲ ● °K △

L3XXXX- 02 02 02 30K 20

Ö Ö Ö Ö Ö Ö





## **BIONIQ SQUARE DEEP RECESSED**

Λ	3	5	5	5	<b>7</b> _

base number

(Triangle)

1.To build a product code in our configurator select the specify button on the base model # product page

2. To build a manual product code on this datasheet choose from the options listed below in blue font and add the suffix to the base model #

#### **GENERAL**

Series: Bioniq	
Subseries: Bioniq Square Deep	
Brand: Prolicht	
Division: Architectural	
Mounting Type: Recessed	
Mounting Location: Ceiling	
Subcategory: Downlight	

Division. Architecturat
Mounting Type: Recessed
Mounting Location: Ceiling
Subcategory: Downlight
PHYSICAL
Shape: Square
Length (mm): 119
Length (in): 4 11/ <sub>16</sub>
Width (mm): 119
Width (in): 4 11/16
Depth (mm): 150
Depth (in): 5 $\frac{7}{8}$
Ceiling Thickness (mm): 10 / 12.5 / 15
Ceiling Thickness (in): 3/8 or 1/2 or 9/16
Min. Recessing Depth (mm): 170
Min. Recessing Depth (in): 6 11/16
Light Distribution: Downlight
Weight (kg): 0.592
Weight (lbs): 1.31
Fixture Finish: SSR / BKV / CWI / CRY / HAB / LAG / UFT / ITA / RUA / RUR /

MIC / FTG / MYG / TWT / LOD / PUS / FRO / FUP / KIA / POP / BLS / SPG / MEY / GOH / GUM / CHC / COM / ABZ / JAG / OBR / MOS / ROR

Fixture Material: Aluminum Die Cast

Cut-out Measurements: 114mm / 4 1/2" x 114mm / 4 1/2"

#### **ELECTRICAL**

Lamp Type: LED (Zhaga Standard) Total Output Wattage (W): 15 Dimming: Dali Dimming Driver Included: No **Driver Location: Recessed Housing** Driver Type: Constant Current 120Vac Housing: See components Input Voltage (V): 120

Constant Current (MA): 350
LED
Number of LEDs: 1
Color Temperature (°K): Warm Dim
Max. Delivered Lumen (lm): 760
Nominal Lumen (lm): 1140
CRI: >90 CRI
Lamp Life (hrs): 50000
OPTICAL

Reflector°: 20 / 40 / 60

Adjustability: Rotational 355°; Tilt 30°

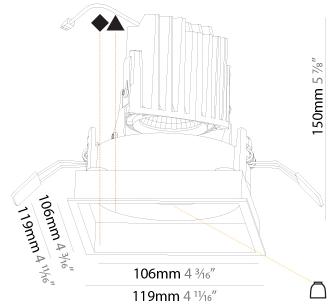
## **RATINGS AND CERTIFICATIONS**

Certified By: Certified for North American Standards

IP rating: IP20

PROJECT	
TYPE	
SPECIFIER	
QUANTITY	
DATE	













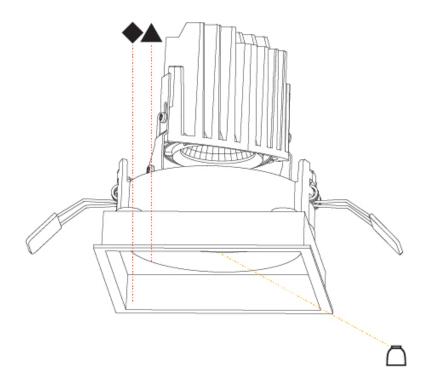




# **BIONIQ SQUARE DEEP RECESSED**

A35552-

PROJECT		
TYPE		
SPECIFIER		
QUANTITY		
DATE		







A35553	-	-	-	-
base number	Finishes (Diamond)	Finishes (Triangle)	Finishes (Circle)	Reflector

1.To build a product code in our configurator select the specify button on the base model # product page

2. To build a manual product code on this datasheet choose from the options listed below in blue font and add the suffix to the base model #

#### **GENERAL**

Series: Bioniq	
Subseries: Bioniq Square Deep Comfort	
Brand: Prolicht	
Division: Architectural	
Mounting Type: Recessed	
Mounting Location: Ceiling	
Subcategory: Downlight	

Mounting Type: Recessed
Mounting Location: Ceiling
Subcategory: Downlight
PHYSICAL
Shape: Square
Length (mm): 119
Length (in): 4 11/16
Nidth (mm): 119
Nidth (in): 4 11/16
Depth (mm): 150
Depth (in): 5 1/8
Ceiling Thickness (mm): 10 / 12.5 / 15
Ceiling Thickness (in): 3/8 or 1/2 or 9/16
Min. Recessing Depth (mm): 170
Min. Recessing Depth (in): 6 11/16
Light Distribution: Downlight
Neight (kg): 0.656
Neight (lbs): 1.45
Fixture Finish: SSR / BKV / CWI / CRY / HAB / LAG / UFT / ITA / RUA / RUR /

HIXTURE HINSH: SSR / BKV / CWI / CRY / HAB / LAG / UFT / HTA / RUA / RUR / MIC / FTG / MYG / TWT / LOD / PUS / FRO / FUP / KIA / POP / BLS / SPG / MEY / GOH / GUM / CHC / COM / ABZ / JAG / OBR / MOS / ROR

Fixture Material: Aluminum Die Cast

Cut-out Measurements: 114mm / 4 1/2" x 114mm / 4 1/2"

#### **ELECTRICAL**

Lamp Type: LED (Zhaga Standard)

Total Output Wattage (W): 15

Dimming: Dali Dimming

Driver Included: No

Driver Location: Recessed Housing

Driver Type: Constant Current - 120Vac

Housing: See components

Input Voltage (V): 120

Constant Current (MA): 350

LED
Number of LEDs: 1
Color Temperature (°K): Warm Dim
Max. Delivered Lumen (lm): 760
Nominal Lumen (lm): 1140
CRI: >90 CRI
Lamp Life (hrs): 50000
ADDICAL

## OPTICAL

Reflector°: 20 / 40 / 60

## RATINGS AND CERTIFICATIONS

Certified By: Certified for North American Standards
IP rating: IP20

PROJECT	
TYPE	
SPECIFIER	
QUANTITY	
DATE	













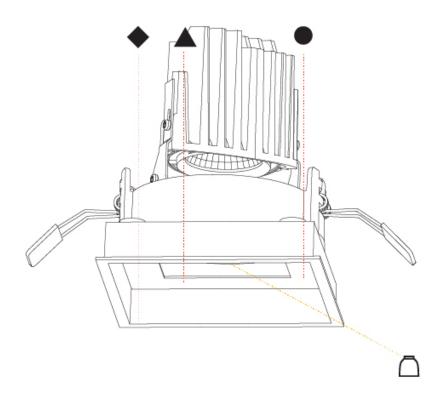






A35553-

PROJECT
ГҮРЕ
SPECIFIER
QUANTITY
DATE







## **BIONIQ**

PROJECT			
TYPE			
SPECIFIER			
QUANTITY			
DATE			

#### **Fixture Finish**



Digital: Not all screens are calibrated the same, and therefore, colors will appear differently betwee Physical: When texture is involved, there will be variations in color, character and tone within a pro



and between product families.



## **BIONIQ**

PROJECT
TYPE
SPECIFIER
QUANTITY
DATE

## **LEGEND**

=	loor-mounted				
-	1001-Indulted	¥	pivotable	⊛	special LED (upon request) RGB, RGBW, tunable, gold+, meat+, art+, fashion+
/ w	vall and ceiling: recessed and surface mounted	S	rotating	0	warm dim / natural dimming LED
↑ ce	eiling-mounted and wall-mounted	Œ	illuminate tilted	0	rechargeable battery powered
$\rightarrow \parallel w$	vall-mounted	T	color of suspension cable	71400	fixture with natural vivid LED (upon request)
Y or	omni-directional light distribution	<b></b>	length of suspension cable	CRI	color rendering index
<b>∆</b> di	direct light distribution		reflector degree selection	(K)	color temperature
di	direct/indirect light distribution	s s	super spot	(X)	lumen (luminous flux)
in	ndirect light distribution	*	lens	(₹	efficacy (lumens per watt)
as	asymmetric light distribution	8	lens pack	UGR	Unified Glare Rating (UGR) range from 5-40
au	aura light distribution	0	shine ring	€	marine grade (AISI 316 stainless steel)
ℴ rc	ound wall or ceiling cut-out	$\odot$	integrated shine ring with diffuser	3	walk on
SC SC	quare wall or ceiling cut-out		free individual colors 01-29	<b>②</b>	drive on
ද්දි th	he supplied jig specifies the cutout dimensions	0	individual colors: 00 (free of charge), 01-25 (extra charge)	OSC	Dark Sky Compliance
d•≱ m	ninimum distance (meters) lamp - object	<b>♦</b>	luminaire part to be colored (F1)	Ġ	Americans with Disabilities Act (less than 4" off the wall located between 27"-84" from floor)
<u></u> re	ecessed depth	lack	luminaire part to be colored (F2)		lamp protected against explosion
<u></u> Се	eiling thickness in mm		luminaire part to be colored (F3)		blown glass using traditional methods by master glass blower
<b>1</b> ce	eiling thickness selection		luminaire part to be colored (F4)		acoustic material
== (s	dimmable DP (phase), DV (0-10V), DD (dali), DS step-dim)	•	luminaire part to be colored (F5)		protection class I, protection insulation
in cc	ncluded or excluded LED driver/transformer/ control gear		color of 3-circuit adaptor		protection class II, protection insulation
8 Se	separately switchable	$\odot$	indirect diffuser		ETL Certified to UL and CSA Standards
<b>ಿ</b> ″/ se	sensor	0	direct diffuser	։ (Մ) us	UL Certified to UL and CSA Standards
[ re	emote control	0	ball-proof (upon request)	<b>(B)</b>	CSA Certified to UL and CSA Standards
<b>J</b> av	available upon request	9	accessory	$\mathbf{Z}$	Certified for North American Standards

## **IP RATING**

IP20	protected against ingress of solid bodies greater than 12.5mm (finger)
IP33	protected against ingress of solid bodies greater than 2.5mm protected against sprays of water up to 60 degrees from the vertical (rain)
IP40	protected against ingress of solid bodies greater than 1mm (wire) no protection against the ingress of moisture
IP43	protected against ingress of solid bodies greater than 1mm (wire) protected against sprays of water up to 60 degrees from the vertical (rain)
IP44	protected against ingress of solid bodies greater than 1mm (wire) protected against water splashed from all directions
IP54	protected against limited ingress of dust (wet rooms/covered outdoor areas) protected against water splashed from all directions
IP65	protected against ingress of dust protected against jets of water
IP66	protected against ingress of dust protected against powerful jets of water or heavy seas
IP67	protected against ingress of dust protected against immersion of water between 15cm - 1m for 30 minutes
IP68	protected against ingress of dust protected against immersion of water under pressure for long periods

## **IK RATING**

above the surface)

IK02	above the surface)
IK03	protected against 0.35 joules impact (equivalent to 0.25kg mass dropped from 140mm above the surface)
IK04	protected against 0.5 joules impact (equivalent to 0.25kg mass dropped from 200mm above the surface)
IK05	protected against 0.7 joules impact (equivalent to 0.25kg mass dropped from 280mm above the surface)
IKO6	protected against 1 joules impact (equivalent to 0.25kg mass dropped from 400mm above the surface)
IK07	protected against 2 joules impact (equivalent to 0.5kg mass dropped from 400mm above the surface) $$
IKOB	protected against 5 joules impact (equivalent to 1.7kg mass dropped from 300mm above the surface)
IK09	protected against 10 joules impact (equivalent to 5.0kg mass dropped from 200mm above the surface)

protected against 20 joules impact (equivalent to 5.0kg mass dropped from 400mm above the surface)

protected against 0.14 joules impact (equivalent to 0.25kg mass dropped from 56mm

protected against 0.2 joules impact (equivalent to 0.25kg mass dropped from 80mm