

| A35338      |       | -        | -         |
|-------------|-------|----------|-----------|
| base number | Color | Finishes | Reflector |

1.To build a product code in our configurator select the specify button on the base model # product page

2. To build a manual product code on this datasheet choose from the options listed below in blue font and add the suffix to the base model #

#### **GENERAL**

| Series: Bioniq                   |  |
|----------------------------------|--|
| Subseries: Bioniq Round Wallwash |  |
| Brand: Prolicht                  |  |
| Division: Architectural          |  |
| Mounting Type: Recessed          |  |
| Mounting Location: Ceiling       |  |
| Subcategory: Wallwash            |  |

| Mounting Location: Ceiling   |
|--|
| Subcategory: Wallwash  |
| PHYSICAL   |
| Shape: Round   |
| Diameter (mm): 107   |
| Diameter (in): 4 <sup>3</sup> / <sub>16</sub>                              |
| Height (mm): 118   |
| Height (in): 4 <sup>5</sup> / <sub>8</sub>                                 |
| Ceiling Thickness (mm): 10 / 12.5 / 15                                     |
| Ceiling Thickness (in): 3/8 or 1/2 or 9/16                                 |
| Min. Recessing Depth (mm): 140   |
| Min. Recessing Depth (in): 5 ½   |
| Light Distribution: Adjustable / Asymmetric                                |
| Weight (kg): 0.473   |
| Weight (lbs): 1.04   |
| Fixture Finish, CCD / DIVI / CMI / CDV / HAD / LAC / HET / ITA / DHA / DHD |

Fixture Finish: SSR / BKV / CWI / CRY / HAB / LAG / UFT / ITA / RUA / RUR / MIC / FTG / MYG / TWT / LOD / PUS / FRO / FUP / KIA / POP / BLS / SPG / MEY / GOH / GUM / CHC / COM / ABZ / JAG

Fixture Material: Aluminum Die Cast
Cut-out Measurements: 98mm / 3 7/8"

#### **ELECTRICAL**

Lamp Type: LED (Zhaga Standard)
Input Wattage (W): 16.5

Total Output Wattage (W): 14

Dimming: Tri-Mode (Non-Dimming and Phase Dimming (120Vac only) and 0-10V Dimming)

Driver Included: No

Driver Location: Recessed Housing

Driver Type: Constant Current - Universal

Driver Class: Class 2

Housing: See components
Input Voltage (V): 120 - 277

Constant Current (MA): 350

#### LED

Number of LEDs: 1

Color Temperature (°K): 2700 / 3000 / 3500 / 4000

Max. Delivered Lumen (lm): 1030 / 1070 / 1117 / 1140

Nominal Lumen (lm): 1386 / 1438 / 1511 / 1542

CRI: >90 CRI

Lamp Life (hrs): 50000

#### OPTICAL

Reflector°: 20 / 40 / 60 Adjustability: Fixed

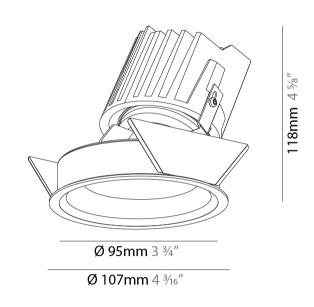
### **RATINGS AND CERTIFICATIONS**

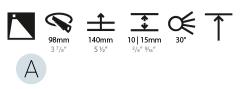
Certified By: Certified for North American Standards

IP rating: IP20

PROJECT
TYPE
SPECIFIER
QUANTITY
DATE









A35338-

| PROJECT   |  |  |
|-----------|--|--|
| TYPE      |  |  |
| SPECIFIER |  |  |
| QUANTITY  |  |  |
| DATE      |  |  |
|           |  |  |







| A35341      | -     | -        | -             |
|-------------|-------|----------|---------------|
| base number | Color | Finishes | <br>Reflector |

Temperature (Diamond)

1.To build a product code in our configurator select the specify button on the base model # product page

2. To build a manual product code on this datasheet choose from the options listed below in blue font and add the suffix to the base model #

#### **GENERAL**

| Series: Bioniq                   |  |
|----------------------------------|--|
| Subseries: Bioniq Round Wallwash |  |
| Brand: Prolicht                  |  |
| Division: Architectural          |  |
| Mounting Type: Recessed          |  |
| Mounting Location: Ceiling       |  |
| Subcategory: Wallwash            |  |

| Mounting Location: Ceiling   |
|--|
| Subcategory: Wallwash  |
| PHYSICAL   |
| Shape: Round   |
| Diameter (mm): 139   |
| Diameter (in): 5 ½   |
| Height (mm): 126   |
| Height (in): 4 15/16   |
| Ceiling Thickness (mm): 10 / 12.5 / 15                                 |
| Ceiling Thickness (in): 3/8 or 1/2 or 9/16                             |
| Min. Recessing Depth (mm): 140   |
| Min. Recessing Depth (in): 5 ½   |
| Light Distribution: Adjustable / Asymmetric                            |
| Weight (kg): 0.816   |
| Weight (lbs): 1.8  |
| Fixture Finish SSD / DIVI / CDV / HAD / LAC / LIET / ITA / DLIA / DLID |

Fixture Finish: SSR / BKV / CWI / CRY / HAB / LAG / UFT / ITA / RUA / RUR /  ${\tt MIC/FTG/MYG/TWT/LOD/PUS/FRO/FUP/KIA/POP/BLS/SPG/}$ MEY / GOH / GUM / CHC / COM / ABZ / JAG

Fixture Material: Aluminum Die Cast Cut-out Measurements: 130mm / 5 1/8"

#### **ELECTRICAL**

Lamp Type: LED (Zhaga Standard) Input Wattage (W): 28.6 Total Output Wattage (W): 26 Dimming: Tri-Mode (Non-Dimming and Phase Dimming (120Vac only) and 0-10V Dimming) Driver Included: No Driver Location: Recessed Housing Driver Type: Constant Current - Universal Driver Class: Class 2 Housing: See components Input Voltage (V): 120 - 277 Constant Current (MA): 700

Number of LEDs: 1

Color Temperature (°K): 2700 / 3000 / 3500 / 4000 Max. Delivered Lumen (lm): 2320 / 2380 / 2499 / 2550 Nominal Lumen (lm): 3210 / 3290 / 3459 / 3530 CRI: >90 CRI Lamp Life (hrs): 50000

#### OPTICAL

Reflector°: 20 / 25 / 40 Adjustability: Fixed

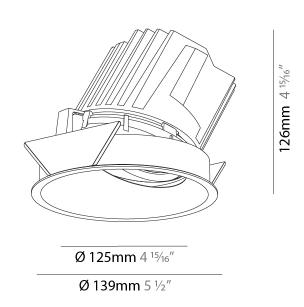
### **RATINGS AND CERTIFICATIONS**

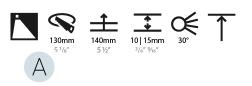
Certified By: Certified for North American Standards

IP rating: IP20

**PROJECT** TYPE SPECIFIER QUANTITY DATE



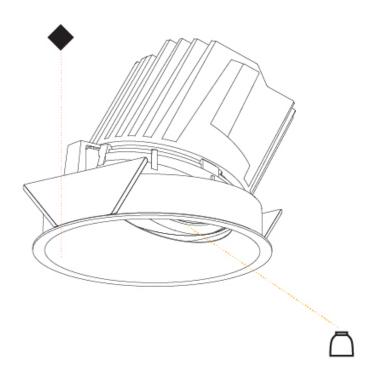






A35341-

| PROJECT   |  |  |  |
|-----------|--|--|--|
| TYPE      |  |  |  |
| SPECIFIER |  |  |  |
| QUANTITY  |  |  |  |
| DATE      |  |  |  |







| Δ | 3 | 5 | 3 | 4 | 4 | _ |
|---|---|---|---|---|---|---|
|   |   |   |   |   |   |   |

base number

Color Finishes
Temperature (Diamond)

1.To build a product code in our configurator select the specify button on the base model # product page

2. To build a manual product code on this datasheet choose from the options listed below in blue font and add the suffix to the base model #

#### **GENERAL**

Series: Bioniq
Subseries: Bioniq Round Wallwash
Brand: Prolicht
Division: Architectural
Mounting Type: Recessed
Mounting Location: Ceiling

Subcategory: Wallwash

PHYSICAL

Shape: Round

Diameter (mm): 139

Diameter (in): 5 ½

Height (mm): 126

Height (in): 4 ½

Eciling Thickness (mm): 10 / 12.5 / 15

Ceiling Thickness (in): 3/8 or 1/2 or 9/16

Min. Recessing Depth (mm): 140

Min. Recessing Depth (in): 5 ½

Light Distribution: Adjustable / Asymmetric

Weight (kg): 0.811

Weight (lbs): 1.79

Fixture Finish: SSR / BKV / CWI / CRY / HAB / LAG / UFT / ITA / RUA / RUR / MIC / FTG / MYG / TWT / LOD / PUS / FRO / FUP / KIA / POP / BLS / SPG / MEY / GOH / GUM / CHC / COM / ABZ / JAG

Fixture Material: Aluminum Die Cast Cut-out Measurements: 130mm / 5 1/8"

#### **ELECTRICAL**

Lamp Type: LED (Zhaga Standard)
Input Wattage (W): 13.2 / 16.5

Total Output Wattage (W): 12 / 14

Dimming: Tri-Mode (Non-Dimming and Phase Dimming (120Vac only) and 0-10V Dimming)

Driver Included: No

Driver Location: Recessed Housing

Driver Type: Constant Current - Universal

Driver Class: Class 2

Housing: See components
Input Voltage (V): 120 - 277

Constant Current (MA): 350

#### LED

Number of LEDs: 1

Color Temperature (°K): 2700 / 3000 / 3500 / 4000

Max. Delivered Lumen (lm): 690 / 760 / 823 / 840

Nominal Lumen (lm): 960 / 1070 / 1156 / 1180

CRI: >90 CRI

Lamp Life (hrs): 50000

#### OPTICAL

Reflector°: 10 Adjustability: Fixed

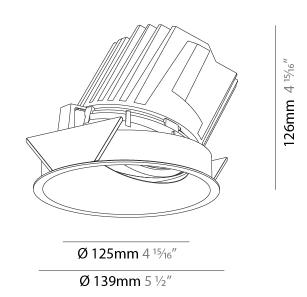
### **RATINGS AND CERTIFICATIONS**

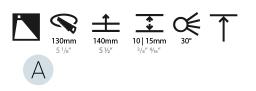
Certified By: Certified for North American Standards

IP rating: IP20

PROJECT
TYPE
SPECIFIER
QUANTITY
DATE



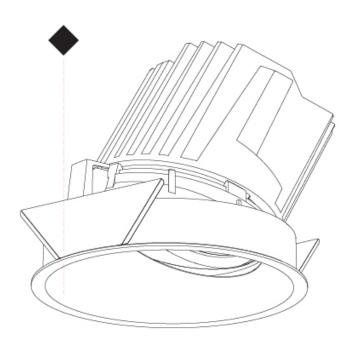






A35344-

| PROJECT   |   |
|-----------|---|
| ТҮРЕ      | - |
| SPECIFIER | - |
| QUANTITY  |   |
| DATE      | - |







A35347-

base number

Color Reflector
Temperature Options

1.To build a product code in our configurator select the specify button on the base model # product page

2. To build a manual product code on this datasheet choose from the options listed below in blue font and add the suffix to the base model #

#### **GENERAL**

Series: Bioniq
Subseries: Bioniq Round Wallwash
Brand: Prolicht
Division: Architectural
Mounting Type: Recessed
Mounting Location: Ceiling

Subcategory: Wallwash

PHYSICAL

Shape: Round

Diameter (mm): 107

Diameter (in): 4  $\frac{3}{16}$ Height (mm): 118

Height (in): 4  $\frac{5}{8}$ Ceiling Thickness (mm): 10 / 12.5 / 15

Ceiling Thickness (in): 3/8 or 1/2 or 9/16

Min. Recessing Depth (mm): 140

Min. Recessing Depth (in): 5  $\frac{1}{2}$ Light Distribution: Adjustable / Asymmetric

Weight (kg): 0.473

Weight (lbs): 1.04

Fixture Finish: SSR / BKV / CWI / CRY / HAB / LAG / UFT / ITA / RUA / RUR / MIC / FTG / MYG / TWT / LOD / PUS / FRO / FUP / KIA / POP / BLS / SPG / MEY / GOH / GUM / CHC / COM / ABZ / JAG

Fixture Material: Aluminum Die Cast Cut-out Measurements: 98mm / 3 7/8"

#### **ELECTRICAL**

Lamp Type: LED (Zhaga Standard) Input Wattage (W): 16.5 Total Output Wattage (W): 14

Dimming: Tri-Mode (Non-Dimming and Phase Dimming (120Vac only) and 0-10V Dimming)

Driver Included: No

Driver Location: Recessed Housing

Driver Type: Constant Current - Universal

Driver Class: Class 2

Housing: See components Input Voltage (V): 120 - 277

Constant Current (MA): 500

#### LED

Number of LEDs: 1

Color Temperature (°K): 2700 / 3000 / 3500 / 4000

Max. Delivered Lumen (lm): 1100 / 1140 / 1196 / 1220

Nominal Lumen (lm): 1386 / 1438 / 1511 / 1542

CRI: >90 CRI

Lamp Life (hrs): 50000

#### OPTICAL

Reflector°: 20 / 40 / 60

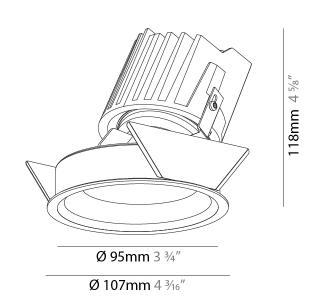
#### **RATINGS AND CERTIFICATIONS**

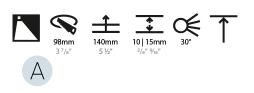
Certified By: Certified for North American Standards

IP rating: IP20





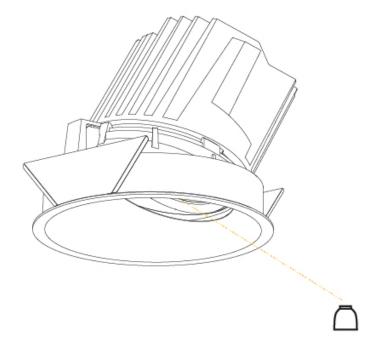






A35347-

| PROJECT   |  |
|-----------|--|
| ГҮРЕ      |  |
| SPECIFIER |  |
| YTITNAUÇ  |  |
| DATE      |  |
|           |  |







# **BIONIQ**

COLOR FINISH CHART

| PROJECT   |  |  |  |
|-----------|--|--|--|
| TYPE      |  |  |  |
| SPECIFIER |  |  |  |
| QUANTITY  |  |  |  |
| DATE      |  |  |  |

#### **Fixture Finish**



**Digital:** Not all screens are calibrated the same, and therefore, colors will appear differently between screens. **Physical:** When texture is involved, there will be variations in color, character and tone within a product series and between product families.

Gun Metal: No Gun Metal finish is alike. It combines a mixture of transparent and black color particles which ensures a highly individual effect and no luminaire being identical. Champagne Cream, Copper Mine, Ancient Bronze + Jazz Gold: These finishes have slight fading from specific powder coating production. Each luminaire will slightly vary.





# **BIONIQ**

# **LEGEND**

|               |  |         |  | -                | ' LLED / DCD DCDW / LL   |
|---------------|--|---------|--|------------------|--|
| <u></u>       | floor-mounted  | ¥       | pivotable  | ⊛                | special LED (upon request) RGB, RGBW, tunable,<br>gold+, meat+, art+, fashion+                 |
| 7             | wall and ceiling: recessed and surface mounted               | C       | rotating   | 0                | warm dim / natural dimming LED   |
| $\uparrow$    | ceiling-mounted and wall-mounted                             | Œ       | illuminate tilted  | 0                | rechargeable battery powered   |
| $\rightarrow$ | wall-mounted   | I       | color of suspension cable                                    |                  | fixture with natural vivid LED (upon request)  |
| Y             | omni-directional light distribution                          | <b></b> | length of suspension cable                                   | CRI              | color rendering index  |
| À             | direct light distribution                                    |         | reflector degree selection                                   | (K)              | color temperature  |
|               | direct/indirect light distribution                           | s s     | super spot   | LM               | lumen (luminous flux)  |
| Y             | indirect light distribution                                  | *       | lens   | ₩)               | efficacy (lumens per watt)   |
|               | asymmetric light distribution                                | 8       | lens pack  | UGR              | Unified Glare Rating (UGR) range from 5-40   |
|               | aura light distribution                                      | 0       | shine ring   | *                | marine grade (AISI 316 stainless steel)  |
| R             | round wall or ceiling cut-out                                | 0       | integrated shine ring with diffuser                          | <b>3</b>         | walk on  |
| 7             | square wall or ceiling cut-out                               |         | free individual colors 01-29                                 | <b>②</b>         | drive on   |
| 4             | the supplied jig specifies the cutout dimensions             | Ĉ       | individual colors: 00 (free of charge), 01-25 (extra charge) | DSC              | Dark Sky Compliance  |
| <b>□</b> ++   | minimum distance (meters) lamp - object                      | •       | luminaire part to be colored (F1)                            | Ġ                | Americans with Disabilities Act (less than 4" off the wall located between 27"-84" from floor) |
| $\hat{\pm}$   | recessed depth   |         | luminaire part to be colored (F2)                            |                  | lamp protected against explosion   |
| 1             | ceiling thickness in mm                                      |         | luminaire part to be colored (F3)                            |                  | blown glass using traditional methods by master glass blower                                   |
| 1             | ceiling thickness selection                                  |         | luminaire part to be colored (F4)                            | <b>●</b> ⑨       | 100  |
|               | dimmable DP (phase), DV (0-10V), DD (dali), DS (step-dim)    |         | luminaire part to be colored (F5)                            |                  | protection class I, protection insulation  |
| <b>₽</b>      | included or excluded LED driver/transformer/<br>control gear | •       | color of 3-circuit adaptor                                   |                  | protection class II, protection insulation   |
| 8             | separately switchable  | $\odot$ | indirect diffuser  | . <b>.</b>       | ETL Certified to UL and CSA Standards  |
| <b>9</b>      | sensor   | O       | direct diffuser  | շ <b>(</b> Մ) սո | UL Certified to UL and CSA Standards   |
|               | remote control   | (1)     | ball-proof (upon request)                                    | <b>®</b> :       | CSA Certified to UL and CSA Standards  |
| J             | available upon request                                       | 9       | accessory  | <b>②</b>         | Certified for North American Standards   |

### **IP RATING**

| IP20 | protected against ingress of solid bodies greater than 12.5mm (finger)  |
|------|---|
| IP33 | protected against ingress of solid bodies greater than 2.5mm<br>protected against sprays of water up to 60 degrees from the vertical (rain)   |
| IP40 | protected against ingress of solid bodies greater than 1mm (wire) no protection against the ingress of moisture                               |
| IP43 | protected against ingress of solid bodies greater than 1mm (wire) protected against sprays of water up to 60 degrees from the vertical (rain) |
| IP44 | protected against ingress of solid bodies greater than 1mm (wire) protected against water splashed from all directions                        |
| IP54 | protected against limited ingress of dust (wet rooms/covered outdoor areas) protected against water splashed from all directions              |
| IP65 | protected against ingress of dust protected against jets of water   |
| IP66 | protected against ingress of dust<br>protected against powerful jets of water or heavy seas   |
| IP67 | protected against ingress of dust<br>protected against immersion of water between 15cm - 1m for 30 minutes                                    |
| IP68 | protected against ingress of dust protected against immersion of water under pressure for long periods  |

### **IK RATING**

above the surface)

| IK03 | protected against 0.35 joules impact (equivalent to 0.25kg mass dropped from 140mm above the surface)    |
|------|--|
| IK04 | protected against 0.5 joules impact (equivalent to 0.25kg mass dropped from 200mm above the surface)     |
| IK05 | protected against 0.7 joules impact (equivalent to 0.25kg mass dropped from 280mm above the surface)     |
| IK06 | protected against 1 joules impact (equivalent to 0.25kg mass dropped from 400mm above the surface)       |
| IK07 | protected against 2 joules impact (equivalent to 0.5kg mass dropped from 400mm above the surface)        |
| IKOB | protected against 5 joules impact (equivalent to 1.7kg mass dropped from 300mm above the surface)        |
| IK09 | protected against 10 joules impact (equivalent to 5.0kg mass dropped from 200mm above the surface)       |
| IK10 | protected against 20 joules impact (equivalent to $5.0 kg$ mass dropped from $400 mm$ above the surface) |

protected against 0.14 joules impact (equivalent to 0.25kg mass dropped from 56mm

protected against 0.2 joules impact (equivalent to 0.25kg mass dropped from 80mm above the surface)  $\,$