## ZANEEN

#### **BOB RECESSED**

### A7200003-

base number

Temperature Options

1.To build a product code in our configurator select the specify button on the base model # product page

2. To build a manual product code on this datasheet choose from the options listed below in blue font and add the suffix to the base model #

#### **GENERAL**

Series: Bob Brand: Letroh Division: Architectural Mounting Type: Recessed Mounting Location: Ceiling Subcategory: Semi-Flush

#### **PHYSICAL**

Shape: Cylinder Diameter (mm): 60 Diameter (in): 2 3/8

Length (mm): 109 Length (in): 4 1/16

Light Distribution: Adjustable / Downlight

Weight (kg): 0.60 Weight (lbs): 1.32 Fixture Finish: WHI / BLK

Fixture Material: Aluminum

Cut-out Measurements: 35mm/1 3/8"

#### **ELECTRICAL**

Lamp Type: LED Input Wattage (W): 20 Total Output Wattage (W): 17

Dimming: Tri-Mode (Non-Dimming and Phase Dimming (120Vac only)

and 0-10V Dimming) Driver Included: Yes

Driver Location: Remote

Driver Type: Constant Current - Universal

Driver Class: Class 2 Input Voltage (V): 120 - 277 Constant Current (MA): 500

Constant Voltage (V): 33.9

#### LED

Color Temperature (°K): 2700 / 3000

Max. Delivered Lumen (lm): 1100 / 1500

CRI: >90 CRI Lamp Life (hrs): 50000

#### OPTICAL

Optic°: 30 / 40 / 60 / OV / RT / WW

Adjustability: Rotational 360°; Tilt 90°

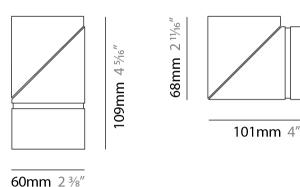
#### **RATINGS AND CERTIFICATIONS**

Certified By: Certified for North American Standards

IP rating: IP20

PROJECT	
ТҮРЕ	
SPECIFIER	
QUANTITY	
DATE	





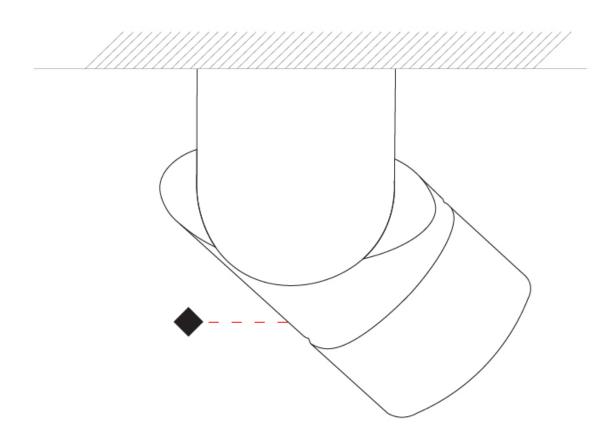




**BOB RECESSED** 

A7200003-

ROJECT	
YPE	
PECIFIER	
UANTITY	
ATE	



#### Disclaimer

white lamp head with white base and side, black lamp head with black base and side, black lamp head with silver base and black side



## **ZANEEN**®

#### **BOB SURFACE**

## A7200004-

base number Temperature Options

1.To build a product code in our configurator select the specify button on the base model # product page

2. To build a manual product code on this datasheet choose from the options listed below in blue font and add the suffix to the base model #

#### GENERAL

Series: Bob	
Brand: Letroh	
Division: Architectural	
Mounting Type: Surface	
Mounting Location: Ceiling	
Subcategory: Semi-Flush	

Division: Architectural
Mounting Type: Surface
Mounting Location: Ceiling
Subcategory: Semi-Flush
PHYSICAL
Shape: Cylinder
Diameter (mm): 60
Diameter (in): 2 3// <sub>8</sub>
Length (mm): 110
Length (in): 4 <sup>5</sup> / <sub>16</sub>
Depth (mm): 110
Depth (in): $4\frac{5}{16}$
Light Distribution: Adjustable / Direct
Weight (kg): 0.76
Weight (lbs): 1.67
Fixture Finish: WHI / BLK
Fixture Material: Aluminum
ELECTRICAL

Lamp Type: LED
Input Wattage (W): 20
Total Output Wattage (W): 17
Dimming: Tri-Mode (Non-Dimming and Phase Dimming (120Vac only) and 0-10V Dimming)
Driver Included: Yes
Driver Location: Integrated
Driver Type: Constant Current - Universal
Driver Class: Class 2
Input Voltage (V): 120 - 277
Constant Current (MA): 500

Constant Current (MA). 300	
LED	
Color Temperature (°K): 2700 / 3000	
Max. Delivered Lumen (lm): 1800 / 1900	
CRI: >90 CRI	
Lamp Life (hrs): 50000	
OPTICAL	
Optic°: 30 / 40 60 / OV / RT / WW	

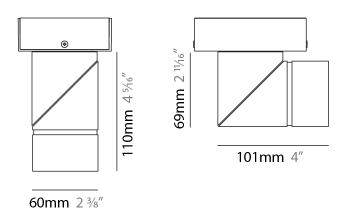
Adjustability: Rotational 360°; Tilt 90°	
DATINGS AND SERTIFICATIONS	

#### RATINGS AND CERTIFICATIONS

Certified By: Certified for North American Standards	
IP rating: IP20	







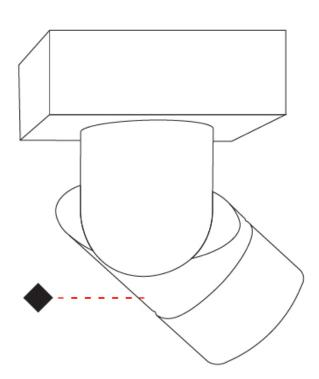




**BOB SURFACE** 

A7200004-

PROJECT	
YPE	
SPECIFIER	
QUANTITY	
DATE	



#### Disclaimer

white lamp head with white base and side, black lamp head with black base and side, black lamp head with silver base and black side



# **ZANEEN**®

#### **BOB RECESSED**

### A7200006-

base number

Color Finish
Temperature Options

Lens Options

1.To build a product code in our configurator select the specify button on the base model # product page

2. To build a manual product code on this datasheet choose from the options listed below in blue font and add the suffix to the base model #

#### **GENERAL**

Series: Bob	
Brand: Letroh	
Division: Architectural	
Mounting Type: Recessed	
Mounting Location: Ceiling	
Subcategory: Semi-Flush	

#### PHYSICAL

Shape: Cylinder
Diameter (mm): 60
Diameter (in): 2 1/8
Length (mm): 109
Length (in): 4 5/16
Light Distribution: Adjustable / Downlight
Weight (kg): 0.60
Weight (lbs): 1.32
Fixture Finish: WHI / BLK
Fixture Material: Aluminum
Cut-out Measurements: 35mm/1 3/8"

#### ELECTRICAL

Lamp Type: LED
Input Wattage (W): 13.5
Total Output Wattage (W): 12.1
Dimming: Tri-Mode (Non-Dimming and Phase Dimming (120Vac only) and 0-10V Dimming)
Driver Included: Yes
Driver Location: Remote
Driver Type: Constant Current - Universal
Driver Class: Class 2
Input Voltage (V): 120 - 277

#### LED

Color Temperature (°K): 2700 / 3000	
Max. Delivered Lumen (lm): 1100 / 1500	
CRI: >90 CRI	
Lamp Life (hrs): 50000	

#### OPTICAL

Optic°: 30 / 40 / 60 / OV / RT / WW
Adjustability: Rotational 360°; Tilt 90°

#### **RATINGS AND CERTIFICATIONS**

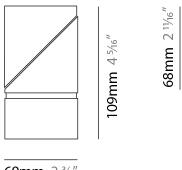
Constant Current (MA): 350

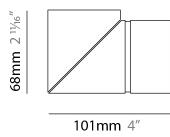
Certified By: Certified for North American Standards

IP rating: IP20









60mm 2 3/8"

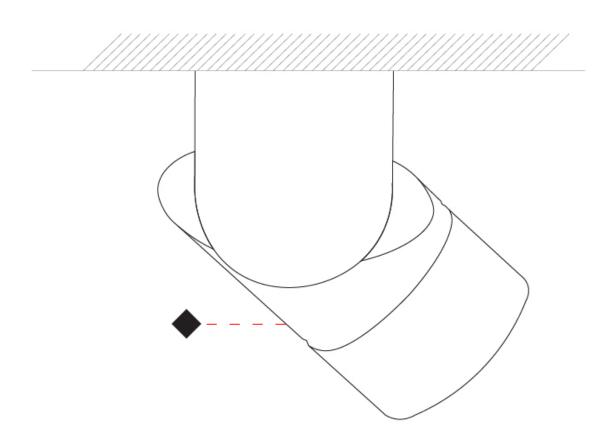




**BOB RECESSED** 

A7200006-

PROJECT	
YPE	_
PECIFIER	_
QUANTITY	_
DATE	_



#### Disclaimer

white lamp head with white base and side, black lamp head with black base and side, black lamp head with silver base and black side






#### **BOB**

PROJECT				
TYPE				
SPECIFIER				
QUANTITY				
DATE				

#### **Fixture Finish**

White	- WF	łI .		



**Digital:** Not all screens are calibrated the same, and therefore, colors will appear differently between screens. **Physical:** When texture is involved, there will be variations in color, character and tone within a product series and between product families.





**BOB** 

### **LEGEND**

140		_		1	: 1150 / DOD DOD DODW
<u></u>	floor-mounted	¥	pivotable	⊛	special LED (upon request) RGB, RGBW, tunable, gold+, meat+, art+, fashion+
7	wall and ceiling: recessed and surface mounted	0	rotating	0	warm dim / natural dimming LED
$\overline{\uparrow}$	ceiling-mounted and wall-mounted	Œ	illuminate tilted	0	rechargeable battery powered
$\rightarrow$	wall-mounted	I	color of suspension cable	in the second	fixture with natural vivid LED (upon request)
Y	omni-directional light distribution	1	length of suspension cable	CRI	color rendering index
À	direct light distribution	Δ	reflector degree selection	(K)	color temperature
	direct/indirect light distribution	s s	super spot	LM	lumen (luminous flux)
M	indirect light distribution	*	lens	₩)	efficacy (lumens per watt)
	asymmetric light distribution	8	lens pack	UGR	Unified Glare Rating (UGR) range from 5-40
	aura light distribution	0	shine ring	*	marine grade (AISI 316 stainless steel)
R	round wall or ceiling cut-out	0	integrated shine ring with diffuser	30	walk on
Z)	square wall or ceiling cut-out		free individual colors 01-29	<b>②</b>	drive on
4	the supplied jig specifies the cutout dimensions	Ĉ	individual colors: 00 (free of charge), 01-25 (extra charge)	OSC	Dark Sky Compliance
<b>d</b> •,→	minimum distance (meters) lamp - object	<b>♦</b>	luminaire part to be colored (F1)	Ġ	Americans with Disabilities Act (less than 4" off the wall located between 27"-84" from floor)
主	recessed depth		luminaire part to be colored (F2)		lamp protected against explosion
1	ceiling thickness in mm	•	luminaire part to be colored (F3)		blown glass using traditional methods by master glass blower
1	ceiling thickness selection		luminaire part to be colored (F4)		acoustic material
	dimmable DP (phase), DV (0-10V), DD (dali), DS (step-dim)	•	luminaire part to be colored (F5)		protection class I, protection insulation
E NORTH	included or excluded LED driver/transformer/ control gear	•	color of 3-circuit adaptor		protection class II, protection insulation
४	separately switchable	$\odot$	indirect diffuser		ETL Certified to UL and CSA Standards
<b>9</b>	sensor	0	direct diffuser	c (U) us	UL Certified to UL and CSA Standards
	remote control	1	ball-proof (upon request)	<b>®</b> :	CSA Certified to UL and CSA Standards
J	available upon request	0	accessory	<b>Z</b>	Certified for North American Standards

#### **IP RATING**

IP20	protected against ingress of solid bodies greater than 12.5mm (finger)
IP33	protected against ingress of solid bodies greater than 2.5mm protected against sprays of water up to 60 degrees from the vertical (rain)
IP40	protected against ingress of solid bodies greater than 1mm (wire) no protection against the ingress of moisture
IP43	protected against ingress of solid bodies greater than 1mm (wire) protected against sprays of water up to 60 degrees from the vertical (rain)
IP44	protected against ingress of solid bodies greater than 1mm (wire) protected against water splashed from all directions
IP54	protected against limited ingress of dust (wet rooms/covered outdoor areas) protected against water splashed from all directions
IP65	protected against ingress of dust protected against jets of water
IP66	protected against ingress of dust protected against powerful jets of water or heavy seas
IP67	protected against ingress of dust protected against immersion of water between 15cm - 1m for 30 minutes
IP68	protected against ingress of dust protected against immersion of water under pressure for long periods

#### **IK RATING**

above the surface)

100000	2010 (PACA - 2017 - 201
IK02	protected against 0.2 joules impact (equivalent to 0.25kg mass dropped from 80mm above the surface)
ІКОЗ	protected against 0.35 joules impact (equivalent to 0.25kg mass dropped from 140mm above the surface)
IK04	protected against 0.5 joules impact (equivalent to 0.25kg mass dropped from 200mm above the surface)
IK05	protected against 0.7 joules impact (equivalent to 0.25kg mass dropped from 280mm above the surface)
IK06	protected against 1 joules impact (equivalent to 0.25kg mass dropped from 400mm above the surface)
IK07	protected against 2 joules impact (equivalent to 0.5kg mass dropped from 400mm above the surface)
IK08	protected against 5 joules impact (equivalent to 1.7kg mass dropped from 300mm above the surface)
IK09	protected against 10 joules impact (equivalent to 5.0kg mass dropped from 200mm above the surface)

protected against 20 joules impact (equivalent to 5.0kg mass dropped from 400mm above the surface)

protected against 0.14 joules impact (equivalent to 0.25kg mass dropped from 56mm