CONFUSIONE SURFACE

D132000

base number

1. To build a product code in our configurator select the specify button on the base model # product page

2. To build a manual product code on this datasheet choose from the options listed below in blue font and add the suffix to the base model #

GENERAL

GENERAL
Series: Confusione
Brand: Knikerboker
Division: Design
Mounting Type: Surface
Mounting Location: Ceiling
Subcategory: Ambient
PHYSICAL
Shape: Round
Diameter (mm): 500
Diameter (in): 19 ¹¹ / ₁₆
Light Distribution: Direct / Indirect
Fixture Finish: ANA
Fixture Material: Aluminum
ELECTRICAL
Number of Lamps: 10
Lamp Type: LED
Input Wattage (W): 12
Bulb Included: Bulb Included
Total Output Wattage (W): 10
Max. Wattage Per Lamp (W): 1
Lamp Base: G4
Dimming: 0-10V Dimming / Phase Dimming (120Vac Only)
Driver Included: Yes
Driver Location: Integrated
Driver Type: Constant Voltage - Universal
Driver Class: Class 2
Input Voltage (V): 120 - 277
Output Voltage (V): 12
Upon Request: (Not included - see components) Remote: 0-10Vdc dimming / Phase dimming @120Vac only / (Included) Integral: Non-
dimming 277Vac
LED
Color Temperature (°K): 3000 Max. Delivered Lumen (lm): 800
CRI: >80 CRI

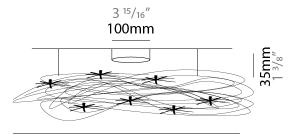
OPTICAL

RATINGS AND CERTIFICATIONS

Certified By: CSA Certified to UL and CSA Standards	
IP rating: IP20	

PROJECT		
ТҮРЕ		
SPECIFIER		
QUANTITY		
DATE		





500mm 19¹¹/16"

Zaneen Group Inc. © 2024, T 1800-388-3382, F 416-247-9319, www.zaneen.com

Available for International specifications by adding 'INT' at the end of the existing Model #. For assistance on 'custom' specifications, contact zteam@zaneen.com.

In a constant effort to supply the best product, we reserve the right to change specifications or materials without notice. The most recent specification sheets are found at zaneen.com

CONFUSIONE SURFACE

D132000

OJECT
PE
ECIFIER
JANTITY
TE



Zaneen Group Inc. © 2024, T 1800-388-3382, F 416-247-9319, www.zaneen.com

Available for International specifications by adding 'INT' at the end of the existing Model #. For assistance on 'custom' specifications, contact zteam@zaneen.com. In a constant effort to supply the best product, we reserve the right to change specifications or materials without notice. The most recent specification sheets are found at zaneen.com

Page 2/24



CONFUSIONE SURFACE

D132001

base number

1. To build a product code in our configurator select the specify button on the base model # product page

2. To build a manual product code on this datasheet choose from the options listed below in blue font and add the suffix to the base model #

GENERAL

GENERAL	
Series: Confusione	
Brand: Knikerboker	
Division: Design	
Mounting Type: Surface	
Mounting Location: Ceiling	
Subcategory: Ambient	
PHYSICAL	
Shape: Round	
Diameter (mm): 750	
Diameter (in): 29 $\frac{1}{2}$	
Light Distribution: Direct / Indirect	
Fixture Finish: ANA	
Fixture Material: Aluminum	
ELECTRICAL	
Number of Lamps: 10	
Lamp Type: LED	
Input Wattage (W): 12	
Bulb Included: Bulb Included	
Total Output Wattage (W): 10	
Max. Wattage Per Lamp (W): 1	
Lamp Base: G4	
Dimming: 0-10V Dimming / Phase Dimming (120Vac Only)	
Driver Included: Yes	
Driver Location: Integrated	
Driver Type: Constant Voltage - Universal	
Driver Class: Class 2	
Input Voltage (V): 120 - 277	
Output Voltage (V): 12	
Upon Request: (Not included - see components) Remote: 0-10 dimming / Phase dimming @120Vac only / (Included) Integra dimming 277Vac	
LED	
Number of LEDs: 10	
Color Temperature (°K): 3000	
Max. Delivered Lumen (lm): 800	

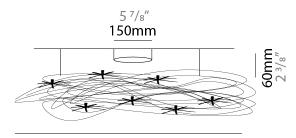
OPTICAL

RATINGS AND CERTIFICATIONS

Certified By: CSA Certified to UL and CSA Standards IP rating: IP20

PROJECT			
TYPE			
SPECIFIER			
QUANTITY			
DATE			





750mm 29 1/2"

Zaneen Group Inc. © 2024, T 1800-388-3382, F 416-247-9319, www.zaneen.com

Available for International specifications by adding 'INT' at the end of the existing Model #. For assistance on 'custom' specifications, contact zteam@zaneen.com.

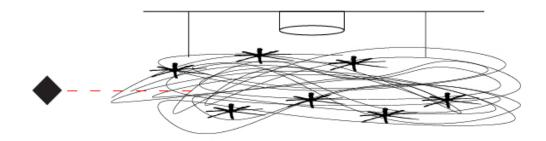
In a constant effort to supply the best product, we reserve the right to change specifications or materials without notice. The most recent specification sheets are found at zaneen.com



CONFUSIONE SURFACE

D132001

PROJECT			
ТҮРЕ			
SPECIFIER			
QUANTITY			
DATE			



Zaneen Group Inc. © 2024, T 1800-388-3382, F 416-247-9319, www.zaneen.com

CONFUSIONE SURFACE

D132002

base number

1. To build a product code in our configurator select the specify button on

the base model # product page 2. To build a manual product code on this datasheet choose from the options listed below in blue font and add the suffix to the base model #

GENERAL

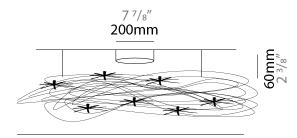
Series: Confusione	
Brand: Knikerboker	
Division: Design	
Mounting Type: Surface	
Mounting Location: Ceiling	
Subcategory: Ambient	
PHYSICAL	
Shape: Round	
Diameter (mm): 1000	
Diameter (in): 39 ³ / ₈	
Light Distribution: Direct / Indirect	
Fixture Finish: ANA	
Fixture Material: Aluminum	
ELECTRICAL	
Number of Lamps: 15	
Lamp Type: LED	
Input Wattage (W): 18	
Bulb Included: Bulb Included	
Total Output Wattage (W): 15	
Max. Wattage Per Lamp (W): 1	
Lamp Base: G4	
Dimming: 0-10V Dimming / Phase Dimming (120Vac Only)	
Driver Included: Yes	
Driver Location: Integrated	
Driver Type: Constant Voltage - Universal	
Driver Class: Class 2	
Input Voltage (V): 120 - 277	
Output Voltage (V): 12	
Upon Request: (Not included - see components) Remote: 0-10Vdc dimming / Phase dimming @120Vac only / (Included) Integral: Non dimming 277Vac	1-
LED	
Number of LEDs: 15	
Color Temperature (°K): 3000	
Max. Delivered Lumen (lm): 1200	
CRI: >80 CRI	
OPTICAL	
PATINGS AND CEPTIFICATIONS	

RATINGS AND CERTIFICATIONS

Certified By: CSA Certified to UL and CSA Standards	
IP rating: IP20	

PROJECT
ТҮРЕ
SPECIFIER
QUANTITY
DATE





1000mm 39 3/16"

Zaneen Group Inc. © 2024, T 1800-388-3382, F 416-247-9319, www.zaneen.com

Available for International specifications by adding 'INT' at the end of the existing Model #. For assistance on 'custom' specifications, contact zteam@zaneen.com.

CONFUSIONE SURFACE

D132002

PROJECT			
ТҮРЕ			
SPECIFIER			
QUANTITY			
DATE			





CONFUSIONE SURFACE

D132069

base number

1. To build a product code in our configurator select the specify button on the base model # product page

2. To build a manual product code on this datasheet choose from the options listed below in blue font and add the suffix to the base model #

GENERAL

GENERAL	
Series: Confusione	
Brand: Knikerboker	
Division: Design	
Mounting Type: Surface	
Mounting Location: Ceiling	
Subcategory: Ambient	
PHYSICAL	
Shape: Curves	
Diameter (mm): 500	
Diameter (in): 16 $\frac{1}{1_{16}}$	
Light Distribution: Direct / Indirect	
Fixture Finish: ANA	
Fixture Material: Anodized Aluminum	
ELECTRICAL	
Number of Lamps: 10	
Lamp Type: LED	
Input Wattage (W): 12	
Bulb Included: Bulb Included	
Total Output Wattage (W): 10	
Max. Wattage Per Lamp (W): 1	
Lamp Base: G4	
Dimming: 0-10V Dimming / Phase Dimming (120Vac Only)	
Driver Included: Yes	
Driver Location: Integrated	
Driver Type: Constant Voltage - Universal	
Driver Class: Class 2	
Input Voltage (V): 120 - 277	
Output Voltage (V): 12	
Upon Request: (Not included - see components) Remote: 0-10Vdc diaming / Phase dimming @120Vac only / (Included) Integral: Non-	
dimming 277Vac	
LED	
Color Temperature (°K): 3000 Max. Delivered Lumen (lm): 800	
Max. Delivered Lumen (im): 800	

CRI: >80 CRI

OPTICAL

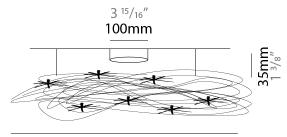
RATINGS AND CERTIFICATIONS

Certified By: Certified for North American Standards	
IP rating: IP20	

PROJECT		
TYPE		
SPECIFIER		
QUANTITY		

DATE





500mm 19¹¹/16"

Zaneen Group Inc. © 2024, T 1800-388-3382, F 416-247-9319, www.zaneen.com

Available for International specifications by adding 'INT' at the end of the existing Model #. For assistance on 'custom' specifications, contact zteam@zaneen.com.

In a constant effort to supply the best product, we reserve the right to change specifications or materials without notice. The most recent specification sheets are found at zaneen.com

CONFUSIONE SURFACE

D132069

PROJECT			
ТҮРЕ			
SPECIFIER			
QUANTITY			
DATE			



Zaneen Group Inc. © 2024, T 1800-388-3382, F 416-247-9319, www.zaneen.com

CONFUSIONE SURFACE

D132070

base number

1. To build a product code in our configurator select the specify button on the base model # product page

2. To build a manual product code on this datasheet choose from the options listed below in blue font and add the suffix to the base model #

GENERAL

Series: Confusione
Brand: Knikerboker
Division: Design
Mounting Type: Surface
Mounting Location: Ceiling
Subcategory: Ambient
PHYSICAL
Shape: Curves
Diameter (mm): 750
Diameter (in): 29 ¹ / ₂
Light Distribution: Direct / Indirect
Fixture Finish: ANA
Fixture Material: Anodized Aluminum
ELECTRICAL
Number of Lamps: 10
Lamp Type: LED
Input Wattage (W): 12
Bulb Included: Bulb Included
Total Output Wattage (W): 10
Max. Wattage Per Lamp (W): 1
Lamp Base: G4
Dimming: 0-10V Dimming / Phase Dimming (120Vac Only)
Driver Included: Yes
Driver Location: Integrated
Driver Type: Constant Voltage - Universal
Driver Class: Class 2
Input Voltage (V): 120 - 277
Output Voltage (V): 12
Lamp Voltage (V): 12
Upon Request: (Not included - see components) Remote: 0-10Vdc dimming / Phase dimming @120Vac only / (Included) Integral: Non- dimming 277Vac
LED

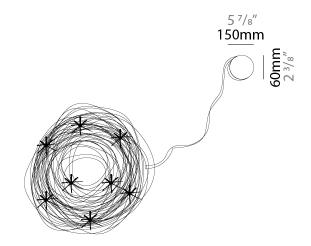
Color Temperature (°K): 3000 Max. Delivered Lumen (lm): 800 CRI: >80 CRI OPTICAL

RATINGS AND CERTIFICATIONS	

Certified By: Certified for North American Standards	
IP rating: IP20	

DATE			
QUANTITY			
SPECIFIER			
TYPE			
PROJECT			



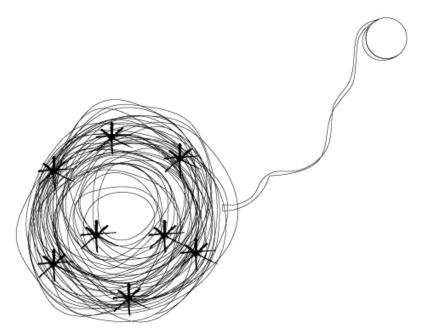


750mm 29 1/2"

CONFUSIONE SURFACE

D132070

PROJECT			
TYPE			
SPECIFIER			
QUANTITY			
DATE			



Zaneen Group Inc. © 2024, T 1800-388-3382, F 416-247-9319, www.zaneen.com

CONFUSIONE SURFACE

D132071

base number

1. To build a product code in our configurator select the specify button on the base model # product page

2. To build a manual product code on this datasheet choose from the options listed below in blue font and add the suffix to the base model #

GENERAL

Series: Confusione
Brand: Knikerboker
Division: Design
Mounting Type: Surface
Mounting Location: Ceiling
Subcategory: Ambient
PHYSICAL
Shape: Curves
Diameter (mm): 1000
Diameter (in): 39 ³ / ₈
Light Distribution: Direct / Indirect
Fixture Finish: ANA
Fixture Material: Anodized Aluminum
ELECTRICAL
Number of Lamps: 15
Lamp Type: LED
Input Wattage (W): 18
Bulb Included: Bulb Included
Total Output Wattage (W): 15
Max. Wattage Per Lamp (W): 1
Lamp Base: G4
Dimming: 0-10V Dimming / Phase Dimming (120Vac Only)
Driver Included: Yes
Driver Location: Integrated
Driver Type: Constant Voltage - Universal
Driver Class: Class 2
Input Voltage (V): 120 - 277
Output Voltage (V): 12
Upon Request: (Not included - see components) Remote: 0-10Vdc dimming / Phase dimming @120Vac only / (Included) Integral: Non- dimming 277Vac
LED
Color Temperature (°K): 3000

Color Temperature (°K): 3000	
Max. Delivered Lumen (lm): 1200	
CRI: >80 CRI	

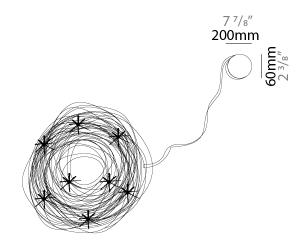
OPTICAL

RATINGS AND CERTIFICATIONS

Certified By: Certified for North American Standards	
IP rating: IP20	

ТҮРЕ			
SPECIFIER			
QUANTITY			
DATE			



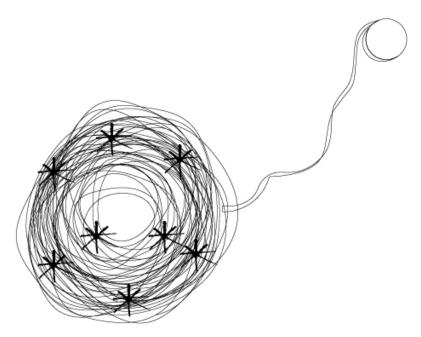


1000mm 39 3/16"

CONFUSIONE SURFACE

D132071

PROJECT			
ТҮРЕ			
SPECIFIER			
QUANTITY			
DATE			



Zaneen Group Inc. © 2024, T 1800-388-3382, F 416-247-9319, www.zaneen.com

CONFUSIONE SURFACE

D133009

base number

1. To build a product code in our configurator select the specify button on the base model # product page

2. To build a manual product code on this datasheet choose from the options listed below in blue font and add the suffix to the base model #

GENERAL

GENERAL
Series: Confusione
Brand: Knikerboker
Division: Design
Mounting Type: Surface
Mounting Location: Wall
Subcategory: Ambient
PHYSICAL
Shape: Abstract
Diameter (mm): 500
Diameter (in): 19 ¹¹ / ₁₆
Height (mm): 500
Height (in): 19 ¹¹ / ₁₆
Light Distribution: Direct / Indirect
Fixture Finish: ANA
Fixture Material: Aluminum
ELECTRICAL
Number of Lamps: 10
Lamp Type: LED
Input Wattage (W): 12
Bulb Included: Bulb Included
Total Output Wattage (W): 10
Max. Wattage Per Lamp (W): 1
Lamp Base: G4
Dimming: Non-Dimmable
Driver Included: Yes
Driver Location: Integrated
Driver Type: Constant Voltage - Universal
Driver Class: Class 2
Input Voltage (V): 120 - 277
Output Voltage (V): 12
Upon Request: Remote: 0-10Vdc dimming / Phase dimming @120Va only
LED
Number of LEDs: 10
Color Temperature (°K): 3000
Max Delivered Lumen (Im): 800

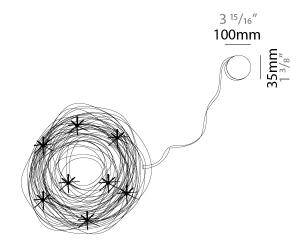
Max. Delivered Lumen (lm): 800 CRI: >80 CRI OPTICAL

RATINGS AND CERTIFICATIONS

Certified By: Certified for North American Standards	
IP rating: IP20	

PROJECT			
TYPE			
SPECIFIER			
QUANTITY			
DATE			



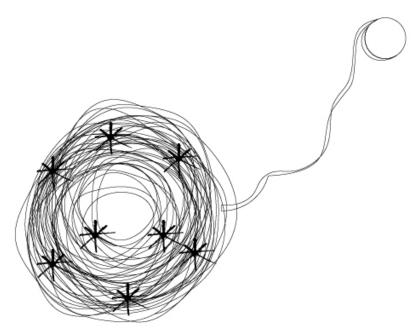


500mm 19¹¹/16"

CONFUSIONE SURFACE

D133009

PROJECT			
ТҮРЕ			
SPECIFIER			
QUANTITY			
DATE			



Zaneen Group Inc. © 2024, T 1800-388-3382, F 416-247-9319, www.zaneen.com

CONFUSIONE SURFACE

D133010

base number

1. To build a product code in our configurator select the specify button on the base model # product page

2. To build a manual product code on this datasheet choose from the options listed below in blue font and add the suffix to the base model #

GENERAL

GENERAL
Series: Confusione
Brand: Knikerboker
Division: Design
Mounting Type: Surface
Mounting Location: Wall
Subcategory: Ambient
PHYSICAL
Shape: Abstract
Diameter (mm): 750
Diameter (in): 29 ¹ / ₂
Height (mm): 750
Height (in): 29 ¹ / ₂
Light Distribution: Direct / Indirect
Fixture Finish: ANA
Fixture Material: Aluminum
ELECTRICAL
Number of Lamps: 10
Lamp Type: LED
Input Wattage (W): 12
Bulb Included: Bulb Included
Total Output Wattage (W): 10
Max. Wattage Per Lamp (W): 1
Lamp Base: G4
Dimming: 0-10V Dimming / Phase Dimming (120Vac Only)
Driver Included: Yes
Driver Location: Integrated
Driver Type: Constant Voltage - Universal
Driver Class: Class 2
Input Voltage (V): 120 - 277
Output Voltage (V): 12
Upon Request: (Not included - see components) Remote: 0-10Vdc dimming / Phase dimming @120Vac only / (Included) Integral: No dimming 277Vac
LED

LED

Color Temperature (°K): 3000 Max. Delivered Lumen (Im): 800

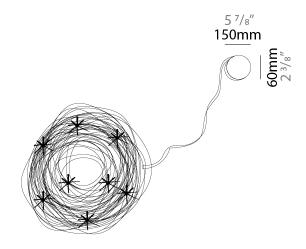
CRI: >80 CRI

OPTICAL

RATINGS AND CERTIFICATIONS

Certified By: Certified for North American Standards IP rating: IP20






750mm 29 1/2"

D

CONFUSIONE SURFACE

D133010

PROJECT			
TYPE			
SPECIFIER			
QUANTITY			
DATE			



Zaneen Group Inc. © 2024, T 1800-388-3382, F 416-247-9319, www.zaneen.com

CONFUSIONE SURFACE

D133011

base number

1. To build a product code in our configurator select the specify button on the base model # product page

2. To build a manual product code on this datasheet choose from the options listed below in blue font and add the suffix to the base model #

GENERAL

Series: Confusione Brand: Knikerboker Division: Design Mounting Type: Surface Mounting Location: Wall Subcategory: Ambient PHYSICAL Shape: Abstract Diameter (mm): 1000 Diameter (in): 39 ³ / ₆ Height (mm): 1000 Height (in): 39 ³ / ₆ Light Distribution: Direct / Indirect Fixture Finish: ANA Fixture Material: Aluminum ELECTRICAL Number of Lamps: 15 Lamp Type: LED Input Wattage (W): 18 Bulb Included: Bulb Included Total Output Wattage (W): 15 Max. Wattage Per Lamp (W): 1 Lamp Base: G4 Dimming: 0-10V Dimming / Phase Dimming (120Vac Only) Driver Included: Yes Driver Location: Integrated Driver Type: Constant Voltage - Universal Driver Class: Class 2 Input Voltage (V): 12 Upon Request: (Not included - see components) Remote: 0-10Vdc dimming 277Vac	GENERAL	
Division: Design Mounting Type: Surface Mounting Location: Wall Subcategory: Ambient PHYSICAL Shape: Abstract Diameter (mm): 1000 Diameter (in): $39 \frac{3}{6}$ Height (mm): 1000 Height (in): $39 \frac{3}{6}$ Light Distribution: Direct / Indirect Fixture Finish: ANA Fixture Material: Aluminum ELECTRICAL Number of Lamps: 15 Lamp Type: LED Input Wattage (W): 18 Bulb Included: Bulb Included Total Output Wattage (W): 15 Max. Wattage Per Lamp (W): 1 Lamp Base: G4 Dimming: 0-10V Dimming / Phase Dimming (120Vac Only) Driver Included: Yes Driver Class: Class 2 Input Voltage (V): 12 Upon Request: (Not included - see components) Remote: 0-10Vdc dimming / Phase dimming @120Vac only / (Included) Integral Non-	Series: Confusione	
Mounting Type: Surface Mounting Location: Wall Subcategory: Ambient PHYSICAL Shape: Abstract Diameter (im): 1000 Diameter (in): 39 ³ / ₈ Height (mm): 1000 Height (in): 39 ³ / ₈ Light Distribution: Direct / Indirect Fixture Finish: ANA Fixture Finish: ANA Fixture Material: Aluminum ELECTRICAL Number of Lamps: 15 Lamp Type: LED Input Wattage (W): 18 Bulb Included: Bulb Included Total Output Wattage (W): 15 Max. Wattage Per Lamp (W): 1 Lamp Base: G4 Dimming: 0-10V Dimming / Phase Dimming (120Vac Only) Driver Location: Integrated Driver Type: Constant Voltage - Universal Driver Class: Class 2 Input Voltage (V): 12 Upon Request: (Not included - see components) Remote: 0-10Vdc dimming (Phase dimming @120Vac only / (Included) Integral Non-	Brand: Knikerboker	
Mounting Location: Wall Subcategory: Ambient PHYSICAL Shape: Abstract Diameter (mm): 1000 Diameter (in): 39 $\frac{3}{5}$ Height (mm): 1000 Height (in): 39 $\frac{3}{5}$ Light Distribution: Direct / Indirect Fixture Finish: ANA Fixture Material: Aluminum ELECTRICAL Number of Lamps: 15 Lamp Type: LED Input Wattage (W): 18 Bulb Included: Bulb Included Total Output Wattage (W): 15 Max. Wattage Per Lamp (W): 1 Lamp Base: G4 Dimming: 0-10V Dimming / Phase Dimming (120Vac Only) Driver Location: Integrated Driver Type: Constant Voltage - Universal Driver Class: Class 2 Input Voltage (V): 12 Upon Request: (Not included - see components) Remote: 0-10Vdc dimming / Phase dimming @120Vac only / (Included) Integral Non-	Division: Design	
Subcategory: Ambient PHYSICAL Shape: Abstract Diameter (mm): 1000 Diameter (in): 39 $\frac{3}{4}$ Height (mm): 1000 Height (in): 39 $\frac{3}{4}$ Light Distribution: Direct / Indirect Fixture Finish: ANA Fixture Material: Aluminum ELECTRICAL Number of Lamps: 15 Lamp Type: LED Input Wattage (W): 18 Bulb Included: Bulb Included Total Output Wattage (W): 15 Max. Wattage Per Lamp (W): 1 Lamp Base: G4 Dimming: 0-10V Dimming / Phase Dimming (120Vac Only) Driver Included: Yes Driver Location: Integrated Driver Type: Constant Voltage - Universal Driver Class: Class 2 Input Voltage (V): 12 Upon Request: (Not included - see components) Remote: 0-10Vdc dimming / Phase dimming @120Vac only / (Included) Integral Non-	Mounting Type: Surface	
PHYSICAL Shape: Abstract Diameter (im): 1000 Diameter (in): 39 ³ / ₆ Height (mm): 1000 Height (in): 39 ³ / ₆ Light Distribution: Direct / Indirect Fixture Finish: ANA Fixture Material: Aluminum ELECTRICAL Number of Lamps: 15 Lamp Type: LED Input Wattage (W): 18 Bulb Included: Bulb Included Total Output Wattage (W): 15 Max. Wattage Per Lamp (W): 1 Lamp Base: G4 Dimming: 0-10V Dimming / Phase Dimming (120Vac Only) Driver Location: Integrated Driver Type: Constant Voltage - Universal Driver Class: Class 2 Input Voltage (V): 12 Upon Request: (Not included - see components) Remote: 0-10Vdc dimming / Phase dimming @120Vac only / (Included) Integral Non-	Mounting Location: Wall	
Shape: Abstract Diameter (mm): 1000 Diameter (in): 39 $\frac{3}{4}$ Height (mm): 1000 Height (in): 39 $\frac{3}{4}$ Light Distribution: Direct / Indirect Fixture Finish: ANA Fixture Material: Aluminum ELECTRICAL Number of Lamps: 15 Lamp Type: LED Input Wattage (W): 18 Bulb Included: Bulb Included Total Output Wattage (W): 15 Max. Wattage Per Lamp (W): 1 Lamp Base: G4 Dimming: 0-10V Dimming / Phase Dimming (120Vac Only) Driver Included: Yes Driver Location: Integrated Driver Type: Constant Voltage - Universal Driver Class: Class 2 Input Voltage (V): 12 Upon Request: (Not included - see components) Remote: 0-10Vdc dimming / Phase dimming @120Vac only / (Included) Integral Non-	Subcategory: Ambient	
Diameter (mm): 1000 Diameter (in): 39 $\frac{3}{4}$ Height (mm): 1000 Height (in): 39 $\frac{3}{6}$ Light Distribution: Direct / Indirect Fixture Finish: ANA Fixture Material: Aluminum ELECTRICAL Number of Lamps: 15 Lamp Type: LED Input Wattage (W): 18 Bulb Included: Bulb Included Total Output Wattage (W): 15 Max. Wattage Per Lamp (W): 1 Lamp Base: G4 Dimming: 0-10V Dimming / Phase Dimming (120Vac Only) Driver Included: Yes Driver Location: Integrated Driver Type: Constant Voltage - Universal Driver Class: Class 2 Input Voltage (V): 12 Upon Request: (Not included - see components) Remote: 0-10Vdc dimming (Phase dimming @120Vac only / (Included) Integral Non-	PHYSICAL	
Diameter (in): 39 $\frac{3}{6}$ Height (mm): 1000 Height (in): 39 $\frac{3}{6}$ Light Distribution: Direct / Indirect Fixture Finish: ANA Fixture Material: Aluminum ELECTRICAL Number of Lamps: 15 Lamp Type: LED Input Wattage (W): 18 Bulb Included: Bulb Included Total Output Wattage (W): 15 Max. Wattage Per Lamp (W): 1 Lamp Base: G4 Dimming: 0-10V Dimming / Phase Dimming (120Vac Only) Driver Included: Yes Driver Location: Integrated Driver Type: Constant Voltage - Universal Driver Class: Class 2 Input Voltage (V): 12 Upon Request: (Not included - see components) Remote: 0-10Vdc dimming / Phase dimming @120Vac only / (Included) Integral Non-	Shape: Abstract	
Height (mm): 1000 Height (in): 39 $\frac{3}{8}$ Light Distribution: Direct / Indirect Fixture Finish: ANA Fixture Material: Aluminum ELECTRICAL Number of Lamps: 15 Lamp Type: LED Input Wattage (W): 18 Bulb Included: Bulb Included Total Output Wattage (W): 15 Max. Wattage Per Lamp (W): 1 Lamp Base: G4 Dimming: 0-10V Dimming / Phase Dimming (120Vac Only) Driver Included: Yes Driver Location: Integrated Driver Type: Constant Voltage - Universal Driver Class: Class 2 Input Voltage (V): 12 Upon Request: (Not included - see components) Remote: 0-10Vdc dimming (Phase dimming @120Vac only / (Included) Integral Non-	Diameter (mm): 1000	
Height (in): 39 ³ / ₈ Light Distribution: Direct / Indirect Fixture Finish: ANA Fixture Material: Aluminum ELECTRICAL Number of Lamps: 15 Lamp Type: LED Input Wattage (W): 18 Bulb Included: Bulb Included Total Output Wattage (W): 15 Max. Wattage Per Lamp (W): 1 Lamp Base: G4 Dimming: 0-10V Dimming / Phase Dimming (120Vac Only) Driver Included: Yes Driver Location: Integrated Driver Type: Constant Voltage - Universal Driver Class: Class 2 Input Voltage (V): 12 Upon Request: (Not included - see components) Remote: 0-10Vdc dimming (Phase dimming @120Vac only / (Included) Integral Non-	Diameter (in): 39 3/8	
Light Distribution: Direct / Indirect Fixture Finish: ANA Fixture Material: Aluminum ELECTRICAL Number of Lamps: 15 Lamp Type: LED Input Wattage (W): 18 Bulb Included: Bulb Included Total Output Wattage (W): 15 Max. Wattage Per Lamp (W): 1 Lamp Base: G4 Dimming: 0-10V Dimming / Phase Dimming (120Vac Only) Driver Included: Yes Driver Location: Integrated Driver Type: Constant Voltage - Universal Driver Class: Class 2 Input Voltage (V): 12 Upon Request: (Not included - see components) Remote: 0-10Vdc dimming (Phase dimming @120Vac only / (Included) Integral Non-	Height (mm): 1000	
Fixture Finish: ANA Fixture Material: Aluminum ELECTRICAL Number of Lamps: 15 Lamp Type: LED Input Wattage (W): 18 Bulb Included: Bulb Included Total Output Wattage (W): 15 Max. Wattage Per Lamp (W): 1 Lamp Base: G4 Dimming: 0-10V Dimming / Phase Dimming (120Vac Only) Driver Included: Yes Driver Location: Integrated Driver Type: Constant Voltage - Universal Driver Class: Class 2 Input Voltage (V): 12 Upon Request: (Not included - see components) Remote: 0-10Vdc dimming (Phase dimming @120Vac only / (Included) Integral Non-	Height (in): 39 3/8	
Fixture Material: Aluminum ELECTRICAL Number of Lamps: 15 Lamp Type: LED Input Wattage (W): 18 Bulb Included: Bulb Included Total Output Wattage (W): 15 Max. Wattage Per Lamp (W): 1 Lamp Base: G4 Dimming: 0-10V Dimming / Phase Dimming (120Vac Only) Driver Included: Yes Driver Location: Integrated Driver Type: Constant Voltage - Universal Driver Class: Class 2 Input Voltage (V): 12 Upon Request: (Not included - see components) Remote: 0-10Vdc dimming (Phase dimming @120Vac only / (Included) Integral Non-	Light Distribution: Direct / Indirect	
ELECTRICAL Number of Lamps: 15 Lamp Type: LED Input Wattage (W): 18 Bulb Included: Bulb Included Total Output Wattage (W): 15 Max. Wattage Per Lamp (W): 1 Lamp Base: G4 Dimming: 0-10V Dimming / Phase Dimming (120Vac Only) Driver Included: Yes Driver Location: Integrated Driver Type: Constant Voltage - Universal Driver Class: Class 2 Input Voltage (V): 120 - 277 Output Voltage (V): 12 Upon Request: (Not included - see components) Remote: 0-10Vdc dimming / Phase dimming @120Vac only / (Included) Integral Non-	Fixture Finish: ANA	
Number of Lamps: 15 Lamp Type: LED Input Wattage (W): 18 Bulb Included: Bulb Included Total Output Wattage (W): 15 Max. Wattage Per Lamp (W): 1 Lamp Base: G4 Dimming: 0-10V Dimming / Phase Dimming (120Vac Only) Driver Included: Yes Driver Location: Integrated Driver Type: Constant Voltage - Universal Driver Class: Class 2 Input Voltage (V): 120 - 277 Output Voltage (V): 12 Upon Request: (Not included - see components) Remote: 0-10Vdc dimming / Phase dimming @120Vac only / (Included) Integral Non-	Fixture Material: Aluminum	
Lamp Type: LED Input Wattage (W): 18 Bulb Included: Bulb Included Total Output Wattage (W): 15 Max. Wattage Per Lamp (W): 1 Lamp Base: G4 Dimming: 0-10V Dimming / Phase Dimming (120Vac Only) Driver Included: Yes Driver Location: Integrated Driver Type: Constant Voltage - Universal Driver Class: Class 2 Input Voltage (V): 120 - 277 Output Voltage (V): 12 Upon Request: (Not included - see components) Remote: 0-10Vdc dimming / Phase dimming @120Vac only / (Included) Integral Non-	ELECTRICAL	
Input Wattage (W): 18 Bulb Included: Bulb Included Total Output Wattage (W): 15 Max. Wattage Per Lamp (W): 1 Lamp Base: G4 Dimming: 0-10V Dimming / Phase Dimming (120Vac Only) Driver Included: Yes Driver Location: Integrated Driver Type: Constant Voltage - Universal Driver Class: Class 2 Input Voltage (V): 120 - 277 Output Voltage (V): 12 Upon Request: (Not included - see components) Remote: 0-10Vdc dimming / Phase dimming @120Vac only / (Included) Integral Non-	Number of Lamps: 15	
Bulb Included: Bulb Included Total Output Wattage (W): 15 Max. Wattage Per Lamp (W): 1 Lamp Base: G4 Dimming: 0-10V Dimming / Phase Dimming (120Vac Only) Driver Included: Yes Driver Location: Integrated Driver Type: Constant Voltage - Universal Driver Class: Class 2 Input Voltage (V): 120 - 277 Output Voltage (V): 12 Upon Request: (Not included - see components) Remote: 0-10Vdc dimming / Phase dimming @120Vac only / (Included) Integral Non-	Lamp Type: LED	
Total Output Wattage (W): 15 Max. Wattage Per Lamp (W): 1 Lamp Base: G4 Dimming: 0-10V Dimming / Phase Dimming (120Vac Only) Driver Included: Yes Driver Location: Integrated Driver Type: Constant Voltage - Universal Driver Class: Class 2 Input Voltage (V): 120 - 277 Output Voltage (V): 12 Upon Request: (Not included - see components) Remote: 0-10Vdc dimming / Phase dimming @120Vac only / (Included) Integral Non-	Input Wattage (W): 18	
Max. Wattage Per Lamp (W): 1 Lamp Base: G4 Dimming: 0-10V Dimming / Phase Dimming (120Vac Only) Driver Included: Yes Driver Location: Integrated Driver Type: Constant Voltage - Universal Driver Class: Class 2 Input Voltage (V): 120 - 277 Output Voltage (V): 12 Upon Request: (Not included - see components) Remote: 0-10Vdc dimming / Phase dimming @120Vac only / (Included) Integral Non-	Bulb Included: Bulb Included	
Lamp Base: G4 Dimming: 0-10V Dimming / Phase Dimming (120Vac Only) Driver Included: Yes Driver Location: Integrated Driver Type: Constant Voltage - Universal Driver Class: Class 2 Input Voltage (V): 120 - 277 Output Voltage (V): 12 Upon Request: (Not included - see components) Remote: 0-10Vdc dimming / Phase dimming @120Vac only / (Included) Integral Non-	Total Output Wattage (W): 15	
Dimming: 0-10V Dimming / Phase Dimming (120Vac Only) Driver Included: Yes Driver Location: Integrated Driver Type: Constant Voltage - Universal Driver Class: Class 2 Input Voltage (V): 120 - 277 Output Voltage (V): 12 Upon Request: (Not included - see components) Remote: 0-10Vdc dimming / Phase dimming @120Vac only / (Included) Integral Non-	Max. Wattage Per Lamp (W): 1	
Driver Included: Yes Driver Location: Integrated Driver Type: Constant Voltage - Universal Driver Class: Class 2 Input Voltage (V): 120 - 277 Output Voltage (V): 12 Upon Request: (Not included - see components) Remote: 0-10Vdc dimming / Phase dimming @120Vac only / (Included) Integral Non-	Lamp Base: G4	
Driver Location: Integrated Driver Type: Constant Voltage - Universal Driver Class: Class 2 Input Voltage (V): 120 - 277 Output Voltage (V): 12 Upon Request: (Not included - see components) Remote: 0-10Vdc dimming / Phase dimming @120Vac only / (Included) Integral Non-	Dimming: 0-10V Dimming / Phase Dimming (120Vac Only)	
Driver Type: Constant Voltage - Universal Driver Class: Class 2 Input Voltage (V): 120 - 277 Output Voltage (V): 12 Upon Request: (Not included - see components) Remote: 0-10Vdc dimming / Phase dimming @120Vac only / (Included) Integral Non-	Driver Included: Yes	
Driver Class: Class 2 Input Voltage (V): 120 - 277 Output Voltage (V): 12 Upon Request: (Not included - see components) Remote: 0-10Vdc dimming / Phase dimming @120Vac only / (Included) Integral Non-	Driver Location: Integrated	
Input Voltage (V): 120 - 277 Output Voltage (V): 12 Upon Request: (Not included - see components) Remote: 0-10Vdc dimming / Phase dimming @120Vac only / (Included) Integral Non-		
Output Voltage (V): 12 Upon Request: (Not included - see components) Remote: 0-10Vdc dimming / Phase dimming @120Vac only / (Included) Integral Non-		
Upon Request: (Not included - see components) Remote: 0-10Vdc dimming / Phase dimming @120Vac only / (Included) Integral Non-	Input Voltage (V): 120 - 277	
dimming / Phase dimming @120Vac only / (Included) Integral Non-		
	dimming / Phase dimming @120Vac only / (Included) Inte	
LED	LED	

LED

Color Temperature (°K): 3000 Max. Delivered Lumen (lm): 1200

CRI: >80 CRI

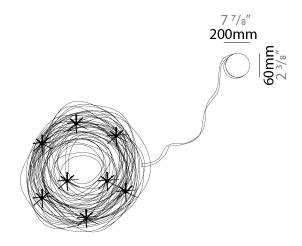
OPTICAL

RATINGS AND CERTIFICATIONS

Certified By: Certified for North American Standards IP rating: IP20

PROJECT			
TYPE			
SPECIFIER			
QUANTITY			
DATE			






1000mm 39 3/16"

D

CONFUSIONE SURFACE

D133011

PROJECT			
ТҮРЕ			
SPECIFIER			
QUANTITY			
DATE			



Zaneen Group Inc. © 2024, T 1800-388-3382, F 416-247-9319, www.zaneen.com

CONFUSIONE SURFACE

D133082

base number

1. To build a product code in our configurator select the specify button on the base model # product page

2. To build a manual product code on this datasheet choose from the options listed below in blue font and add the suffix to the base model #

GENERAL

VENERAL
Series: Confusione
Brand: Knikerboker
Division: Design
Mounting Type: Surface
Mounting Location: Wall
Subcategory: Ambient
PHYSICAL
Shape: Abstract
Diameter (mm): 500
Diameter (in): 19 ¹¹ / ₁₆
Light Distribution: Direct / Indirect
Fixture Finish: ANA
Fixture Material: Anodized Aluminum
ELECTRICAL
Number of Lamps: 20
Lamp Type: LED
Input Wattage (W): 24
Bulb Included: Bulb Included
Total Output Wattage (W): 20
Max. Wattage Per Lamp (W): 1
Lamp Base: G4
Dimming: 0-10V Dimming / Phase Dimming (120Vac Only)
Driver Included: Yes
Driver Type: Constant Voltage - Universal
Driver Class: Class 2
Input Voltage (V): 120 - 277
Output Voltage (V): 12
Upon Request: (Not included - see components) Remote: 0-10Vdc dimming / Phase dimming @120Vac only / (Included) Integral: Non- dimming 277Vac
LED

Number of LEDs: 20	
Color Temperature (°K): 3000	
Max. Delivered Lumen (lm): 1600	
CRI: >80 CRI	

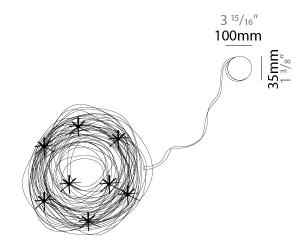
OPTICAL

RATINGS AND CERTIFICATIONS

Certified By: Certified for North American Standards	
IP rating: IP20	

DATE			
QUANTITY			
SPECIFIER			
TYPE			
PROJECT			



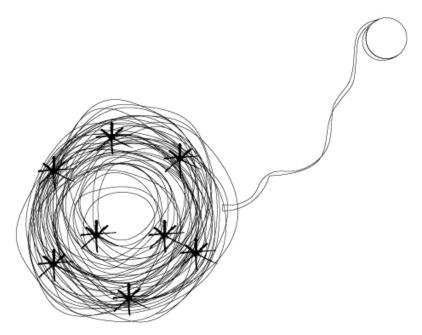


500mm 19¹¹/16"

CONFUSIONE SURFACE

D133082

PROJECT			
ТҮРЕ			
SPECIFIER			
QUANTITY			
DATE			



Zaneen Group Inc. © 2024, T 1800-388-3382, F 416-247-9319, www.zaneen.com

CONFUSIONE SURFACE

D133083

base number

1. To build a product code in our configurator select the specify button on the base model # product page

2. To build a manual product code on this datasheet choose from the options listed below in blue font and add the suffix to the base model #

GENERAL

Series: Confusione
Brand: Knikerboker
Division: Design
Mounting Type: Surface
Mounting Location: Wall
Subcategory: Ambient
PHYSICAL
Shape: Curves
Diameter (mm): 750
Diameter (in): 29 $\frac{1}{2}$
Light Distribution: Direct / Indirect
Fixture Finish: ANA
Fixture Material: Anodized Aluminum
ELECTRICAL
Number of Lamps: 10
Lamp Type: LED
Input Wattage (W): 12
Bulb Included: Bulb Included
Total Output Wattage (W): 10
Max. Wattage Per Lamp (W): 1
Lamp Base: G4
Dimming: 0-10V Dimming / Phase Dimming (120Vac Only)
Driver Included: Yes
Driver Location: Integrated
Driver Type: Constant Voltage - Universal
Driver Class: Class 2
Input Voltage (V): 120 - 277
Output Voltage (V): 12
Upon Request: (Not included - see components) Remote: 0-10Vdc dimming / Phase dimming @120Vac only / (Included) Integral: Non- dimming 277Vac
LED
Color Temperature (°K): 3000

Color Temperature (°K): 3000
Max. Delivered Lumen (lm): 800
CRI: >80 CRI

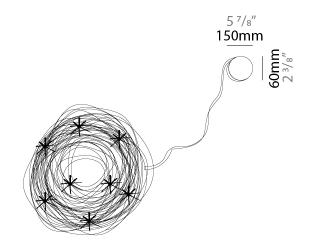
OPTICAL

RATINGS AND CERTIFICATIONS

Certified By: Certified for North American Standards	
IP rating: IP20	

DATE			
QUANTITY			
SPECIFIER			
TYPE			
PROJECT			






750mm 29 1/2"

Zaneen Group Inc. © 2024, T 1800-388-3382, F 416-247-9319, www.zaneen.com

CONFUSIONE SURFACE

D133083

PROJECT			
TYPE			
SPECIFIER			
QUANTITY			
DATE			



Zaneen Group Inc. © 2024, T 1800-388-3382, F 416-247-9319, www.zaneen.com



CONFUSIONE

COLOR FINISH CHART

PROJECT

PROJECT			
ТҮРЕ			
SPECIFIER			
QUANTITY			
DATE			

Fixture Finish

Aluminum Natural Anodized - ANA

Digital: Not all screens are calibrated the same, and therefore, colors will appear differently between screens. Physical: When texture is involved, there will be variations in color, character and tone within a product series and between product families.

Available for International specifications by adding 'INT' at the end of the existing Model #. For assistance on 'custom' specifications, contact zteam@zaneen.com. In a constant effort to supply the best product, we reserve the right to change specifications or materials without notice. The most recent specification sheets are found at zaneen.com Page 23/24



CONFUSIONE

PROJECT

TYPE

SPECIFIER

QUANTITY

DATE

LEGEND

↓	floor-mounted	¥	pivotable	\circledast	special LED (upon request) RGB, RGBW, tunable, gold+, meat+, art+, fashion+
フ	wall and ceiling: recessed and surface mounted	C	rotating	0	warm dim / natural dimming LED
Î	ceiling-mounted and wall-mounted	Œ	illuminate tilted	Ø	rechargeable battery powered
\rightarrow	wall-mounted	Р	color of suspension cable	1111 1140	fixture with natural vivid LED (upon request)
Y	omni-directional light distribution	←	length of suspension cable	CRI	color rendering index
À	direct light distribution	Δ	reflector degree selection	°К	color temperature
	direct/indirect light distribution	s s	super spot	LM	lumen (luminous flux)
Y	indirect light distribution	\mathbf{X}	lens	₩.	efficacy (lumens per watt)
	asymmetric light distribution	Ð	lens pack	UGR	Unified Glare Rating (UGR) range from 5-40
	aura light distribution	0	shine ring	318	marine grade (AISI 316 stainless steel)
R	round wall or ceiling cut-out	\odot	integrated shine ring with diffuser	٢	walk on
5	square wall or ceiling cut-out	Ċ	free individual colors 01-29	۲	drive on
d d	the supplied jig specifies the cutout dimensions	Ū.	individual colors: 00 (free of charge), 01-25 (extra charge)	B SC	Dark Sky Compliance
(++)	minimum distance (meters) lamp - object	۲	luminaire part to be colored (F1)	Ġ	Americans with Disabilities Act (less than 4" off the wall located between 27"-84" from floor)
£	recessed depth		luminaire part to be colored (F2)		lamp protected against explosion
1	ceiling thickness in mm		luminaire part to be colored (F3)		blown glass using traditional methods by master glass blower
	ceiling thickness selection		luminaire part to be colored (F4)	ۥ	acoustic material
	dimmable DP (phase), DV (0-10V), DD (dali), DS (step-dim)		luminaire part to be colored (F5)		protection class I, protection insulation
4	included or excluded LED driver/transformer/ control gear	•	color of 3-circuit adaptor		protection class II, protection insulation
γ	separately switchable	\odot	indirect diffuser		ETL Certified to UL and CSA Standards
シリ	sensor	D	direct diffuser	c (UL) us	UL Certified to UL and CSA Standards
	remote control	\odot	ball-proof (upon request)	SP:	CSA Certified to UL and CSA Standards
2	available upon request	0	accessory	Z	Certified for North American Standards

IP RATING

IP20	protected against ingress of solid bodies greater than 12.5mm (finger)
IP33	protected against ingress of solid bodies greater than 2.5mm protected against sprays of water up to 60 degrees from the vertical (rain)
IP40	protected against ingress of solid bodies greater than 1mm (wire) no protection against the ingress of moisture
IP43	protected against ingress of solid bodies greater than 1mm (wire) protected against sprays of water up to 60 degrees from the vertical (rain)
IP44	protected against ingress of solid bodies greater than 1mm (wire) protected against water splashed from all directions
IP54	protected against limited ingress of dust (wet rooms/covered outdoor areas) protected against water splashed from all directions
IP65	protected against ingress of dust protected against jets of water
1966	protected against ingress of dust protected against powerful jets of water or heavy seas
IP67	protected against ingress of dust protected against immersion of water between 15cm - 1m for 30 minutes
IP68	protected against ingress of dust protected against immersion of water under pressure for long periods

IK RATING

КО1	protected against 0.14 joules impact (equivalent to 0.25kg mass dropped from 56mm above the surface)
IK02	protected against 0.2 joules impact (equivalent to 0.25kg mass dropped from 80mm above the surface)
КОЗ	protected against 0.35 joules impact (equivalent to 0.25kg mass dropped from 140mm above the surface)
IK04	protected against 0.5 joules impact (equivalent to 0.25kg mass dropped from 200mm above the surface)
КО5	protected against 0.7 joules impact (equivalent to 0.25kg mass dropped from 280mm above the surface)
КОб	protected against 1 joules impact (equivalent to 0.25kg mass dropped from 400mm above the surface)
IK07	protected against 2 joules impact (equivalent to 0.5kg mass dropped from 400mm above the surface)
КОВ	protected against 5 joules impact (equivalent to 1.7kg mass dropped from 300mm above the surface)
1609	protected against 10 joules impact (equivalent to 5.0kg mass dropped from 200mm above the surface)
IK10	protected against 20 joules impact (equivalent to 5.0kg mass dropped from 400mm above the surface)

In a constant effort to supply the best product, we reserve the right to change specifications or materials without notice. The most recent specification sheets are found at zaneen.com