CONFUSIONE SUSPENSION

D131000

base number

1.To build a product code in our configurator select the specify button on the base model # product page

2. To build a manual product code on this datasheet choose from the options listed below in blue font and add the suffix to the base model #

GENERAL

| GENERAL |
|----------------------------|
| Series: Confusione |
| Brand: Knikerboker |
| Division: Design |
| Mounting Type: Suspension |
| Mounting Location: Ceiling |
| Subcategory: Ambient |
| |

| Mounting Location: Centing |
|---|
| Subcategory: Ambient |
| PHYSICAL |
| Shape: Curves |
| Diameter (mm): 750 |
| Diameter (in): 29 ½ |
| Height (mm): 1500 |
| Height (in): 59 ½ |
| Max. Overall Height (mm): 1500 |
| Max. Overall Height (in): 59 $\frac{1}{16}$ |
| Light Distribution: Direct / Indirect |
| Fixture Finish: ANA |
| Fixture Material: Anodized Aluminum |
| Cable Details: 3 Steel Cable 2000mm |
| |

| Cable Details. 3 Steel Cable 2000iiiii |
|---|
| ELECTRICAL |
| Number of Lamps: 10 |
| Lamp Type: LED |
| Bulb Included: Bulb Included |
| Total Output Wattage (W): 10 |
| Max. Wattage Per Lamp (W): 1 |
| Lamp Base: G4 |
| Dimming: Non-Dimmable |
| Driver Included: Yes |
| Driver Location: Integrated |
| Driver Type: Constant Voltage - 120Vac |
| Driver Class: Class 2 |
| Input Voltage (V): 120 - 277 |
| Output Voltage (V): 12 |
| Lamp Voltage (V): 12 |
| Upon Request: (Not included - see components) Remote: 0-10Vdc dimming / Phase dimming @120Vac only / 277Vac |

LED

| Number of LEDs: 10 | |
|----------------------------|-------|
| Color Temperature (°K): 30 | 000 |
| Max. Delivered Lumen (lm) | : 800 |
| CRI: >80 CRI | |

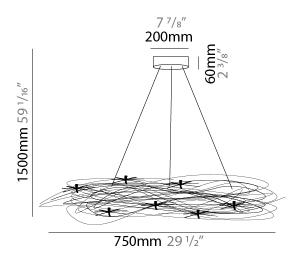
OPTICAL

RATINGS AND CERTIFICATIONS

| Certifi | ed By: 0 | Certified | d for No | orth | Americar | Stanc | lards | | |
|---------|----------|-----------|----------|------|----------|-------|-------|--|--|
| IP rati | ng· IP20 |) | | | | | | | |





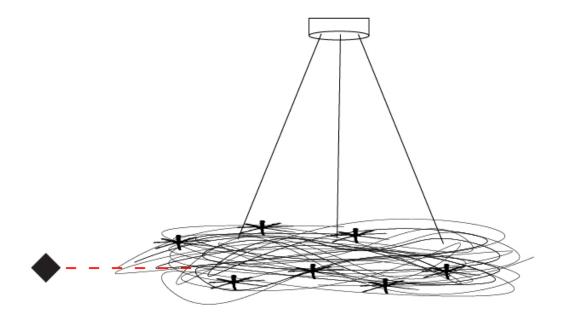






CONFUSIONE SUSPENSION

| PROJECT |
|-----------|
| ГҮРЕ |
| SPECIFIER |
| QUANTITY |
| DATE |





CONFUSIONE SUSPENSION

D131145

base number

1.To build a product code in our configurator select the specify button on the base model # product page

2. To build a manual product code on this datasheet choose from the options listed below in blue font and add the suffix to the base model #

GENERAL

| Series: Confusione |
|----------------------------|
| Brand: Knikerboker |
| Division: Design |
| Mounting Type: Suspension |
| Mounting Location: Ceiling |
| Subcategory: Pendant |
| |

PHYSICAL

| 111316/12 |
|---|
| Shape: Round |
| Diameter (mm): 500 |
| Diameter (in): 19 11/16 |
| Light Distribution: Direct / Indirect |
| Fixture Material: Anodized Aluminum |
| Cable Details: 3 Steel Cable 1500m / 59 1/16" |

ELECTRICAL


| Number of Lamps: 10 |
|--|
| Lamp Type: LED |
| Bulb Included: Bulb Included |
| Total Output Wattage (W): 10 |
| Max. Wattage Per Lamp (W): 1 |
| Lamp Base: G4 |
| Dimming: 0-10V Dimming / Phase Dimming (120Vac Only) |
| Driver Included: Yes |
| Driver Location: Remote |
| Driver Type: Constant Voltage - 120Vac |
| Driver Class: Class 2 |
| Input Voltage (V): 120 - 277 |
| Output Voltage (V): 12 |
| Upon Request: (Not included - see components) Remote: 0-10Vdc dimming / Phase dimming @120Vac only / 277Vac |

LED

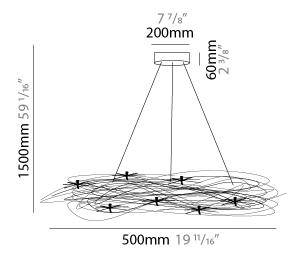
OPTICAL

RATINGS AND CERTIFICATIONS

Certified By: Certified for North American Standards












CONFUSIONE SUSPENSION

| PROJECT |
|-----------|
| ТҮРЕ |
| SPECIFIER |
| QUANTITY |
| DATE |





ZANEEN.

CONFUSIONE SUSPENSION

D131271

base number

1.To build a product code in our configurator select the specify button on the base model # product page

2. To build a manual product code on this datasheet choose from the options listed below in blue font and add the suffix to the base model #

GENERAL

| Series: Confusione |
|----------------------------|
| Brand: Knikerboker |
| Division: Design |
| Mounting Type: Suspension |
| Mounting Location: Ceiling |
| Subcategory: Ambient |
| |

PHYSICAL

| Shape: Round | |
|--|--|
| Diameter (mm): 750 | |
| Diameter (in): 29 ½ | |
| Extension (mm): 2000 | |
| Extension (in): 78 ³ / ₄ | |
| Light Distribution: Direct / Indirect | |
| Fixture Finish: ANA | |
| Fixture Material: Anodized Aluminum | |
| Cable Details: 3 Silicon Cable 2000mm / 78 3/4 | |

| Lable Details: 3 Silicon Cable 2000iiiii / 16 3/4 |
|--|
| ELECTRICAL |
| Number of Lamps: 10 |
| amp Type: LED |
| nput Wattage (W): 12 |
| Bulb Included: Bulb Included |
| otal Output Wattage (W): 10 |
| Max. Wattage Per Lamp (W): 1 |
| amp Base: G4 |
| Dimming: 0-10V Dimming / Phase Dimming (120Vac Only) |
| Priver Included: Yes |
| Oriver Location: Integrated |
| Oriver Type: Constant Voltage - Universal |
| Oriver Class: Class 2 |
| nput Voltage (V): 120 - 277 |
| Output Voltage (V): 12 |
| .amp Voltage (V): 12 |
| Jpon Request: (Not included - see components) Remote: 0-10Vdc limming / Phase dimming @120Vac only / (Included) Integral Non- |

LED

dimming 277Vac

| Color Temperature (°K): 3000 |
|--------------------------------|
| Max. Delivered Lumen (lm): 800 |
| CRI: >80 CRI |
| |

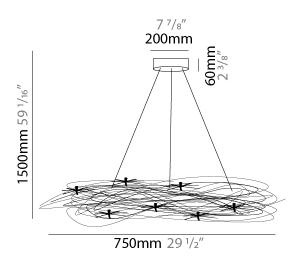
OPTICAL

RATINGS AND CERTIFICATIONS

| Certified By: CSA Certified to UL and CSA Standards | |
|---|--|
| ID rating: ID20 | |





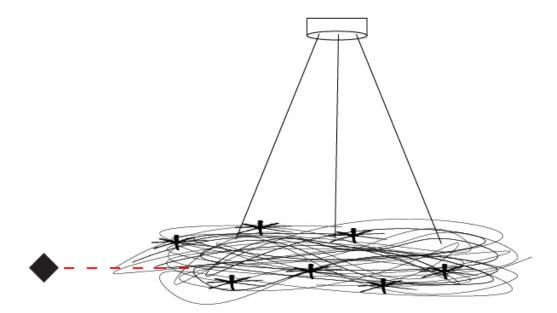






CONFUSIONE SUSPENSION

| PROJECT |
|-----------|
| ТУРЕ |
| SPECIFIER |
| QUANTITY |
| DATE |





CONFUSIONE SURFACE

D132000

base number

1.To build a product code in our configurator select the specify button on the base model # product page

2. To build a manual product code on this datasheet choose from the options listed below in blue font and add the suffix to the base model #

GENERAL

| Series: Confusione |
|----------------------------|
| Brand: Knikerboker |
| Division: Design |
| Mounting Type: Surface |
| Mounting Location: Ceiling |
| Subcategory: Ambient |
| |

PHYSICAL

| Shape: Round |
|---------------------------------------|
| Diameter (mm): 500 |
| Diameter (in): 19 11/16 |
| Light Distribution: Direct / Indirect |
| Fixture Finish: ANA |
| Eixtura Matarial: Aluminum |

| Light Distribution: Direct / Indirect |
|--|
| Fixture Finish: ANA |
| Fixture Material: Aluminum |
| ELECTRICAL |
| Number of Lamps: 10 |
| Lamp Type: LED |
| Input Wattage (W): 12 |
| Bulb Included: Bulb Included |
| Total Output Wattage (W): 10 |
| Max. Wattage Per Lamp (W): 1 |
| Lamp Base: G4 |
| Dimming: 0-10V Dimming / Phase Dimming (120Vac Only) |
| Driver Included: Yes |
| Driver Location: Integrated |
| Driver Type: Constant Voltage - Universal |
| Driver Class: Class 2 |
| Input Voltage (V): 120 - 277 |

LED

Output Voltage (V): 12

dimming 277Vac


| LED |
|--------------------------------|
| Color Temperature (°K): 3000 |
| Max. Delivered Lumen (lm): 800 |
| CRI: >80 CRI |
| |

Upon Request: (Not included - see components) Remote: 0-10Vdc dimming / Phase dimming @120Vac only / (Included) Integral: Non-

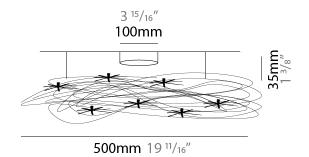
OPTICAL

RATINGS AND CERTIFICATIONS

Certified By: CSA Certified to UL and CSA Standards



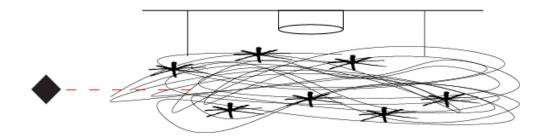








| PROJECT | |
|-----------|--|
| TYPE | |
| SPECIFIER | |
| QUANTITY | |
| DATE | |





CONFUSIONE SURFACE

D132001

base number

1.To build a product code in our configurator select the specify button on the base model # product page

2. To build a manual product code on this datasheet choose from the options listed below in blue font and add the suffix to the base model #

GENERAL

| CENTERIOR |
|----------------------------|
| Series: Confusione |
| Brand: Knikerboker |
| Division: Design |
| Mounting Type: Surface |
| Mounting Location: Ceiling |
| Subcategory: Ambient |
| |

PHYSICAL

| | Shape: Round |
|--|---------------------------------------|
| | Diameter (mm): 750 |
| | Diameter (in): 29 ½ |
| | Light Distribution: Direct / Indirect |
| | Fixture Finish: ANA |
| | Fixture Material: Aluminum |

| Fixture Material: Aluminum |
|--|
| ELECTRICAL |
| Number of Lamps: 10 |
| Lamp Type: LED |
| Input Wattage (W): 12 |
| Bulb Included: Bulb Included |
| Total Output Wattage (W): 10 |
| Max. Wattage Per Lamp (W): 1 |
| Lamp Base: G4 |
| Dimming: 0-10V Dimming / Phase Dimming (120Vac Only) |
| Driver Included: Yes |
| Driver Location: Integrated |
| Driver Type: Constant Voltage - Universal |
| Driver Class: Class 2 |
| Input Voltage (V): 120 - 277 |
| |

LED

Output Voltage (V): 12

dimming 277Vac


| Number of LEDs: 10 | |
|--------------------------------|--|
| Color Temperature (°K): 3000 | |
| Max. Delivered Lumen (lm): 800 | |

Upon Request: (Not included - see components) Remote: 0-10Vdc dimming / Phase dimming @120Vac only / (Included) Integral: Non-

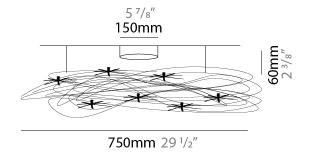
OPTICAL

RATINGS AND CERTIFICATIONS

Certified By: CSA Certified to UL and CSA Standards



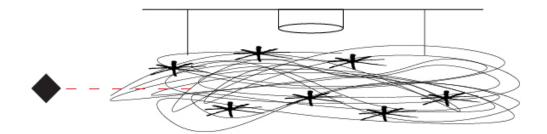








| PROJECT | |
|-----------|---|
| TYPE | - |
| SPECIFIER | _ |
| QUANTITY | - |
| DATE | - |





CONFUSIONE SURFACE

D132069

base number

1.To build a product code in our configurator select the specify button on the base model # product page

2. To build a manual product code on this datasheet choose from the $\,$ options listed below in blue font and add the suffix to the base model #

GENERAL

| CENTEROLE |
|----------------------------|
| Series: Confusione |
| Brand: Knikerboker |
| Division: Design |
| Mounting Type: Surface |
| Mounting Location: Ceiling |
| Subcategory: Ambient |
| |

PHYSICAL

| Shape: Curves |
|---|
| Diameter (mm): 500 |
| Diameter (in): 16 ¹¹ / ₁₆ |
| Light Distribution: Direct / Indirect |
| Fixture Finish: ANA |
| Fixture Material: Anodized Aluminum |

| Diameter (in): 16 11/16 |
|--|
| Light Distribution: Direct / Indirect |
| Fixture Finish: ANA |
| Fixture Material: Anodized Aluminum |
| ELECTRICAL |
| Number of Lamps: 10 |
| Lamp Type: LED |
| Input Wattage (W): 12 |
| Bulb Included: Bulb Included |
| Total Output Wattage (W): 10 |
| Max. Wattage Per Lamp (W): 1 |
| Lamp Base: G4 |
| Dimming: 0-10V Dimming / Phase Dimming (120Vac Only) |
| Driver Included: Yes |
| Driver Location: Integrated |
| Driver Type: Constant Voltage - Universal |
| Driver Class: Class 2 |
| Input Voltage (V): 120 - 277 |
| Output Voltage (V): 12 |
| |

LED

dimming 277Vac

| Color Temperature (°K): 3000 |
|--------------------------------|
| Max. Delivered Lumen (lm): 800 |
| CRI: >80 CRI |
| |

Upon Request: (Not included - see components) Remote: 0-10Vdc dimming / Phase dimming @120Vac only / (Included) Integral: Non-


OPTICAL

RATINGS AND CERTIFICATIONS

Certified By: Certified for North American Standards IP rating: IP20












| PROJECT | |
|-----------|---|
| TYPE | - |
| SPECIFIER | _ |
| QUANTITY | - |
| DATE | - |





CONFUSIONE SURFACE

D132070

base number

1.To build a product code in our configurator select the specify button on the base model # product page

2. To build a manual product code on this datasheet choose from the options listed below in blue font and add the suffix to the base model #

GENERAL

| Series: Confusione | |
|----------------------------|--|
| Brand: Knikerboker | |
| Division: Design | |
| Mounting Type: Surface | |
| Mounting Location: Ceiling | |
| Subcategory: Ambient | |
| | |

PHYSICAL

| Shape: Curves | |
|---------------------------------------|--|
| Diameter (mm): 750 | |
| Diameter (in): 29 ½ | |
| Light Distribution: Direct / Indirect | |
| Fixture Finish: ANA | |
| Fixture Material: Anadized Aluminum | |

| Fixture Finish: ANA |
|---|
| Fixture Material: Anodized Aluminum |
| ELECTRICAL |
| Number of Lamps: 10 |
| Lamp Type: LED |
| Input Wattage (W): 12 |
| Bulb Included: Bulb Included |
| Total Output Wattage (W): 10 |
| Max. Wattage Per Lamp (W): 1 |
| Lamp Base: G4 |
| Dimming: 0-10V Dimming / Phase Dimming (120Vac Only) |
| Driver Included: Yes |
| Driver Location: Integrated |
| Driver Type: Constant Voltage - Universal |
| Driver Class: Class 2 |
| Input Voltage (V): 120 - 277 |
| Output Voltage (V): 12 |
| Lamp Voltage (V): 12 |
| Upon Request: (Not included - see components) Remote: 0-10Vdc dimming / Phase dimming @120Vac only / (Included) Integral: Non- dimming 277Vac |


LED

| Color Temperature (°K): 3000 | |
|--------------------------------|--|
| Max. Delivered Lumen (lm): 800 | |
| CRI: >80 CRI | |

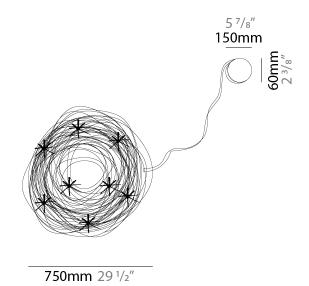
OPTICAL

RATINGS AND CERTIFICATIONS

Certified By: Certified for North American Standards IP rating: IP20



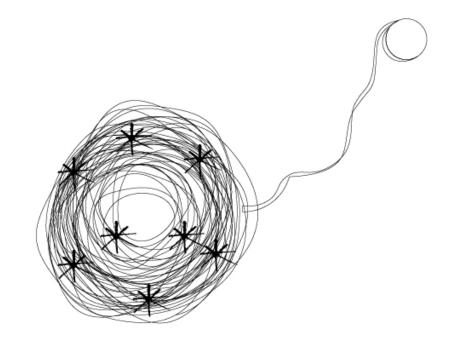








| PROJECT | |
|-----------|---|
| ТҮРЕ | _ |
| SPECIFIER | |
| QUANTITY | _ |
| DATE | _ |





CONFUSIONE SURFACE

D133009

base number

1.To build a product code in our configurator select the specify button on the base model # product page

2. To build a manual product code on this datasheet choose from the options listed below in blue font and add the suffix to the base model #

| GENERAL | |
|-------------------------|--|
| Series: Confusione | |
| Brand: Knikerboker | |
| Division: Design | |
| Mounting Type: Surface | |
| Mounting Location: Wall | |
| Subcategory: Ambient | |
| | |

| PHYSICAL |
|---------------------------------------|
| Shape: Abstract |
| Diameter (mm): 500 |
| Diameter (in): 19 11/16 |
| Height (mm): 500 |
| Height (in): 19 11/16 |
| Light Distribution: Direct / Indirect |
| Fixture Finish: ANA |
| Fixture Material: Aluminum |
| |

| Light Distribution: Direct / Indirect | |
|---|--------------------|
| Fixture Finish: ANA | |
| Fixture Material: Aluminum | |
| ELECTRICAL | |
| Number of Lamps: 10 | |
| Lamp Type: LED | |
| Input Wattage (W): 12 | |
| Bulb Included: Bulb Included | |
| Total Output Wattage (W): 10 | |
| Max. Wattage Per Lamp (W): 1 | |
| Lamp Base: G4 | |
| Dimming: Non-Dimmable | |
| Driver Included: Yes | |
| Driver Location: Integrated | |
| Driver Type: Constant Voltage - Universal | |
| Driver Class: Class 2 | |
| Input Voltage (V): 120 - 277 | |
| Output Voltage (V): 12 | |
| Upon Request: Remote: 0-10Vdc dimming / Phaonly | se dimming @120Vac |
| | |

| LED | |
|--------------------------------|--|
| Number of LEDs: 10 | |
| Color Temperature (°K): 3000 | |
| Max. Delivered Lumen (lm): 800 | |
| CRI: >80 CRI | |
| | |

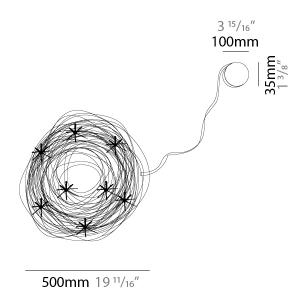
OPTICAL

RATINGS AND CERTIFICATIONS

Certified By: Certified for North American Standards IP rating: IP20











D133009

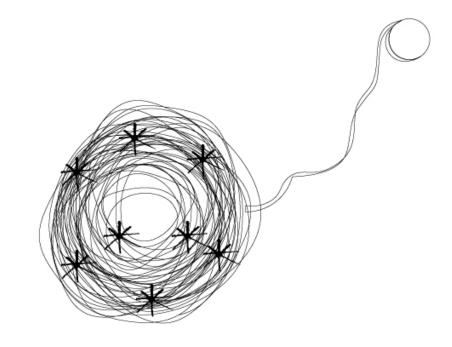
PROJECT

TYPE

SPECIFIER

QUANTITY

DATE







D133010

base number

1.To build a product code in our configurator select the specify button on the base model # product page

2. To build a manual product code on this datasheet choose from the options listed below in blue font and add the suffix to the base model #

GENERAL

| | |
|-------------------------|---|
| Series: Confusione | |
| Brand: Knikerboker | |
| Division: Design | |
| Mounting Type: Surface | |
| Mounting Location: Wall | |
| Subcategory: Ambient | |
| | _ |

| PHYSICAL |
|---------------------------------------|
| Shape: Abstract |
| Diameter (mm): 750 |
| Diameter (in): 29 ½ |
| Height (mm): 750 |
| Height (in): 29 ½ |
| Light Distribution: Direct / Indirect |
| Fixture Finish: ANA |
| Fixture Material: Aluminum |
| |

| 8 |
|---|
| Fixture Finish: ANA |
| Fixture Material: Aluminum |
| ELECTRICAL |
| Number of Lamps: 10 |
| Lamp Type: LED |
| Input Wattage (W): 12 |
| Bulb Included: Bulb Included |
| Total Output Wattage (W): 10 |
| Max. Wattage Per Lamp (W): 1 |
| Lamp Base: G4 |
| Dimming: 0-10V Dimming / Phase Dimming (120Vac Only) |
| Driver Included: Yes |
| Driver Location: Integrated |
| Driver Type: Constant Voltage - Universal |
| Driver Class: Class 2 |
| Input Voltage (V): 120 - 277 |
| Output Voltage (V): 12 |
| Upon Request: (Not included - see components) Remote: 0-10Vdc dimming / Phase dimming @120Vac only / (Included) Integral: Non- |

LED


dimming 277Vac

| Color Temperature (°K): 3000 |
|--------------------------------|
| Max. Delivered Lumen (lm): 800 |
| CRI: >80 CRI |
| |

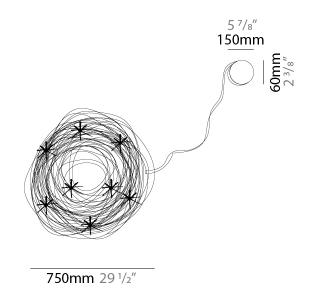
OPTICAL

RATINGS AND CERTIFICATIONS

Certified By: Certified for North American Standards












| PROJECT | |
|-----------|---|
| ТҮРЕ | _ |
| SPECIFIER | _ |
| QUANTITY | _ |
| DATE | |





CONFUSIONE SURFACE

D133083

base number

1.To build a product code in our configurator select the specify button on the base model # product page

2. To build a manual product code on this datasheet choose from the options listed below in blue font and add the suffix to the base model #

GENERAL

| Series: Confusione |
|-------------------------|
| Brand: Knikerboker |
| Division: Design |
| Mounting Type: Surface |
| Mounting Location: Wall |
| Subcategory: Ambient |
| |

PHYSICAL

| Shape: Curves | |
|---------------------------------------|--|
| Diameter (mm): 750 | |
| Diameter (in): 29 ½ | |
| Light Distribution: Direct / Indirect | |
| Fixture Finish: ANA | |
| Fixture Material: Anodized Aluminum | |

| ELECTRICAL |
|--|
| Number of Lamps: 10 |
| Lamp Type: LED |
| Input Wattage (W): 12 |
| Bulb Included: Bulb Included |
| Total Output Wattage (W): 10 |
| Max. Wattage Per Lamp (W): 1 |
| Lamp Base: G4 |
| Dimming: 0-10V Dimming / Phase Dimming (120Vac Only) |
| Driver Included: Yes |
| Driver Location: Integrated |
| Driver Type: Constant Voltage - Universal |
| Driver Class: Class 2 |
| Input Voltage (V): 120 - 277 |
| Output Voltage (V): 12 |
| Upon Request: (Not included - see components) Remote: 0-10Vdc dimming / Phase dimming @120Vac only / (Included) Integral: Non- |

LED

dimming 277Vac

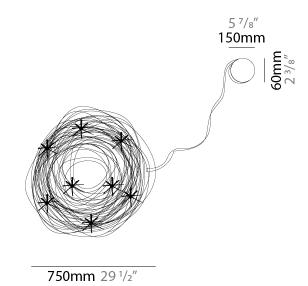
| Color Temperature (°K): 3000 | |
|--------------------------------|--|
| Max. Delivered Lumen (lm): 800 | |
| CRI: >80 CRI | |
| OPTICAL | |

RATINGS AND CERTIFICATIONS

Certified By: Certified for North American Standards











D133083

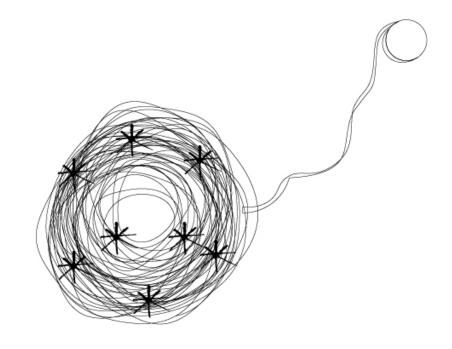
PROJECT

TYPE

SPECIFIER

QUANTITY

DATE







CONFUSIONE

Fixture Finish



Digital: Not all screens are calibrated the same, and therefore, colors will appear differently between screens. **Physical:** When texture is involved, there will be variations in color, character and tone within a product series and between product families.





CONFUSIONE

LEGEND

| <u></u> | floor-mounted | ¥ | pivotable | * | special LED (upon request) RGB, RGBW, tunable, gold+, meat+, art+, fashion+ |
|-----------------------|--|----------|--|------------|--|
| 7 | wall and ceiling: recessed and surface mounted | ى | rotating | 0 | warm dim / natural dimming LED |
| $\overline{\uparrow}$ | ceiling-mounted and wall-mounted | Œ | illuminate tilted | 0 | rechargeable battery powered |
| \rightarrow | wall-mounted | I | color of suspension cable | THESE | fixture with natural vivid LED (upon request) |
| Y | omni-directional light distribution | 1 | length of suspension cable | CRI | color rendering index |
| | direct light distribution | | reflector degree selection | (K) | color temperature |
| X | direct/indirect light distribution | s s | super spot | LM | lumen (luminous flux) |
| M | indirect light distribution | * | lens | ₩ | efficacy (lumens per watt) |
| | asymmetric light distribution | 8 | lens pack | UGR | Unified Glare Rating (UGR) range from 5-40 |
| X | aura light distribution | 0 | shine ring | * | marine grade (AISI 316 stainless steel) |
| R | round wall or ceiling cut-out | 0 | integrated shine ring with diffuser | 30 | walk on |
| S | square wall or ceiling cut-out | | free individual colors 01-29 | ② | drive on |
| 4 | the supplied jig specifies the cutout dimensions | 0 | individual colors: 00 (free of charge), 01-25 (extra charge) | DSC | Dark Sky Compliance |
| G+ .≯D | minimum distance (meters) lamp - object | ♦ | luminaire part to be colored (F1) | Ġ | Americans with Disabilities Act (less than 4" off the wall located between 27"-84" from floor) |
| $\hat{\pm}$ | recessed depth | | luminaire part to be colored (F2) | | lamp protected against explosion |
| | ceiling thickness in mm | | luminaire part to be colored (F3) | | blown glass using traditional methods by master glass blower |
| 1 | ceiling thickness selection | | luminaire part to be colored (F4) | ● ® | acoustic material |
| | dimmable DP (phase), DV (0-10V), DD (dali), DS (step-dim) | | luminaire part to be colored (F5) | | protection class I, protection insulation |
| ₽ | included or excluded LED driver/transformer/ control gear | • | color of 3-circuit adaptor | | protection class II, protection insulation |
| ४ | separately switchable | \odot | indirect diffuser | . . | ETL Certified to UL and CSA Standards |
| • <i>yy</i> | sensor | 0 | direct diffuser | c (Մ) սո | UL Certified to UL and CSA Standards |
| | remote control | (3) | ball-proof (upon request) | ® : | CSA Certified to UL and CSA Standards |
| 9 | available upon request | O | accessory | Z | Certified for North American Standards |

IP RATING

| IP20 | protected against ingress of solid bodies greater than 12.5mm (finger) |
|------|---|
| IP33 | protected against ingress of solid bodies greater than 2.5mm protected against sprays of water up to 60 degrees from the vertical (rain) |
| IP40 | protected against ingress of solid bodies greater than 1mm (wire) no protection against the ingress of moisture |
| IP43 | protected against ingress of solid bodies greater than 1mm (wire) protected against sprays of water up to 60 degrees from the vertical (rain) |
| IP44 | protected against ingress of solid bodies greater than 1mm (wire) protected against water splashed from all directions |
| IP54 | protected against limited ingress of dust (wet rooms/covered outdoor areas) protected against water splashed from all directions |
| IP65 | protected against ingress of dust protected against jets of water |
| IP66 | protected against ingress of dust protected against powerful jets of water or heavy seas |
| IP67 | protected against ingress of dust protected against immersion of water between 15cm - 1m for 30 minutes |
| IP68 | protected against ingress of dust protected against immersion of water under pressure for long periods |

IK RATING

above the surface)

| 100000 | 288 (400 C) - 26 5 (100 C) - 26 5 (|
|--------|---|
| IK02 | protected against 0.2 joules impact (equivalent to 0.25kg mass dropped from 80mm above the surface) |
| ІКОЗ | protected against 0.35 joules impact (equivalent to 0.25kg mass dropped from 140mm above the surface) |
| IK04 | protected against 0.5 joules impact (equivalent to 0.25kg mass dropped from 200mm above the surface) |
| IK05 | protected against 0.7 joules impact (equivalent to 0.25kg mass dropped from 280mm above the surface) |
| IK06 | protected against 1 joules impact (equivalent to 0.25kg mass dropped from 400mm above the surface) |
| IK07 | protected against 2 joules impact (equivalent to 0.5kg mass dropped from 400mm above the surface) $$ |
| IK08 | protected against 5 joules impact (equivalent to 1.7kg mass dropped from 300mm above the surface) |
| IK09 | protected against 10 joules impact (equivalent to 5.0kg mass dropped from 200mm above the surface) |

protected against 20 joules impact (equivalent to 5.0kg mass dropped from 400mm above the surface)

protected against 0.14 joules impact (equivalent to 0.25kg mass dropped from 56mm