ZANEEN_®

CRASH SURFACE

D132139-

base number

Finish Options

1.To build a product code in our configurator select the specify button on the base model # product page

2. To build a manual product code on this datasheet choose from the options listed below in blue font and add the suffix to the base model #

GENERAL

| Series: Crash | |
|-------------------------|--|
| Brand: Knikerboker | |
| Division: Design | |
| Mounting Type: Surface | |
| Mounting Location: Wall | |

| Mounting Location: Wall |
|---|
| PHYSICAL |
| Shape: Rectangle |
| Length (mm): 600 |
| Length (in): 23 $\frac{5}{8}$ |
| Width (mm): 250 |
| Width (in): 9 ¹³ / ₁₆ |
| Height (mm): 120 |
| Height (in): 4 ³ / ₄ |
| Light Distribution: Indirect |
| Fixture Finish: EWH / EBK / MAN / COF / PRD / SLF / GLF / CLF / BRL |
| |

ELECTRICAL

Fixture Material: Metal

| LECTRICAL |
|--|
| amp Type: LED |
| otal Output Wattage (W): 6 |
| mming: 0-10V Dimming / Phase Dimming (120Vac Only) |
| river Included: Yes |
| river Location: Integrated |
| river Type: Constant Voltage - Universal - Non-dimming |
| river Class: Class 2 |
| put Voltage (V): 120 - 277 |
| utput Voltage (V): 24 |
| |

Upon Request: (Not included - see components) Remote: 0-10Vdc dimming / Phase dimming @120Vac only

LED

| Number of LEDs: 1 st | trip | |
|-----------------------|---------------|--|
| Color Temperature (| °K): 3000 | |
| Max. Delivered Lume | en (lm): 1100 | |
| CRI: >85 CRI | | |
| Lamp Life (hrs): 5000 | 00 | |
| Upon Request: 2700 | K | |

OPTICAL

RATINGS AND CERTIFICATIONS

Certified By: Certified for North American Standards IP rating: IP20

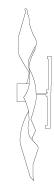
PROJECT TYPE SPECIFIER

QUANTITY DATE





250mm 9 13/16"



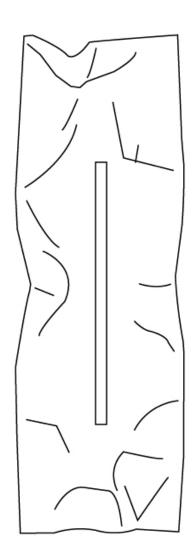




CRASH SURFACE

D132139-

| PROJECT | |
|-----------|--|
| ТҮРЕ | |
| SPECIFIER | |
| QUANTITY | |
| DATE | |







ZANEEN

CRASH SURFACE

D133003-

base number

Options

1.To build a product code in our configurator select the specify button on the base model # product page

2. To build a manual product code on this datasheet choose from the options listed below in blue font and add the suffix to the base model #

GENERAL

Series: Crash Brand: Knikerboker Division: Design Mounting Type: Surface Mounting Location: Wall Subcategory: Ambient

PHYSICAL Shape: Rectangle Length (mm): 1000 Length (in): 39 $\frac{3}{8}$ Height (mm): 1000 Height (in): $39 \frac{3}{8}$ Extension (mm): 260 Extension (in): 10 1/4 Light Distribution: Indirect Fixture Finish: EWH / EBK / MAN / COF / PRD / SLF / GLF / CLF / BRL Fixture Material: Metal

ELECTRICAL Lamp Type: LED Input Wattage (W): 10.5 Total Output Wattage (W): 10 Dimming: Tri-Mode (Non-Dimming and Phase Dimming (120Vac only) and 0-10V Dimming) Driver Included: Yes Driver Location: Integrated Driver Type: Constant Current - Universal Driver Class: Class 2

Input Voltage (V): 120 - 277

Constant Current (MA): 250

Upon Request: 0-10Vdc dimming / Phase dimming @120Vac / 277Vac

LED

Number of LEDs: 1 Color Temperature (°K): 3000 Max. Delivered Lumen (lm): 1100 CRI: >85 CRI


Lamp Life (hrs): 50000

OPTICAL

RATINGS AND CERTIFICATIONS

Certified By: Certified for North American Standards

IP rating: IP20











CRASH


Fixture Finish



















Digital: Not all screens are calibrated the same, and therefore, colors will appear differently between screens. **Physical:** When texture is involved, there will be variations in color, character and tone within a product series and between product families.





CRASH

| PROJECT |
|-----------|
| ТҮРЕ |
| SPECIFIER |
| QUANTITY |
| DATE |
| QUANTITY |

LEGEND

| П | | _ | | \bigcirc | special LED (upon request) RGB_RGBW_tunable |
|---------------|--|-----------|--|--------------|--|
| | floor-mounted | ¥ | pivotable | ⊛ | special LED (upon request) RGB, RGBW, tunable, gold+, meat+, art+, fashion+ |
| 7 | wall and ceiling: recessed and surface mounted | S | rotating | 0 | warm dim / natural dimming LED |
| \uparrow | ceiling-mounted and wall-mounted | Œ | illuminate tilted | 0 | rechargeable battery powered |
| \rightarrow | wall-mounted | I | color of suspension cable | THESE | fixture with natural vivid LED (upon request) |
| Y | omni-directional light distribution | ↓ | length of suspension cable | CRI | color rendering index |
| | direct light distribution | | reflector degree selection | (K) | color temperature |
| X | direct/indirect light distribution | s s | super spot | (LM) | lumen (luminous flux) |
| Y | indirect light distribution | * | lens | ₩ <u></u> | efficacy (lumens per watt) |
| | asymmetric light distribution | \otimes | lens pack | UGR | Unified Glare Rating (UGR) range from 5-40 |
| X | aura light distribution | 0 | shine ring | * | marine grade (AISI 316 stainless steel) |
| R | round wall or ceiling cut-out | 0 | integrated shine ring with diffuser | 3 | walk on |
| 7 | square wall or ceiling cut-out | | free individual colors 01-29 | ② | drive on |
| 4 | the supplied jig specifies the cutout dimensions | Ĉ | individual colors: 00 (free of charge), 01-25 (extra charge) | DSC | Dark Sky Compliance |
| □+, + | minimum distance (meters) lamp - object | • | luminaire part to be colored (F1) | Ġ | Americans with Disabilities Act (less than 4" off the wall located between 27"-84" from floor) |
| $\hat{\pm}$ | recessed depth | lack | luminaire part to be colored (F2) | | lamp protected against explosion |
| | ceiling thickness in mm | | luminaire part to be colored (F3) | | blown glass using traditional methods by master glass blower |
| 1 | ceiling thickness selection | | luminaire part to be colored (F4) | ♦ ® | acoustic material |
| | dimmable DP (phase), DV (0-10V), DD (dali), DS (step-dim) | • | luminaire part to be colored (F5) | | protection class I, protection insulation |
| ₹ | included or excluded LED driver/transformer/ control gear | • | color of 3-circuit adaptor | | protection class II, protection insulation |
| 8 | separately switchable | \odot | indirect diffuser | . (1) | ETL Certified to UL and CSA Standards |
| 9 | sensor | O | direct diffuser | ։ (Մ) ու | UL Certified to UL and CSA Standards |
| | remote control | 1 | ball-proof (upon request) | (1) | CSA Certified to UL and CSA Standards |
| 9 | available upon request | 0 | accessory | (Z) | Certified for North American Standards |

IP RATING

| IP20 | protected against ingress of solid bodies greater than 12.5mm (finger) |
|------|---|
| IP33 | protected against ingress of solid bodies greater than 2.5mm protected against sprays of water up to 60 degrees from the vertical (rain) |
| IP40 | protected against ingress of solid bodies greater than 1mm (wire) no protection against the ingress of moisture |
| IP43 | protected against ingress of solid bodies greater than 1mm (wire) protected against sprays of water up to 60 degrees from the vertical (rain) |
| IP44 | protected against ingress of solid bodies greater than 1mm (wire) protected against water splashed from all directions |
| IP54 | protected against limited ingress of dust (wet rooms/covered outdoor areas) protected against water splashed from all directions |
| IP65 | protected against ingress of dust protected against jets of water |
| IP66 | protected against ingress of dust protected against powerful jets of water or heavy seas |
| IP67 | protected against ingress of dust protected against immersion of water between 15cm - 1m for 30 minutes |
| IP68 | protected against ingress of dust protected against immersion of water under pressure for long periods |

IK RATING

| 100000 | 2819904000 PA-24598000 DEVENOUS PARTIES O |
|-------------|---|
| IK02 | protected against 0.2 joules impact (equivalent to 0.25kg mass dropped from 80mm above the surface) |
| ІКОЗ | protected against 0.35 joules impact (equivalent to 0.25kg mass dropped from 140mm above the surface) |
| IK04 | protected against 0.5 joules impact (equivalent to 0.25kg mass dropped from 200mm above the surface) |
| IK05 | protected against 0.7 joules impact (equivalent to 0.25kg mass dropped from 280mm above the surface) |
| 1K06 | protected against 1 joules impact (equivalent to 0.25kg mass dropped from 400mm above the surface) |
| IK07 | protected against 2 joules impact (equivalent to 0.5kg mass dropped from 400mm above the surface) |
| IK08 | protected against 5 joules impact (equivalent to 1.7kg mass dropped from 300mm above the surface) |
| IK09 | protected against 10 joules impact (equivalent to 5.0kg mass dropped from 200mm above the surface) |

protected against 20 joules impact (equivalent to 5.0kg mass dropped from 400mm above the surface)

protected against 0.14 joules impact (equivalent to 0.25kg mass dropped from 56mm above the surface)