

DAU SINGLE SURFACE

D92126R9-

base number

Finish Options

1.To build a product code in our configurator select the specify button on the base model # product page

2. To build a manual product code on this datasheet choose from the options listed below in blue font and add the suffix to the base model #

GENERAL

Series: Dau	
Subseries: Dau Single	
Brand: Milan	
Division: Design	
Mounting Type: Surface	
Mounting Location: Ceiling	
Subcategory: Downlight	

Mounting Location: Ceiling
Subcategory: Downlight
PHYSICAL
Shape: Cube
Length (mm): 80
Length (in): $3\frac{1}{8}$
Width (mm): 80
Width (in): 3 1/8
Height (mm): 91
Height (in): 3 ⁹ / ₁₆
Light Distribution: Direct
Fixture Finish: BAL / MWL / BSL
Fixture Material: Extruded Aluminum
ELECTRICAL

ELECTRICAL

ELECTRICAL
Lamp Type: LED
Input Wattage (W): 10
Total Output Wattage (W): 9.3
Dimming: Tri-Mode (Non-Dimming and Phase Dimming (120Vac only) and 0-10V Dimming)
Driver Included: No
Driver Location: Remote
Driver Type: Constant Current
Input Voltage (V): 120 - 277
Constant Current (MA): 350

LED	
Number of LEDs: 1	
Color Temperature (°K): 3000	
Max. Delivered Lumen (lm): 956	
CRI: >90 CRI	
Lamp Life (hrs): 50000	

OPTICAL

RATINGS AND CERTIFICATIONS

Certified By: Certified for North American Standards IP rating: IP20

PROJECT	
ТҮРЕ	
SPECIFIER	
QUANTITY	
DATE	



80mm 3 1/8"

80mm 3 1/8"


108mm 414"

108mm 41/4"

J-Box cover plate included

80mm 3 1/8"

91mm 3 ^{9/16}"



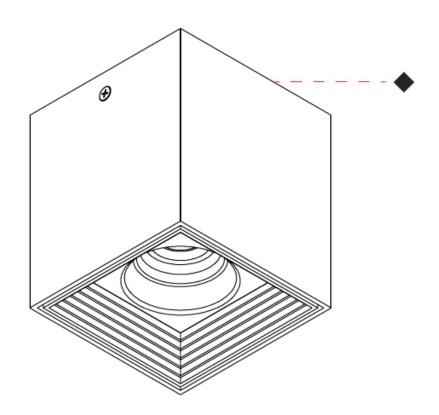




DAU SINGLE SURFACE

D92126R9-

PROJECT	
ТҮРЕ	
SPECIFIER	
QUANTITY	
DATE	







DAU SINGLE ADJUSTABLE SURFACE

D92188R9-

base number

Options

1.To build a product code in our configurator select the specify button on the base model # product page

2. To build a manual product code on this datasheet choose from the options listed below in blue font and add the suffix to the base model #

GENERAL

Series: Dau	
Subseries: Dau Single Adjustable	
Brand: Milan	
Division: Design	
Mounting Type: Surface	
Subcategory: Snots	

Mounting Type: Surface
Subcategory: Spots
PHYSICAL
Shape: Cube
Length (mm): 80
Length (in): 3 1/8
Width (mm): 80
Width (in): 3 1/8
Height (mm): 86
Height (in): 3 ³ / ₈
Max. Overall Height (mm): 164
Max. Overall Height (in): $6\frac{7}{16}$
Light Distribution: Adjustable / Direct
Fixture Finish: BAL / MWL / BSL
Fixture Material: Extruded Aluminum

Fixture Material: Extruded Aluminum
ELECTRICAL
Lamp Type: LED
Input Wattage (W): 10
Total Output Wattage (W): 9.3
Dimming: Tri-Mode (Non-Dimming and Phase Dimming (120Vac only) and 0-10V Dimming)
Driver Included: No
Driver Location: Remote
Driver Type: Constant Current - 120 / 277Vac
Driver Class: Class 2
Input Voltage (V): 120 - 277
Constant Current (MA): 350
LED
Number of LEDs: 1
Color Temperature (°K): 3000
Max. Delivered Lumen (lm): 956
CRI: >90 CRI
Lamp Life (hrs): 50000
OPTICAL


Optic°: 50

Adjustability: Rotational 300°; Tilt 90°

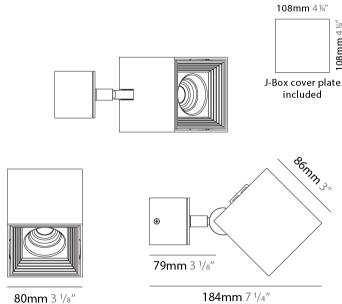
RATINGS AND CERTIFICATIONS

Certified By: Certified for North American Standards

IP rating: IP20







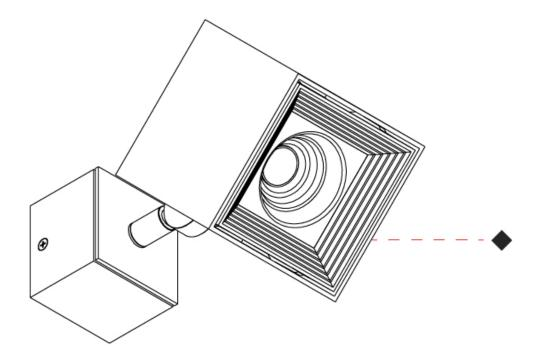




DAU SINGLE ADJUSTABLE SURFACE

D92188R9-

PROJECT	
ТҮРЕ	
SPECIFIER	
QUANTITY	
DATE	







DAU

PROJECT			
TYPE			
SPECIFIER			
QUANTITY			
DATE			

Fixture Finish







Digital: Not all screens are calibrated the same, and therefore, colors will appear differently between screens. **Physical:** When texture is involved, there will be variations in color, character and tone within a product series and between product families.





DAU

PROJECT
TYPE
SPECIFIER
QUANTITY
DATE

LEGEND

				-	' LLED / DCD DCDW / LL
<u></u>	floor-mounted	¥	pivotable	⊛	special LED (upon request) RGB, RGBW, tunable, gold+, meat+, art+, fashion+
7	wall and ceiling: recessed and surface mounted	C	rotating	0	warm dim / natural dimming LED
\uparrow	ceiling-mounted and wall-mounted	Œ	illuminate tilted	0	rechargeable battery powered
\rightarrow	wall-mounted	I	color of suspension cable		fixture with natural vivid LED (upon request)
Y	omni-directional light distribution		length of suspension cable	CRI	color rendering index
À	direct light distribution		reflector degree selection	(K)	color temperature
	direct/indirect light distribution	s s	super spot	LM	lumen (luminous flux)
Y	indirect light distribution	*	lens	₩)	efficacy (lumens per watt)
	asymmetric light distribution	8	lens pack	UGR	Unified Glare Rating (UGR) range from 5-40
	aura light distribution	0	shine ring	*	marine grade (AISI 316 stainless steel)
R	round wall or ceiling cut-out	0	integrated shine ring with diffuser	3	walk on
7	square wall or ceiling cut-out		free individual colors 01-29	②	drive on
4	the supplied jig specifies the cutout dimensions	Ĉ	individual colors: 00 (free of charge), 01-25 (extra charge)	DSC	Dark Sky Compliance
□ ++	minimum distance (meters) lamp - object	•	luminaire part to be colored (F1)	Ġ	Americans with Disabilities Act (less than 4" off the wall located between 27"-84" from floor)
$\hat{\pm}$	recessed depth		luminaire part to be colored (F2)		lamp protected against explosion
1	ceiling thickness in mm		luminaire part to be colored (F3)		blown glass using traditional methods by master glass blower
1	ceiling thickness selection		luminaire part to be colored (F4)	● ⑨	100
	dimmable DP (phase), DV (0-10V), DD (dali), DS (step-dim)		luminaire part to be colored (F5)		protection class I, protection insulation
₽	included or excluded LED driver/transformer/ control gear	•	color of 3-circuit adaptor		protection class II, protection insulation
8	separately switchable	\odot	indirect diffuser	. .	ETL Certified to UL and CSA Standards
9	sensor	O	direct diffuser	շ (Մ) սո	UL Certified to UL and CSA Standards
	remote control	(1)	ball-proof (upon request)	® :	CSA Certified to UL and CSA Standards
J	available upon request	9	accessory	②	Certified for North American Standards

IP RATING

IP20	protected against ingress of solid bodies greater than 12.5mm (finger)
IP33	protected against ingress of solid bodies greater than 2.5mm protected against sprays of water up to 60 degrees from the vertical (rain)
IP40	protected against ingress of solid bodies greater than 1mm (wire) no protection against the ingress of moisture
IP43	protected against ingress of solid bodies greater than 1mm (wire) protected against sprays of water up to 60 degrees from the vertical (rain)
IP44	protected against ingress of solid bodies greater than 1mm (wire) protected against water splashed from all directions
IP54	protected against limited ingress of dust (wet rooms/covered outdoor areas) protected against water splashed from all directions
IP65	protected against ingress of dust protected against jets of water
IP66	protected against ingress of dust protected against powerful jets of water or heavy seas
IP67	protected against ingress of dust protected against immersion of water between 15cm - 1m for 30 minutes
IP68	protected against ingress of dust protected against immersion of water under pressure for long periods

IK RATING

above the surface)

IK02	protected against 0.2 joules impact (equivalent to 0.25kg mass dropped from 80mm above the surface)			
ІКОЗ	protected against 0.35 joules impact (equivalent to 0.25kg mass dropped from 140mm above the surface)			
IK04	protected against 0.5 joules impact (equivalent to 0.25kg mass dropped from 200mm above the surface)			
IK05	protected against 0.7 joules impact (equivalent to 0.25kg mass dropped from 280mm above the surface)			
1K06	protected against 1 joules impact (equivalent to 0.25kg mass dropped from 400mm above the surface)			
IK07	protected against 2 joules impact (equivalent to 0.5kg mass dropped from 400mm above the surface) $$			
IKOB	protected against 5 joules impact (equivalent to 1.7kg mass dropped from 300mm above the surface)			
IK09	protected against 10 joules impact (equivalent to 5.0kg mass dropped from 200mm above the surface)			

protected against 20 joules impact (equivalent to 5.0kg mass dropped from 400mm above the surface)

protected against 0.14 joules impact (equivalent to 0.25kg mass dropped from 56mm