ZANEEN_®

DAU SINGLE SURFACE

D92126R9-

base number

Finish Options

1. To build a product code in our configurator select the specify button on the base model # product page

2. To build a manual product code on this datasheet choose from the options listed below in blue font and add the suffix to the base model #

GENERAL

Series: Dau Single Subseries: Dau Single Brand: Milan Division: Design Mounting Type: Surface Mounting Location: Ceiling Subcategory: Downlight PHYSICAL Shape: Cube Length (mm): 80 Length (in): 3 ½ Width (inn): 80 Width (inn): 3 ½ Height (inn): 91 Elight Distribution: Direct Fixture Finish: BAL / MWL / BSL Fixture Material: Extruded Aluminum ELECTRICAL Lamp Type: LED Input Wattage (W): 10	Series: Dau	
Brand: Milan Division: Design Mounting Type: Surface Mounting Location: Ceiling Subcategory: Downlight PHYSICAL Shape: Cube Length (mm): 80 Width (mm): 80 Width (in): $3 \frac{1}{4}$ Width (in): $3 \frac{1}{5}$ Height (in): $3 \frac{1}{5}$ Light Distribution: Direct Fixture Finish: BAL / MWL / BSL Fixture Material: Extruded Aluminum ELECTRICAL Lamp Type: LED		
Division: Design Mounting Type: Surface Mounting Location: Ceiling Subcategory: Downlight PHYSICAL Shape: Cube Length (mm): 80 Length (in): $3 \frac{1}{6}$ Width (mm): 80 Width (in): $3 \frac{1}{6}$ Height (mm): 91 Height (in): $3 \frac{1}{16}$ Light Distribution: Direct Fixture Finish: BAL / MWL / BSL Fixture Material: Extruded Aluminum ELECTRICAL Lamp Type: LED		
Mounting Type: Surface Mounting Location: Ceiling Subcategory: Downlight PHYSICAL Shape: Cube Length (mm): 80 Length (in): $3 \frac{1}{6}$ Width (in): $3 \frac{1}{6}$ Width (in): $3 \frac{1}{6}$ Height (in): $3 \frac{1}{16}$ Light Distribution: Direct Fixture Finish: BAL / MWL / BSL Fixture Material: Extruded Aluminum ELECTRICAL Lamp Type: LED		
Mounting Location: Ceiling Subcategory: Downlight PHYSICAL Shape: Cube Length (mm): 80 Length (in): $3 \frac{1}{4}$ Width (mm): 80 Width (in): $3 \frac{1}{4}$ Height (in): $3 \frac{1}{46}$ Height (in): $3 \frac{1}{466}$ Light Distribution: Direct Fixture Finish: BAL / MWL / BSL Fixture Material: Extruded Aluminum ELECTRICAL Lamp Type: LED		
Subcategory: Downlight PHYSICAL Shape: Cube Length (mm): 80 Length (in): $3\frac{1}{4}$ Width (mm): 80 Width (in): $3\frac{1}{4}$ Height (mm): 91 Height (in): $3\frac{1}{46}$ Light Distribution: Direct Fixture Finish: BAL / MWL / BSL Fixture Material: Extruded Aluminum ELECTRICAL Lamp Type: LED		
PHYSICAL Shape: Cube Length (mm): 80 Length (in): $3\frac{1}{4_{6}}$ Width (mm): 80 Width (in): $3\frac{1}{4_{6}}$ Height (mm): 91 Height (in): $3\frac{1}{4_{16}}$ Light Distribution: Direct Fixture Finish: BAL / MWL / BSL Fixture Material: Extruded Aluminum ELECTRICAL Lamp Type: LED	Mounting Location: Ceiling	
Shape: Cube Length (mm): 80 Length (in): 3 ¹ / ₈ Width (mm): 80 Width (in): 3 ¹ / ₈ Height (mm): 91 Height (in): 3 ⁹ / ₁₆ Light Distribution: Direct Fixture Finish: BAL / MWL / BSL Fixture Material: Extruded Aluminum ELECTRICAL Lamp Type: LED	Subcategory: Downlight	
Length (mm): 80 Length (in): 3 ¹ / ₆ Width (mm): 80 Width (in): 3 ¹ / ₆ Height (mm): 91 Height (in): 3 ⁹ / ₁₆ Light Distribution: Direct Fixture Finish: BAL / MWL / BSL Fixture Material: Extruded Aluminum ELECTRICAL Lamp Type: LED	PHYSICAL	
Length (in): 3 $\frac{1}{6}$ Width (mm): 80 Width (in): 3 $\frac{1}{6}$ Height (mm): 91 Height (in): 3 $\frac{9}{16}$ Light Distribution: Direct Fixture Finish: BAL / MWL / BSL Fixture Material: Extruded Aluminum ELECTRICAL Lamp Type: LED	Shape: Cube	
Width (mm): 80 Width (in): 3 ½ Height (mm): 91 Height (in): 3 ½ Light Distribution: Direct Fixture Finish: BAL / MWL / BSL Fixture Material: Extruded Aluminum ELECTRICAL Lamp Type: LED	Length (mm): 80	
Width (in): 3 $\frac{1}{2}_{6}$ Height (mm): 91 Height (in): 3 $\frac{9}{16}$ Light Distribution: Direct Fixture Finish: BAL / MWL / BSL Fixture Material: Extruded Aluminum ELECTRICAL Lamp Type: LED	Length (in): $3\frac{1}{8}$	
Height (mm): 91 Height (in): 3 ⁹ / ₁₆ Light Distribution: Direct Fixture Finish: BAL / MWL / BSL Fixture Material: Extruded Aluminum ELECTRICAL Lamp Type: LED	Width (mm): 80	
Height (in): 3 $\frac{3}{16}$ Light Distribution: Direct Fixture Finish: BAL / MWL / BSL Fixture Material: Extruded Aluminum ELECTRICAL Lamp Type: LED	Width (in): 3 ¹ / ₈	
Light Distribution: Direct Fixture Finish: BAL / MWL / BSL Fixture Material: Extruded Aluminum ELECTRICAL Lamp Type: LED	Height (mm): 91	
Fixture Finish: BAL / MWL / BSL Fixture Material: Extruded Aluminum ELECTRICAL Lamp Type: LED	Height (in): $3^{9}/_{16}$	
Fixture Material: Extruded Aluminum ELECTRICAL Lamp Type: LED	Light Distribution: Direct	
ELECTRICAL Lamp Type: LED	Fixture Finish: BAL / MWL / BSL	
Lamp Type: LED	Fixture Material: Extruded Aluminum	
	ELECTRICAL	
Input Wattage (W): 10	Lamp Type: LED	
	Input Wattage (W): 10	
Total Output Wattage (W): 9.3	Total Output Wattage (W): 9.3	

otat Output wattage (w): 9.5	
Dimming: Tri-Mode (Non-Dimming and Phase Dimming (120Vac o and 0-10V Dimming)	only)
Driver Included: No	
Driver Location: Remote	
Driver Type: Constant Current	
nput Voltage (V): 120 - 277	
Constant Current (MA): 350	

LED

Number of LEDs: 1
Color Temperature (°K): 3000
Max. Delivered Lumen (lm): 956
CRI: >90 CRI
Lamp Life (hrs): 50000

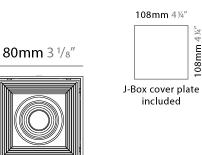
OPTICAL

RATINGS AND CERTIFICATIONS

Certified By: Certified for North American Standards	
IP rating: IP20	

PROJECT			
TYPE			
SPECIFIER			
QUANTITY			
DATE			





80mm 3 1/8"

80mm 3 ^{1/8"}



Available for International specifications by adding 'INT' at the end of the existing Model #. For assistance on 'custom' specifications, contact zteam@zaneen.com.

In a constant effort to supply the best product, we reserve the right to change specifications or materials without notice. The most recent specification sheets are found at zaneen.com

ZANEEN.

DAU SINGLE SURFACE

D92126R9-

PROJECT			
TYPE			
SPECIFIER			
QUANTITY			
DATE			



Zaneen Group Inc. © 2024, T 1800-388-3382, F 416-247-9319, www.zaneen.com

Available for International specifications by adding 'INT' at the end of the existing Model #. For assistance on 'custom' specifications, contact zteam@zaneen.com. In a constant effort to supply the best product, we reserve the right to change specifications or materials without notice. The most recent specification sheets are found at zaneen.com Page 2/6



ZANEEN_®

Finish Options

DAU SINGLE ADJUSTABLE SURFACE

D92188R9-

base number

1. To build a product code in our configurator select the specify button on the base model # product page

2. To build a manual product code on this datasheet choose from the options listed below in blue font and add the suffix to the base model #

GENERAL

Series: Dau	
Subseries: Dau Single Adjustable	
Brand: Milan	
Division: Design	
Mounting Type: Surface	
Subcategory: Spots	
PHYSICAL	
Shape: Cube	
Length (mm): 80	
Length (in): 3 $\frac{1}{8}$	
Width (mm): 80	
Width (in): $3\frac{1}{8}$	
Height (mm): 86	
Height (in): 3 ³ / ₈	
Max. Overall Height (mm): 164	
Max. Overall Height (in): 6 $\frac{1}{16}$	
Light Distribution: Adjustable / Direct	
Fixture Finish: BAL / MWL / BSL	
Fixture Material: Extruded Aluminum	
ELECTRICAL	
Lamp Type: LED	

Lamp Type: LED
Input Wattage (W): 10
Total Output Wattage (W): 9.3
Dimming: Tri-Mode (Non-Dimming and Phase Dimming (120Vac only) and 0-10V Dimming)
Driver Included: No
Driver Location: Remote
Driver Type: Constant Current - 120 / 277Vac
Driver Class: Class 2
Input Voltage (V): 120 - 277
Constant Current (MA): 350

LED

Number of LEDs: 1	
Color Temperature (°K): 3000	
Max. Delivered Lumen (lm): 956	
CRI: >90 CRI	
Lamp Life (hrs): 50000	
OPTICAL	
Optic°: 50	

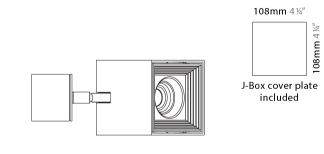
Adjustability: Rotational 300°; Tilt 90°

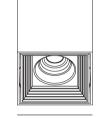
RATINGS AND CERTIFICATIONS

Certified By: Certified for North American Standards	
IP rating: IP20	

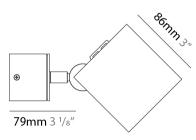
PROJECT			
TYPE			
SPECIFIER			
QUANTITY			
DATE			







80mm 3 1/8"



184mm 7 ¹/4"

Zaneen Group Inc. © 2024, T 1800-388-3382, F 416-247-9319, www.zaneen.com

Available for International specifications by adding 'INT' at the end of the existing Model #. For assistance on 'custom' specifications, contact zteam@zaneen.com.

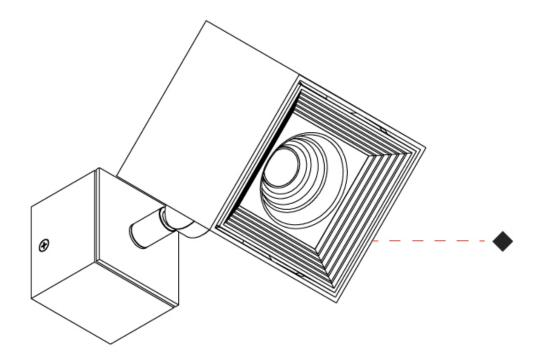
In a constant effort to supply the best product, we reserve the right to change specifications or materials without notice. The most recent specification sheets are found at zaneen.com

ZANEEN_®

DAU SINGLE ADJUSTABLE SURFACE

D92188R9-

PROJECT			
TYPE			
SPECIFIER			
QUANTITY			
DATE			



Zaneen Group Inc. © 2024, T 1800-388-3382, F 416-247-9319, www.zaneen.com

Available for International specifications by adding 'INT' at the end of the existing Model #. For assistance on 'custom' specifications, contact zteam@zaneen.com. In a constant effort to supply the best product, we reserve the right to change specifications or materials without notice. The most recent specification sheets are found at zaneen.com Page 4/6



DAU COLOR FINISH CHART

PROJECT

PROJECT	
ТҮРЕ	
SPECIFIER	
QUANTITY	
DATE	

Fixture Finish

Brushed Aluminum - BAL



Matte White Lacquer - MWL







Digital: Not all screens are calibrated the same, and therefore, colors will appear differently between screens. Physical: When texture is involved, there will be variations in color, character and tone within a product series and between product families.

Available for International specifications by adding 'INT' at the end of the existing Model #. For assistance on 'custom' specifications, contact zteam@zaneen.com. In a constant effort to supply the best product, we reserve the right to change specifications or materials without notice. The most recent specification sheets are found at zaneen.com

ZANEEN.

DAU

PROJECT

TYPE

SPECIFIER

QUANTITY

DATE

LEGEND

-			<u></u>		
<u>↓</u>	floor-mounted	¥	pivotable	\circledast	special LED (upon request) RGB, RGBW, tunable, gold+, meat+, art+, fashion+
7	wall and ceiling: recessed and surface mounted	U	rotating	0	warm dim / natural dimming LED
Î	ceiling-mounted and wall-mounted	Œ	illuminate tilted	Θ	rechargeable battery powered
\rightarrow	wall-mounted	T	color of suspension cable	1111 1140	fixture with natural vivid LED (upon request)
¥	omni-directional light distribution	+	length of suspension cable	CRI	color rendering index
À	direct light distribution	\Box	reflector degree selection	°K	color temperature
	direct/indirect light distribution	s s	super spot	LM	lumen (luminous flux)
Y	indirect light distribution	ĺ	lens	(₩	efficacy (lumens per watt)
	asymmetric light distribution	8	lens pack	UGR	Unified Glare Rating (UGR) range from 5-40
	aura light distribution	0	shine ring	318	marine grade (AISI 316 stainless steel)
R	round wall or ceiling cut-out	\odot	integrated shine ring with diffuser	٢	walk on
5	square wall or ceiling cut-out	Ċ	free individual colors 01-29	۲	drive on
d d	the supplied jig specifies the cutout dimensions	Ĩ	individual colors: 00 (free of charge), 01-25 (extra charge)	B SC	Dark Sky Compliance
(++) M++	minimum distance (meters) lamp - object	۲	luminaire part to be colored (F1)	Ġ	Americans with Disabilities Act (less than 4" off the wall located between 27"-84" from floor)
£	recessed depth		luminaire part to be colored (F2)		lamp protected against explosion
1	ceiling thickness in mm		luminaire part to be colored (F3)	٢	blown glass using traditional methods by master glass blower
1	ceiling thickness selection		luminaire part to be colored (F4)	ۥ	acoustic material
	dimmable DP (phase), DV (0-10V), DD (dali), DS (step-dim)		luminaire part to be colored (F5)		protection class I, protection insulation
с <u>т</u>	included or excluded LED driver/transformer/ control gear	•	color of 3-circuit adaptor		protection class II, protection insulation
প	separately switchable	\odot	indirect diffuser		ETL Certified to UL and CSA Standards
シリ	sensor	D	direct diffuser	c (UL) us	UL Certified to UL and CSA Standards
0	remote control	\odot	ball-proof (upon request)	SP:	CSA Certified to UL and CSA Standards
2	available upon request	U	accessory	(\mathbb{Z})	Certified for North American Standards

IP RATING

IP20	protected against ingress of solid bodies greater than 12.5mm (finger)
IP33	protected against ingress of solid bodies greater than 2.5mm protected against sprays of water up to 60 degrees from the vertical (rain)
IP40	protected against ingress of solid bodies greater than 1mm (wire) no protection against the ingress of moisture
IP43	protected against ingress of solid bodies greater than 1mm (wire) protected against sprays of water up to 60 degrees from the vertical (rain)
IP44	protected against ingress of solid bodies greater than 1mm (wire) protected against water splashed from all directions
1954	protected against limited ingress of dust (wet rooms/covered outdoor areas) protected against water splashed from all directions
1965	protected against ingress of dust protected against jets of water
1966	protected against ingress of dust protected against powerful jets of water or heavy seas
IP67	protected against ingress of dust protected against immersion of water between 15cm - 1m for 30 minutes
IP68	protected against ingress of dust protected against immersion of water under pressure for long periods

IK RATING

КО1	protected against 0.14 joules impact (equivalent to 0.25kg mass dropped from 56mm above the surface)
IK02	protected against 0.2 joules impact (equivalent to 0.25kg mass dropped from 80mm above the surface)
КОЗ	protected against 0.35 joules impact (equivalent to 0.25kg mass dropped from 140mm above the surface)
КО4	protected against 0.5 joules impact (equivalent to 0.25kg mass dropped from 200mm above the surface)
КО5	protected against 0.7 joules impact (equivalent to 0.25kg mass dropped from 280mm above the surface)
KOS	protected against 1 joules impact (equivalent to 0.25kg mass dropped from 400mm above the surface)
IK07	protected against 2 joules impact (equivalent to 0.5kg mass dropped from 400mm above the surface)
КОВ	protected against 5 joules impact (equivalent to 1.7kg mass dropped from 300mm above the surface)
1609	protected against 10 joules impact (equivalent to 5.0kg mass dropped from 200mm above the surface)
К10	protected against 20 joules impact (equivalent to 5.0kg mass dropped from 400mm above the surface)