

DELIGHT STRING STEP RECESSED

A35700-

base number

LED Color Finishes Finishes
Temp (Diamond) (Triangle)
30/35/50

1.To build a product code in our configurator select the specify button on the base model # product page

2. To build a manual product code on this datasheet choose from the options listed below in blue font and add the suffix to the base model #

GENERAL

Series: Delight	
Subseries: Delight String Step	
Brand: Prolicht	
Division: Architectural	
Mounting Type: Recessed	
Mounting Location: Wall	
Cubaataaaa Ctaa Liaht	

Mounting Type: Recessed Mounting Location: Wall Subcategory: Step Light PHYSICAL Shape: Rectangle Length (mm): 190 Length (in): 7 ½ Height (mm): 40 Depth (mm): 27 Height (in): 1 ¾ Leight (in): 1 ¾ Ceiling Thickness (mm): 10 / 12 / 15 Ceiling Thickness (in): 3/8 or 1/2 or 9/16 Min. Recessing Depth (mm): 30 Min. Recessing Depth (in): 1 ¾ Light Distribution: Asymmetric Weight (kg): 0.208 Weight (lbs): 0.4576 Fixture Finish: SSR / RKV / CWI / CRY / HAB / LAG / LIFT / ITA / RUA / RUB /		
Subcategory: Step Light PHYSICAL Shape: Rectangle Length (mm): 190 Length (in): 7½ Height (mm): 40 Depth (mm): 27 Height (in): 1⅓ Equipment (in): 1⅓ Ceiling Thickness (mm): 10 / 12 / 15 Ceiling Thickness (in): 3/8 or 1/2 or 9/16 Min. Recessing Depth (mm): 30 Min. Recessing Depth (in): 1⅓ Light Distribution: Asymmetric Weight (kg): 0.208 Weight (lbs): 0.4576	Mounting Type: Recessed	
PHYSICAL Shape: Rectangle Length (mm): 190 Length (in): 7 ½ Height (mm): 40 Depth (mm): 27 Height (in): 1 ½ Each of the service of the	Mounting Location: Wall	
Shape: Rectangle Length (mm): 190 Length (in): $7\frac{1}{2}$ Height (mm): 40 Depth (mm): 27 Height (in): $1\frac{9}{16}$ Depth (in): $1\frac{9}{16}$ Depth (in): $1\frac{1}{2}$ Ceiling Thickness (mm): $10 / 12 / 15$ Ceiling Thickness (in): $3/8$ or $1/2$ or $9/16$ Min. Recessing Depth (in): $1\frac{3}{16}$ Light Distribution: Asymmetric Weight (kg): 0.208 Weight (lbs): 0.4576	Subcategory: Step Light	
Length (mm): 190 Length (in): $7^{1}/_{2}$ Height (mm): 40 Depth (mm): 27 Height (in): $1^{9}/_{16}$ Depth (in): $1^{1}/_{16}$ Ceiling Thickness (mm): $10 / 12 / 15$ Ceiling Thickness (in): $3/8$ or $1/2$ or $9/16$ Min. Recessing Depth (mm): 30 Min. Recessing Depth (in): $1^{3}/_{16}$ Light Distribution: Asymmetric Weight (kg): 0.208 Weight (lbs): 0.4576	PHYSICAL	
Length (in): $7\frac{1}{2}$ Height (mm): 40 Depth (mm): 27 Height (in): $1\frac{9}{16}$ Depth (in): $1\frac{1}{16}$ Ceiling Thickness (mm): $10/12/15$ Ceiling Thickness (in): $3/8$ or $1/2$ or $9/16$ Min. Recessing Depth (mm): 30 Min. Recessing Depth (in): $1\frac{3}{16}$ Light Distribution: Asymmetric Weight (kg): 0.208 Weight (lbs): 0.4576	Shape: Rectangle	
Height (mm): 40 Depth (mm): 27 Height (in): $1^{9}_{/16}$ Depth (in): $1^{1}_{/16}$ Ceiling Thickness (mm): $10 / 12 / 15$ Ceiling Thickness (in): $3/8$ or $1/2$ or $9/16$ Min. Recessing Depth (mm): 30 Min. Recessing Depth (in): $1^{3}_{/16}$ Light Distribution: Asymmetric Weight (kg): 0.208 Weight (lbs): 0.4576	Length (mm): 190	
Depth (mm): 27 Height (in): $1^{3}/_{16}$ Depth (in): $1^{1}/_{16}$ Ceiling Thickness (mm): $10 / 12 / 15$ Ceiling Thickness (in): $3/8$ or $1/2$ or $9/16$ Min. Recessing Depth (mm): $3/8$ Min. Recessing Depth (in): $1^{3}/_{16}$ Light Distribution: Asymmetric Weight (kg): 0.208 Weight (lbs): 0.4576	Length (in): 7 ½	
Height (in): $1\frac{9}{1_{16}}$ Depth (in): $1\frac{1}{1_{16}}$ Ceiling Thickness (mm): $10 / 12 / 15$ Ceiling Thickness (in): $3/8$ or $1/2$ or $9/16$ Min. Recessing Depth (mm): 30 Min. Recessing Depth (in): $1\frac{3}{1_{16}}$ Light Distribution: Asymmetric Weight (kg): 0.208 Weight (lbs): 0.4576	Height (mm): 40	
Depth (in): $1\frac{1}{2}_{16}$ Ceiling Thickness (mm): $10 / 12 / 15$ Ceiling Thickness (in): $3/8$ or $1/2$ or $9/16$ Min. Recessing Depth (mm): 30 Min. Recessing Depth (in): $1\frac{3}{2}_{16}$ Light Distribution: Asymmetric Weight (kg): 0.208 Weight (lbs): 0.4576	Depth (mm): 27	
Ceiling Thickness (mm): 10 / 12 / 15 Ceiling Thickness (in): 3/8 or 1/2 or 9/16 Min. Recessing Depth (mm): 30 Min. Recessing Depth (in): 1 $\frac{7}{16}$ Light Distribution: Asymmetric Weight (kg): 0.208 Weight (lbs): 0.4576	Height (in): $1\frac{9}{16}$	
Ceiling Thickness (in): 3/8 or 1/2 or 9/16 Min. Recessing Depth (mm): 30 Min. Recessing Depth (in): 1 $\frac{7}{16}$ Light Distribution: Asymmetric Weight (kg): 0.208 Weight (lbs): 0.4576	Depth (in): 1 ½	
Min. Recessing Depth (mm): 30 Min. Recessing Depth (in): 1 3 ₁₆ Light Distribution: Asymmetric Weight (kg): 0.208 Weight (lbs): 0.4576	Ceiling Thickness (mm): 10 / 12 / 15	
Min. Recessing Depth (in): $1\frac{7}{16}$ Light Distribution: Asymmetric Weight (kg): 0.208 Weight (lbs): 0.4576	Ceiling Thickness (in): 3/8 or 1/2 or 9/16	
Light Distribution: Asymmetric Weight (kg): 0.208 Weight (lbs): 0.4576	Min. Recessing Depth (mm): 30	
Weight (kg): 0.208 Weight (lbs): 0.4576	Min. Recessing Depth (in): 1 ³ / ₁₆	
Weight (lbs): 0.4576	Light Distribution: Asymmetric	
	Weight (kg): 0.208	
Fixture Finish: SSR / BKV / CWI / CRY / HAB / LAG / LIFT / ITA / RLIA / RLIR /	Weight (lbs): 0.4576	
Tixture Timish: 35K/ BKV/ CKT/ Tixtb/ ERG/ OTT/ Tixt/ KGK/	Fixture Finish: SSR / BKV / CWI / CRY / HAB / LAG / UFT / ITA / RUA / RUF	۲/

Fixture Finish: SSR / BKV / CWI / CRY / HAB / LAG / UFT / ITA / RUA / RUR / MIC / FTG / MYG / TWT / LOD / PUS / FRO / FUP / KIA / POP / BLS / SPG / MEY / GOH / GUM / CHC / COM / ABZ / JAG / OBR / MOS / ROR

Fixture Material: Aluminum

Cut-out Measurements: 140mm / 5 1/2" x 34mm / 1 5/16"

ELECTRICAL

Lamp Type: LED (Zhaga Standard)

Input Wattage (W): 2.2

Total Output Wattage (W): 2

Dimming: 0-10V Dimming / Phase Dimming (120Vac Only)

Driver Included: No

Driver Location: Remote

Driver Type: Constant Voltage - 120 / 277Vac

Driver Class: Class 2

Input Voltage (V): 120 - 277

Output Voltage (V): 24

LED

Number of LEDs: 1

Color Temperature (°K): 3000 / 3500 / 5000

Max. Delivered Lumen (lm): 60

CRI: >80 CRI

Lamp Life (hrs): 50000

OPTICAL

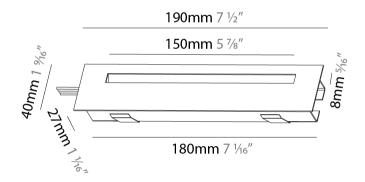
RATINGS AND CERTIFICATIONS

Certified By: Certified for North American Standards

IP rating: IP20







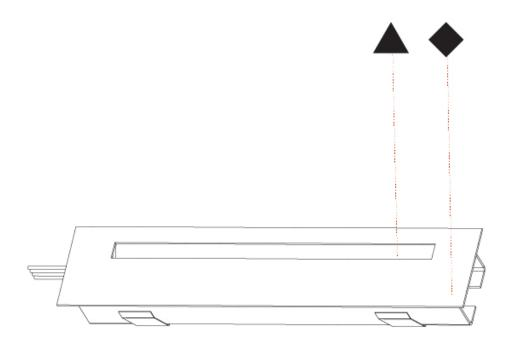




DELIGHT STRING STEP RECESSED

A35700-

PROJECT	
ТҮРЕ	
SPECIFIER	
QUANTITY	
DATE	







DELIGHT STRING STEP WIDE RECESSED

A35702-

base number

LED Color Temp 30/35/50 (Diamond) (Triangle)

1.To build a product code in our configurator select the specify button on the base model # product page

2. To build a manual product code on this datasheet choose from the options listed below in blue font and add the suffix to the base model #

GENERAL

Series: Delight
Subseries: Delight String Step Wide
Brand: Prolicht
Division: Architectural
Mounting Type: Recessed
Mounting Location: Wall
Subcategory: Step Light
PHYSICAL

Mounting Type: Recessed
Mounting Location: Wall
Subcategory: Step Light
PHYSICAL
Shape: Rectangle
Length (mm): 190
Length (in): 7 ½
Height (mm): 40
Depth (mm): 27
Height (in): 1 % 16
Depth (in): 1 ½
Ceiling Thickness (mm): 10 / 12 / 15
Ceiling Thickness (in): 3/8 or 1/2 or 9/16
Min. Recessing Depth (mm): 30
Min. Recessing Depth (in): 1 3/16
Light Distribution: Asymmetric
Weight (kg): 0.208
Weight (lbs): .4576
Fixture Finish: SSR / BKV / CWI / CRY / HAB / LAG / UFT / ITA / RUA / RUR /

MIC / FTG / MYG / TWT / LOD / PUS / FRO / FUP / KIA / POP / BLS / SPG / MEY / GOH / GUM / CHC / COM / ABZ / JAG / OBR / MOS / ROR

Fixture Material: Aluminum

Cut-out Measurements: 140mm / 5 1/2" x 34mm / 1 5/16"

ELECTRICAL

Lamp Type: LED (Zhaga Standard) Input Wattage (W): 2.2 Total Output Wattage (W): 2 Dimming: 0-10V Dimming / Phase Dimming (120Vac Only) Driver Included: No Driver Location: Remote Driver Type: Constant Voltage - 120 / 277Vac Driver Class: Class 2 Input Voltage (V): 120 - 277 Output Voltage (V): 24


LED

Number of LEDs: 1 Color Temperature (°K): 3000 / 3500 / 5000 Max. Delivered Lumen (lm): 60 CRI: >80 CRI Lamp Life (hrs): 50000

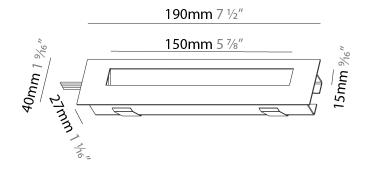
OPTICAL

RATINGS AND CERTIFICATIONS

Certified By: Certified for North American Standards IP rating: IP20







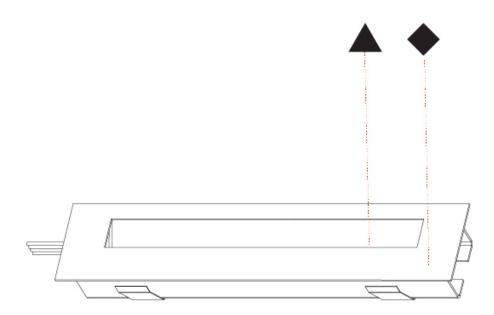




DELIGHT STRING STEP WIDE RECESSED

A35702-

PROJECT		
TYPE		
SPECIFIER		
QUANTITY		
DATE		







DELIGHT

PROJECT		
TYPE		
SPECIFIER		
QUANTITY		
DATE		

Fixture Finish



Digital: Not all screens are calibrated the same, and therefore, colors will appear differently betwee Physical: When texture is involved, there will be variations in color, character and tone within a pro



and between product families.



DELIGHT

PROJECT		
TYPE		
SPECIFIER		
QUANTITY		
DATE		

LEGEND

	floor-mounted	¥	pivotable	*	special LED (upon request) RGB, RGBW, tunable, gold+, meat+, art+, fashion+
Ť	wall and ceiling: recessed and surface mounted	<u>`</u>	rotating		warm dim / natural dimming LED
		V			0
1	ceiling-mounted and wall-mounted	Œ	illuminate tilted	0	rechargeable battery powered
\rightarrow	wall-mounted	Y	color of suspension cable	71400	fixture with natural vivid LED (upon request)
Y	omni-directional light distribution	↓	length of suspension cable	CRI	color rendering index
À	direct light distribution	Δ	reflector degree selection	(°K)	color temperature
X	direct/indirect light distribution	s s	super spot	LM	lumen (luminous flux)
Y	indirect light distribution	*	lens	₩)	efficacy (lumens per watt)
	asymmetric light distribution	8	lens pack	UGR	Unified Glare Rating (UGR) range from 5-40
X	aura light distribution	0	shine ring	*	marine grade (AISI 316 stainless steel)
R	round wall or ceiling cut-out	0	integrated shine ring with diffuser	30	walk on
\Box	square wall or ceiling cut-out		free individual colors 01-29	9	drive on
4	the supplied jig specifies the cutout dimensions	C	individual colors: 00 (free of charge), 01-25 (extra charge)	OSC	Dark Sky Compliance
d **	minimum distance (meters) lamp - object	♦	luminaire part to be colored (F1)	Ġ	Americans with Disabilities Act (less than 4" off the wall located between 27"-84" from floor)
$\hat{\pm}$	recessed depth		luminaire part to be colored (F2)		lamp protected against explosion
<u></u>	ceiling thickness in mm		luminaire part to be colored (F3)		blown glass using traditional methods by master glass blower
1	ceiling thickness selection		luminaire part to be colored (F4)	♦ ®	acoustic material
	dimmable DP (phase), DV (0-10V), DD (dali), DS (step-dim)	•	luminaire part to be colored (F5)		protection class I, protection insulation
C.S.	included or excluded LED driver/transformer/ control gear		color of 3-circuit adaptor		protection class II, protection insulation
8	separately switchable	\odot	indirect diffuser	. @	ETL Certified to UL and CSA Standards
•	sensor	0	direct diffuser	. (Ju) .	UL Certified to UL and CSA Standards
	remote control	0	ball-proof (upon request)	(II)	CSA Certified to UL and CSA Standards
9	available upon request	9	accessory	\mathbf{Z}	Certified for North American Standards

IP RATING

IP20	protected against ingress of solid bodies greater than 12.5mm (finger)
IP33	protected against ingress of solid bodies greater than 2.5mm protected against sprays of water up to 60 degrees from the vertical (rain)
IP40	protected against ingress of solid bodies greater than 1mm (wire) no protection against the ingress of moisture
IP43	protected against ingress of solid bodies greater than 1mm (wire) protected against sprays of water up to 60 degrees from the vertical (rain)
IP44	protected against ingress of solid bodies greater than 1mm (wire) protected against water splashed from all directions
IP54	protected against limited ingress of dust (wet rooms/covered outdoor areas) protected against water splashed from all directions
IP65	protected against ingress of dust protected against jets of water
IP66	protected against ingress of dust protected against powerful jets of water or heavy seas
IP67	protected against ingress of dust protected against immersion of water between 15cm - 1m for 30 minutes
IP68	protected against ingress of dust protected against immersion of water under pressure for long periods

IK RATING

above the surface)

IK02	protected against 0.2 joules impact (equivalent to 0.25kg mass dropped from 80mm above the surface)
ІКОЗ	protected against 0.35 joules impact (equivalent to 0.25kg mass dropped from 140mm above the surface)
IK04	protected against 0.5 joules impact (equivalent to 0.25kg mass dropped from 200mm above the surface)
IK05	protected against 0.7 joules impact (equivalent to 0.25kg mass dropped from 280mm above the surface)
IK06	protected against 1 joules impact (equivalent to 0.25kg mass dropped from 400mm above the surface)
IK07	protected against 2 joules impact (equivalent to 0.5kg mass dropped from 400mm above the surface)
IK08	protected against 5 joules impact (equivalent to 1.7kg mass dropped from 300mm above the surface)
IK09	protected against 10 joules impact (equivalent to 5.0kg mass dropped from 200mm above the surface)

protected against 20 joules impact (equivalent to 5.0kg mass dropped from 400mm above the surface)

protected against 0.14 joules impact (equivalent to 0.25kg mass dropped from 56mm