### **DICE SURFACE**

#### A33252-

base number Color Finishes Temperature (Diamond)

 To build a product code in our configurator select the specify button on the base model # product page
To build a manual product code on this datasheet choose from the

options listed below in blue font and add the suffix to the base model #

#### GENERAL

| Series: Dice  |
|---|
| Subseries: Dice   |
| Brand: Prolicht   |
| Division: Architectural   |
| Mounting Type: Surface  |
| Mounting Location: Wall   |
| Subcategory: Ambient  |
| PHYSICAL  |
| Shape: Cube   |
| Length (mm): 100  |
| Length (in): 3 <sup>15</sup> / <sub>16</sub>  |
| Height (mm): 100  |
| Depth (mm): 100   |
| Height (in): 3 <sup>15</sup> / <sub>16</sub>  |
| Depth (in): 3 <sup>15</sup> / <sub>16</sub>   |
| Light Distribution: Direct / Indirect   |
| Weight (kg): 0.647  |
| Weight (lbs): 1.423   |
| Fixture Finish: SSR / BKV / CWI / CRY / HAB / LAG / UFT / ITA / RUA / RUR /<br>MIC / FTG / MYG / TWT / LOD / PUS / FRO / FUP / KIA / POP / BLS / SPG /<br>MEY / GOH / GUM / CHC / COM / ABZ / JAG |
| Fixture Material: Aluminum  |
| ELECTRICAL  |
| Lamp Type: LED (Zhaga Standard)   |
| Input Wattage (W): 7.7  |
| Total Output Wattage (W): 7   |
| Dimming: Non-Dimmable   |
| Driver Included: Yes  |

Driver Location: Integrated Driver Type: Constant Current

Driver Class: Class 2

Input Voltage (V): 120

Constant Current (MA): 350 Upon Request: Remote: 0-10Vdc Dimming / Phase Dimming @120Vac only / Non-dimming 120/277Vac

#### LED


| Color Temperature (°K): 2700 / 3000 / 3500 / 4000 |  |
|---|--|
| Max. Delivered Lumen (lm): 220 / 230 / 235 / 240  |  |
| CRI: >90 CRI                                      |  |


### Lamp Life (hrs): 50000

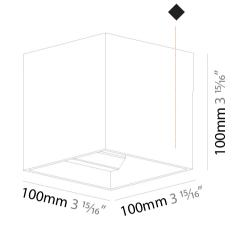
#### OPTICAL

#### RATINGS AND CERTIFICATIONS

Certified By: Certified for North American Standards IP rating: IP20









Zaneen Group Inc. © 2024, T 1800-388-3382, F 416-247-9319, www.zaneen.com

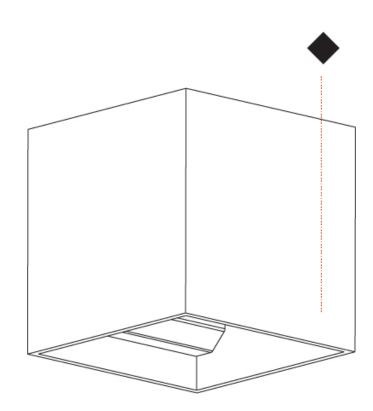
Available for International specifications by adding 'INT' at the end of the existing Model #. For assistance on 'custom' specifications, contact zteam@zaneen.com.

**DICE SURFACE** 

A33252-

PROJECT

| PROJECT   |  |  |  |
|-----------|--|--|--|
| ТҮРЕ      |  |  |  |
| SPECIFIER |  |  |  |
| QUANTITY  |  |  |  |
| DATE      |  |  |  |
|           |  |  |  |



Zaneen Group Inc. © 2024, T 1800-388-3382, F 416-247-9319, www.zaneen.com

Available for International specifications by adding 'INT' at the end of the existing Model #. For assistance on 'custom' specifications, contact zteam@zaneen.com. In a constant effort to supply the best product, we reserve the right to change specifications or materials without notice. The most recent specification sheets are found at zaneen.com Page 2/10



А

### **DICE SURFACE**

#### A33255-

Finishes base number Color Temperature (Diamond)

1. To build a product code in our configurator select the specify button on the base model # product page 2. To build a manual product code on this datasheet choose from the

options listed below in blue font and add the suffix to the base model #

#### GENERAL

| Series: Dice  |
|---|
| Subseries: Dice   |
| Brand: Prolicht   |
| Division: Architectural   |
| Mounting Type: Surface  |
| Mounting Location: Wall   |
| Subcategory: Ambient  |
| PHYSICAL  |
| Shape: Cube   |
| Length (mm): 120  |
| Length (in): 4 <sup>3</sup> / <sub>4</sub>  |
| Height (mm): 120  |
| Depth (mm): 120   |
| Height (in): 4 <sup>3</sup> / <sub>4</sub>  |
| Depth (in): 4 <sup>3</sup> / <sub>4</sub>   |
| Light Distribution: Direct / Indirect   |
| Weight (kg): 0.909  |
| Weight (lbs): 2.0   |
| Fixture Finish: SSR / BKV / CWI / CRY / HAB / LAG / UFT / ITA / RUA / RUR /<br>MIC / FTG / MYG / TWT / LOD / PUS / FRO / FUP / KIA / POP / BLS / SPG /<br>MEY / GOH / GUM / CHC / COM / ABZ / JAG |
| Fixture Material: Aluminum  |
| ELECTRICAL  |
| Lamp Type: LED (Zhaga Standard)   |
| Input Wattage (W): 7.7  |
| Total Output Wattage (W): 7   |
|   |

Dimming: Non-Dimmable Driver Included: Yes Driver Location: Integrated Driver Type: Constant Current Driver Class: Class 2 Input Voltage (V): 120

Constant Current (MA): 350 Upon Request: Remote: 0-10Vdc Dimming / Phase Dimming @120Vac only / Non-dimming 120/277Vac

#### LED

| Color Temperature | (°K): 2700 / 3 | 000 / 3500 / 4000 |
|-------------------|----------------|-------------------|
|                   |                |                   |

| Max. Delivered Lumen (lm): 220 / 230 / 235 / 240 |  |
|--|--|
| CRI: >90 CRI                                     |  |
| Efficiency (%): 37                               |  |
| Lamp Life (hrs): 50000                           |  |

#### OPTICAL


#### **RATINGS AND CERTIFICATIONS**

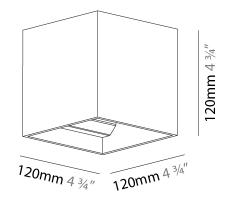
Certified By: Certified for North American Standards IP rating: IP20

PROJECT

QUANTITY DATE

TYPE SPECIFIER





 $\rightarrow$ 

Zaneen Group Inc. © 2024, T 1800-388-3382, F 416-247-9319, www.zaneen.com

Available for International specifications by adding 'INT' at the end of the existing Model #. For assistance on 'custom' specifications, contact zteam@zaneen.com.

In a constant effort to supply the best product, we reserve the right to change specifications or materials without notice. The most recent specification sheets are found at zaneen.com

Page 3/10

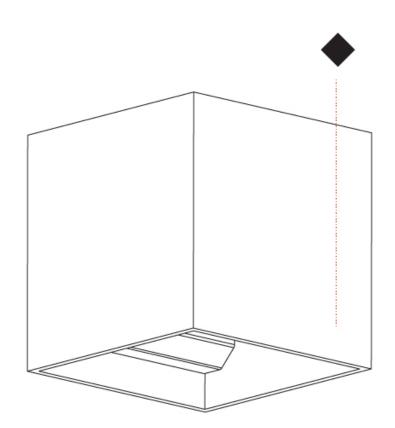


**DICE SURFACE** 

A33255-

PROJECT

| PRUJ | ECT   |  |  |  |
|------|-------|--|--|--|
| TYPE |       |  |  |  |
| SPEC | IFIER |  |  |  |
| QUAN | ΝΤΙΤΥ |  |  |  |
| DATE |       |  |  |  |
|      |       |  |  |  |



Zaneen Group Inc. © 2024, T 1800-388-3382, F 416-247-9319, www.zaneen.com

Available for International specifications by adding 'INT' at the end of the existing Model #. For assistance on 'custom' specifications, contact zteam@zaneen.com. In a constant effort to supply the best product, we reserve the right to change specifications or materials without notice. The most recent specification sheets are found at zaneen.com

А

Page 4/10

## **DICE INVADER SURFACE**

#### A3D005-

| base number | Color       | Finishes  | Finishes   | Finishes | Reflector |
|-------------|-------------|-----------|------------|----------|-----------|
|             | Temperature | (Diamond) | (Triangle) | (Circle) | Options   |
|             |             | (=)       | (          | (==)     |           |

1. To build a product code in our configurator select the specify button on the base model # product page

2. To build a manual product code on this datasheet choose from the options listed below in blue font and add the suffix to the base model #

#### GENERAL

| Series: Dice   |                       |
|--|-----------------------|
| Subseries: Dice Invader                                |                       |
| Brand: Prolicht  |                       |
| Division: Architectural                                |                       |
| Mounting Type: Surface                                 |                       |
| Mounting Location: Ceiling                             |                       |
| Subcategory: Ambient                                   |                       |
| PHYSICAL   |                       |
| Shape: Cube  |                       |
| Length (mm): 120                                       |                       |
| Length (in): 4 <sup>3</sup> / <sub>4</sub>             |                       |
| Width (mm): 120  |                       |
| Width (in): 4 <sup>3</sup> / <sub>4</sub>              |                       |
| Height (mm): 150                                       |                       |
| Height (in): $5\frac{7}{8}$                            |                       |
| Light Distribution: Downlight                          |                       |
| Weight (kg): 1.53                                      |                       |
| Weight (lbs): 3.37                                     |                       |
| Fixture Finish: SSR / BKV / CWI / CRY / HAB / LAG / UF | T / ITA / RUA / RUR / |
| MIC / FTG / MYG / TWT / LOD / PUS / FRO / FUP / KIA /  | POP / BLS / SPG /     |
| MEY / GOH / GUM / CHC / COM / ABZ / JAG                |                       |
| Fixture Material: Aluminum Die Cast                    |                       |
| ELECTRICAL   |                       |
| Lamp Type: LED (Zhaga Standard)                        |                       |
| Input Wattage (W): 10 1                                |                       |

| Lamp Type: LED (Zhaga Standard)  |
|--|
| Input Wattage (W): 10.1  |
| Total Output Wattage (W): 9.8  |
| Dimming: Non-Dimmable  |
| Driver Included: Yes   |
| Driver Location: Integrated  |
| Driver Type: Constant Current  |
| Driver Class: Class 2  |
| Input Voltage (V): 120   |
| Constant Current (MA): 350   |
| Upon Request: 0-10V Dimming / Phase Dimming 120Vac only / Non-<br>dimming 120-277Vac |
|  |

#### LED

| Number of LEDs: 1                                 |  |
|---|--|
| Color Temperature (°K): 2700 / 3000 / 3500 / 4000 |  |
| Max. Delivered Lumen (lm): 660 / 680 / 715 / 730  |  |
| CRI: >90 CRI                                      |  |
| Efficiency (%): 88                                |  |
| Lamp Life (hrs): 50000                            |  |
|   |  |

#### OPTICAL

#### Reflector°: 20 / 40 / 60

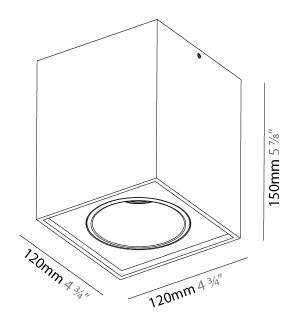
#### RATINGS AND CERTIFICATIONS

Certified By: Certified for North American Standards IP rating: IP20

PRO IECT

| PROJECT   |  |  |  |
|-----------|--|--|--|
| TYPE      |  |  |  |
| SPECIFIER |  |  |  |
| QUANTITY  |  |  |  |
| DATE      |  |  |  |







Zaneen Group Inc. © 2024, T 1800-388-3382, F 416-247-9319, www.zaneen.com

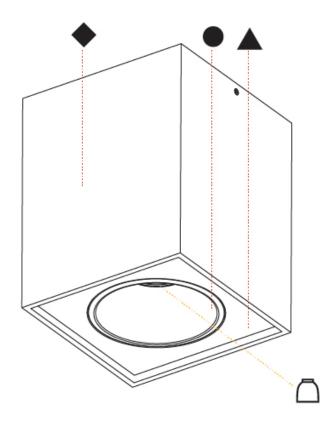
Available for International specifications by adding 'INT' at the end of the existing Model #. For assistance on 'custom' specifications, contact zteam@zaneen.com.

## **DICE INVADER SURFACE**

A3D005-

PROJECT

| PROJECT   |  |  |  |
|-----------|--|--|--|
| TYPE      |  |  |  |
| SPECIFIER |  |  |  |
| QUANTITY  |  |  |  |
| DATE      |  |  |  |
|           |  |  |  |



Available for International specifications by adding 'INT' at the end of the existing Model #. For assistance on 'custom' specifications, contact zteam@zaneen.com. In a constant effort to supply the best product, we reserve the right to change specifications or materials without notice. The most recent specification sheets are found at zaneen.com Page 6/10

### **DICE ON SURFACE**

#### A3D106-

| base number | Color<br>Temperature | Finishes<br>(Diamond) | Finishes<br>(Triangle) | Finishes<br>(Circle) | Reflector<br>Options |  |
|-------------|----------------------|-----------------------|------------------------|----------------------|----------------------|--|
|             |                      |                       |                        |                      |                      |  |

1.To build a product code in our configurator select the specify button on the base model # product page

2. To build a manual product code on this datasheet choose from the options listed below in blue font and add the suffix to the base model #

#### GENERAL

| Series: Dice  |
|---|
| Subseries: Dice ON  |
| Brand: Prolicht   |
| Division: Architectural   |
| Mounting Type: Surface  |
| Mounting Location: Ceiling  |
| Subcategory: Ambient  |
| PHYSICAL  |
| Shape: Cube   |
| Length (mm): 100  |
| Length (in): 3 <sup>15</sup> / <sub>16</sub>                                |
| Width (mm): 100   |
| Width (in): 3 <sup>15</sup> / <sub>16</sub>                                 |
| Height (mm): 125  |
| Height (in): 4 <sup>15</sup> / <sub>16</sub>                                |
| Light Distribution: Downlight   |
| Weight (kg): 0.87   |
| Weight (lbs): 1.92  |
| Fixture Finish: SSR / BKV / CWI / CRY / HAB / LAG / UFT / ITA / RUA / RUR / |
| MIC / FTG / MYG / TWT / LOD / PUS / FRO / FUP / KIA / POP / BLS / SPG /     |
| MEY / GOH / GUM / CHC / COM / ABZ / JAG                                     |
| Fixture Material: Aluminum Die Cast   |
|   |

#### ELECTRICAL

| Lamp Type: LED (Zhaga Standard)   |
|---|
| Input Wattage (W): 10.1   |
| Total Output Wattage (W): 9.25  |
| Dimming: Tri-Mode (Non-Dimming and Phase Dimming (120Vac only) and 0-10V Dimming) |
| Driver Included: Yes  |
| Driver Location: Integrated   |
| Driver Type: Constant Current - Universal   |
| Driver Class: Class 2   |
| Input Voltage (V): 120 - 277  |
| Constant Current (MA): 250  |
|   |

#### LED

| Color Temperature (°K): 2700 / 3000 / 350 | 0 / 4000 |
|---|----------|
|---|----------|

Max. Delivered Lumen (lm): 660 / 680 / 715 / 730 CRI: >90 CRI

Lamp Life (hrs): 50000

#### OPTICAL

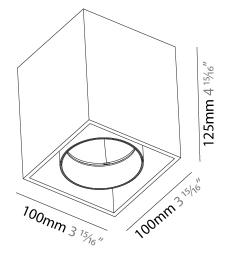
#### Reflector°: 14 / 19 / 36

#### RATINGS AND CERTIFICATIONS

Certified By: Certified for North American Standards IP rating: IP20 PROJECT

| PROJECT   |   |
|-----------|---|
| TYPE      |   |
| SPECIFIER |   |
| QUANTITY  |   |
| DATE      |   |
|           | VOJECT<br>TYPE<br>SPECIFIER<br>QUANTITY<br>DATE |





A ↑

Zaneen Group Inc. © 2024, T 1800-388-3382, F 416-247-9319, www.zaneen.com

Available for International specifications by adding 'INT' at the end of the existing Model #. For assistance on 'custom' specifications, contact zteam@zaneen.com.

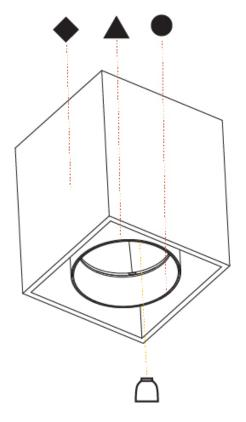


### **DICE ON SURFACE**

A3D106-

PROJECT

| PROJECT   |  |
|-----------|--|
| ТҮРЕ      |  |
| SPECIFIER |  |
| QUANTITY  |  |
| DATE      |  |
|           |  |



Available for International specifications by adding 'INT' at the end of the existing Model #. For assistance on 'custom' specifications, contact zteam@zaneen.com. In a constant effort to supply the best product, we reserve the right to change specifications or materials without notice. The most recent specification sheets are found at zaneen.com



## **ZANEEN**<sub>®</sub>

## DICE

**Fixture Finish** 

| PROJECT   |  |  |  |
|-----------|--|--|--|
| TYPE      |  |  |  |
| SPECIFIER |  |  |  |
| QUANTITY  |  |  |  |
| DATE      |  |  |  |
|           |  |  |  |

| Sparkling Silver - 01 (SSR)  | Black Velvet - 02 (BKV)        | Crystal White - 03 (CWI) | Creamy - 04 (CRY)         | Hampton Bay - 05 (HAB)        | Lagoon - 06 (LAG)       |
|------------------------------|--------------------------------|--------------------------|---------------------------|-------------------------------|-------------------------|
| Urban Forest - 07 (UFT)      | In the Army - 08 (ITA)         | Rusty Angel - 09 (RUA)   | Rusty Rush - 10 (RUR)     | Milk and Chocolate - 11 (MIC) | Fade to Gray - 12 (FTG) |
| Mysterious Gray - 13 (MYG)   | Twilight - 14 (TWT)            | Lost Dream - 15 (LOD)    | Purple Sky - 16 (PUS)     | Fresh Oh - 17 (FRO)           | Funky P 18 (FUP)        |
| Kissing Aphrodite - 19 (KIA) | Poseidon's Paradise - 20 (POP) | Blue Sky - 21 (BLS)      | Spring Green - 22 (SPG)   | Mellow Yellow - 23 (MEY)      | Golden Heart - 24 (GOH) |
| Gun Metal - 25 (GUM)         | Champagne Cream - 26 (CHC)     | Copper Mine - 27 (COM)   | Ancient Bronze - 28 (ABZ) | Jazz Gold - 29 (JAG)          |                         |

Digital: Not all screens are calibrated the same, and therefore, colors will appear differently between screens. Physical: When texture is involved, there will be variations in color, character and tone within a product series and between product families.

Gun Metal: No Gun Metal finish is alike. It combines a mixture of transparent and black color particles which ensures a highly individual effect and no luminaire being identical. Champagne Cream, Copper Mine, Ancient Bronze + Jazz Gold: These finishes have slight fading from specific powder coating production. Each luminaire will slightly vary.

Available for International specifications by adding 'INT' at the end of the existing Model #. For assistance on 'custom' specifications, contact zteam@zaneen.com.

DICE

PROJECT

TYPE

SPECIFIER

QUANTITY

DATE

### LEGEND

| ⊥_                    | floor-mounted  | ¥       | pivotable  | $\circledast$ | special LED (upon request) RGB, RGBW, tunable,<br>gold+, meat+, art+, fashion+                 |
|-----------------------|--|---------|--|---------------|--|
| フ                     | wall and ceiling: recessed and surface mounted               | 3       | rotating   | 0             | warm dim / natural dimming LED   |
| Î                     | ceiling-mounted and wall-mounted                             | Œ       | illuminate tilted  | Ø             | rechargeable battery powered   |
| $\rightarrow$         | wall-mounted   | T       | color of suspension cable                                    | 1111<br>1140  | fixture with natural vivid LED (upon request)  |
| Y                     | omni-directional light distribution                          | +       | length of suspension cable                                   | CRI           | color rendering index  |
| À                     | direct light distribution                                    | Δ       | reflector degree selection                                   | <b>°К</b>     | color temperature  |
|                       | direct/indirect light distribution                           | s s     | super spot   | LM            | lumen (luminous flux)  |
| $\mathbf{\mathbf{x}}$ | indirect light distribution                                  | *       | lens   | ₩.            | efficacy (lumens per watt)   |
|                       | asymmetric light distribution                                | Ð       | lens pack  | UGR           | Unified Glare Rating (UGR) range from 5-40   |
|                       | aura light distribution                                      | 0       | shine ring   | 318           | marine grade (AISI 316 stainless steel)  |
| R                     | round wall or ceiling cut-out                                | $\odot$ | integrated shine ring with diffuser                          | ٢             | walk on  |
| 5                     | square wall or ceiling cut-out                               | Ċ       | free individual colors 01-29                                 | ۲             | drive on   |
| ୶ୖୣୣୖ୶                | the supplied jig specifies the cutout dimensions             | Ċ       | individual colors: 00 (free of charge), 01-25 (extra charge) | DSC           | Dark Sky Compliance  |
| (++)<br>M++           | minimum distance (meters) lamp - object                      | ۲       | luminaire part to be colored (F1)                            | Ġ             | Americans with Disabilities Act (less than 4" off the wall located between 27"-84" from floor) |
| £                     | recessed depth   |         | luminaire part to be colored (F2)                            |               | lamp protected against explosion   |
| +→                    | ceiling thickness in mm                                      |         | luminaire part to be colored (F3)                            |               | blown glass using traditional methods by master glass blower                                   |
|                       | ceiling thickness selection                                  |         | luminaire part to be colored (F4)                            | ۥ             | acoustic material  |
|                       | dimmable DP (phase), DV (0-10V), DD (dali), DS<br>(step-dim) |         | luminaire part to be colored (F5)                            |               | protection class I, protection insulation  |
| <b>4</b>              | included or excluded LED driver/transformer/<br>control gear | •       | color of 3-circuit adaptor                                   |               | protection class II, protection insulation   |
| У                     | separately switchable  | $\odot$ | indirect diffuser  |               | ETL Certified to UL and CSA Standards  |
| シリ                    | sensor   | D       | direct diffuser  | c (UL) us     | UL Certified to UL and CSA Standards   |
|                       | remote control   | $\odot$ | ball-proof (upon request)                                    | SP:           | CSA Certified to UL and CSA Standards  |
| 2                     | available upon request                                       | 0       | accessory  | Z             | Certified for North American Standards   |

### **IP RATING**

| IP20 | protected against ingress of solid bodies greater than 12.5mm (finger)   |
|------|--|
| IP33 | protected against ingress of solid bodies greater than 2.5mm<br>protected against sprays of water up to 60 degrees from the vertical (rain)      |
| IP40 | protected against ingress of solid bodies greater than 1mm (wire)<br>no protection against the ingress of moisture                               |
| IP43 | protected against ingress of solid bodies greater than 1mm (wire)<br>protected against sprays of water up to 60 degrees from the vertical (rain) |
| IP44 | protected against ingress of solid bodies greater than 1mm (wire)<br>protected against water splashed from all directions                        |
| IP54 | protected against limited ingress of dust (wet rooms/covered outdoor areas)<br>protected against water splashed from all directions              |
| IP65 | protected against ingress of dust<br>protected against jets of water   |
| IP66 | protected against ingress of dust<br>protected against powerful jets of water or heavy seas  |
| IP67 | protected against ingress of dust<br>protected against immersion of water between 15cm - 1m for 30 minutes                                       |
| IP68 | protected against ingress of dust<br>protected against immersion of water under pressure for long periods  |

### **IK RATING**

| КО1  | protected against 0.14 joules impact (equivalent to 0.25kg mass dropped from 56mm above the surface)  |
|------|---|
| IK02 | protected against 0.2 joules impact (equivalent to 0.25kg mass dropped from 80mm above the surface)   |
| КОЗ  | protected against 0.35 joules impact (equivalent to 0.25kg mass dropped from 140mm above the surface) |
| IK04 | protected against 0.5 joules impact (equivalent to 0.25kg mass dropped from 200mm above the surface)  |
| КО5  | protected against 0.7 joules impact (equivalent to 0.25kg mass dropped from 280mm above the surface)  |
| КОб  | protected against 1 joules impact (equivalent to 0.25kg mass dropped from 400mm above the surface)    |
| IK07 | protected against 2 joules impact (equivalent to 0.5kg mass dropped from 400mm above the surface)     |
| КОВ  | protected against 5 joules impact (equivalent to 1.7kg mass dropped from 300mm above the surface)     |
| 1609 | protected against 10 joules impact (equivalent to 5.0kg mass dropped from 200mm above the surface)    |
| IK10 | protected against 20 joules impact (equivalent to 5.0kg mass dropped from 400mm above the surface)    |