ZANEEN®

DIXIT RA20 RECESSED

A56015-

base number

Color Temperature

1.To build a product code in our configurator select the specify button on the base model # product page

2. To build a manual product code on this datasheet choose from the options listed below in blue font and add the suffix to the base model #

GENERAL

Series: Dixit	
Subseries: Dixit RA20	
Brand: Ivela	
Division: Architectural	
Mounting Type: Recessed	
Mounting Location: Ceiling	
Subcategory: Downlight	

Mounting Location: Ceiling
Subcategory: Downlight
PHYSICAL
Shape: Round
Diameter (mm): 200
Diameter (in): 7 1/8
Height (mm): 95
Height (in): 3 ³ / ₄
Min. Recessing Depth (mm): 143
Min. Recessing Depth (in): 5 ½
Light Distribution: Direct
Weight (kg): 1.8
Weight (lbs): 3.97
Diffuser: Clear Polycarbonate
Fixture Finish: MWH
Fixture Material: Aluminum Die Cast
Cut-out Measurements: 185mm / 7 9/32"
ELECTRICAL

ELECTRICAL

Lamp Type: LED
Total Output Wattage (W): 51
Dimming: Tri-Mode (Non-Dimming and Phase Dimming (120Vac only) and 0-10V Dimming)
Driver Included: No
Driver Location: Recessed Housing
Driver Type: Constant Current - Universal
Driver Class: Class 2
Housing: See Components

LED

Number of LEDs: 1	
Color Temperature (°K): 2700 / 3000 / 4000	
Max. Delivered Lumen (lm): 5375 / 5485 / 5656	
CRI: >85 CRI	
Efficiency (%): 85.7	

Lamp Life (hrs): 50000 Upon Request: 3500K upon request


Input Voltage (V): 120 - 277 Constant Current (MA): 1400

OPTICAL

Optic°: 100

RATINGS AND CERTIFICATIONS

Certified By: CSA Certified to UL and CSA Standards IP rating: IP44 IK Rating: IK07





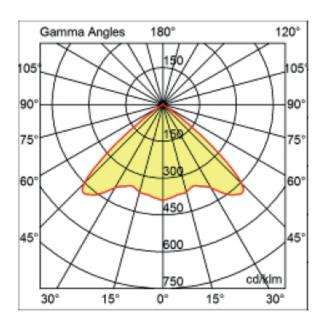


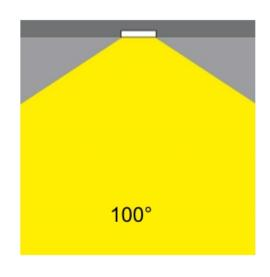


DIXIT RA20 RECESSED

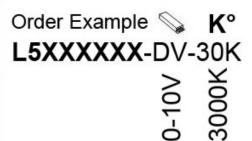
A56015-

PROJECT			
TYPE			
SPECIFIER			
QUANTITY			
DATE			





	1	OP .	DV	6		
Dimming	Ph	ase	0-10			
Color	27K	30K	35K	40K	K°	
Temperature	2700K	3000K	3500K	4000K		





ZANEEN®

DIXIT RA17 RECESSED

A56019-30K

base number

1.To build a product code in our configurator select the specify button on the base model # product page

2. To build a manual product code on this datasheet choose from the $\,$ options listed below in blue font and add the suffix to the base model #

GENERAL
Series: Dixit
Subseries: Dixit RA17
Brand: Ivela
Division: Architectural
Mounting Type: Recessed
Mounting Location: Ceiling
Subcategory: Downlight

PHYSICAL

Shape: Round
Diameter (mm): 168
Diameter (in): 6 5/8
Height (mm): 180
Height (in): 7 ½
Min. Recessing Depth (mm): 180
Min. Recessing Depth (in): 7 1/16
Light Distribution: Adjustable / Direct
Weight (kg): 2
Weight (lbs): 4.40
Diffuser: Clear Polycarbonate
Fixture Finish: MWH
Fixture Material: Aluminum Die Cast

ELECTRICAL

Lamp Type: LED
Total Output Wattage (W): 33
Dimming: Tri-Mode (Non-Dimming and Phase Dimming (120Vac only) and 0-10V Dimming)
Driver Included: No
Driver Location: Recessed Housing
Driver Type: Constant Current - Universal
Driver Class: Class 2
Housing: See Components
Input Voltage (V): 120 - 277
Constant Current (MA): 900

constant current (mr), 500
LED
Number of LEDs: 1
Color Temperature (°K): 3000
Max. Delivered Lumen (lm): 3770
CRI: >85 CRI
Lamp Life (hrs): 50000
OPTICAL

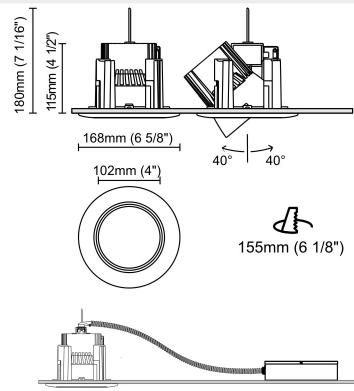
Upon Request: Optic 17° or 55° (mirror-metallized) / 70° (white)

RATINGS AND CERTIFICATIONS

Certified By: Certified for North American Standards						
IP rating: IP20						
IK Rating: IK07						









ZANEEN.

DIXIT RA16 RECESSED

A56102-

base number

Temperature

 $1. To \ build\ a\ product\ code\ in\ our\ configurator\ select\ the\ specify\ button\ on\ the\ base\ model\ \#\ product\ page$

2. To build a manual product code on this datasheet choose from the options listed below in blue font and add the suffix to the base model #

GENERAL

Series: Dixit
Subseries: Dixit RA16
Brand: Ivela
Division: Architectural
Mounting Type: Recessed
Mounting Location: Ceiling
Subcategory: Downlight

Mounting Location: Ceiling Subcategory: Downlight **PHYSICAL** Shape: Round Diameter (mm): 160 Diameter (in): 6 1/16 Height (mm): 42 Height (in): 1 1/8 Min. Recessing Depth (mm): 82 Min. Recessing Depth (in): 3 1/4 Light Distribution: Direct Weight (kg): 0.7 Weight (lbs): 15.43 Diffuser: Polycarbonate - Opal Fixture Finish: MWH Fixture Material: Aluminum Die Cast Cut-out Measurements: 155mm / 6 1/8"

ELECTRICAL

Lamp Type: LED Total Output Wattage (W): 18

Dimming: Tri-Mode (Non-Dimming and Phase Dimming (120Vac only)

and 0-10V Dimming)

Driver Included: No

Driver Location: Recessed Housing

Driver Type: Constant Current - Universal

Driver Class: Class 2

Input Voltage (V): 120 - 277

Constant Current (MA): 500

LED

Number of LEDs: 1

Color Temperature (°K): 2700 / 3000 / 3500 / 4000

Max. Delivered Lumen (lm): 1745 / 1781

CRI: >85 CRI

Efficiency (%): 72.7

Lamp Life (hrs): 50000

OPTICAL

Optic°: 110

Beam Angle: Symmetric

Adjustability: Fixed

RATINGS AND CERTIFICATIONS

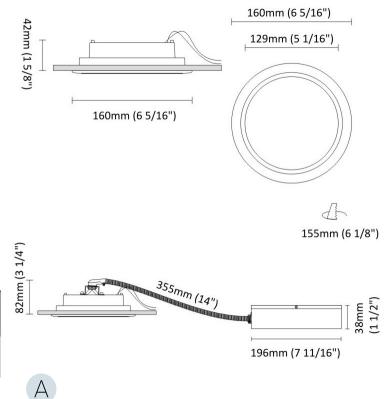
Certified By: Certified for North American Standards

IP rating: IP44

IK Rating: IK07

PROJECT
TYPE
SPECIFIER
QUANTITY
DATE




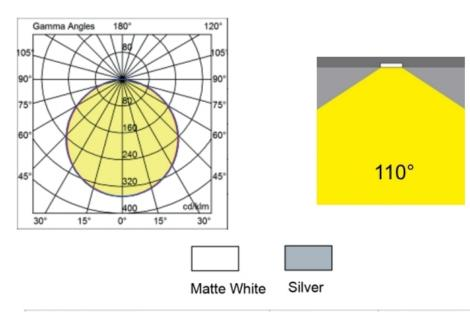


ZANEEN®

DIXIT RA16 RECESSED

A56102-





RA 16 LED 18W 2400 lm					R:100%				I.Max:350 Cd/Klm		
H[m]	D(m)	Max lux	Med lux	Alpha=112°		H[m]	D[m]	Max lux	Med lux	Beta=113°	
1.00	2.99	604	145			1.00	3.07	604	145		
2.00	5.98	151	36			2.00	6.13	151	36		
3.00	8.96	67	16			3.00	9.20	67	16		
4.00	11.95	38	9			4.00	12.26	38	9		
5.00	14.94	24	6			5.00	15.33	24	6		

	DP		DV	6	\
Dimming	Phase		0-10	V	
Color	27K	30K	35K	40K	K°
Temperature	2700K	3000K	3500K	4000K	

Order Example \(\sqrt{K}\) K°
L5XXXXXX-DV-30K



ZANEEN

DIXIT RA23 RECESSED

A56112-

base number

Temperature

1.To build a product code in our configurator select the specify button on the base model # product page

2. To build a manual product code on this datasheet choose from the options listed below in blue font and add the suffix to the base model #

GENERAL

Series: Dixit Subseries: Dixit RA23 Brand: Ivela Division: Architectural Mounting Type: Recessed Mounting Location: Ceiling

Subcategory: Downlight **PHYSICAL** Shape: Round Diameter (mm): 235 Diameter (in): 9 1/4 Height (mm): 155 Height (in): 6 1/8 Min. Recessing Depth (mm): 155 Min. Recessing Depth (in): 6 1/8 Light Distribution: Direct Weight (kg): 3.6 Weight (lbs): 7.93 Diffuser: Tempered Safety glass 4mm / 5/32" Fixture Finish: MWH Fixture Material: Aluminum Die Cast Cut-out Measurements: 220mm / 8 5/8"

ELECTRICAL

Lamp Type: LED Total Output Wattage (W): 51 Dimming: Tri-Mode (Non-Dimming and Phase Dimming (120Vac only)

and 0-10V Dimming)

Driver Included: No

Driver Location: Recessed Housing

Driver Type: Constant Current - Universal

Driver Class: Class 2

Housing: See Components Input Voltage (V): 120 - 277

Constant Current (MA): 1400

Number of LEDs: 1

Color Temperature (°K): 2700 / 3000 / 4000

Max. Delivered Lumen (lm): 5711 / 5827 / 5878 / 5998

CRI: >80 CRI

Efficiency (%): 85.7 Lamp Life (hrs): 50000

Upon Request: 3500K upon request

OPTICAL

Optic°: 100

Beam Angle: Symmetric

Adjustability: Fixed

RATINGS AND CERTIFICATIONS

Certified By: CSA Certified to UL and CSA Standards

IP rating: IP44

IK Rating: IK07

PROJECT TYPE SPECIFIER QUANTITY DATE







DIXIT

Fixture Finish

Matte White - MWH

Digital: Not all screens are calibrated the same, and therefore, colors will appear differently between screens. **Physical:** When texture is involved, there will be variations in color, character and tone within a product series and between product families.





DIXIT

DJECT	
PE	
ECIFIER	
ANTITY	
TE	
YF iPI	PROJECT YPE PECIFIER QUANTITY DATE

LEGEND

	floor-mounted	¥	pivotable	*	special LED (upon request) RGB, RGBW, tunable, gold+, meat+, art+, fashion+
=	wall and ceiling: recessed and surface mounted	-			
	wall and ceiling: recessed and surface mounted	S	rotating	9	warm dim / natural dimming LED
1	ceiling-mounted and wall-mounted	Œ	illuminate tilted	0	rechargeable battery powered
\rightarrow	wall-mounted	I	color of suspension cable	THESE	fixture with natural vivid LED (upon request)
Y	omni-directional light distribution	↓	length of suspension cable	CRI	color rendering index
$\dot{\mathbf{A}}$	direct light distribution		reflector degree selection	(K)	color temperature
X	direct/indirect light distribution	s s	super spot	LM	lumen (luminous flux)
Y	indirect light distribution	*	lens	₩	efficacy (lumens per watt)
	asymmetric light distribution	8	lens pack	UGR	Unified Glare Rating (UGR) range from 5-40
X	aura light distribution	0	shine ring	*	marine grade (AISI 316 stainless steel)
R	round wall or ceiling cut-out	0	integrated shine ring with diffuser	30	walk on
\Box	square wall or ceiling cut-out		free individual colors 01-29	②	drive on
4	the supplied jig specifies the cutout dimensions	C	individual colors: 00 (free of charge), 01-25 (extra charge)	- DSC	Dark Sky Compliance
d *.*	minimum distance (meters) lamp - object	♦	luminaire part to be colored (F1)	Ġ	Americans with Disabilities Act (less than 4" off the wall located between 27"-84" from floor)
$\hat{\pm}$	recessed depth	lack	luminaire part to be colored (F2)		lamp protected against explosion
<u></u>	ceiling thickness in mm		luminaire part to be colored (F3)	Å	blown glass using traditional methods by master glass blower
1	ceiling thickness selection		luminaire part to be colored (F4)	10	acoustic material
	dimmable DP (phase), DV (0-10V), DD (dali), DS (step-dim)	•	luminaire part to be colored (F5)		protection class I, protection insulation
	included or excluded LED driver/transformer/ control gear	•	color of 3-circuit adaptor		protection class II, protection insulation
8	separately switchable	\odot	indirect diffuser		ETL Certified to UL and CSA Standards
•	sensor	0	direct diffuser	շ (Մ) սո	UL Certified to UL and CSA Standards
	remote control	1	ball-proof (upon request)	(1)	CSA Certified to UL and CSA Standards
9	available upon request	9	accessory	(Z)	Certified for North American Standards

IP RATING

IP20	protected against ingress of solid bodies greater than 12.5mm (finger)
IP33	protected against ingress of solid bodies greater than 2.5mm protected against sprays of water up to 60 degrees from the vertical (rain)
IP40	protected against ingress of solid bodies greater than 1mm (wire) no protection against the ingress of moisture
IP43	protected against ingress of solid bodies greater than 1mm (wire) protected against sprays of water up to 60 degrees from the vertical (rain)
IP44	protected against ingress of solid bodies greater than 1mm (wire) protected against water splashed from all directions
IP54	protected against limited ingress of dust (wet rooms/covered outdoor areas) protected against water splashed from all directions
IP65	protected against ingress of dust protected against jets of water
IP66	protected against ingress of dust protected against powerful jets of water or heavy seas
IP67	protected against ingress of dust protected against immersion of water between 15cm - 1m for 30 minutes
IP68	protected against ingress of dust protected against immersion of water under pressure for long periods

IK RATING

above the surface)

IK02	protected against 0.2 joules impact (equivalent to 0.25kg mass dropped from 80mm above the surface)
ІКОЗ	protected against 0.35 joules impact (equivalent to 0.25kg mass dropped from 140mm above the surface)
IK04	protected against 0.5 joules impact (equivalent to 0.25kg mass dropped from 200mm above the surface)
IK05	protected against 0.7 joules impact (equivalent to 0.25kg mass dropped from 280mm above the surface)
IK06	protected against 1 joules impact (equivalent to 0.25kg mass dropped from 400mm above the surface)
IK07	protected against 2 joules impact (equivalent to 0.5kg mass dropped from 400mm above the surface) $$
IKOB	protected against 5 joules impact (equivalent to 1.7kg mass dropped from 300mm above the surface)
IK09	protected against 10 joules impact (equivalent to 5.0kg mass dropped from 200mm above the surface)

protected against 20 joules impact (equivalent to 5.0kg mass dropped from 400mm above the surface)

protected against 0.14 joules impact (equivalent to 0.25kg mass dropped from 56mm