

D81631R9-

base number

Options

1.To build a product code in our configurator select the specify button on the base model # product page

2. To build a manual product code on this datasheet choose from the options listed below in blue font and add the suffix to the base model #

GENERAL

Series: Ginevra Brand: Panzeri Division: Design Mounting Type: Suspension

Mounting Location: Ceiling Subcategory: Up/Down Light **PHYSICAL** Shape: Round Diameter (mm): 530 Diameter (in): 20 1/8 Height (mm): 110 Height (in): $4\frac{1}{3}$ Max. Overall Height (mm): 2110 Max. Overall Height (in): 83 1/16 Light Distribution: Direct / Indirect Weight (kg): 6.15 Weight (lbs): 13.55 Diffuser: Polycarbonate - micro-prism Fixture Finish: MBG / WHG Fixture Material: Aluminum Cable Details: 2200mm Transparent PVC power cable Upon Request: Rigid Stem (Direct Light Only)

ELECTRICAL


Lamp Type: LED Input Wattage (W): 28.6 + 8.4 Total Output Wattage (W): 24.25 + 8.3 Dimming: Tri-Mode (Non-Dimming and Phase Dimming (120Vac only) and 0-10V Dimming) Driver Included: Yes Driver Location: Integrated Driver Type: Constant Current - Universal Driver Class: Class 2 Input Voltage (V): 120 - 277 Constant Current (MA): 700 / 250

Color Temperature (°K): 3000 Max. Delivered Lumen (lm): 2916 CRI: >90 CRI Efficiency (%): 63.996 Lamp Life (hrs): 60000

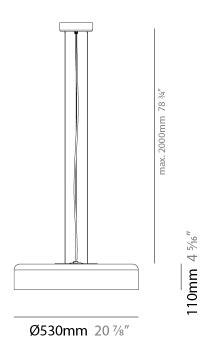
OPTICAL

RATINGS AND CERTIFICATIONS

Certified By: Certified for North American Standards IP rating: IP20







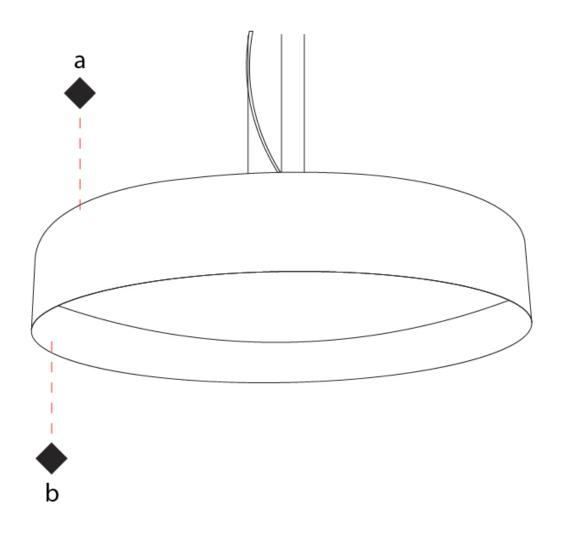


Page 1/14



D81631R9-

PROJECT		
TYPE		
SPECIFIER		
QUANTITY		
DATE		







D81632R9-

base number

Options

1.To build a product code in our configurator select the specify button on the base model # product page

2. To build a manual product code on this datasheet choose from the options listed below in blue font and add the suffix to the base model #

GENERAL

Series: Ginevra Brand: Panzeri Division: Design Mounting Type: Suspension Mounting Location: Ceiling

Subcategory: Up/Down Light **PHYSICAL** Shape: Round Diameter (mm): 800 Diameter (in): 31 1/2 Height (mm): 140 Height (in): $5\frac{1}{2}$ Max. Overall Height (mm): 2140 Max. Overall Height (in): 84 1/4 Light Distribution: Direct / Indirect Weight (kg): 11.57 Weight (lbs): 25.5 Diffuser: Polycarbonate - micro-prism Fixture Finish: MBG / WHG Fixture Material: Aluminum Cable Details: 2200mm Transparent PVC power cable Upon Request: Rigid Stem (Direct Light Only)


ELECTRICAL

Lamp Type: LED Input Wattage (W): 93.25 Total Output Wattage (W): 68.8 / 8.3 Dimming: Tri-Mode (Non-Dimming and Phase Dimming (120Vac only) and 0-10V Dimming) Driver Included: Yes Driver Location: Integrated Driver Type: Constant Current - Universal Driver Class: Class 2 Input Voltage (V): 120 - 277 Constant Current (MA): 700 / 250

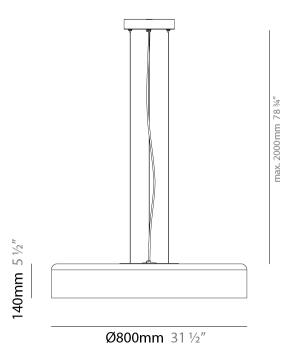
Color Temperature (°K): 3000 Max. Delivered Lumen (lm): 7782 CRI: >90 CRI Efficiency (%): 63.996 Lamp Life (hrs): 60000

OPTICAL

RATINGS AND CERTIFICATIONS





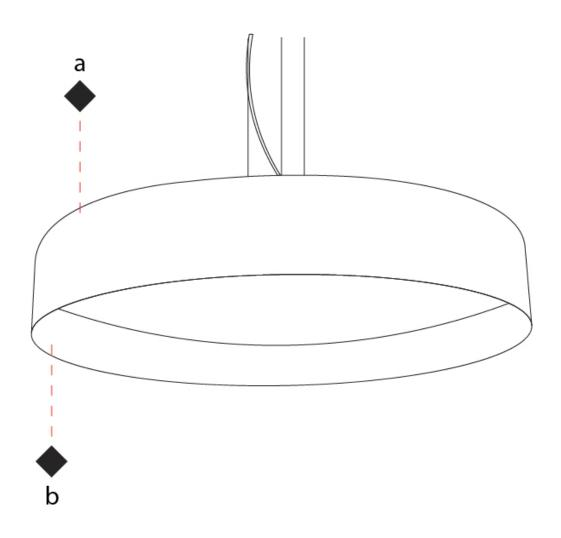






D81632R9-

PROJECT			
TYPE			
SPECIFIER			
QUANTITY			
DATE			







D82325-

base number

Options

1.To build a product code in our configurator select the specify button on the base model # product page

2. To build a manual product code on this datasheet choose from the options listed below in blue font and add the suffix to the base model #

GENERAL

Series: Ginevra Brand: Panzeri Division: Design Mounting Type: Surface Mounting Location: Ceiling Subcategory: Ambient

PHYSICAL

Shape: Round Diameter (mm): 530 Diameter (in): 20 $\frac{7}{8}$ Depth (mm): 110 Depth (in): 4 1/16 Light Distribution: Direct Weight (kg): 5.53 Weight (lbs): 12.19 Diffuser: Polycarbonate - micro-prism Fixture Finish: MBG / WHG Fixture Material: Aluminum


ELECTRICAL

Lamp Type: LED Input Wattage (W): 28.6 Total Output Wattage (W): 23.5 Dimming: Tri-Mode (Non-Dimming and Phase Dimming (120Vac only) and 0-10V Dimming) Driver Included: Yes Driver Location: Integrated Driver Type: Constant Current - Universal Driver Class: Class 2 Input Voltage (V): 120 - 277 Constant Current (MA): 700

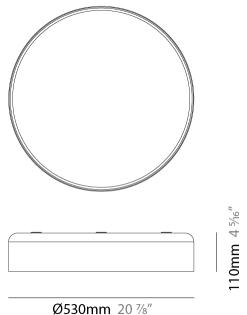
Color Temperature (°K): 3000 Max. Delivered Lumen (lm): 1794-2046 Nominal Lumen (lm): 2963-3380 CRI: >90 CRI Efficiency (%): 63.996 Lamp Life (hrs): 80000

OPTICAL

RATINGS AND CERTIFICATIONS





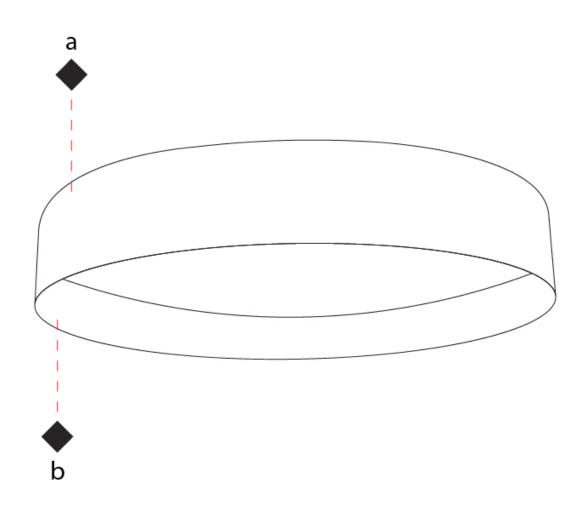






D82325-

PROJECT
TYPE
SPECIFIER
QUANTITY
DATE







D82326-

base number

Options

1.To build a product code in our configurator select the specify button on the base model # product page

2. To build a manual product code on this datasheet choose from the options listed below in blue font and add the suffix to the base model #

GENERAL

Series: Ginevra Brand: Panzeri Division: Design Mounting Type: Surface Mounting Location: Ceiling Subcategory: Ambient

PHYSICAL Shape: Round Diameter (mm): 800 Diameter (in): 31 1/2 Depth (mm): 140 Depth (in): $5\frac{1}{2}$ Light Distribution: Direct Weight (kg): 10.95 Weight (lbs): 24.14 Diffuser: Polycarbonate - micro-prism Fixture Finish: MBG / WHG Fixture Material: Aluminum

ELECTRICAL

Lamp Type: LED Input Wattage (W): 83.6 Total Output Wattage (W): 68.5 Dimming: Tri-Mode (Non-Dimming and Phase Dimming (120Vac only) and 0-10V Dimming) Driver Included: Yes Driver Location: Integrated Driver Type: Constant Current - Universal Driver Class: Class 2 Input Voltage (V): 120 - 277 Constant Current (MA): 700


Color Temperature (°K): 3000 Max. Delivered Lumen (lm): 6743 Nominal Lumen (lm): 8857 CRI: >90 CRI Efficiency (%): 76.132 Efficacy (lm/w): 94.97 Lamp Life (hrs): 80000

OPTICAL

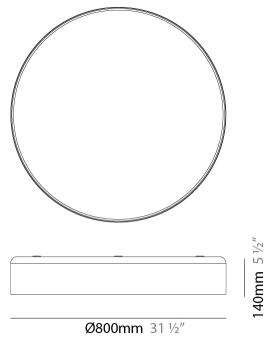
RATINGS AND CERTIFICATIONS

Certified By: Certified for North American Standards

IP rating: IP20





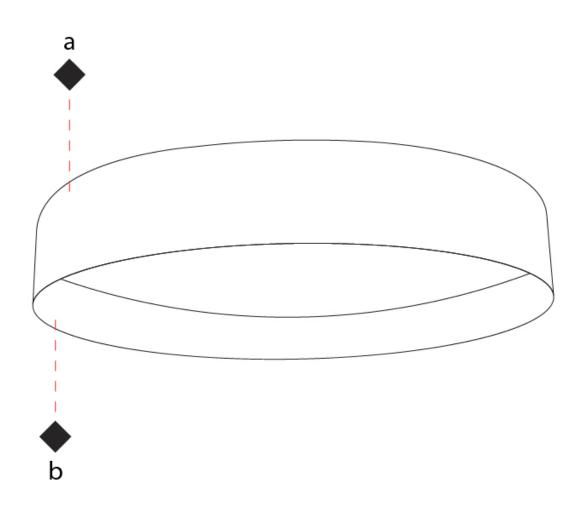






D82326-

PROJECT
TYPE
SPECIFIER
QUANTITY
DATE





ZANEEN®

GINEVRA SURFACE

D82348-

base number

Options

1. To build a product code in our configurator select the specify button on the base model # product page

2. To build a manual product code on this datasheet choose from the options listed below in blue font and add the suffix to the base model #

GENERAL

Series: Ginevra
Brand: Panzeri
Division: Design
Mounting Type: Surface
Mounting Location: Ceiling
Subcategory: Ambient

PHYSICAL
Shape: Round
Diameter (mm): 530
Diameter (in): $20 \frac{7}{8}$ Depth (mm): 110Depth (in): $4 \frac{5}{16}$ Light Distribution: Direct
Weight (kg): 5.53Weight (lbs): 12.19Diffuser: Polycarbonate - micro-prism
Fixture Finish: MBG / WHG
Fixture Material: Aluminum

ELECTRICAL

Input Wattage (W): 47
Total Output Wattage (W): 30
Dimming: 0-10V Dimming
Driver Included: Yes
Driver Location: Remote
Driver Type: Constant Current - Universal
Driver Class: Class 2
Input Voltage (V): 120 - 277
Constant Current (MA): 700

LED

Color Temperature (°K): 2700-6500 Tunable White

Max. Delivered Lumen (lm): 1794-2046

Nominal Lumen (lm): 2963-3380

CRI: >90 CRI

Efficiency (%): 60.547

Efficacy (lm/w): 59.8

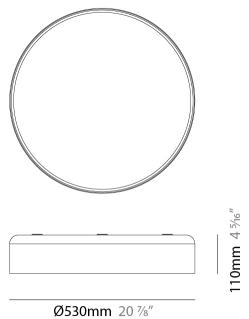
Lamp Life (hrs): 80000

OPTICAL

RATINGS AND CERTIFICATIONS





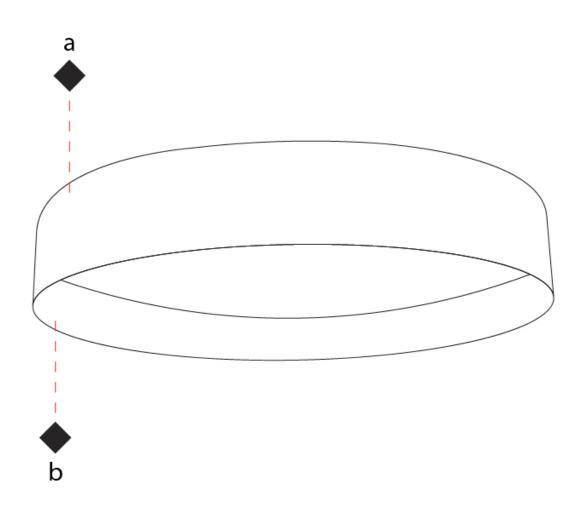






D82348-

PROJECT
ТУРЕ
SPECIFIER
QUANTITY
DATE







D82349-

base number

Finish Options

1.To build a product code in our configurator select the specify button on the base model # product page

2. To build a manual product code on this datasheet choose from the options listed below in blue font and add the suffix to the base model #

GENERAL

Series: Ginevra
Brand: Panzeri
Division: Design
Mounting Type: Surface
Mounting Location: Ceiling
Subcategory: Ambient

Subcategory: Ambient

PHYSICAL

Shape: Round

Diameter (mm): 800

Diameter (in): 31 ½

Depth (mm): 140

Depth (in): 5 ½

Light Distribution: Direct

Weight (kg): 10.95

Weight (lbs): 24.14

Diffuser: Polycarbonate - micro-prism

Fixture Finish: MBG / WHG

Fixture Material: Aluminum

ELECTRICAL

Lamp Type: LED
Input Wattage (W): 80
Total Output Wattage (W): 69
Dimming: 0-10V Dimming
Driver Included: Yes
Driver Location: Remote
Driver Type: Constant Current - Universal
Driver Class: Class 2
Housing: ENCP6
Input Voltage (V): 120 - 277
Constant Current (MA): 700

LED

Color Temperature (°K): 2700-6500 Tunable White

Max. Delivered Lumen (lm): 6518-7190

Nominal Lumen (lm): 7190-9444

CRI: >90 CRI

Efficiency (%): 90.654

Efficacy (lm/w): 94.46

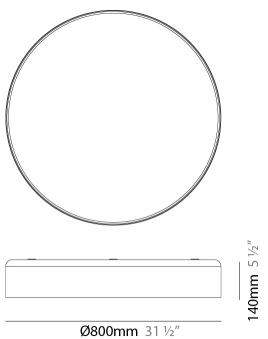
Lamp Life (hrs): 80000

OPTICAL

RATINGS AND CERTIFICATIONS












D82349-

PROJECT	
TYPE	-
SPECIFIER	_
QUANTITY	-
DATE	-





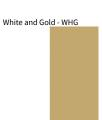


GINEVRA

PROJECT	
ТҮРЕ	
SPECIFIER	
QUANTITY	
DATE	

Fixture Finish





Digital: Not all screens are calibrated the same, and therefore, colors will appear differently between screens. **Physical:** When texture is involved, there will be variations in color, character and tone within a product series and between product families.





GINEVRA

PROJECT		
TYPE		
SPECIFIER		
QUANTITY		
DATE		

LEGEND

<u></u>	floor-mounted	¥	pivotable	⊛	special LED (upon request) RGB, RGBW, tunable, gold+, meat+, art+, fashion+
7	wall and ceiling: recessed and surface mounted	S	rotating	0	warm dim / natural dimming LED
\uparrow	ceiling-mounted and wall-mounted	Œ	illuminate tilted	0	rechargeable battery powered
\rightarrow	wall-mounted	I	color of suspension cable	THESE	fixture with natural vivid LED (upon request)
Y	omni-directional light distribution		length of suspension cable	CRI	color rendering index
À	direct light distribution	Δ	reflector degree selection	(K)	color temperature
X	direct/indirect light distribution	s s	super spot	ĹM	lumen (luminous flux)
Y	indirect light distribution	*	lens	₩	efficacy (lumens per watt)
	asymmetric light distribution	8	lens pack	UGR	Unified Glare Rating (UGR) range from 5-40
Ā	aura light distribution	0	shine ring	*	marine grade (AISI 316 stainless steel)
R	round wall or ceiling cut-out	0	integrated shine ring with diffuser	3	walk on
Z)	square wall or ceiling cut-out		free individual colors 01-29	②	drive on
4	the supplied jig specifies the cutout dimensions	<u>-</u>	individual colors: 00 (free of charge), 01-25 (extra charge)	DSC	Dark Sky Compliance
□ *,*	minimum distance (meters) lamp - object	♦	luminaire part to be colored (F1)	Ġ	Americans with Disabilities Act (less than 4" off the wall located between 27"-84" from floor)
$\hat{\pm}$	recessed depth	lack	luminaire part to be colored (F2)		lamp protected against explosion
<u></u>	ceiling thickness in mm		luminaire part to be colored (F3)		blown glass using traditional methods by master glass blower
1	ceiling thickness selection		luminaire part to be colored (F4)	♦ ®	acoustic material
	dimmable DP (phase), DV (0-10V), DD (dali), DS (step-dim)	•	luminaire part to be colored (F5)		protection class I, protection insulation
<u>جه</u>	included or excluded LED driver/transformer/ control gear	•	color of 3-circuit adaptor		protection class II, protection insulation
8	separately switchable	\odot	indirect diffuser	. (1)	ETL Certified to UL and CSA Standards
9	sensor	0	direct diffuser	։ (Մ) ու	UL Certified to UL and CSA Standards
	remote control	\odot	ball-proof (upon request)	(1)	CSA Certified to UL and CSA Standards
J	available upon request	0	accessory	Z)	Certified for North American Standards

IP RATING

IP20	protected against ingress of solid bodies greater than 12.5mm (finger)
IP33	protected against ingress of solid bodies greater than 2.5mm protected against sprays of water up to 60 degrees from the vertical (rain)
IP40	protected against ingress of solid bodies greater than 1mm (wire) no protection against the ingress of moisture
IP43	protected against ingress of solid bodies greater than 1mm (wire) protected against sprays of water up to 60 degrees from the vertical (rain)
IP44	protected against ingress of solid bodies greater than 1mm (wire) protected against water splashed from all directions
IP54	protected against limited ingress of dust (wet rooms/covered outdoor areas) protected against water splashed from all directions
IP65	protected against ingress of dust protected against jets of water
IP66	protected against ingress of dust protected against powerful jets of water or heavy seas
IP67	protected against ingress of dust protected against immersion of water between 15cm - 1m for 30 minutes
IP68	protected against ingress of dust protected against immersion of water under pressure for long periods

IK RATING

above the surface)

IK02	protected against 0.2 joules impact (equivalent to 0.25kg mass dropped from 80mm above the surface)
ІКОЗ	protected against 0.35 joules impact (equivalent to 0.25kg mass dropped from 140mm above the surface)
IK04	protected against 0.5 joules impact (equivalent to 0.25kg mass dropped from 200mm above the surface)
IK05	protected against 0.7 joules impact (equivalent to 0.25kg mass dropped from 280mm above the surface)
1K06	protected against 1 joules impact (equivalent to 0.25kg mass dropped from 400mm above the surface)
IK07	protected against 2 joules impact (equivalent to 0.5kg mass dropped from 400mm above the surface) $$
IKOB	protected against 5 joules impact (equivalent to 1.7kg mass dropped from 300mm above the surface)
IK09	protected against 10 joules impact (equivalent to 5.0kg mass dropped from 200mm above the surface)

protected against 20 joules impact (equivalent to 5.0kg mass dropped from 400mm above the surface)

protected against 0.14 joules impact (equivalent to 0.25kg mass dropped from 56mm