# **ZANEEN**®

# **GIUUP 1 SURFACE**

### D43028-

base number

Finish Options

 $1. To \ build\ a\ product\ code\ in\ our\ configurator\ select\ the\ specify\ button\ on\ the\ base\ model\ \#\ product\ page$ 

2. To build a manual product code on this datasheet choose from the options listed below in blue font and add the suffix to the base model #

#### GENERAL

Series: GiuUp	
Subseries: GiuUp 1	
Brand: Icone	
Division: Design	
Mounting Type: Surface	
Mounting Location: Wall	
Subcategory: Ambient	

PHYSICAL	
Shape: Rectangle	
Length (mm): 302	
Length (in): 11 $\frac{7}{8}$	
Width (mm): 150	
Width (in): 5 1/8	
Light Distribution: Direct / Indirect	
Fixture Finish: WHI / BLK / DGY	
Fixture Material: Aluminum	
Cable Details: 800mm / 31 1/2"	

#### **ELECTRICAL**

ELECTRICAL	
Lamp Type: LED	
Total Output Wattage (W): 20	
Dimming: Electronic Low Voltage Dimming	
Input Voltage (V): 120Vac Direct Line	


### LED

Number of LEDs: 1	
Color Temperature (°K): 3000	
Nominal Lumen (lm): 1900	
CRI: >90 CRI	
Lamp Life (hrs): 50000	

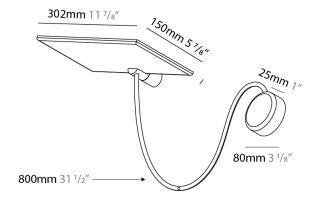
#### OPTICAL

## RATINGS AND CERTIFICATIONS

Certified By: Certified for North American Standards		
IP rating: IP20		









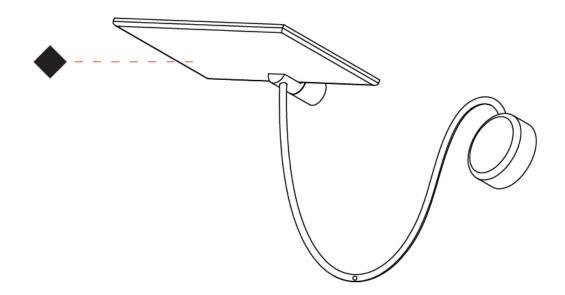




# **GIUUP 1 SURFACE**

D43028-

PROJECT	
ТҮРЕ	
SPECIFIER	
QUANTITY	
DATE	







# **GIUUP SINGLE SURFACE**

#### D43029-

base number

Options

1.To build a product code in our configurator select the specify button on the base model # product page

2. To build a manual product code on this datasheet choose from the options listed below in blue font and add the suffix to the base model #

#### GENERAL

Series: GiuUp	
Subseries: GiuUp Single	
Brand: Icone	
Division: Design	
Mounting Type: Surface	
Mounting Location: Wall	
Subcategory: Ambient	

PHYSICAL	
Shape: Rectangle	
Length (mm): 302	
Length (in): 11 1/8	
Width (mm): 150	
Width (in): 5 1/8	
Light Distribution: Direct / Indirect	
Fixture Finish: WHI / BLK / DGY	
Fixture Material: Aluminum	

#### **ELECTRICAL** Lamp Type: LED

Dimming: Electronic Low Voltage Dimming		
Input Voltage (V): 120Vac Direct Line		
LED		
Number of LEDs: 1		
Color Temperature (°K): 3000		
Nominal Lumen (lm): 3800		
CRI: >90 CRI		

#### RATINGS AND CERTIFICATIONS

Lamp Life (hrs): 50000

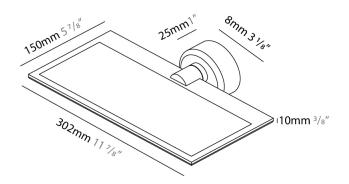
Total Output Wattage (W): 40

Certified By: Certified for North American Standards

IP rating: IP20









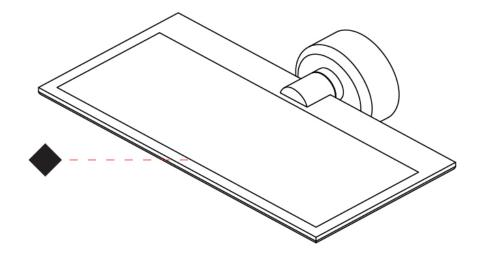




# **GIUUP SINGLE SURFACE**

D43029-

PROJECT		
TYPE		
SPECIFIER		
QUANTITY		
DATE		





# **ZANEEN**®

# **GIUUP SURFACE**

#### D43032-

base number

Options

1.To build a product code in our configurator select the specify button on the base model # product page

2. To build a manual product code on this datasheet choose from the options listed below in blue font and add the suffix to the base model #

#### GENERAL

	<del></del>
	Series: GiuUp
	Brand: Icone
	Division: Design
	Mounting Type: Surface
	Mounting Location: Wall
	Subcategory: Ambient

#### PHYSICAL

Shape: Rectangle

Length (mm): 302	
Length (in): 11 $\frac{7}{8}$	
Width (mm): 150	
Width (in): 5 1/8	
Light Distribution: Direct / Indirect	
Fixture Finish: WHI / BLK / DGY	
Fixture Material: Aluminum	
Cable Details: 800mm / 31 1/2"	

#### **ELECTRICAL** Lamp Type: LED

Total Output Wattage (W): 40
Dimming: Electronic Low Voltage Dimming
Input Voltage (V): 120Vac Direct Line
LED
Number of LEDs: 1
Color Temperature (°K): 3000
Nominal Lumen (lm): 3800


CRI: >90 CRI Lamp Life (hrs): 50000

# OPTICAL

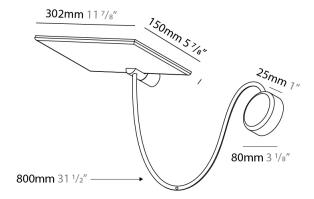
#### RATINGS AND CERTIFICATIONS

Certified By: Certified for North American Standards

IP rating: IP20









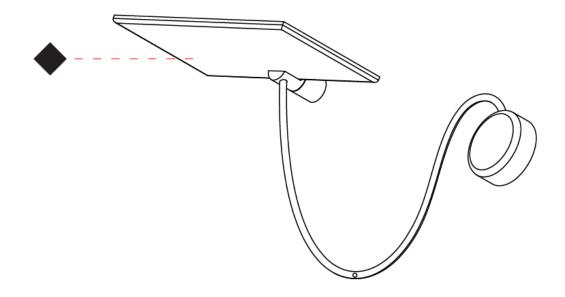




# **GIUUP SURFACE**

D43032-

PROJECT	
ТҮРЕ	
SPECIFIER	
QUANTITY	
DATE	





# **ZANEEN**®

# **GIUUP SURFACE**

### D43033-

base number

Options

 $1. To \ build\ a\ product\ code\ in\ our\ configurator\ select\ the\ specify\ button\ on\ the\ base\ model\ \#\ product\ page$ 

2. To build a manual product code on this datasheet choose from the options listed below in blue font and add the suffix to the base model #

#### GENERAL

Series: GiuUp	
Brand: Icone	
Division: Design	
Mounting Type: Surface	
Mounting Location: Wall	
Subcategory: Ambient	

Subcategory. Ambient
PHYSICAL
Shape: Rectangle
Length (mm): 302
Length (in): 11 1/8
Width (mm): 150
Width (in): 5 1/8
Light Distribution: Direct / Indirect
Fixture Finish: WHI / BLK / DGY
Fixture Material: Aluminum

#### **ELECTRICAL**

Lamp Type: LED
Total Output Wattage (W): 20
Dimming: Electronic Low Voltage Dimming
Input Voltage (V): 120Vac Direct Line

#### LED

Number of LEDs: 1
Color Temperature (°K): 3000
Nominal Lumen (lm): 1900
CRI: >90 CRI
Lamp Life (hrs): 50000

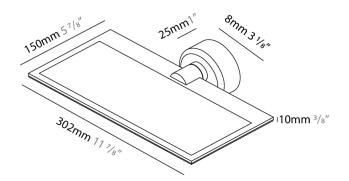
# OPTICAL

### RATINGS AND CERTIFICATIONS

Certified By: Certified for North American Standards
IP rating: IP20

PROJECT
TYPE
SPECIFIER
QUANTITY
DATE







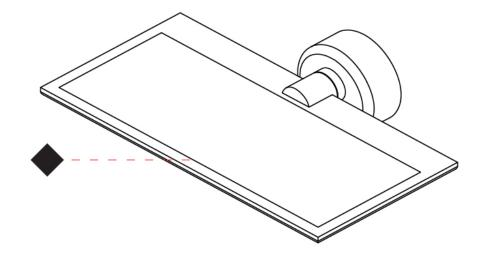




**GIUUP SURFACE** 

D43033-

PROJECT	
ТҮРЕ	_
SPECIFIER	_
QUANTITY	_
DATE	_







# **GIUUP**

-	PROJECT
-	ТҮРЕ
,	SPECIFIER
-	QUANTITY
ı	DATE

#### **Fixture Finish**

White - WHI





**Digital:** Not all screens are calibrated the same, and therefore, colors will appear differently between screens. **Physical:** When texture is involved, there will be variations in color, character and tone within a product series and between product families.





# **GIUUP**

PROJECT			
TYPE			
SPECIFIER			
QUANTITY			
DATE			

# **LEGEND**

					special LED (upon request) PGB_PGBW_tunable
<u></u>	floor-mounted	¥	pivotable	⊛	special LED (upon request) RGB, RGBW, tunable, gold+, meat+, art+, fashion+
7	wall and ceiling: recessed and surface mounted	C	rotating	0	warm dim / natural dimming LED
$\overline{\uparrow}$	ceiling-mounted and wall-mounted	Œ	illuminate tilted	0	rechargeable battery powered
$\rightarrow$	wall-mounted	I	color of suspension cable		fixture with natural vivid LED (upon request)
Y	omni-directional light distribution	1	length of suspension cable	CRI	color rendering index
$\dot{\Delta}$	direct light distribution		reflector degree selection	(K)	color temperature
X	direct/indirect light distribution	s s	super spot	LM	lumen (luminous flux)
Y	indirect light distribution	*	lens	₩	efficacy (lumens per watt)
	asymmetric light distribution	8	lens pack	UGR	Unified Glare Rating (UGR) range from 5-40
	aura light distribution	0	shine ring	*	marine grade (AISI 316 stainless steel)
R	round wall or ceiling cut-out	0	integrated shine ring with diffuser	<b>3</b>	walk on
Z)	square wall or ceiling cut-out		free individual colors 01-29	<b>②</b>	drive on
4	the supplied jig specifies the cutout dimensions	Ĉ	individual colors: 00 (free of charge), 01-25 (extra charge)	DSC	Dark Sky Compliance
<b>□</b> ←,→	minimum distance (meters) lamp - object	<b>♦</b>	luminaire part to be colored (F1)	Ġ	Americans with Disabilities Act (less than 4" off the wall located between 27"-84" from floor)
$\hat{\pm}$	recessed depth		luminaire part to be colored (F2)		lamp protected against explosion
<u></u>	ceiling thickness in mm	•	luminaire part to be colored (F3)		blown glass using traditional methods by master glass blower
1	ceiling thickness selection		luminaire part to be colored (F4)	<b>●</b> ⑨	acoustic material
	dimmable DP (phase), DV (0-10V), DD (dali), DS (step-dim)	•	luminaire part to be colored (F5)		protection class I, protection insulation
C. CO	included or excluded LED driver/transformer/ control gear	•	color of 3-circuit adaptor		protection class II, protection insulation
8	separately switchable	$\odot$	indirect diffuser	. <b>.</b>	ETL Certified to UL and CSA Standards
<b>9</b>	sensor	0	direct diffuser	շ (Մը) us	UL Certified to UL and CSA Standards
	remote control	(1)	ball-proof (upon request)	<b>®</b> :	CSA Certified to UL and CSA Standards
9	available upon request	O	accessory	<b>②</b>	Certified for North American Standards

## **IP RATING**

IP20	protected against ingress of solid bodies greater than 12.5mm (finger)
IP33	protected against ingress of solid bodies greater than 2.5mm protected against sprays of water up to 60 degrees from the vertical (rain)
IP40	protected against ingress of solid bodies greater than 1mm (wire) no protection against the ingress of moisture
IP43	protected against ingress of solid bodies greater than 1mm (wire) protected against sprays of water up to 60 degrees from the vertical (rain)
IP44	protected against ingress of solid bodies greater than 1mm (wire) protected against water splashed from all directions
IP54	protected against limited ingress of dust (wet rooms/covered outdoor areas) protected against water splashed from all directions
IP65	protected against ingress of dust protected against jets of water
IP66	protected against ingress of dust protected against powerful jets of water or heavy seas
IP67	protected against ingress of dust protected against immersion of water between 15cm - 1m for 30 minutes
IP68	protected against ingress of dust protected against immersion of water under pressure for long periods

## **IK RATING**

above the surface)

IK02	above the surface)
IK03	protected against 0.35 joules impact (equivalent to 0.25kg mass dropped from 140mm above the surface)
IK04	protected against 0.5 joules impact (equivalent to 0.25kg mass dropped from 200mm above the surface)
IK05	protected against 0.7 joules impact (equivalent to 0.25kg mass dropped from 280mm above the surface)
IKO6	protected against 1 joules impact (equivalent to 0.25kg mass dropped from 400mm above the surface)
1K07	protected against 2 joules impact (equivalent to 0.5kg mass dropped from 400mm above the surface) $$
IK08	protected against 5 joules impact (equivalent to 1.7kg mass dropped from 300mm above the surface)
IK09	protected against 10 joules impact (equivalent to 5.0kg mass dropped from 200mm above the surface)

protected against 20 joules impact (equivalent to 5.0kg mass dropped from 400mm above the surface)

protected against 0.14 joules impact (equivalent to 0.25kg mass dropped from 56mm

protected against 0.2 joules impact (equivalent to 0.25kg mass dropped from 80mm