#### **GLOBE PORTABLE**

#### D64013-

base number

Finish Options

1.To build a product code in our configurator select the specify button on the base model # product page

2. To build a manual product code on this datasheet choose from the options listed below in blue font and add the suffix to the base model #

#### GENERAL

| Series: Globe            |  |
|--------------------------|--|
| Brand: Linea Zero        |  |
| Division: Design         |  |
| Mounting Type: Portable  |  |
| Mounting Location: Table |  |
| Subcategory: Ambient     |  |

| Subcategory, Ambient                              |
|---|
| PHYSICAL  |
| Shape: Round                                      |
| Diameter (mm): 550                                |
| Diameter (in): 21 <sup>5</sup> / <sub>8</sub>     |
| Height (mm): 520                                  |
| Height (in): 20 ½                                 |
| Light Distribution: Omnidirectional               |
| Diffuser: Polilux™ Shade - See Finish Options     |
| Fixture Finish: WHI / BLK / SIL / NGD / COP / PKM |
|   |

Fixture Material: Polilux™/ Metal holder

Upon Request: Bolt Down

#### **ELECTRICAL**


| Number    | of Lamps: 2             |
|-----------|-------------------------|
| Lamp Ty   | pe: LED Retrofit        |
| Bulb Incl | uded: Bulb Not Included |
| Max. Wat  | tage Per Lamp (W): 7    |
| Lamp Ba   | se: E26                 |
| Input Vol | tage (V): 120           |
| Upon Re   | quest: 277Vac / GU24    |
|           |                         |

#### LED

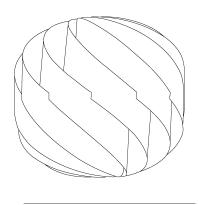
#### OPTICAL

#### RATINGS AND CERTIFICATIONS

Certified By: Certified for North American Standards







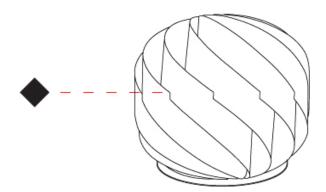
Ø550mm 21 %"





D64013-







#### **GLOBE PORTABLE**

#### D64014-

base number

Options

1. To build a product code in our configurator select the specify button on the base model # product page

2. To build a manual product code on this datasheet choose from the options listed below in blue font and add the suffix to the base model #

#### GENERAL

| Series: Globe            |   |
|--------------------------|---|
| Brand: Linea Zero        |   |
| Division: Design         |   |
| Mounting Type: Portable  |   |
| Mounting Location: Table |   |
| Subcategory: Ambient     | _ |

#### PHYSICAL

| Shape: Round                        |
|-------------------------------------|
| Diameter (mm): 400                  |
| Diameter (in): 15 ¾                 |
| Height (mm): 380                    |
| Height (in): 14 15/ <sub>16</sub>   |
| Light Distribution: Omnidirectional |
|                                     |

Diffuser: Polilux™ Shade - See Finish Options
Fixture Finish: WHI / BLK / SIL / NGD / COP / PKM

Fixture Material: Polilux™/ Metal holder

Upon Request: Bolt Down

#### **ELECTRICAL**

| Number of Lamps: 1               |
|----------------------------------|
| Lamp Type: LED Retrofit          |
| Bulb Included: Bulb Not Included |
| Max. Wattage Per Lamp (W): 7     |
| Lamp Base: E26                   |
| Input Voltage (V): 120           |
| Upon Request: 277Vac / GU24      |

#### LED

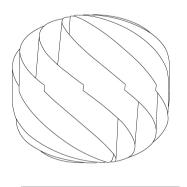
#### OPTICAL

#### RATINGS AND CERTIFICATIONS

 $\underline{\hbox{Certified By: Certified for North American Standards}}$ 








Ø400mm 15 3/4"





D64014-







#### **GLOBE PORTABLE**

#### D64016-

base number

Options

1.To build a product code in our configurator select the specify button on the base model # product page

2. To build a manual product code on this datasheet choose from the options listed below in blue font and add the suffix to the base model #

#### GENERAL

| Series: Globe            |  |
|--------------------------|--|
| Brand: Linea Zero        |  |
| Division: Design         |  |
| Mounting Type: Portable  |  |
| Mounting Location: Table |  |
| Subcategory: Table       |  |

| oubcategory: rubic                                |
|---|
| PHYSICAL  |
| Shape: Round                                      |
| Diameter (mm): 250                                |
| Diameter (in): 9 <sup>13</sup> / <sub>16</sub>    |
| Height (mm): 230                                  |
| Height (in): 9 1/16                               |
| Light Distribution: Omnidirectional               |
| Diffuser: Polilux™ Shade - See Finish Options     |
| Fixture Finish: WHI / BLK / SIL / NGD / COP / PKM |

#### Fixture Material: Polilux™/ Metal holder Upon Request: Bolt Down

### **ELECTRICAL**

| Number of Lamps: 1               |  |
|----------------------------------|--|
| Lamp Type: LED Retrofit          |  |
| Bulb Included: Bulb Not Included |  |
| Max. Wattage Per Lamp (W): 7     |  |
| Lamp Base: E26                   |  |
| Input Voltage (V): 120           |  |
|                                  |  |


#### Upon Request: 277Vac / GU24

### LED

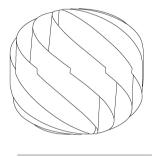
#### OPTICAL

#### RATINGS AND CERTIFICATIONS

| Certified | l By: | Certified | for | North | American | Stand | ards |
|-----------|-------|-----------|-----|-------|----------|-------|------|
|           |       |           |     |       |          |       |      |







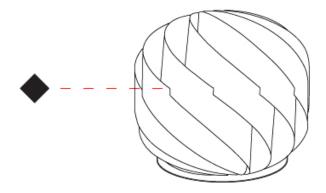
Ø250mm 9 13/16"





D64016-







#### **GLOBE PORTABLE**

#### D64017-

base number

Options

 $1. To \ build\ a\ product\ code\ in\ our\ configurator\ select\ the\ specify\ button\ on\ the\ base\ model\ \#\ product\ page$ 

2. To build a manual product code on this datasheet choose from the options listed below in blue font and add the suffix to the base model #

#### GENERAL

| Series: Globe            |  |
|--------------------------|--|
| Brand: Linea Zero        |  |
| Division: Design         |  |
| Mounting Type: Portable  |  |
| Mounting Location: Table |  |
| Subcategory: Table       |  |

| Subcutegory, rubite                               |
|---|
| PHYSICAL  |
| Shape: Round                                      |
| Diameter (mm): 150                                |
| Diameter (in): 5 1/8                              |
| Height (mm): 140                                  |
| Height (in): 5 ½                                  |
| Light Distribution: Omnidirectional               |
| Diffuser: Polilux™ Shade - See Finish Options     |
| Fixture Finish: WHI / BLK / SIL / NGD / COP / PKM |
| Fixture Material: Polilux™/ Metal holder          |

#### FI FCTDICAL

Upon Request: Bolt Down

| ELECTRICAL                       |  |
|----------------------------------|--|
| Number of Lamps: 1               |  |
| Lamp Type: LED Retrofit          |  |
| Bulb Included: Bulb Not Included |  |
| Max. Wattage Per Lamp (W): 3     |  |
| Lamp Base: E12                   |  |
| Input Voltage (V): 120           |  |
|                                  |  |

#### LED

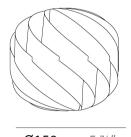
#### OPTICAL

#### RATINGS AND CERTIFICATIONS

Certified By: Certified for North American Standards








Ø150mm 5 %"





D64017-









#### D64019-

base number

Options

1.To build a product code in our configurator select the specify button on the base model # product page

2. To build a manual product code on this datasheet choose from the options listed below in blue font and add the suffix to the base model #

#### GENERAL

| Series: Globe            |  |
|--------------------------|--|
| Brand: Linea Zero        |  |
| Division: Design         |  |
| Mounting Type: Portable  |  |
| Mounting Location: Floor |  |
| Subcategory: Floor       |  |
|                          |  |

| PHYSICAL  |
|---|
| Shape: Round                                      |
| Diameter (mm): 400                                |
| Diameter (in): 15 <sup>3</sup> / <sub>4</sub>     |
| Height (mm): 1630                                 |
| Height (in): 64 <sup>3</sup> / <sub>16</sub>      |
| Light Distribution: Omnidirectional               |
| Diffuser: Polilux™ Shade - See Finish Options     |
| Fixture Finish: WHI / BLK / SIL / NGD / COP / PKM |

Holder Finish: White

Fixture Material: Polilux™/ Metal holder

#### **ELECTRICAL**


|  | Number of Lamps: 1               |
|--|----------------------------------|
|  | Lamp Type: LED Retrofit          |
|  | Bulb Included: Bulb Not Included |
|  | Max. Wattage Per Lamp (W): 7     |
|  | Lamp Base: E26                   |
|  | Input Voltage (V): 120           |
|  | Upon Request: 277Vac / GU24      |
|  |                                  |

#### LED

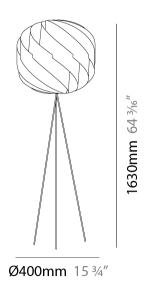
#### OPTICAL

#### **RATINGS AND CERTIFICATIONS**

Certified By: Certified for North American Standards





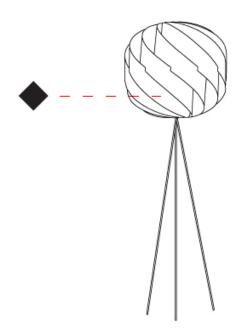






D64019-







#### **GLOBE PORTABLE**

#### D64021-

base number

Options

 $1. To \ build\ a\ product\ code\ in\ our\ configurator\ select\ the\ specify\ button\ on\ the\ base\ model\ \#\ product\ page$ 

2. To build a manual product code on this datasheet choose from the options listed below in blue font and add the suffix to the base model #

#### GENERAL

| Series: Globe            |  |
|--------------------------|--|
| Brand: Linea Zero        |  |
| Division: Design         |  |
| Mounting Type: Portable  |  |
| Mounting Location: Table |  |
| Subcategory: Table       |  |
|                          |  |

| PHYSICAL  |
|---|
| Shape: Round                                      |
| Diameter (mm): 250                                |
| Diameter (in): 9 13/16                            |
| Height (mm): 440                                  |
| Height (in): 17 <sup>5</sup> / <sub>16</sub>      |
| Light Distribution: Omnidirectional               |
| Diffuser: Polilux™ Shade - See Finish Options     |
| Fixture Finish: WHI / BLK / SIL / NGD / COP / PKM |

#### Upon Request: Bolt Down

Fixture Material: Polilux™/ Metal holder

| ELECTRICAL                       |  |
|----------------------------------|--|
| Number of Lamps: 1               |  |
| Lamp Type: LED Retrofit          |  |
| Bulb Included: Bulb Not Included |  |
| Max. Wattage Per Lamp (W): 7     |  |
| Lamp Base: E26                   |  |
| Input Voltage (V): 120           |  |

#### LED

#### OPTICAL

#### RATINGS AND CERTIFICATIONS

Upon Request: 277Vac / GU24

Certified By: Certified for North American Standards
IP rating: IP20





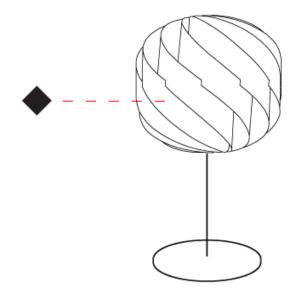






D64021-









#### D64022-

base number

Options

 $1. To \ build\ a\ product\ code\ in\ our\ configurator\ select\ the\ specify\ button\ on\ the\ base\ model\ \#\ product\ page$ 

2. To build a manual product code on this datasheet choose from the options listed below in blue font and add the suffix to the base model #

#### GENERAL

| Series: Globe            |  |
|--------------------------|--|
| Brand: Linea Zero        |  |
| Division: Design         |  |
| Mounting Type: Portable  |  |
| Mounting Location: Floor |  |
| Subcategory: Floor       |  |

| Subcategory. Floor                                |  |
|---|--|
| PHYSICAL  |  |
| Shape: Round                                      |  |
| Diameter (mm): 400                                |  |
| Diameter (in): 15 <sup>3</sup> / <sub>4</sub>     |  |
| Height (mm): 1700                                 |  |
| Height (in): 66 15/16                             |  |
| Light Distribution: Omnidirectional               |  |
| Diffuser: Polilux™ Shade - See Finish Options     |  |
| Fixture Finish: WHI / BLK / SIL / NGD / COP / PKM |  |
| Fixture Material: Polilux™/ Metal holder          |  |

#### ELECTRICAL

Upon Request: Bolt Down

| LECTRICAL                       |  |
|---------------------------------|--|
| umber of Lamps: 1               |  |
| amp Type: LED Retrofit          |  |
| ulb Included: Bulb Not Included |  |
| ax. Wattage Per Lamp (W): 7     |  |
| amp Base: E26                   |  |
| put Voltage (V): 120            |  |
| non Request: 277Vac / GU24      |  |

#### LED


#### OPTICAL

#### RATINGS AND CERTIFICATIONS

Certified By: Certified for North American Standards
IP rating: IP20







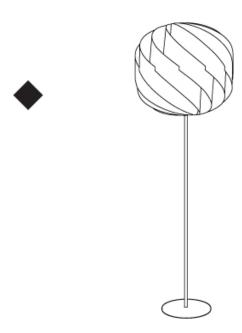






D64022-

| PROJECT  |   |
|----------|---|
| YPE      | _ |
| PECIFIER |   |
| QUANTITY | _ |
| DATE     |   |








### **GLOBE**

COLOR FINISH CHART

| PROJECT   |
|-----------|
| TYPE      |
| SPECIFIER |
| QUANTITY  |
| DATE      |


#### **Fixture Finish**














#### **Holder Finish**

**Digital:** Not all screens are calibrated the same, and therefore, colors will appear differently between screens. **Physical:** When texture is involved, there will be variations in color, character and tone within a product series and between product families.





### **GLOBE**

|  | PROJECT   |
|--|-----------|
|  | ТҮРЕ      |
|  | SPECIFIER |
|  | QUANTITY  |
|  | DATE      |
|  | QUANTITY  |

### **LEGEND**

| <u></u>               | floor-mounted  | ¥        | pivotable  | *            | special LED (upon request) RGB, RGBW, tunable,<br>gold+, meat+, art+, fashion+                 |
|-----------------------|--|----------|--|--------------|--|
| 7                     | wall and ceiling: recessed and surface mounted               | S        | rotating   | 0            | warm dim / natural dimming LED   |
| $\overline{\uparrow}$ | ceiling-mounted and wall-mounted                             | Œ        | illuminate tilted  | 0            | rechargeable battery powered   |
| $\rightarrow$         | wall-mounted   | I        | color of suspension cable                                    | ill<br>THOS  | fixture with natural vivid LED (upon request)  |
| Y                     | omni-directional light distribution                          | ↓ l      | length of suspension cable                                   | CRI          | color rendering index  |
|                       | direct light distribution                                    | Δ        | reflector degree selection                                   | (K)          | color temperature  |
|                       | direct/indirect light distribution                           | s s      | super spot   | (LM)         | lumen (luminous flux)  |
| Y                     | indirect light distribution                                  | *        | lens   | ₩            | efficacy (lumens per watt)   |
|                       | asymmetric light distribution                                | 8        | lens pack  | UGR          | Unified Glare Rating (UGR) range from 5-40   |
| K                     | aura light distribution                                      | 0        | shine ring   | *            | marine grade (AISI 316 stainless steel)  |
| R                     | round wall or ceiling cut-out                                | 0        | integrated shine ring with diffuser                          | 30           | walk on  |
| $\Box$                | square wall or ceiling cut-out                               |          | free individual colors 01-29                                 | <b>②</b>     | drive on   |
| £                     | the supplied jig specifies the cutout dimensions             | Ċ        | individual colors: 00 (free of charge), 01-25 (extra charge) | DSC          | Dark Sky Compliance  |
| <b>d</b> •+           | minimum distance (meters) lamp - object                      | <b>•</b> | luminaire part to be colored (F1)                            | Ġ            | Americans with Disabilities Act (less than 4" off the wall located between 27"-84" from floor) |
| $\hat{\pm}$           | recessed depth   |          | luminaire part to be colored (F2)                            |              | lamp protected against explosion   |
| <u></u>               | ceiling thickness in mm                                      |          | luminaire part to be colored (F3)                            |              | blown glass using traditional methods by master glass blower                                   |
| 1                     | ceiling thickness selection                                  |          | luminaire part to be colored (F4)                            | <b>(</b> )   | acoustic material  |
|                       | dimmable DP (phase), DV (0-10V), DD (dali), DS (step-dim)    |          | luminaire part to be colored (F5)                            |              | protection class l, protection insulation  |
| <u>جمد</u>            | included or excluded LED driver/transformer/<br>control gear | •        | color of 3-circuit adaptor                                   |              | protection class II, protection insulation   |
| 8                     | separately switchable  | $\odot$  | indirect diffuser  | . <b>(1)</b> | ETL Certified to UL and CSA Standards  |
| <b>9</b>              | sensor   | O        | direct diffuser  | .(H).        | UL Certified to UL and CSA Standards   |
|                       | remote control   | 1        | ball-proof (upon request)                                    | <b>(1)</b>   | CSA Certified to UL and CSA Standards  |
| 9                     | available upon request                                       | 0        | accessory  | <b>(Z</b> )  | Certified for North American Standards   |

#### **IP RATING**

| IP20 | protected against ingress of solid bodies greater than 12.5mm (finger)  |
|------|---|
| IP33 | protected against ingress of solid bodies greater than 2.5mm<br>protected against sprays of water up to 60 degrees from the vertical (rain)   |
| IP40 | protected against ingress of solid bodies greater than 1mm (wire) no protection against the ingress of moisture                               |
| IP43 | protected against ingress of solid bodies greater than 1mm (wire) protected against sprays of water up to 60 degrees from the vertical (rain) |
| IP44 | protected against ingress of solid bodies greater than 1mm (wire) protected against water splashed from all directions                        |
| IP54 | protected against limited ingress of dust (wet rooms/covered outdoor areas) protected against water splashed from all directions              |
| IP65 | protected against ingress of dust protected against jets of water   |
| IP66 | protected against ingress of dust<br>protected against powerful jets of water or heavy seas   |
| IP67 | protected against ingress of dust protected against immersion of water between 15cm - 1m for 30 minutes                                       |
| IP68 | protected against ingress of dust protected against immersion of water under pressure for long periods  |

#### **IK RATING**

above the surface)

| IK02        | protected against 0.2 joules impact (equivalent to 0.25kg mass dropped from 80mm above the surface)   |
|-------------|---|
| <b>ІКОЗ</b> | protected against 0.35 joules impact (equivalent to 0.25kg mass dropped from 140mm above the surface) |
| IK04        | protected against 0.5 joules impact (equivalent to 0.25kg mass dropped from 200mm above the surface)  |
| IK05        | protected against 0.7 joules impact (equivalent to 0.25kg mass dropped from 280mm above the surface)  |
| IK06        | protected against 1 joules impact (equivalent to 0.25kg mass dropped from 400mm above the surface)    |
| IK07        | protected against 2 joules impact (equivalent to 0.5kg mass dropped from 400mm above the surface) $$  |
| IKOB        | protected against 5 joules impact (equivalent to 1.7kg mass dropped from 300mm above the surface)     |
| IK09        | protected against 10 joules impact (equivalent to 5.0kg mass dropped from 200mm above the surface)    |

protected against 20 joules impact (equivalent to 5.0kg mass dropped from 400mm above the surface)

protected against 0.14 joules impact (equivalent to 0.25kg mass dropped from 56mm