# **GLOBE PORTABLE**

#### D64014-

base number

Finish Options

1.To build a product code in our configurator select the specify button on the base model # product page

2. To build a manual product code on this datasheet choose from the options listed below in blue font and add the suffix to the base model #

#### GENERAL

	Series: Globe
	Brand: Linea Zero
	Division: Design
	Mounting Type: Portable
	Mounting Location: Table
	Subcategory: Ambient

PHYSICAL
Shape: Round
Diameter (mm): 400
Diameter (in): 15 <sup>3</sup> / <sub>4</sub>
Height (mm): 380
Height (in): 14 <sup>15</sup> / <sub>16</sub>
Light Distribution: Omnidirectional
Diffuser: Polilux™ Shade - See Finish Options
Fixture Finish: WHI / BLK / SIL / NGD / COP / PKM

Fixture Material: Polilux™/ Metal holder

Upon Request: Bolt Down

#### **ELECTRICAL**

Number of Lamps: 1	
Lamp Type: LED Retrofit	
Bulb Included: Bulb Not Included	
Max. Wattage Per Lamp (W): 7	
Lamp Base: E26	
Input Voltage (V): 120	
Upon Request: 277Vac / GU24	


#### LED

# OPTICAL

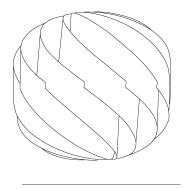
### RATINGS AND CERTIFICATIONS

Certified By: Certified for North American Standards

IP rating: IP20







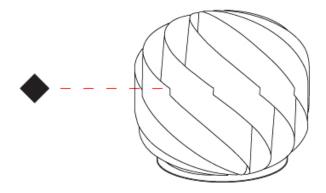
Ø400mm 15 3/4"





D64014-







# **GLOBE PORTABLE**

#### D64016-

base number

Options

 $1. To \ build\ a\ product\ code\ in\ our\ configurator\ select\ the\ specify\ button\ on\ the\ base\ model\ \#\ product\ page$ 

2. To build a manual product code on this datasheet choose from the options listed below in blue font and add the suffix to the base model #

#### GENERAL

Series: Globe	
Brand: Linea Zero	
Division: Design	
Mounting Type: Portable	
Mounting Location: Table	
Subcategory: Table	

Jube	category. Table
PHY	SICAL
Shap	pe: Round
Dian	neter (mm): 250
Dian	neter (in): 9 <sup>13</sup> / <sub>16</sub>
Heig	tht (mm): 230
Heig	sht (in): 9 ½
Light	t Distribution: Omnidirectional
Diffu	ıser: Polilux™ Shade - See Finish Options
Fixtu	ure Finish: WHI / BLK / SIL / NGD / COP / PKM

#### **ELECTRICAL**

Number of Lamps: 1
Lamp Type: LED Retrofit
Bulb Included: Bulb Not Included
Max. Wattage Per Lamp (W): 7
Lamp Base: E26
Input Voltage (V): 120
Upon Request: 277Vac / GU24

#### LED

# OPTICAL

# RATINGS AND CERTIFICATIONS

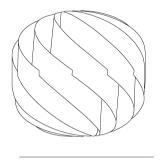
Fixture Material: Polilux™/ Metal holder

Upon Request: Bolt Down

Certified By: Certified for North American Standards
IP rating: IP20

PROJECT
TYPE
SPECIFIER
QUANTITY
DATE





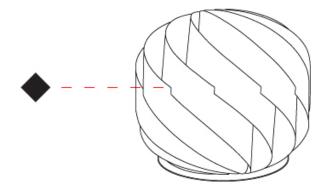
Ø250mm 9 13/16"





D64016-







# **GLOBE PORTABLE**

#### D64017-

base number

Options

 $1. To \ build\ a\ product\ code\ in\ our\ configurator\ select\ the\ specify\ button\ on\ the\ base\ model\ \#\ product\ page$ 

2. To build a manual product code on this datasheet choose from the options listed below in blue font and add the suffix to the base model #

#### GENERAL

Series: Globe	
Brand: Linea Zero	
Division: Design	
Mounting Type: Portable	
Mounting Location: Table	
Subcategory: Table	

Subcutegory: rubte
PHYSICAL
Shape: Round
Diameter (mm): 150
Diameter (in): 5 1/8
Height (mm): 140
Height (in): 5 ½
Light Distribution: Omnidirectional
Diffuser: Polilux™ Shade - See Finish Options
Fixture Finish: WHI / BLK / SIL / NGD / COP / PKM
Fixture Material: Polilux™/ Metal holder

#### **ELECTRICAL**

Upon Request: Bolt Down

	Number of Lamps: 1
	Lamp Type: LED Retrofit
	Bulb Included: Bulb Not Included
	Max. Wattage Per Lamp (W): 3
	Lamp Base: E12
	Input Voltage (V): 120

#### LED

#### OPTICAL

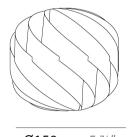
### RATINGS AND CERTIFICATIONS

Certified By: Certified for North American Standards

IP rating: IP20







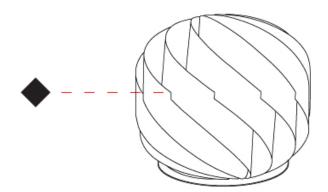
Ø150mm 5 %"





D64017-









#### D64019-

base number

Options

1.To build a product code in our configurator select the specify button on the base model # product page

2. To build a manual product code on this datasheet choose from the options listed below in blue font and add the suffix to the base model #

#### GENERAL

Series: Globe	
Brand: Linea Zero	
Division: Design	
Mounting Type: Portable	
Mounting Location: Floor	
Subcategory: Floor	

PHYSICAL
Shape: Round
Diameter (mm): 400
Diameter (in): 15 <sup>3</sup> / <sub>4</sub>
Height (mm): 1630
Height (in): 64 <sup>3</sup> / <sub>16</sub>
Light Distribution: Omnidirectional
Diffuser: Polilux™ Shade - See Finish Options
Fixture Finish: WHI / BLK / SIL / NGD / COP / PKM

### **ELECTRICAL**

Holder Finish: White

Fixture Material: Polilux™/ Metal holder

_	2201KiGK2
Ν	umber of Lamps: 1
L	amp Type: LED Retrofit
В	ulb Included: Bulb Not Included
М	lax. Wattage Per Lamp (W): 7
L	amp Base: E26
lr	nput Voltage (V): 120
U	pon Request: 277Vac / GU24
_	


#### LED

# OPTICAL

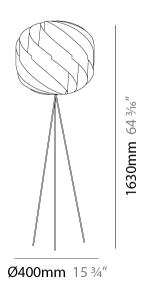
### **RATINGS AND CERTIFICATIONS**

Certified By: Certified for North American Standards

IP rating: IP20






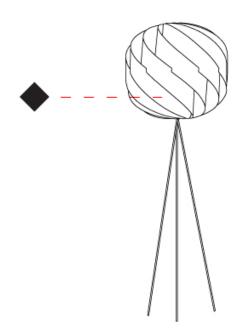






D64019-







# **GLOBE PORTABLE**

#### D64021-

base number

Options

1. To build a product code in our configurator select the specify button on the base model # product page

2. To build a manual product code on this datasheet choose from the options listed below in blue font and add the suffix to the base model #

#### GENERAL

Series: Globe	
Brand: Linea Zero	
Division: Design	
Mounting Type: Portable	
Mounting Location: Table	
Subcategory: Table	

PHYSICAL	
Shape: Round	
Diameter (mm): 250	
Diameter (in): 9 13/16	
Height (mm): 440	
Height (in): 17 <sup>5</sup> / <sub>16</sub>	
Light Distribution: Omnidirectional	
Diffuser: Polilux™ Shade - See Finish Options	
Fixture Finish: WHI / BLK / SIL / NGD / COP / PKM	

# ELECTRICAL

Upon Request: Bolt Down

Number of Lamps: 1
Lamp Type: LED Retrofit
Bulb Included: Bulb Not Included
Max. Wattage Per Lamp (W): 7
Lamp Base: E26
Input Voltage (V): 120
Upon Request: 277Vac / GU24

#### LED

# OPTICAL

## RATINGS AND CERTIFICATIONS

Fixture Material: Polilux™/ Metal holder

Certified By: Certified for North American Standards
IP rating: IP20






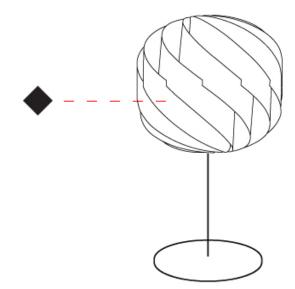






D64021-









#### D64022-

base number

Options

1.To build a product code in our configurator select the specify button on the base model # product page

2. To build a manual product code on this datasheet choose from the options listed below in blue font and add the suffix to the base model #

#### GENERAL

Series: Globe	
Brand: Linea Zero	
Division: Design	
Mounting Type: Portable	
Mounting Location: Floor	
Subcategory: Floor	

Subcategory: Floor
PHYSICAL
Shape: Round
Diameter (mm): 400
Diameter (in): 15 <sup>3</sup> / <sub>4</sub>
Height (mm): 1700
Height (in): 66 <sup>15</sup> / <sub>16</sub>
Light Distribution: Omnidirectional
Diffuser: Polilux™ Shade - See Finish Options
Fixture Finish: WHI / BLK / SIL / NGD / COP / PKM
Fixture Material: Polilux™/ Metal holder

#### ELECTRICAL

Upon Request: Bolt Down


LECTRICAL	
umber of Lamps: 1	
amp Type: LED Retrofit	
ulb Included: Bulb Not Included	
ax. Wattage Per Lamp (W): 7	
amp Base: E26	
put Voltage (V): 120	
non Request: 277Vac / GU24	

#### LED


# OPTICAL

### RATINGS AND CERTIFICATIONS

Certified By: Certified for North American Standards
IP rating: IP20







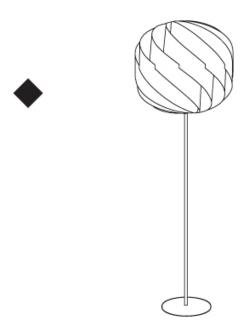
Ø400mm 15 3/4"





D64022-

PROJECT	
TYPE	
SPECIFIER	
QUANTITY	
DATE	








# **GLOBE**

COLOR FINISH CHART

PROJECT	
TYPE	
SPECIFIER	
QUANTITY	
DATE	


#### **Fixture Finish**














### **Holder Finish**

**Digital:** Not all screens are calibrated the same, and therefore, colors will appear differently between screens. **Physical:** When texture is involved, there will be variations in color, character and tone within a product series and between product families.





# **GLOBE**

# **LEGEND**

↓ fl	Andrewski historian and an angelia				
	loor-mounted	¥	pivotable	⊛	special LED (upon request) RGB, RGBW, tunable, gold+, meat+, art+, fashion+
<b>↗</b> w	wall and ceiling: recessed and surface mounted	S	rotating	0	warm dim / natural dimming LED
↑ ce	ceiling-mounted and wall-mounted	Œ	illuminate tilted	0	rechargeable battery powered
$\rightarrow   w$	wall-mounted	T	color of suspension cable	71400	fixture with natural vivid LED (upon request)
<b>Y</b> 0	omni-directional light distribution	<b></b>	length of suspension cable	CRI	color rendering index
<b>∆</b> d	direct light distribution		reflector degree selection	(K)	color temperature
d	direct/indirect light distribution	s s	super spot	(X)	lumen (luminous flux)
in in	ndirect light distribution	*	lens	(₹	efficacy (lumens per watt)
a	asymmetric light distribution	8	lens pack	UGR	Unified Glare Rating (UGR) range from 5-40
a	aura light distribution	0	shine ring	€	marine grade (AISI 316 stainless steel)
ℴ ro	ound wall or ceiling cut-out	$\odot$	integrated shine ring with diffuser	3	walk on
<b>△</b> so	square wall or ceiling cut-out		free individual colors 01-29	<b>②</b>	drive on
€ th	he supplied jig specifies the cutout dimensions	0	individual colors: 00 (free of charge), 01-25 (extra charge)	OSC	Dark Sky Compliance
O+.→ m	ninimum distance (meters) lamp - object	<b>♦</b>	luminaire part to be colored (F1)	Ġ	Americans with Disabilities Act (less than 4" off the wall located between 27"-84" from floor)
<u></u> re	ecessed depth		luminaire part to be colored (F2)		lamp protected against explosion
<u></u> C€	eiling thickness in mm		luminaire part to be colored (F3)		blown glass using traditional methods by master glass blower
<b>1</b> C6	eiling thickness selection		luminaire part to be colored (F4)		acoustic material
== (s	dimmable DP (phase), DV (0-10V), DD (dali), DS step-dim)	•	luminaire part to be colored (F5)		protection class I, protection insulation
in co	ncluded or excluded LED driver/transformer/ control gear		color of 3-circuit adaptor		protection class II, protection insulation
ひ se	separately switchable	$\odot$	indirect diffuser		ETL Certified to UL and CSA Standards
**// se	sensor	0	direct diffuser	։ (Մ) us	UL Certified to UL and CSA Standards
€ re	emote control	0	ball-proof (upon request)	<b>(B)</b>	CSA Certified to UL and CSA Standards
<b>J</b> av	available upon request	9	accessory	$\mathbf{Z}$	Certified for North American Standards

## **IP RATING**

IP20	protected against ingress of solid bodies greater than 12.5mm (finger)
IP33	protected against ingress of solid bodies greater than 2.5mm protected against sprays of water up to 60 degrees from the vertical (rain)
IP40	protected against ingress of solid bodies greater than 1mm (wire) no protection against the ingress of moisture
[P43]	protected against ingress of solid bodies greater than 1mm (wire) protected against sprays of water up to 60 degrees from the vertical (rain)
[P44]	protected against ingress of solid bodies greater than 1mm (wire) protected against water splashed from all directions
IP54	protected against limited ingress of dust (wet rooms/covered outdoor areas) protected against water splashed from all directions
IP65	protected against ingress of dust protected against jets of water
IP66	protected against ingress of dust protected against powerful jets of water or heavy seas
IP67	protected against ingress of dust protected against immersion of water between 15cm - 1m for 30 minutes
IP68	protected against ingress of dust protected against immersion of water under pressure for long periods

## **IK RATING**

above the surface)

IK02	protected against 0.2 joules impact (equivalent to 0.25kg mass dropped from 80mm above the surface)
ІКОЗ	protected against 0.35 joules impact (equivalent to 0.25kg mass dropped from 140mm above the surface)
IK04	protected against 0.5 joules impact (equivalent to 0.25kg mass dropped from 200mm above the surface)
IK05	protected against 0.7 joules impact (equivalent to 0.25kg mass dropped from 280mm above the surface)
IK06	protected against 1 joules impact (equivalent to 0.25kg mass dropped from 400mm above the surface)
IK07	protected against 2 joules impact (equivalent to 0.5kg mass dropped from 400mm above the surface)
IK08	protected against 5 joules impact (equivalent to 1.7kg mass dropped from 300mm above the surface)
IK09	protected against 10 joules impact (equivalent to 5.0kg mass dropped from 200mm above the surface)

protected against 20 joules impact (equivalent to 5.0kg mass dropped from 400mm above the surface)

protected against 0.14 joules impact (equivalent to 0.25kg mass dropped from 56mm