

### E91318-

base number Color

Temperature Options

1.To build a product code in our configurator select the specify button on the base model # product page

2. To build a manual product code on this datasheet choose from the options listed below in blue font and add the suffix to the base model #

#### **GENERAL**

Series: Grande Brand: Platek Division: Exterior Mounting Type: Recessed Mounting Location: In-Ground

Subcategory: Drive Over **PHYSICAL** Shape: Round Diameter (mm): 250 Diameter (in): 9 13/16 Height (mm): 435 Height (in): 17 1/8 Light Distribution: Direct Weight (kg): 8.1 Weight (lbs): 17.86 Load Resistance (kg): 4500 Load Resistance (lbs): 9920 Installation Requirement: Installation in sleeve set in concrete with a 20-30 cm gravel drain bed Screws: A4 stainless steel Diffuser: Clear tempered glass Fixture Finish: BLK

#### **ELECTRICAL**

Fixture Material: Aluminum Die Cast

Cable Details: 3000mm / 118 1/8" (3 x 1.5 mm^2)

Lamp Type: LED Input Wattage (W): 44 Total Output Wattage (W): 40.5 Dimming: Non-Dimmable Driver Included: Yes Driver Location: Integrated Driver Type: Constant Current - Universal Driver Class: Class 2 Input Voltage (V): 120 - 277 Constant Current (MA): 700 Upon Request: Remote: 0-10Vdc dimming / DMX


Number of LEDs: 18 Color Temperature (°K): 3000 / 4000 Max. Delivered Lumen (lm): 3555 / 4000 - 3700 / 4160 Nominal Lumen (lm): 4500 / 4680 CRI: >80 CRI Efficiency (%): 99.4 Lamp Life (hrs): 60000

#### OPTICAL

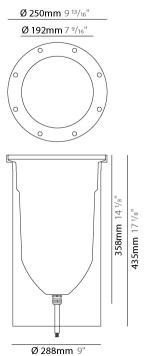
Optic°: 9 / 28 / 45 / ELL

# **RATINGS AND CERTIFICATIONS**

Certified By: Certified for North American Standards IP rating: IP68 (for permanent submersion 2m) IK Rating: IK10





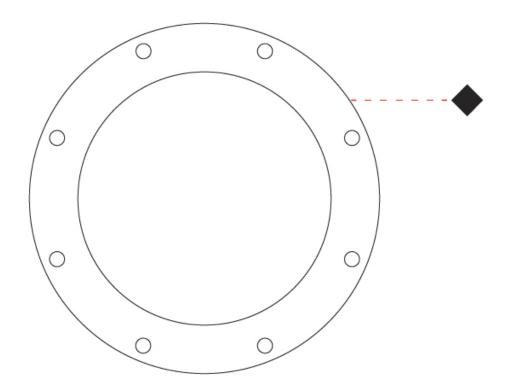






E9I318-

| PROJECT  |   |
|----------|---|
| YPE      | _ |
| PECIFIER | _ |
| QUANTITY | _ |
| DATE     | _ |







### E91635-

base number Lens

Options

1.To build a product code in our configurator select the specify button on the base model # product page

2. To build a manual product code on this datasheet choose from the options listed below in blue font and add the suffix to the base model #

#### GENERAL

Series: Grande
Brand: Platek
Division: Exterior
Mounting Type: Recessed
Mounting Location: In-Ground
Subcategory: Drive Over

Subcategory: Drive Over **PHYSICAL** Shape: Round Diameter (mm): 250 Diameter (in): 9 13/16 Height (mm): 435 Height (in): 17 1/8 Light Distribution: Direct Weight (kg): 8.1 Weight (lbs): 17.86 Load Resistance (kg): 4500 Load Resistance (lbs): 9920 Installation Requirement: Installation in sleeve set in concrete with a 20-30 cm gravel drain bed Diffuser: Clear tempered glass Fixture Finish: BLK

#### **ELECTRICAL**

Fixture Material: Aluminum Die Cast

Lamp Type: LED
Input Wattage (W): 49
Total Output Wattage (W): 49
Dimming: Non-Dimmable
Control Gear: DMX
Driver Included: No
Driver Location: Remote
Input Voltage (V): 120 - 277

# LED

Number of LEDs: 24
Color Temperature (°K): RGBW
Efficiency (%): 0.995
Lamp Life (hrs): 60000
Special LEDs offerings: RGBW

### OPTICAL

Optic°: 9 / 28 / 45 / ELL

## RATINGS AND CERTIFICATIONS

Certified By: Certified for North American Standards
IP rating: IP68 (for permanent submersion 2m)

IK Rating: IK10

| PROJECT   |  |  |
|-----------|--|--|
| TYPE      |  |  |
| SPECIFIER |  |  |
| QUANTITY  |  |  |
| DATE      |  |  |







E9I635-

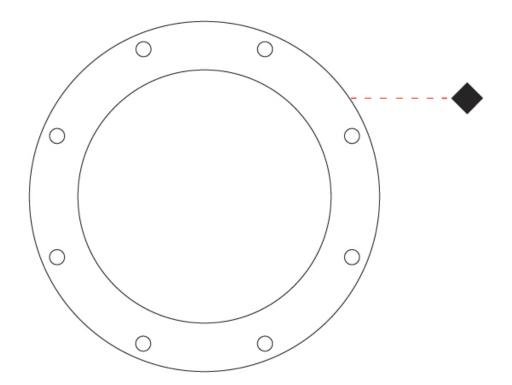
PROJECT

TYPE

SPECIFIER

QUANTITY

DATE








# **GRANDE**

| PROJECT   |  |
|-----------|--|
| TYPE      |  |
| SPECIFIER |  |
| QUANTITY  |  |
| DATE      |  |

#### **Fixture Finish**



**Digital:** Not all screens are calibrated the same, and therefore, colors will appear differently between screens. **Physical:** When texture is involved, there will be variations in color, character and tone within a product series and between product families.





# **GRANDE**

| PROJECT   |
|-----------|
| TYPE      |
| SPECIFIER |
| QUANTITY  |
| DATE      |
|           |

# **LEGEND**

| 100                  |  |          |  | -                | 1 1 1 5 1 1 1 1 1 1 1 1 1 1 1 1 1 1 1 1  |
|----------------------|--|----------|--|------------------|--|
| <u></u>              | floor-mounted  | ¥        | pivotable  | ⊛                | special LED (upon request) RGB, RGBW, tunable,<br>gold+, meat+, art+, fashion+                 |
| 7                    | wall and ceiling: recessed and surface mounted               | C        | rotating   | 0                | warm dim / natural dimming LED   |
| $\uparrow$           | ceiling-mounted and wall-mounted                             | Œ        | illuminate tilted  | 0                | rechargeable battery powered   |
| $\rightarrow$        | wall-mounted   | I        | color of suspension cable                                    | in the second    | fixture with natural vivid LED (upon request)  |
| Y                    | omni-directional light distribution                          | 1        | length of suspension cable                                   | CRI              | color rendering index  |
| À                    | direct light distribution                                    | Δ        | reflector degree selection                                   | <b>℃</b>         | color temperature  |
| X                    | direct/indirect light distribution                           | s s      | super spot   | (LM)             | lumen (luminous flux)  |
| Y                    | indirect light distribution                                  | *        | lens   | ₩                | efficacy (lumens per watt)   |
|                      | asymmetric light distribution                                | 8        | lens pack  | UGR              | Unified Glare Rating (UGR) range from 5-40   |
| $\overline{\Lambda}$ | aura light distribution                                      | 0        | shine ring   | *                | marine grade (AISI 316 stainless steel)  |
| R                    | round wall or ceiling cut-out                                | $\odot$  | integrated shine ring with diffuser                          | 30               | walk on  |
| $\Box$               | square wall or ceiling cut-out                               |          | free individual colors 01-29                                 | <b>②</b>         | drive on   |
| 4                    | the supplied jig specifies the cutout dimensions             | Ĉ        | individual colors: 00 (free of charge), 01-25 (extra charge) | DSC              | Dark Sky Compliance  |
| <b>□</b> ←,→         | minimum distance (meters) lamp - object                      | <b>♦</b> | luminaire part to be colored (F1)                            | Ġ                | Americans with Disabilities Act (less than 4" off the wall located between 27"-84" from floor) |
| $\hat{\pm}$          | recessed depth   |          | luminaire part to be colored (F2)                            |                  | lamp protected against explosion   |
| <u></u>              | ceiling thickness in mm                                      |          | luminaire part to be colored (F3)                            | 4                | blown glass using traditional methods by master glass blower                                   |
| 1                    | ceiling thickness selection                                  |          | luminaire part to be colored (F4)                            | <b>(</b> )       | acoustic material  |
|                      | dimmable DP (phase), DV (0-10V), DD (dali), DS (step-dim)    | •        | luminaire part to be colored (F5)                            |                  | protection class I, protection insulation  |
|                      | included or excluded LED driver/transformer/<br>control gear | •        | color of 3-circuit adaptor                                   |                  | protection class II, protection insulation   |
| 8                    | separately switchable  | $\odot$  | indirect diffuser  |                  | ETL Certified to UL and CSA Standards  |
| <b>•</b>             | sensor   | 0        | direct diffuser  | շ <b>(</b> Մ) սո | UL Certified to UL and CSA Standards   |
|                      | remote control   | 1        | ball-proof (upon request)                                    | <b>(II</b> )     | CSA Certified to UL and CSA Standards  |
| 9                    | available upon request                                       | O        | accessory  | <b>Z</b>         | Certified for North American Standards   |

# **IP RATING**

| IP20 | protected against ingress of solid bodies greater than 12.5mm (finger)  |
|------|---|
| IP33 | protected against ingress of solid bodies greater than 2.5mm<br>protected against sprays of water up to 60 degrees from the vertical (rain)   |
| IP40 | protected against ingress of solid bodies greater than 1mm (wire) no protection against the ingress of moisture                               |
| IP43 | protected against ingress of solid bodies greater than 1mm (wire) protected against sprays of water up to 60 degrees from the vertical (rain) |
| IP44 | protected against ingress of solid bodies greater than 1mm (wire) protected against water splashed from all directions                        |
| IP54 | protected against limited ingress of dust (wet rooms/covered outdoor areas) protected against water splashed from all directions              |
| IP65 | protected against ingress of dust protected against jets of water   |
| IP66 | protected against ingress of dust<br>protected against powerful jets of water or heavy seas   |
| IP67 | protected against ingress of dust protected against immersion of water between 15cm - 1m for 30 minutes                                       |
| IP68 | protected against ingress of dust protected against immersion of water under pressure for long periods  |

# **IK RATING**

above the surface)

| 100000 | 288 (400 C) - 26 5 (100 C) - 26 5 ( |
|--------|---|
| IK02   | protected against 0.2 joules impact (equivalent to 0.25kg mass dropped from 80mm above the surface)   |
| ІКОЗ   | protected against 0.35 joules impact (equivalent to 0.25kg mass dropped from 140mm above the surface)   |
| IK04   | protected against 0.5 joules impact (equivalent to 0.25kg mass dropped from 200mm above the surface)  |
| IK05   | protected against 0.7 joules impact (equivalent to 0.25kg mass dropped from 280mm above the surface)  |
| IK06   | protected against 1 joules impact (equivalent to 0.25kg mass dropped from 400mm above the surface)  |
| IK07   | protected against 2 joules impact (equivalent to 0.5kg mass dropped from 400mm above the surface) $$  |
| IKOB   | protected against 5 joules impact (equivalent to 1.7kg mass dropped from 300mm above the surface)   |
| IK09   | protected against 10 joules impact (equivalent to 5.0kg mass dropped from 200mm above the surface)  |

protected against 20 joules impact (equivalent to 5.0kg mass dropped from 400mm above the surface)

protected against 0.14 joules impact (equivalent to 0.25kg mass dropped from 56mm