

E9I318-

base number Color

Temperature Options

1.To build a product code in our configurator select the specify button on the base model # product page

2. To build a manual product code on this datasheet choose from the options listed below in blue font and add the suffix to the base model #

GENERAL

Series: Grande Brand: Platek Division: Exterior Mounting Type: Recessed Mounting Location: In-Ground

Subcategory: Drive Over **PHYSICAL** Shape: Round Diameter (mm): 250 Diameter (in): 9 13/16 Height (mm): 435 Height (in): 17 1/8 Light Distribution: Direct Weight (kg): 8.1 Weight (lbs): 17.86 Load Resistance (kg): 4500 Load Resistance (lbs): 9920 Installation Requirement: Installation in sleeve set in concrete with a 20-30 cm gravel drain bed Screws: A4 stainless steel Diffuser: Clear tempered glass Fixture Finish: BLK

ELECTRICAL Lamp Type: LED Input Wattage (W): 44 Total Output Wattage (W): 40.5 Dimming: Non-Dimmable Driver Included: Yes Driver Location: Integrated Driver Type: Constant Current - Universal Driver Class: Class 2 Input Voltage (V): 120 - 277 Constant Current (MA): 700 Upon Request: Remote: 0-10Vdc dimming / DMX

Number of LEDs: 18 Color Temperature (°K): 3000 / 4000 Max. Delivered Lumen (lm): 3555 / 4000 - 3700 / 4160 Nominal Lumen (lm): 4500 / 4680 CRI: >80 CRI Efficiency (%): 99.4 Lamp Life (hrs): 60000

OPTICAL

Optic°: 9 / 28 / 45 / ELL

RATINGS AND CERTIFICATIONS

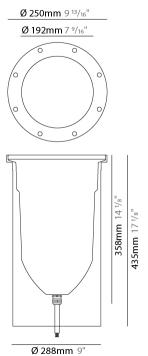
Fixture Material: Aluminum Die Cast

Cable Details: 3000mm / 118 1/8" (3 x 1.5 mm^2)

Certified By: Certified for North American Standards IP rating: IP68 (for permanent submersion 2m) IK Rating: IK10





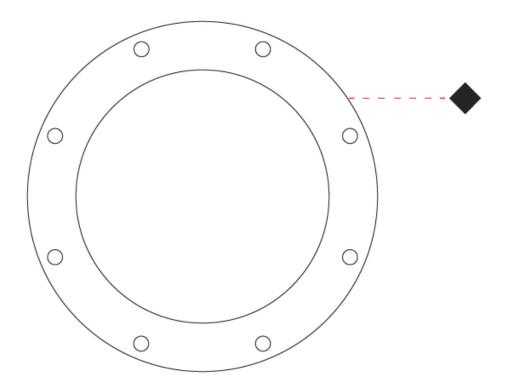






E9I318-

PROJECT	
ТҮРЕ	
SPECIFIER	
QUANTITY	
DATE	







E91635-

base number Lens

Options

1.To build a product code in our configurator select the specify button on the base model # product page

2. To build a manual product code on this datasheet choose from the options listed below in blue font and add the suffix to the base model #

GENERAL

Series: Grande Brand: Platek Division: Exterior Mounting Type: Recessed Mounting Location: In-Ground Subcategory: Drive Over

PHYSICAL Shape: Round Diameter (mm): 250 Diameter (in): 9 13/16 Height (mm): 435 Height (in): 17 1/8 Light Distribution: Direct Weight (kg): 8.1 Weight (lbs): 17.86 Load Resistance (kg): 4500 Load Resistance (lbs): 9920 Installation Requirement: Installation in sleeve set in concrete with a 20-30 cm gravel drain bed Diffuser: Clear tempered glass Fixture Finish: BLK

ELECTRICAL

Fixture Material: Aluminum Die Cast

Lamp Type: LED Input Wattage (W): 49 Total Output Wattage (W): 49 Dimming: Non-Dimmable Control Gear: DMX Driver Included: No Driver Location: Remote Input Voltage (V): 120 - 277

LED

Number of LEDs: 24 Color Temperature (°K): RGBW Efficiency (%): 0.995 Lamp Life (hrs): 60000 Special LEDs offerings: RGBW

OPTICAL

Optic°: 9 / 28 / 45 / ELL

RATINGS AND CERTIFICATIONS

Certified By: Certified for North American Standards IP rating: IP68 (for permanent submersion 2m)

IK Rating: IK10

PROJECT TYPE SPECIFIER QUANTITY DATE







E9I635-

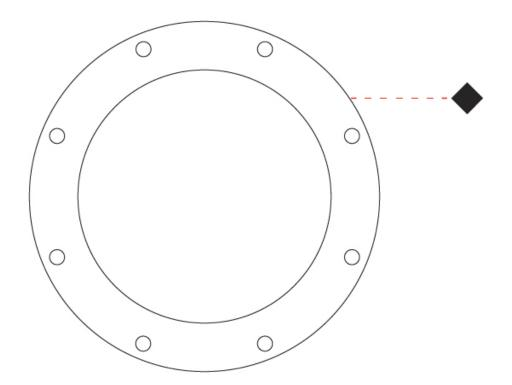
PROJECT

TYPE

SPECIFIER

QUANTITY

DATE







GRANDE

PROJECT			
TYPE			
SPECIFIER			
QUANTITY			
DATE			

Fixture Finish



Digital: Not all screens are calibrated the same, and therefore, colors will appear differently between screens. **Physical:** When texture is involved, there will be variations in color, character and tone within a product series and between product families.





GRANDE

PROJECT
TYPE
SPECIFIER
QUANTITY
DATE

LEGEND

					T
<u></u>	floor-mounted	¥	pivotable	⊛	special LED (upon request) RGB, RGBW, tunable, gold+, meat+, art+, fashion+
7	wall and ceiling: recessed and surface mounted	S	rotating	0	warm dim / natural dimming LED
\uparrow	ceiling-mounted and wall-mounted	X	illuminate tilted	0	rechargeable battery powered
\rightarrow	wall-mounted	I	color of suspension cable	THOSE THOSE	fixture with natural vivid LED (upon request)
Y	omni-directional light distribution		length of suspension cable	CRI	color rendering index
lack	direct light distribution		reflector degree selection	(K)	color temperature
X	direct/indirect light distribution	s s	super spot	(LM)	lumen (luminous flux)
Y	indirect light distribution	*	lens	₩	efficacy (lumens per watt)
	asymmetric light distribution	8	lens pack	UGR	Unified Glare Rating (UGR) range from 5-40
X	aura light distribution	0	shine ring	*	marine grade (AISI 316 stainless steel)
R	round wall or ceiling cut-out	0	integrated shine ring with diffuser	3	walk on
\Box	square wall or ceiling cut-out	Ċ	free individual colors 01-29	②	drive on
£	the supplied jig specifies the cutout dimensions	C	individual colors: 00 (free of charge), 01-25 (extra charge)	OSC	Dark Sky Compliance
d •+D	minimum distance (meters) lamp - object	♦	luminaire part to be colored (F1)	Ġ	Americans with Disabilities Act (less than 4" off the wall located between 27"-84" from floor)
\pm	recessed depth		luminaire part to be colored (F2)		lamp protected against explosion
<u></u>	ceiling thickness in mm		luminaire part to be colored (F3)		blown glass using traditional methods by master glass blower
1	ceiling thickness selection		luminaire part to be colored (F4)	♦ ®	acoustic material
	dimmable DP (phase), DV (0-10V), DD (dali), DS (step-dim)		luminaire part to be colored (F5)		protection class I, protection insulation
Civaco	included or excluded LED driver/transformer/ control gear	•	color of 3-circuit adaptor		protection class II, protection insulation
8	separately switchable	\odot	indirect diffuser	. @	ETL Certified to UL and CSA Standards
9	sensor	0	direct diffuser	c (U) us	UL Certified to UL and CSA Standards
	remote control	0	ball-proof (upon request)	(II)	CSA Certified to UL and CSA Standards
9	available upon request	9	accessory	\mathbf{Z}	Certified for North American Standards

IP RATING

IP20	protected against ingress of solid bodies greater than 12.5mm (finger)
IP33	protected against ingress of solid bodies greater than 2.5mm protected against sprays of water up to 60 degrees from the vertical (rain)
IP40	protected against ingress of solid bodies greater than 1mm (wire) no protection against the ingress of moisture
IP43	protected against ingress of solid bodies greater than 1mm (wire) protected against sprays of water up to 60 degrees from the vertical (rain)
IP44	protected against ingress of solid bodies greater than 1mm (wire) protected against water splashed from all directions
IP54	protected against limited ingress of dust (wet rooms/covered outdoor areas) protected against water splashed from all directions
IP65	protected against ingress of dust protected against jets of water
IP66	protected against ingress of dust protected against powerful jets of water or heavy seas
IP67	protected against ingress of dust protected against immersion of water between 15cm - 1m for 30 minutes
IP68	protected against ingress of dust protected against immersion of water under pressure for long periods

IK RATING

above the surface)

IK02	above the surface)
IK03	protected against 0.35 joules impact (equivalent to 0.25kg mass dropped from 140mm above the surface)
IK04	protected against 0.5 joules impact (equivalent to 0.25kg mass dropped from 200mm above the surface) $$
IK05	protected against 0.7 joules impact (equivalent to 0.25kg mass dropped from 280mm above the surface)
IKO6	protected against 1 joules impact (equivalent to 0.25kg mass dropped from 400mm above the surface)
IK07	protected against 2 joules impact (equivalent to 0.5kg mass dropped from 400mm above the surface) $$
IK08	protected against 5 joules impact (equivalent to 1.7kg mass dropped from 300mm above the surface) $$
IK09	protected against 10 joules impact (equivalent to 5.0kg mass dropped from 200mm above the surface)

protected against 20 joules impact (equivalent to 5.0kg mass dropped from 400mm above the surface)

protected against 0.14 joules impact (equivalent to 0.25kg mass dropped from 56mm

protected against 0.2 joules impact (equivalent to 0.25kg mass dropped from 80mm