

## D132003-

base number

1.To build a produc	t code in our	configurator	select the	specify	button o	1
the base model # pi	oduct page					

2. To build a manual product code on this datasheet choose from the options listed below in blue font and add the suffix to the base model #

# GENERAI

GENERAL	
Series: HUE	
Brand: Knikerboker	
Division: Design	
Mounting Type: Surface	
Mounting Location: Ceiling	
Subcategory: Downlight	

#### PHYSICAL Change Culindor

Shape: Cylinder
Diameter (mm): 80
Diameter (in): 3 ½
Height (mm): 150
Height (in): 5 $\frac{7}{8}$
Links Distribution Direct

Light Distribution: Direct

Fixture Finish: EWH / EBK / MAN / COF / PRD/ SLF / GLF / CLF / BRL / EWS / EWG / EWC / EWR / EBS / EBG / EBC / EBC / EBB / MAS / MAD / MAC / MAB / COS / CGO / CCL / CBL / PRS / PRG / PRC / PRB

Fixture Material: Metal

### ELECTRICAL

ELECTRICAL	
Number of Lamps: 1	
Lamp Type: LED Retrofit	
Lamp Shape: MR16	
Bulb Included: Bulb Not Included	
Max. Wattage Per Lamp (W): 8	
Lamp Base: GU10	
Input Voltage (V): 120	


### LED

# OPTICAL

### **RATINGS AND CERTIFICATIONS**

Certified By: Certified for North American Standards

IP rating: IP20






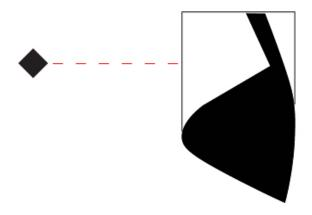






D132003-







# **ZANEEN**<sub>®</sub>

# **HUE SURFACE**

## D132009-

base number

1.To build a product code in	our configurato	r select the specify	/ button or
the base model # product pa	ge		

2. To build a manual product code on this datasheet choose from the options listed below in blue font and add the suffix to the base model #

### **GENERAL**

Series: HUE	
Brand: Knikerboker	
Division: Design	
Mounting Type: Surface	
Mounting Location: Ceiling	
Subcategory: Downlight	

### PHYSICAL

Shape: Cylinder	
Diameter (mm): 120	
Diameter (in): 4 <sup>3</sup> / <sub>4</sub>	
Height (mm): 210	
Height (in): 8 1/4	
Light Distribution: Direct	

Fixture Finish: EWH / EBK / MAN / COF / PRD/ SLF / GLF / CLF / BRL / EWS / EWG / EWC / EWR / EBS / EBG / EBC / EBB / MAS / MAD / MAC / MAB / COS / CGO / CCL / CBL / PRS / PRG / PRC / PRB

Fixture Material: Metal

### **ELECTRICAL**

LEECTRICAL
Number of Lamps: 1
Lamp Type: LED Retrofit
Lamp Shape: MR16
Bulb Included: Bulb Not Included
Max. Wattage Per Lamp (W): 8
Lamp Base: GU10
Input Voltage (V): 120


### LED

# OPTICAL

### RATINGS AND CERTIFICATIONS

Certified By: Certified for North American Standards

IP rating: IP20







210mm 8 1/4"

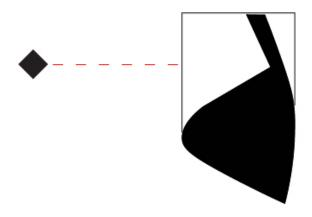
120mm 4 <sup>3</sup>/<sub>4</sub>"





D132009-







# **ZANEEN**<sub>®</sub>

# **HUE SURFACE**

## D133013-

base number

1.To build a product cod	le in our configurator	select the specif	y button oi
the base model # produ	ct page		

2. To build a manual product code on this datasheet choose from the options listed below in blue font and add the suffix to the base model #

### **GENERAL**

Series: HUE	
Brand: Knikerboker	
Division: Design	
Mounting Type: Surface	
Mounting Location: Wall	

### **PHYSICAL**

Shape: Cylinder	
Diameter (mm): 120	
Diameter (in): 4 <sup>3</sup> / <sub>4</sub>	
Height (mm): 540	
Height (in): 21 1/4	
Extension (mm): 156	
Extension (in): 6 1/8	

Light Distribution: Direct / Indirect

Fixture Finish: EWH / EBK / MAN / COF / PRD/ SLF / GLF / CLF / BRL / EWS / EWG / EWC / EWR / EBS / EBG / EBC / EBB / MAS / MAD / MAC / MAB / COS / CGO / CCL / CBL / PRS / PRG / PRC / PRB

Fixture Material: Metal

## ELECTRICAL

ELECTRICAL
Number of Lamps: 2
Lamp Type: LED Retrofit
Lamp Shape: MR16
Bulb Included: Bulb Not Included
Max. Wattage Per Lamp (W): 8
Lamp Base: GU10
Input Voltage (V): 120


### LED

### OPTICAL

## **RATINGS AND CERTIFICATIONS**

Certified By: Certified for North American Standards

IP rating: IP20







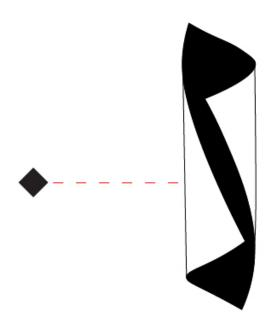






D133013-









## HUE

COLOR FINISH CHART

PROJECT		
TYPE		
SPECIFIER		
QUANTITY		
DATE		

#### **Fixture Finish**













































**Digital:** Not all screens are calibrated the same, and therefore, colors will appear differently between screens. **Physical:** When texture is involved, there will be variations in color, character and tone within a product series and between product families.



# HUE

PROJECT
TYPE
SPECIFIER
QUANTITY
DATE

# **LEGEND**

=	loor-mounted				
	CALL THE CALL	¥	pivotable	⊛	special LED (upon request) RGB, RGBW, tunable, gold+, meat+, art+, fashion+
× 1	vall and ceiling: recessed and surface mounted	S	rotating	0	warm dim / natural dimming LED
↑ ce	eiling-mounted and wall-mounted	Œ	illuminate tilted	0	rechargeable battery powered
→  w	vall-mounted	I	color of suspension cable	THEO	fixture with natural vivid LED (upon request)
or	omni-directional light distribution	<b>←···</b>	length of suspension cable	CRI	color rendering index
di	lirect light distribution	D	reflector degree selection	(K)	color temperature
di	lirect/indirect light distribution	s s	super spot	( <u>A</u>	lumen (luminous flux)
in	ndirect light distribution	*	lens	<b>₹</b>	efficacy (lumens per watt)
as	symmetric light distribution	8	lens pack	UGR	Unified Glare Rating (UGR) range from 5-40
au	ura light distribution	0	shine ring	€	marine grade (AISI 316 stainless steel)
<b>₯</b> ro	ound wall or ceiling cut-out	$\odot$	integrated shine ring with diffuser	3	walk on
Sc	quare wall or ceiling cut-out		free individual colors 01-29	<b>②</b>	drive on
ද <b>ි</b> දු th	he supplied jig specifies the cutout dimensions	C	individual colors: 00 (free of charge), 01-25 (extra charge)	DSC	Dark Sky Compliance
d•₊+ m	ninimum distance (meters) lamp - object	<b>♦</b>	luminaire part to be colored (F1)	Ġ	Americans with Disabilities Act (less than 4" off the wall located between 27"-84" from floor)
<u></u> re	ecessed depth	lack	luminaire part to be colored (F2)		lamp protected against explosion
<b>‡</b> ce	eiling thickness in mm	•	luminaire part to be colored (F3)		blown glass using traditional methods by master glass blower
1 ce	eiling thickness selection		luminaire part to be colored (F4)		acoustic material
== (st	limmable DP (phase), DV (0-10V), DD (dali), DS step-dim)		luminaire part to be colored (F5)		protection class I, protection insulation
in cc	ncluded or excluded LED driver/transformer/ ontrol gear	•	color of 3-circuit adaptor		protection class II, protection insulation
රි se	eparately switchable	$\odot$	indirect diffuser	. <b>(11)</b>	ETL Certified to UL and CSA Standards
•் $y$ se	ensor	0	direct diffuser	շ <b>(</b> Մ) տ	UL Certified to UL and CSA Standards
[ re	emote control	0	ball-proof (upon request)	<b>(II</b> )	CSA Certified to UL and CSA Standards
<b>)</b> av	vailable upon request	9	accessory	$(\mathbf{Z})$	Certified for North American Standards

## **IP RATING**

IP20	protected against ingress of solid bodies greater than 12.5mm (finger)
IP33	protected against ingress of solid bodies greater than 2.5mm protected against sprays of water up to 60 degrees from the vertical (rain)
IP40	protected against ingress of solid bodies greater than 1mm (wire) no protection against the ingress of moisture
IP43	protected against ingress of solid bodies greater than 1mm (wire) protected against sprays of water up to 60 degrees from the vertical (rain)
[P44]	protected against ingress of solid bodies greater than 1mm (wire) protected against water splashed from all directions
IP54	protected against limited ingress of dust (wet rooms/covered outdoor areas) protected against water splashed from all directions
IP65	protected against ingress of dust protected against jets of water
IP66	protected against ingress of dust protected against powerful jets of water or heavy seas
IP67	protected against ingress of dust protected against immersion of water between 15cm - 1m for 30 minutes
IP68	protected against ingress of dust protected against immersion of water under pressure for long periods

## **IK RATING**

above the surface)

IK02	protected against 0.2 joules impact (equivalent to 0.25kg mass dropped from 80mm above the surface)
<b>ІКОЗ</b>	protected against 0.35 joules impact (equivalent to 0.25kg mass dropped from 140mm above the surface)
IK04	protected against 0.5 joules impact (equivalent to 0.25kg mass dropped from 200mm above the surface)
IK05	protected against 0.7 joules impact (equivalent to 0.25kg mass dropped from 280mm above the surface)
IK06	protected against 1 joules impact (equivalent to 0.25kg mass dropped from 400mm above the surface)
IK07	protected against 2 joules impact (equivalent to 0.5kg mass dropped from 400mm above the surface) $$
IKOB	protected against 5 joules impact (equivalent to 1.7kg mass dropped from 300mm above the surface)
IK09	protected against 10 joules impact (equivalent to 5.0kg mass dropped from 200mm above the surface)

protected against 20 joules impact (equivalent to 5.0kg mass dropped from 400mm above the surface)

protected against 0.14 joules impact (equivalent to 0.25kg mass dropped from 56mm