HAUL TRACK

D96070-

base number

Finish Options

 $1. To \ build\ a\ product\ code\ in\ our\ configurator\ select\ the\ specify\ button\ on\ the\ base\ model\ \#\ product\ page$

2. To build a manual product code on this datasheet choose from the options listed below in blue font and add the suffix to the base model #

GENERAL

Series: Haul	
Brand: Milan	
Division: Design	
Mounting Type: Track	
Mounting Location: Ceiling	
Subcategory: Spots	

Mounting Location: Ceiling
Subcategory: Spots
PHYSICAL
Shape: Cylinder
Diameter (mm): 40
Diameter (in): 1 $^{9}\!\!/_{16}$
Height (mm): 203
Height (in): 8
Max. Overall Height (mm): 1300
Max. Overall Height (in): 51 $\frac{3}{16}$
Light Distribution: Direct
Fixture Finish: MWL / MBQ
Fixture Material: Extruded Aluminum
FLECTRICAL

ELECTRICAL

Lamp Type: LED	
Input Wattage (W): 5	
Dimming: Electronic Low Voltage Dimming	
Input Voltage (V): 120Vac Direct Line	

LED

Number of LEDs: 1	
Color Temperature (°K): 3000	
Max. Delivered Lumen (lm): 500	
CRI: >90 CRI	
Lamp Life (hrs): 50000	

OPTICAL

Reflector*: 35		
Beam Angle: 35		


Certified By: Certified for North American Standards

RATINGS AND CERTIFICATIONS

į	IP rating: IP20

PROJECT	
TYPE	
SPECIFIER	
QUANTITY	
DATE	



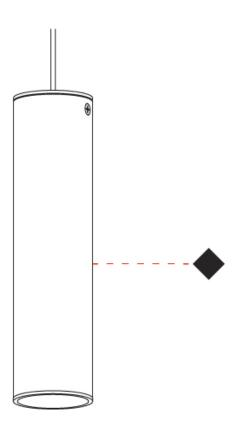






D96070-

PROJECT	
YPE	
PECIFIER	
QUANTITY	
ATE	_





HAUL TRACK

D96071-

base number

Options

1.To build a product code in our configurator select the specify button on the base model # product page

2. To build a manual product code on this datasheet choose from the options listed below in blue font and add the suffix to the base model #

GENERAL

_	
Se	eries: Haul
В	rand: Milan
D	ivision: Design
М	ounting Type: Track
М	ounting Location: Ceiling
Sı	ubcategory: Spots

PHYSICAL	
Shape: Cylinder	
Diameter (mm): 55	
Diameter (in): 2 ³ / ₁₆	
Height (mm): 203	
Height (in): 8	
Max. Overall Height (mm): 1300	
Max. Overall Height (in): 51 $\frac{3}{16}$	
Light Distribution: Direct	
Fixture Finish: MWL / MBQ	
Fixture Material: Extruded Aluminum	

ELECTRICAL

Lamp Type: LED
Input Wattage (W): 7
Dimming: Electronic Low Voltage Dimming
Input Voltage (V): 120Vac Direct Line

LED

Number of LEDs: 1	
Color Temperature (°K): 3000	
Max. Delivered Lumen (lm): 665	
CRI: >90 CRI	
Lamp Life (hrs): 50000	


OPTICAL

Reflector°: 35	
Beam Angle: 35	

RATINGS AND CERTIFICATIONS

Certified By: Certified for North American Standards	
IP rating: IP20	

IP rating: IP20





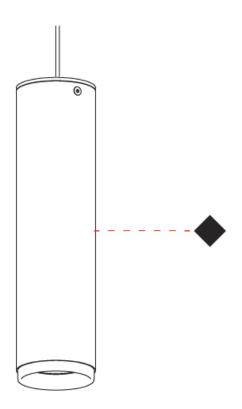






D96071-

PROJECT
TYPE
SPECIFIER
QUANTITY
DATE





HAUL TRACK

D96072-

base number

Options

1.To build a product code in our configurator select the specify button on the base model # product page

2. To build a manual product code on this datasheet choose from the options listed below in blue font and add the suffix to the base model #

GENERAL

Series: Haul	
Brand: Milan	
Division: Design	
Mounting Type: Track	
Mounting Location: Ceiling	
Subcategory: Spots	

Subcategory: Spots
PHYSICAL
Shape: Cylinder
Diameter (mm): 40
Diameter (in): 1 ⁹ / ₁₆
Height (mm): 203
Height (in): 8
Max. Overall Height (mm): 1300
Max. Overall Height (in): 51 $\frac{3}{16}$
Light Distribution: Direct
Fixture Finish: MWL / MBQ
Fixture Material: Extruded Aluminum

Fixture Material: Extruded Aluminum	
ELECTRICAL	
Lamp Type: LED	
Input Wattage (W): 5	
Dimming: Electronic Low Voltage Dimming	
Input Voltage (V): 120Vac Direct Line	
LED	
Color Temperature (°K): 3000	
Max. Delivered Lumen (lm): 500	
CRI: >90 CRI	
Lamp Life (hrs): 50000	
OPTICAL	

Reflector°: 35 Beam Angle: 35

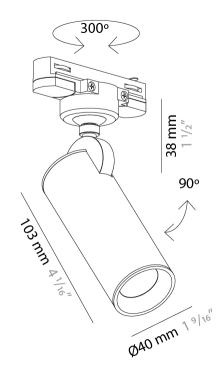
RATINGS AND CERTIFICATIONS

Certified By: Certified for North American Standards

IP rating: IP20





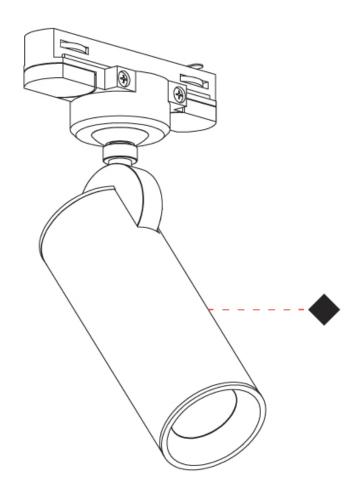






D96072-

PROJECT	
TYPE	
SPECIFIER	_
QUANTITY	_
DATE	





HAUL TRACK

D96073-

base number

Options

 $1. To \ build\ a\ product\ code\ in\ our\ configurator\ select\ the\ specify\ button\ on\ the\ base\ model\ \#\ product\ page$

2. To build a manual product code on this datasheet choose from the options listed below in blue font and add the suffix to the base model #

GENERAL

Series: Haul	
Brand: Milan	
Division: Design	
Mounting Type: Track	
Mounting Location: Ceiling	
Subcategory: Spots	

PHYSICAL

FHISICAL
Shape: Cylinder
Diameter (mm): 55
Diameter (in): 2 ½
Height (mm): 203
Height (in): 8
Max. Overall Height (mm): 1300
Max. Overall Height (in): 51 $\frac{3}{16}$
Light Distribution: Direct
Fixture Finish: MWL / MBQ
Fixture Material: Extruded Aluminum

ELECTRICAL

Lamp Type: LED
Input Wattage (W): 7
Dimming: Electronic Low Voltage Dimming
Input Voltage (V): 120Vac Direct Line

LED

Number of LEDs: 1	
Color Temperature (°K): 3000	
Max. Delivered Lumen (lm): 665	
CRI: >90 CRI	
Lamp Life (hrs): 50000	

OPTICAL

Reflector: 35		
Beam Angle: 35		

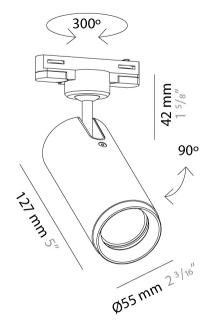
RATINGS AND CERTIFICATIONS Certified By: Certified for North American Standards

Certified by. Certified for North American Standards
IP rating: IP20

ΙP	rating:	IP20





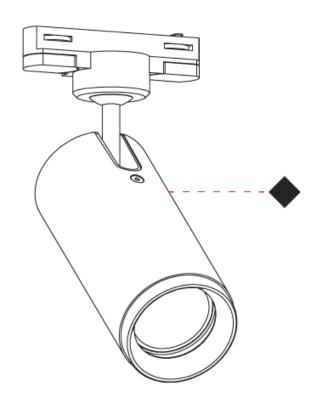






D96073-

PROJECT
ГҮРЕ
SPECIFIER
QUANTITY
DATE







HAUL

PROJECT	
TYPE	
SPECIFIER	
QUANTITY	
DATE	

Fixture Finish

Matte White Lacquer - MWL



Digital: Not all screens are calibrated the same, and therefore, colors will appear differently between screens. **Physical:** When texture is involved, there will be variations in color, character and tone within a product series and between product families.





HAUL

	PROJECT
	ТҮРЕ
	SPECIFIER
	QUANTITY
	DATE
	QUANTITY

LEGEND

F e I		T			
<u></u>	floor-mounted	¥	pivotable	⊛	special LED (upon request) RGB, RGBW, tunable, gold+, meat+, art+, fashion+
7	wall and ceiling: recessed and surface mounted	C	rotating	0	warm dim / natural dimming LED
\uparrow	ceiling-mounted and wall-mounted	Œ	illuminate tilted	0	rechargeable battery powered
\rightarrow	wall-mounted	I	color of suspension cable		fixture with natural vivid LED (upon request)
Y	omni-directional light distribution	1	length of suspension cable	CRI	color rendering index
	direct light distribution		reflector degree selection	(K)	color temperature
	direct/indirect light distribution	s s	super spot	LM	lumen (luminous flux)
Y	indirect light distribution	术	lens	₩)	efficacy (lumens per watt)
	asymmetric light distribution	8	lens pack	UGR	Unified Glare Rating (UGR) range from 5-40
	aura light distribution	0	shine ring	*	marine grade (AISI 316 stainless steel)
R	round wall or ceiling cut-out	0	integrated shine ring with diffuser	3	walk on
Z)	square wall or ceiling cut-out		free individual colors 01-29	②	drive on
4	the supplied jig specifies the cutout dimensions	Ĉ	individual colors: 00 (free of charge), 01-25 (extra charge)	DSC	Dark Sky Compliance
□ **	minimum distance (meters) lamp - object	•	luminaire part to be colored (F1)	Ġ	Americans with Disabilities Act (less than 4" off the wall located between 27"-84" from floor)
$\hat{\pm}$	recessed depth		luminaire part to be colored (F2)		lamp protected against explosion
1	ceiling thickness in mm		luminaire part to be colored (F3)		blown glass using traditional methods by master glass blower
1	ceiling thickness selection		luminaire part to be colored (F4)	● ⑨	100
	dimmable DP (phase), DV (0-10V), DD (dali), DS (step-dim)	•	luminaire part to be colored (F5)		protection class I, protection insulation
<u>جه</u>	included or excluded LED driver/transformer/ control gear	•	color of 3-circuit adaptor		protection class II, protection insulation
8	separately switchable	\odot	indirect diffuser	. (1)	ETL Certified to UL and CSA Standards
9	sensor	0	direct diffuser	շ (Մ) սո	UL Certified to UL and CSA Standards
	remote control	1	ball-proof (upon request)	® :	CSA Certified to UL and CSA Standards
J	available upon request	O	accessory	②	Certified for North American Standards

IP RATING

IP20	protected against ingress of solid bodies greater than 12.5mm (finger)
IP33	protected against ingress of solid bodies greater than 2.5mm protected against sprays of water up to 60 degrees from the vertical (rain)
IP40	protected against ingress of solid bodies greater than 1mm (wire) no protection against the ingress of moisture
IP43	protected against ingress of solid bodies greater than 1mm (wire) protected against sprays of water up to 60 degrees from the vertical (rain)
IP44	protected against ingress of solid bodies greater than 1mm (wire) protected against water splashed from all directions
IP54	protected against limited ingress of dust (wet rooms/covered outdoor areas) protected against water splashed from all directions
IP65	protected against ingress of dust protected against jets of water
IP66	protected against ingress of dust protected against powerful jets of water or heavy seas
IP67	protected against ingress of dust protected against immersion of water between 15cm - 1m for 30 minutes
IP68	protected against ingress of dust protected against immersion of water under pressure for long periods

IK RATING

above the surface)

IK02	above the surface)
IK03	protected against 0.35 joules impact (equivalent to 0.25kg mass dropped from 140mm above the surface)
IK04	protected against 0.5 joules impact (equivalent to 0.25kg mass dropped from 200mm above the surface)
IK05	protected against 0.7 joules impact (equivalent to 0.25kg mass dropped from 280mm above the surface)
IKO6	protected against 1 joules impact (equivalent to 0.25kg mass dropped from 400mm above the surface)
IK07	protected against 2 joules impact (equivalent to 0.5kg mass dropped from 400mm above the surface) $$
IKOB	protected against 5 joules impact (equivalent to 1.7kg mass dropped from 300mm above the surface) $$
IK09	protected against 10 joules impact (equivalent to 5.0kg mass dropped from 200mm above the surface)

protected against 20 joules impact (equivalent to 5.0kg mass dropped from 400mm above the surface)

protected against 0.14 joules impact (equivalent to 0.25kg mass dropped from 56mm

protected against 0.2 joules impact (equivalent to 0.25kg mass dropped from 80mm