IDAHO 100 RECESSED

A35680-		-	-	-		
base number	LED	Color	Finishes	Diffuser	_	
	Dimming	Temperature	(Diamond)	Ontions		

1.To build a product code in our configurator select the specify button on the base model # product page

2. To build a manual product code on this datasheet choose from the options listed below in blue font and add the suffix to the base model #

GENERAL

Series: Idaho	
Subseries: Idaho 100	
Brand: Prolicht	
Division: Architectural	
Mounting Type: Recessed	
Mounting Location: Ceiling	
Subcategory: Profile	

Division: Architectural
Mounting Type: Recessed
Mounting Location: Ceiling
Subcategory: Profile
PHYSICAL
Shape: Rectangle
Length (mm): 900
Length (in): 35 1/16
Width (mm): 118
Width (in): 4 ⁵ / ₈
Height (mm): 90
Height (in): $3\frac{9}{16}$
Ceiling Thickness (mm): 10 / 12.5 / 15 / 25 / 30
Ceiling Thickness (in): 3/8 or 1/2 or 9/16 or 1 or 1 3/16
Min. Recessing Depth (mm): 145
Min. Recessing Depth (in): 5 11/16
Light Distribution: Direct
Weight (kg): 4.362
Weight (lbs): 9.6
Diffuser: PMMA - Opal or Micro-Prism
Fixture Finish: ANA / SSR / BKV / CWI / CRY / HAB /MSR / UFT / ITA / RUA

MEY / GOH / GUM / CHC / COM / ABZ / JAG / OBR / MOS / ROR Fixture Material: Aluminum

Cut-out Measurements: 890mm / 35 1/16" x 107mm / 4 3/16"

OGR / FTG / MYG / RWR / LOD / PUS / FRO / FUP / KIA / POP / BLS / SPG /


ELECTRICAL


Lamp Type: LED (Zhaga Standard)
Input Wattage (W): 15
Total Output Wattage (W): 12
Dimming: Non-Dimming / Phase Dimming (120Vac only) / 0-10V Dimming
Driver Included: Yes
Driver Location: Integrated
Driver Type: Constant Current - 120 / 277Vac
Driver Class: Class 2
Input Voltage (V): 120 - 277
Constant Current (MA): 350
LED

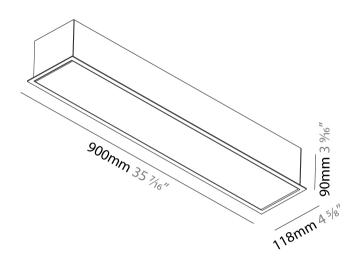
LED	
Color Temperature (°K): 3000 / 3500 / 4000	
Nominal Lumen (lm): 1510 / 1568 / 1600	
CRI: >80 CRI	
Lamp Life (hrs): 50000	

OPTICAL

RATINGS AND CERTIFICATIONS







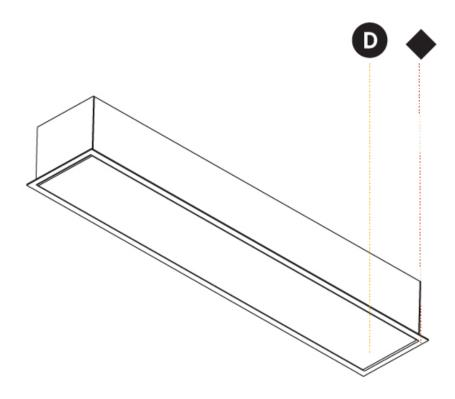




A35680-

PROJECT
TYPE

SPECIFIER
QUANTITY
DATE





IDAHO 100 RECESSED

A35681	-	-	-	-	
base number	LED	Color	Finishes	Diffuser	_
	Dimming	Temperature	(Diamond)	Ontions	

1.To build a product code in our configurator select the specify button on the base model # product page

2. To build a manual product code on this datasheet choose from the options listed below in blue font and add the suffix to the base model #

GENERAL

Series: Idaho	
Subseries: Idaho 100	
Brand: Prolicht	
Division: Architectural	
Mounting Type: Recessed	
Mounting Location: Ceiling	
Subcategory: Profile	

Division: Architectural
Mounting Type: Recessed
Mounting Location: Ceiling
Subcategory: Profile
PHYSICAL
Shape: Rectangle
Length (mm): 1180
Length (in): 46 ⁷ / ₁₆
Width (mm): 118
Width (in): 4 ⁵ / ₈
Height (mm): 90
Height (in): 3 ⁹ / ₁₆
Ceiling Thickness (mm): 10 / 12.5 / 15 / 25 / 30
Ceiling Thickness (in): 3/8 or 1/2 or 9/16 or 1 or 1 3/16
Min. Recessing Depth (mm): 145
Min. Recessing Depth (in): 5 11/16
Light Distribution: Direct
Weight (kg): 5.556
Weight (lbs): 12.22
Diffuser: PMMA - Opal or Micro-Prism
Fixture Finish: ANA / SSR / BKV / CWI / CRY / HAB /MSR / UFT / ITA / RUA / OGR / FTG / MYG / RWR / LOD / PUS / FRO / FUP / KIA / POP / BLS / SPG /

Fixture Material: Aluminum

Cut-out Measurements: 1170mm / 46 1/16" x 107mm / 4 3/16"

MEY / GOH / GUM / CHC / COM / ABZ / JAG / OBR / MOS / ROR


ELECTRICAL


ELECTRICAL
Lamp Type: LED (Zhaga Standard)
Input Wattage (W): 20
Total Output Wattage (W): 16
Dimming: Non-Dimming / Phase Dimming (120Vac only) / 0-10V
Dimming
Driver Included: Yes
Driver Location: Integrated
Driver Type: Constant Current - 120 / 277Vac
Driver Class: Class 2
Input Voltage (V): 120 - 277
Constant Current (MA): 350
LED

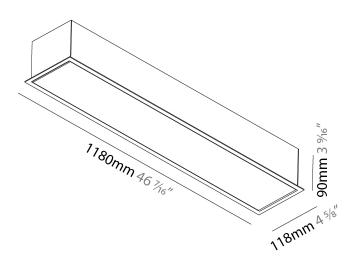
Color Temperature (°K): 3000 / 3500 / 4000 Max. Delivered Lumen (lm): 2010 / 2087 / 2130 CRI: >80 CRI Lamp Life (hrs): 50000

OPTICAL

RATINGS AND CERTIFICATIONS





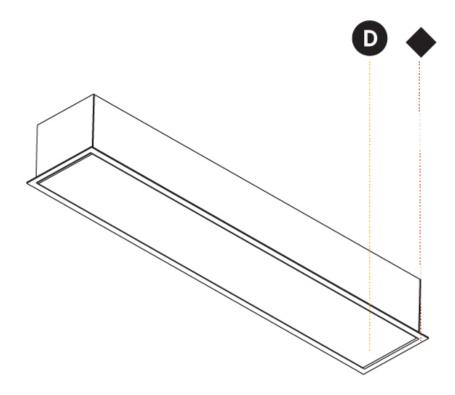






A35681-

PROJECT	
ТҮРЕ	
SPECIFIER	
QUANTITY	
DATE	





IDAHO 100 RECESSED

A35682	-		-	-	
base number	LED	Color	Finishes	Diffuser	
	Dimming	Temperature	(Diamond)	Ontions	

1.To build a product code in our configurator select the specify button on the base model # product page

2. To build a manual product code on this datasheet choose from the options listed below in blue font and add the suffix to the base model #

GENERAL

Series: Idaho	
Subseries: Idaho 100	
Brand: Prolicht	
Division: Architectural	
Mounting Type: Recessed	
Mounting Location: Ceiling	
Subcategory: Profile	

Division: Architectural Mounting Type: Recessed Mounting Location: Ceiling Subcategory: Profile PHYSICAL Shape: Rectangle Length (mm): 1460 Length (in): 57 ½ Width (mm): 118 Width (in): 4 ½ Height (mm): 90 Height (in): 3 ½ Ceiling Thickness (mm): 10 / 12.5 / 15 / 25 / 30 Ceiling Thickness (in): 3/8 or 1/2 or 9/16 or 1 or 1 3/16 Min. Recessing Depth (mm): 145 Min. Recessing Depth (in): 5 ½ Light Distribution: Direct Weight (kg): 6.771 Weight (lbs): 14.90 Diffuser: PMMA - Opal or Micro-Prism
Mounting Location: Ceiling Subcategory: Profile PHYSICAL Shape: Rectangle Length (mm): 1460 Length (in): $57\frac{1}{2}$ Width (mm): 118 Width (in): $4\frac{5}{8}$ Height (mm): 90 Height (in): $3\frac{9}{16}$ Ceiling Thickness (mm): $10 / 12.5 / 15 / 25 / 30$ Ceiling Thickness (in): $3/8$ or $1/2$ or $9/16$ or 1 or $13/16$ Min. Recessing Depth (in): $5\frac{11}{16}$ Light Distribution: Direct Weight (kg): 6.771
Subcategory: Profile PHYSICAL Shape: Rectangle Length (mm): 1460 Length (in): $57^{1}\frac{1}{2}$ Width (mm): 118 Width (in): $4^{5}\frac{5}{8}$ Height (mm): 90 Height (in): $3^{3}\frac{1}{16}$ Ceiling Thickness (mm): $10 / 12.5 / 15 / 25 / 30$ Ceiling Thickness (in): $3/8$ or $1/2$ or $9/16$ or 1 or $13/16$ Min. Recessing Depth (in): $5^{11}\frac{1}{16}$ Light Distribution: Direct Weight (kg): 6.771
PHYSICAL Shape: Rectangle Length (mm): 1460 Length (in): $57^{1}/_{2}$ Width (mm): 118 Width (in): $4^{5}/_{6}$ Height (mm): 90 Height (in): $3^{9}/_{16}$ Ceiling Thickness (mm): $10 / 12.5 / 15 / 25 / 30$ Ceiling Thickness (in): $3/8$ or $1/2$ or $9/16$ or 1 or $13/16$ Min. Recessing Depth (in): $5^{11}/_{16}$ Light Distribution: Direct Weight (kg): 6.771
Shape: Rectangle Length (mm): 1460 Length (in): $57^{1}/_{2}$ Width (mm): 118 Width (in): $4^{5}/_{8}$ Height (mm): 90 Height (in): $3^{9}/_{16}$ Ceiling Thickness (mm): $10 / 12.5 / 15 / 25 / 30$ Ceiling Thickness (in): $3/8$ or $1/2$ or $9/16$ or 1 or 1 $3/16$ Min. Recessing Depth (in): $5^{11}/_{16}$ Light Distribution: Direct Weight (kg): 6.771
Length (mm): 1460 Length (in): $57\frac{1}{2}$ Width (mm): 118 Width (in): $4\frac{5}{8}$ Height (in): 90 Min. Recessing Depth (in): 90 Min. Recessing Depth (in): 90 Min. Recessing Depth (in): 90 Light Distribution: Direct Weight (kg): 90 Weight (lbs): 90
Length (in): $57\frac{1}{2}$ Width (mm): 118 Width (in): $4\frac{5}{8}$ Height (mm): 90 Height (in): $3\frac{9}{16}$ Ceiling Thickness (mm): $10 / 12.5 / 15 / 25 / 30$ Ceiling Thickness (in): $3/8$ or $1/2$ or $9/16$ or 1 or $13/16$ Min. Recessing Depth (mm): 145 Min. Recessing Depth (in): $5\frac{11}{16}$ Light Distribution: Direct Weight (kg): 6.771
Width (mm): 118 Width (in): $4\frac{5}{8}$ Height (mm): 90 Height (in): $3\frac{9}{16}$ Ceiling Thickness (mm): $10/12.5/15/25/30$ Ceiling Thickness (in): $3/8$ or $1/2$ or $9/16$ or 1 or $13/16$ Min. Recessing Depth (mm): 145 Min. Recessing Depth (in): $5\frac{11}{16}$ Light Distribution: Direct Weight (kg): 6.771 Weight (lbs): 14.90
Width (in): $4\frac{5}{8}$ Height (mm): 90 Height (in): $3\frac{9}{16}$ Ceiling Thickness (mm): $10 / 12.5 / 15 / 25 / 30$ Ceiling Thickness (in): $3/8$ or $1/2$ or $9/16$ or 1 or 1 $3/16$ Min. Recessing Depth (mm): 145 Min. Recessing Depth (in): $5\frac{11}{16}$ Light Distribution: Direct Weight (kg): 6.771 Weight (lbs): 14.90
Height (mm): 90 Height (in): 3 ${}^{9}\!\!{}_{16}$ Ceiling Thickness (mm): 10 / 12.5 / 15 / 25 / 30 Ceiling Thickness (in): 3/8 or 1/2 or 9/16 or 1 or 1 3/16 Min. Recessing Depth (mm): 145 Min. Recessing Depth (in): 5 ${}^{11}\!\!{}_{16}$ Light Distribution: Direct Weight (kg): 6.771 Weight (lbs): 14.90
Height (in): $3\frac{9}{16}$ Ceiling Thickness (mm): $10 / 12.5 / 15 / 25 / 30$ Ceiling Thickness (in): $3/8$ or $1/2$ or $9/16$ or 1 or $13/16$ Min. Recessing Depth (mm): 145 Min. Recessing Depth (in): $5\frac{11}{16}$ Light Distribution: Direct Weight (kg): 6.771 Weight (lbs): 14.90
Ceiling Thickness (mm): 10 / 12.5 / 15 / 25 / 30 Ceiling Thickness (in): 3/8 or 1/2 or 9/16 or 1 or 1 3/16 Min. Recessing Depth (mm): 145 Min. Recessing Depth (in): 5 11/16 Light Distribution: Direct Weight (kg): 6.771 Weight (lbs): 14.90
Ceiling Thickness (in): 3/8 or 1/2 or 9/16 or 1 or 1 3/16 Min. Recessing Depth (mm): 145 Min. Recessing Depth (in): 5 11/16 Light Distribution: Direct Weight (kg): 6.771 Weight (lbs): 14.90
Min. Recessing Depth (mm): 145 Min. Recessing Depth (in): 5 11/16 Light Distribution: Direct Weight (kg): 6.771 Weight (lbs): 14.90
Min. Recessing Depth (in): 5 ¹¹ / ₁₆ Light Distribution: Direct Weight (kg): 6.771 Weight (lbs): 14.90
Light Distribution: Direct Weight (kg): 6.771 Weight (lbs): 14.90
Weight (kg): 6.771 Weight (lbs): 14.90
Weight (lbs): 14.90
Diffuser: PMMA - Onal or Micro-Prism
Shidociti Mark Oparot Micro I from
Fixture Finish: ANA / SSR / BKV / CWI / CRY / HAB /MSR / UFT / ITA / RUA / OGR / FTG / MYG / RWR / LOD / PUS / FRO / FUP / KIA / POP / BLS / SPG /

Fixture Material: Aluminum

Cut-out Measurements: 1450mm / 57 1/16" x 107mm / 4 3/16"

MEY / GOH / GUM / CHC / COM / ABZ / JAG / OBR / MOS / ROR

ELECTRICAL


Lamp Type: LED (Zhaga Standard) Input Wattage (W): 25 Total Output Wattage (W): 20 Dimming: Non-Dimming / Phase Dimming (120Vac only) / 0-10V Dimming Driver Included: Yes Driver Location: Integrated Driver Type: Constant Current - 120 / 277Vac Driver Class: Class 2 Input Voltage (V): 120 - 277 Constant Current (MA): 350

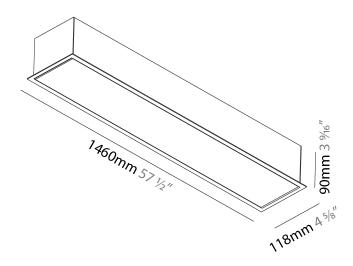
Color Temperature (°K): 3000 / 3500 / 4000 Max. Delivered Lumen (lm): 2520 / 2607 / 2660 CRI: >80 CRI Lamp Life (hrs): 50000

OPTICAL

RATINGS AND CERTIFICATIONS





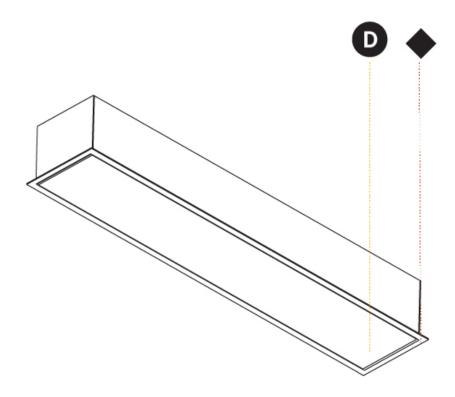






A35682-

PROJECT	
ТҮРЕ	
SPECIFIER	_
QUANTITY	_
DATE	





IDAHO 100 RECESSED

A35683-		
base mannber ==	 Color	 Diffuser

1.To build a product code in our configurator select the specify button on the base model # product page

2. To build a manual product code on this datasheet choose from the options listed below in blue font and add the suffix to the base model #

GENERAL

Series: Idaho	
Subseries: Idaho 100	
Brand: Prolicht	
Division: Architectural	
Mounting Type: Recessed	
Mounting Location: Ceiling	
Subcategory: Profile	

Division: Architectural
Mounting Type: Recessed
Mounting Location: Ceiling
Subcategory: Profile
PHYSICAL
Shape: Rectangle
Length (mm): 1740
Length (in): 68 ½
Width (mm): 118
Width (in): 4 ⁵ / ₈
Height (mm): 90
Height (in): 3 % 16
Ceiling Thickness (mm): 10 / 12.5 / 15 / 25 / 30
Ceiling Thickness (in): 3/8 or 1/2 or 9/16 or 1 or 1 3/16
Min. Recessing Depth (mm): 145
Min. Recessing Depth (in): 5 11/16
Light Distribution: Direct
Weight (kg): 8.078
Weight (lbs): 17.77
Diffuser: PMMA - Opal or Micro-Prism
Fixture Finish: ANA / SSR / BKV / CWI / CRY / HAB /MSR / UFT / ITA / RUA

MEY / GOH / GUM / CHC / COM / ABZ / JAG / OBR / MOS / ROR Fixture Material: Aluminum

Cut-out Measurements: 1730mm / 68 1/8" x 107mm / 4 3/16"

OGR / FTG / MYG / RWR / LOD / PUS / FRO / FUP / KIA / POP / BLS / SPG /

ELECTRICAL


Lamp Type: LED (Zhaga Standard) Input Wattage (W): 30 Total Output Wattage (W): 24 Dimming: Non-Dimming / Phase Dimming (120Vac only) / 0-10V Dimming Driver Included: Yes Driver Location: Integrated Driver Type: Constant Current - 120 / 277Vac Driver Class: Class 2 Input Voltage (V): 120 - 277 Constant Current (MA): 350

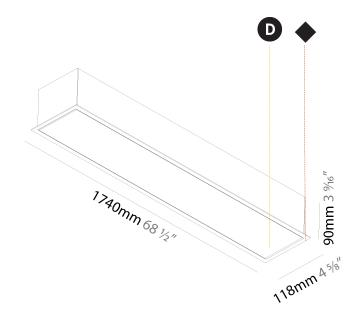
Color Temperature (°K): 3000 / 3500 / 4000 Max. Delivered Lumen (lm): 3020 / 3126 / 3190 CRI: >80 CRI Lamp Life (hrs): 50000

OPTICAL

RATINGS AND CERTIFICATIONS

PROJECT		
TYPE		
SPECIFIER		
QUANTITY		
DATE		













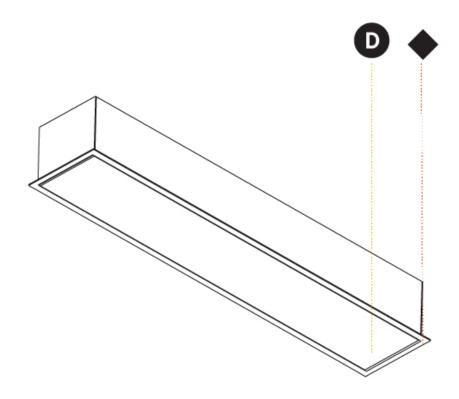






A35683-

PROJECT	
TYPE	
SPECIFIER	_
QUANTITY	_
DATE	





IDAHO 100 RECESSED

A35684	-	-	-	-
base number	LED	Color	Finishes	Diffuser
	Dimming	Temperature	(Diamond)	Options

1.To build a product code in our configurator select the specify button on the base model # product page

2. To build a manual product code on this datasheet choose from the options listed below in blue font and add the suffix to the base model #

GENERAL

Series: Idaho
Subseries: Idaho 100
Brand: Prolicht
Division: Architectural
Mounting Type: Recessed
Mounting Location: Ceiling
Subcategory: Profile

Mounting Location: Ceiling Subcategory: Profile PHYSICAL Shape: Rectangle Length (mm): 2020 Length (in): 79 1/2 Width (mm): 118 Width (in): 4 1/8 Height (mm): 90 Height (in): 3 % 16 Ceiling Thickness (mm): 10 / 12.5 / 15 / 25 / 30 Ceiling Thickness (in): 3/8 or 1/2 or 9/16 or 1 or 1 3/16 Min. Recessing Depth (mm): 145 Min. Recessing Depth (in): $5^{11}/_{16}$ Light Distribution: Direct Weight (kg): 9.296 Weight (lbs): 20.45

Diffuser: PMMA - Opal or Micro-Prism

Fixture Finish: ANA / SSR / BKV / CWI / CRY / HAB /MSR / UFT / ITA / RUA /

OGR / FTG / MYG / RWR / LOD / PUS / FRO / FUP / KIA / POP / BLS / SPG /
MEY / GOH / GUM / CHC / COM / ABZ / JAG / OBR / MOS / ROR

Fixture Material: Aluminum

Cut-out Measurements: 2010mm / 79 1/8" x 107mm / 4 3/16"

ELECTRICAL

Lamp Type: LED (Zhaga Standard)
Input Wattage (W): 35
Total Output Wattage (W): 28
Dimming: Non-Dimming / Phase Dimming (120Vac only) / 0-10V
Dimming
Driver Included: Yes
Driver Location: Integrated
Driver Type: Constant Current - 120 / 277Vac
Driver Class: Class 2
Input Voltage (V): 120 - 277
Constant Current (MA): 350

LED

Color Temperature (°K): 3000 / 3500 / 4000


Max. Delivered Lumen (lm): 3520 / 3646 / 3720


CRI: >80 CRI

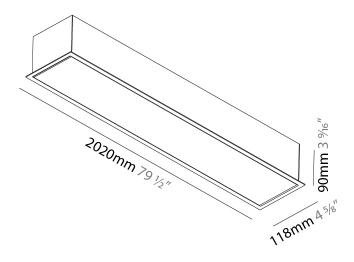
Lamp Life (hrs): 50000

OPTICAL

RATINGS AND CERTIFICATIONS











A35684-


PROJECT

TYPE

SPECIFIER

QUANTITY

DATE







IDAHO

COLOR FINISH CHART

PROJECT
TYPE
SPECIFIER
QUANTITY
DATE

Fixture Finish



Digital: Not all screens are calibrated the same, and therefore, colors will appear differently between screens. **Physical:** When texture is involved, there will be variations in color, character and tone within a product series and between product families.

Gun Metal: No Gun Metal finish is alike. It combines a mixture of transparent and black color particles which ensures a highly individual effect and no luminaire being identical. Champagne Cream, Copper Mine, Ancient Bronze + Jazz Gold: These finishes have slight fading from specific powder coating production. Each luminaire will slightly vary.





IDAHO

PROJECT			
TYPE			
SPECIFIER			
QUANTITY			
DATE			

LEGEND

\downarrow	floor-mounted	¥	pivotable	*	special LED (upon request) RGB, RGBW, tunable, gold+, meat+, art+, fashion+
ラ	wall and ceiling: recessed and surface mounted	S	rotating	0	warm dim / natural dimming LED
1	ceiling-mounted and wall-mounted	Œ	illuminate tilted	0	rechargeable battery powered
\rightarrow	wall-mounted	I	color of suspension cable	ill neo	fixture with natural vivid LED (upon request)
Y	omni-directional light distribution	1	length of suspension cable	CRI	color rendering index
Ä	direct light distribution		reflector degree selection	(K)	color temperature
X	direct/indirect light distribution	s s	super spot	(M)	lumen (luminous flux)
Y	indirect light distribution	*	lens	₩	efficacy (lumens per watt)
	asymmetric light distribution	8	lens pack	UGR	Unified Glare Rating (UGR) range from 5-40
A	aura light distribution	0	shine ring	*	marine grade (AISI 316 stainless steel)
R	round wall or ceiling cut-out	0	integrated shine ring with diffuser	30	walk on
Z)	square wall or ceiling cut-out		free individual colors 01-29	②	drive on
4	the supplied jig specifies the cutout dimensions	ē	individual colors: 00 (free of charge), 01-25 (extra charge)	DSC	Dark Sky Compliance
G +.→	minimum distance (meters) lamp - object	♦	luminaire part to be colored (F1)	Ġ	Americans with Disabilities Act (less than 4" off the wall located between 27"-84" from floor)
$\hat{\pm}$	recessed depth		luminaire part to be colored (F2)		lamp protected against explosion
	ceiling thickness in mm		luminaire part to be colored (F3)		blown glass using traditional methods by master glass blower
1	ceiling thickness selection		luminaire part to be colored (F4)	()	acoustic material
	dimmable DP (phase), DV (0-10V), DD (dali), DS (step-dim)		luminaire part to be colored (F5)		protection class I, protection insulation
<u></u>	included or excluded LED driver/transformer/ control gear	•	color of 3-circuit adaptor		protection class II, protection insulation
8	separately switchable	\odot	indirect diffuser	. (1)	ETL Certified to UL and CSA Standards
9	sensor	O	direct diffuser	շ (Մ) տ	UL Certified to UL and CSA Standards
	remote control	1	ball-proof (upon request)	(1)	CSA Certified to UL and CSA Standards
J	available upon request	0	accessory	Z)	Certified for North American Standards

IP RATING

IP20	protected against ingress of solid bodies greater than 12.5mm (finger)
IP33	protected against ingress of solid bodies greater than 2.5mm protected against sprays of water up to 60 degrees from the vertical (rain)
IP40	protected against ingress of solid bodies greater than 1mm (wire) no protection against the ingress of moisture
IP43	protected against ingress of solid bodies greater than 1mm (wire) protected against sprays of water up to 60 degrees from the vertical (rain)
IP44	protected against ingress of solid bodies greater than 1mm (wire) protected against water splashed from all directions
IP54	protected against limited ingress of dust (wet rooms/covered outdoor areas) protected against water splashed from all directions
IP65	protected against ingress of dust protected against jets of water
IP66	protected against ingress of dust protected against powerful jets of water or heavy seas
IP67	protected against ingress of dust protected against immersion of water between 15cm - 1m for 30 minutes
IP68	protected against ingress of dust protected against immersion of water under pressure for long periods

IK RATING

100000	2010 (PACA - 2017 - 201
IK02	protected against 0.2 joules impact (equivalent to 0.25kg mass dropped from 80mm above the surface)
ІКОЗ	protected against 0.35 joules impact (equivalent to 0.25kg mass dropped from 140mm above the surface)
IK04	protected against 0.5 joules impact (equivalent to 0.25kg mass dropped from 200mm above the surface)
IK05	protected against 0.7 joules impact (equivalent to 0.25kg mass dropped from 280mm above the surface)
IK06	protected against 1 joules impact (equivalent to 0.25kg mass dropped from 400mm above the surface)
IK07	protected against 2 joules impact (equivalent to 0.5kg mass dropped from 400mm above the surface)
IK08	protected against 5 joules impact (equivalent to 1.7kg mass dropped from 300mm above the surface)
IK09	protected against 10 joules impact (equivalent to 5.0kg mass dropped from 200mm above the surface)

protected against 20 joules impact (equivalent to 5.0kg mass dropped from 400mm above the surface)

protected against 0.14 joules impact (equivalent to 0.25kg mass dropped from 56mm above the surface)