## ZANEEN.

## **IMAGINE 60 TRACK**

#### A3T007-

base number	LED	Color	Finishes	Track	Reflector
	Dimming	Temperature	(Diamond)	Adapter	Options
				Finish	

1. To build a product code in our configurator select the specify button on the base model # product page

2. To build a manual product code on this datasheet choose from the

options listed below in blue font and add the suffix to the base model #

#### GENERAL

Subseries: Imagine 60 Brand: Prolicht Division: Architectural Mounting Type: Track Mounting Location: Ceiling <b>PHYSICAL</b> Shape: Cylinder Diameter (mm): 60 Diameter (in): 2 <sup>7</sup> / <sub>8</sub> Height (mm): 170 Height (in): 6 <sup>11</sup> / <sub>16</sub> Max. Overall Height (mm): 190 Max. Overall Height (in): 7 <sup>1</sup> / <sub>2</sub> Light Distribution: Adjustable / Direct Weight (kg): 0.564 Weight (kg): 0.564 Weight (kg): 0.564 Weight (kg): 0.564 Weight (kg): 0.564 Weight (kg): 0.564 God / ABZ / JAG / OBR / MOS / ROR Fixture Finish: SSR / BKV / CWI / CRY / HAB / UFT / ITA / RUA / FTG / MYG / LOD / PUS / FRO / FUP / KIA / POP / BLS / SPG / MEY / GOH / GUM / CHC / COM / ABZ / JAG / OBR / MOS / ROR Fixture Material: Aluminum Die Cast <b>ELECTRICAL</b> Lamp Type: LED (Zhaga Standard) Input Wattage (W): 15.5 Total Output Wattage (W): 14 Dimming: Tri-Mode (Non-Dimming and Phase Dimming (120Vac only) and 0-10V Dimming) Driver Included: Yes Driver Included: Yes Driver Class: Class 2 Input Voltage (V): 120 - 277 Constant Current (MA): 350 <b>LED</b> Number of LEDs: 1 Color Temperature ( <sup>*</sup> K): 2700 / 3000 / 3500 / 4000 Max. Delivered Lumen (Im): 930 / 960 / 1009 / 1030 CRI: >90 CRI Lamp Life (hrs): 50000	Series: Imagine
Division: Architectural Mounting Type: Track Mounting Location: Ceiling PHYSICAL Shape: Cylinder Diameter (im): 60 Diameter (im): 2 <sup>3</sup> / <sub>8</sub> Height (im): 170 Height (in): 6 <sup>-13</sup> / <sub>16</sub> Max. Overall Height (im): 190 Max. Overall Height (in): 7 <sup>3</sup> / <sub>2</sub> Light Distribution: Adjustable / Direct Weight (kg): 0.564 Weight (lbs): 1 1/4 Fixture Finish: SSR / BKV / CWI / CRY / HAB / UFT / ITA / RUA / FTG / MYG / LOD / PUS / FRO / FUP / KIA / POP / BLS / SPG / MEY / GOH / GUM / CHC / COM / ABZ / JAG / OBR / MOS / ROR Fixture Material: Aluminum Die Cast ELECTRICAL Lamp Type: LED (Zhaga Standard) Input Wattage (W): 14.5 Total Output Wattage (W): 14 Dimming: Tri-Mode (Non-Dimming and Phase Dimming (120Vac only) and 0-10V Dimming) Driver Included: Yes Driver Class: Class 2 Input Voltage (V): 120 - 277 Constant Current (MA): 350 LED Number of LEDs: 1 Color Temperature (°K): 2700 / 3000 / 3500 / 4000 Max. Delivered Lumen (Im): 930 / 960 / 1009 / 1030 CRI: >90 CRI	Subseries: Imagine 60
Mounting Type: Track Mounting Location: Ceiling PHYSICAL Shape: Cylinder Diameter (nm): 60 Diameter (in): 2 <sup>3</sup> / <sub>6</sub> Height (mm): 170 Height (in): 6 <sup>11/</sup> <sub>16</sub> Max. Overall Height (in): 7 <sup>1/</sup> <sub>2</sub> Light Distribution: Adjustable / Direct Weight (kg): 0.564 Weight (kg): 0.564 Weight (lbs): 1 1/4 Fixture Finish: SSR / BKV / CWI / CRY / HAB / UFT / ITA / RUA / FTG / MYG / LOD / PUS / FRO / FUP / KIA / POP / BLS / SPG / MEY / GOH / GUM / CHC / COM / ABZ / JAG / OBR / MOS / ROR Fixture Material: Aluminum Die Cast <b>ELECTRICAL</b> Lamp Type: LED (Zhaga Standard) Input Wattage (W): 15.5 Total Output Wattage (W): 14 Dimming: Tri-Mode (Non-Dimming and Phase Dimming (120Vac only) and 0-10V Dimming) Driver Included: Yes Driver Location: Integrated Driver Type: Constant Current - Universal Driver Class: Class 2 Input Voltage (V): 120 - 277 Constant Current (MA): 350 <b>LED</b> Number of LEDs: 1 Color Temperature (°K): 2700 / 3000 / 3500 / 4000 Max. Delivered Lumen (lm): 930 / 960 / 1009 / 1030 CRI: >90 CRI	Brand: Prolicht
Mounting Location: Ceiling         PHYSICAL         Shape: Cylinder         Diameter (nm): 60         Diameter (in): 2 <sup>3</sup> / <sub>6</sub> Height (mm): 170         Height (mi): 6 <sup>11</sup> / <sub>16</sub> Max. Overall Height (mi): 190         Max. Overall Height (in): 7 <sup>1</sup> / <sub>2</sub> Light Distribution: Adjustable / Direct         Weight (kg): 0.564         Weight (lbs): 1 1/4         Fixture Finish: SSR / BKV / CWI / CRY / HAB / UFT / ITA / RUA / FTG / MYG / LOD / PUS / FRO / FUP / KIA / POP / BLS / SPG / MEY / GOH / GUM / CHC / COM / ABZ / JAG / OBR / MOS / ROR         Fixture Material: Aluminum Die Cast         ELECTRICAL         Lamp Type: LED (Zhaga Standard)         Input Wattage (W): 15.5         Total Output Wattage (W): 14         Dimming: Tri-Mode (Non-Dimming and Phase Dimming (120Vac only) and 0-10V Dimming)         Driver Included: Yes         Driver Included: Yes         Driver Class: Class 2         Input Voltage (V): 120 - 277         Constant Current (MA): 350         LED         Number of LEDs: 1         Color Temperature (°K): 2700 / 3000 / 3500 / 4000         Max. Delivered Lumen (Im): 930 / 960 / 1009 / 1030         CRI: >90 CRI	Division: Architectural
PHYSICAL         Shape: Cylinder         Diameter (mm): 60         Diameter (in): 2 <sup>3</sup> / <sub>6</sub> Height (mm): 170         Height (in): 6 <sup>11</sup> / <sub>16</sub> Max. Overall Height (mm): 190         Max. Overall Height (in): 7 <sup>1</sup> / <sub>2</sub> Light Distribution: Adjustable / Direct         Weight (kg): 0.564         Weight (lbs): 1 1/4         Fixture Finish: SSR / BKV / CWI / CRY / HAB / UFT / ITA / RUA / FTG / MYG /         LOD / PUS / FRO / FUP / KIA / POP / BLS / SPG / MEY / GOH / GUM / CHC /         COM / ABZ / JAG / OBR / MOS / ROR         Fixture Material: Aluminum Die Cast         ELECTRICAL         Lamp Type: LED (Zhaga Standard)         Input Wattage (W): 15.5         Total Output Wattage (W): 14         Dimming: Tri-Mode (Non-Dimming and Phase Dimming (120Vac only) and 0-10V Dimming)         Driver Included: Yes         Driver Location: Integrated         Driver Type: Constant Current - Universal         Driver Class: Class 2         Input Voltage (V): 120 - 277         Constant Current (MA): 350         LED         Number of LEDs: 1         Color Temperature (°K): 2700 / 3000 / 3500 / 4000         Max. Delivered Lumen (Im): 930 / 960 / 1009 / 1030         CRI: >90 CRI	Mounting Type: Track
Shape: Cylinder Diameter (mm): 60 Diameter (in): 2 $\frac{3}{6}$ Height (mm): 170 Height (mm): 170 Height (in): 6 $\frac{11}{16}$ Max. Overall Height (mm): 190 Max. Overall Height (in): 7 $\frac{1}{2}$ Light Distribution: Adjustable / Direct Weight (kg): 0.564 Keight (kg): 0.564 Eketre Einish: SSR / BKV / CWI / CRY / HAB / UFT / ITA / RUA / FTG / MYG / LOD / PUS / FRO / FUP / KIA / POP / BLS / SPG / MEY / GOH / GUM / CHC / COM / ABZ / JAG / OBR / MOS / ROR Fixture Material: Aluminum Die Cast ELECTRICAL Lamp Type: LED (Zhaga Standard) Input Wattage (W): 15.5 Total Output Wattage (W): 14 Dimming: Tri-Mode (Non-Dimming and Phase Dimming (120Vac only) and 0-10V Dimming) Driver Included: Yes Driver Location: Integrated Driver Type: Constant Current - Universal Driver Class: Class 2 Input Voltage (V): 120 - 277 Constant Current (MA): 350 LED Number of LEDS: 1 Color Temperature (°K): 2700 / 3000 / 3500 / 4000 Max. Delivered Lumen (Im): 930 / 960 / 1009 / 1030 CRI: >90 CRI	Mounting Location: Ceiling
Diameter (mm): 60 Diameter (in): 2 <sup>3</sup> / <sub>8</sub> Height (mm): 170 Height (in): 6 <sup>11</sup> / <sub>16</sub> Max. Overall Height (mm): 190 Max. Overall Height (in): 7 <sup>1</sup> / <sub>2</sub> Light Distribution: Adjustable / Direct Weight (kg): 0.564 Weight (kg): 0.564 Weight (kg): 0.564 Weight (kg): 1 1/4 Fixture Finish: SSR / BKV / CWI / CRY / HAB / UFT / ITA / RUA / FTG / MYG / LOD / PUS / FRO / FUP / KIA / POP / BLS / SPG / MEY / GOH / GUM / CHC / COM / ABZ / JAG / OBR / MOS / ROR Fixture Material: Aluminum Die Cast <b>ELECTRICAL</b> Lamp Type: LED (Zhaga Standard) Input Wattage (W): 15.5 Total Output Wattage (W): 14 Dimming: Tri-Mode (Non-Dimming and Phase Dimming (120Vac only) and 0-10V Dimming) Driver Included: Yes Driver Location: Integrated Driver Type: Constant Current - Universal Driver Class: Class 2 Input Voltage (V): 120 - 277 Constant Current (MA): 350 <b>LED</b> Number of LEDS: 1 Color Temperature (°K): 2700 / 3000 / 3500 / 4000 Max. Delivered Lumen (Im): 930 / 960 / 1009 / 1030 CRI: >90 CRI	PHYSICAL
Diameter (in): 2 $\frac{2}{8}$ Height (mm): 170 Height (in): 6 $\frac{11}{16}$ Max. Overall Height (mm): 190 Max. Overall Height (in): 7 $\frac{1}{2}$ Light Distribution: Adjustable / Direct Weight (kg): 0.564 Weight (kg): 0.564 Weight (kg): 1/4 Fixture Finish: SSR / BKV / CWI / CRY / HAB / UFT / ITA / RUA / FTG / MYG / LOD / PUS / FRO / FUP / KIA / POP / BLS / SPG / MEY / GOH / GUM / CHC / COM / ABZ / JAG / OBR / MOS / ROR Fixture Material: Aluminum Die Cast <b>ELECTRICAL</b> Lamp Type: LED (Zhaga Standard) Input Wattage (W): 15.5 Total Output Wattage (W): 14 Dimming: Tri-Mode (Non-Dimming and Phase Dimming (120Vac only) and 0-10V Dimming) Driver Included: Yes Driver Location: Integrated Driver Type: Constant Current - Universal Driver Class: Class 2 Input Voltage (V): 120 - 277 Constant Current (MA): 350 <b>LED</b> Number of LEDS: 1 Color Temperature (°K): 2700 / 3000 / 3500 / 4000 Max. Delivered Lumen (Im): 930 / 960 / 1009 / 1030 CRI: >90 CRI	Shape: Cylinder
Height (mm): 170Height (mm): 16Max. Overall Height (mm): 190Max. Overall Height (in): 7 ½Light Distribution: Adjustable / DirectWeight (kg): 0.564Weight (kg): 0.564Weight (kg): 0.564Weight (kg): 1/4Fixture Finish: SSR / BKV / CWI / CRY / HAB / UFT / ITA / RUA / FTG / MYG /LOD / PUS / FRO / FUP / KIA / POP / BLS / SPG / MEY / GOH / GUM / CHC /COM / ABZ / JAG / OBR / MOS / RORFixture Material: Aluminum Die CastELECTRICALLamp Type: LED (Zhaga Standard)Input Wattage (W): 15.5Total Output Wattage (W): 14Dimming: Tri-Mode (Non-Dimming and Phase Dimming (120Vac only)and 0-10V Dimming)Driver Included: YesDriver Class: Class 2Input Voltage (V): 120 - 277Constant Current (MA): 350LEDNumber of LEDs: 1Color Temperature (°K): 2700 / 3000 / 3500 / 4000Max. Delivered Lumen (Im): 930 / 960 / 1009 / 1030CRI: >90 CRI	Diameter (mm): 60
Height (in): 6 <sup>11</sup> / <sub>16</sub> Max. Overall Height (mm): 190Max. Overall Height (in): 7 <sup>1</sup> / <sub>2</sub> Light Distribution: Adjustable / DirectWeight (kg): 0.564Weight (kg): 0.564Weight (bs): 1 1/4Fixture Finish: SSR / BKV / CWI / CRY / HAB / UFT / ITA / RUA / FTG / MYG /COM / ABZ / JAG / OBR / MOS / RORFixture Material: Aluminum Die CastELECTRICALLamp Type: LED (Zhaga Standard)Input Wattage (W): 15.5Total Output Wattage (W): 14Dimming: Tri-Mode (Non-Dimming and Phase Dimming (120Vac only)and 0-10V Dimming)Driver Included: YesDriver Location: IntegratedDriver Class: Class 2Input Voltage (V): 120 - 277Constant Current (MA): 350LEDNumber of LEDs: 1Color Temperature (°K): 2700 / 3000 / 3500 / 4000Max. Delivered Lumen (Im): 930 / 960 / 1009 / 1030CRI: >90 CRI	Diameter (in): 2 <sup>3</sup> / <sub>8</sub>
Max. Overall Height (mm): 190Max. Overall Height (in): 7 ½Light Distribution: Adjustable / DirectWeight (kg): 0.564Weight (lbs): 1 1/4Fixture Finish: SSR / BKV / CWI / CRY / HAB / UFT / ITA / RUA / FTG / MYG / LOD / PUS / FRO / FUP / KIA / POP / BLS / SPG / MEY / GOH / GUM / CHC / COM / ABZ / JAG / OBR / MOS / RORFixture Material: Aluminum Die Cast <b>ELECTRICAL</b> Lamp Type: LED (Zhaga Standard) Input Wattage (W): 15.5Total Output Wattage (W): 14Dimming: Tri-Mode (Non-Dimming and Phase Dimming (120Vac only) and 0-10V Dimming)Driver Included: YesDriver Class: Class 2 Input Voltage (V): 120 - 277 Constant Current (MA): 350LED Number of LEDs: 1 Color Temperature (°K): 2700 / 3000 / 3500 / 4000 Max. Delivered Lumen (Im): 930 / 960 / 1009 / 1030 CRI: >90 CRI	Height (mm): 170
Max. Overall Height (in): 7 <sup>1</sup> / <sub>2</sub> Light Distribution: Adjustable / Direct Weight (kg): 0.564 Weight (lbs): 1 1/4 Fixture Finish: SSR / BKV / CWI / CRY / HAB / UFT / ITA / RUA / FTG / MYG / LOD / PUS / FRO / FUP / KIA / POP / BLS / SPG / MEY / GOH / GUM / CHC / COM / ABZ / JAG / OBR / MOS / ROR Fixture Material: Aluminum Die Cast <b>ELECTRICAL</b> Lamp Type: LED (Zhaga Standard) Input Wattage (W): 15.5 Total Output Wattage (W): 14 Dimming: Tri-Mode (Non-Dimming and Phase Dimming (120Vac only) and 0-10V Dimming) Driver Included: Yes Driver Location: Integrated Driver Class: Class 2 Input Voltage (V): 120 - 277 Constant Current (MA): 350 <b>LED</b> Number of LEDs: 1 Color Temperature (°K): 2700 / 3000 / 3500 / 4000 Max. Delivered Lumen (Im): 930 / 960 / 1009 / 1030 CRI: >90 CRI	Height (in): 6 <sup>11</sup> / <sub>16</sub>
Light Distribution: Adjustable / Direct Weight (kg): 0.564 Weight (kg): 0.564 Weight (lbs): 1 1/4 Fixture Finish: SSR / BKV / CWI / CRY / HAB / UFT / ITA / RUA / FTG / MYG / LOD / PUS / FRO / FUP / KIA / POP / BLS / SPG / MEY / GOH / GUM / CHC / COM / ABZ / JAG / OBR / MOS / ROR Fixture Material: Aluminum Die Cast <b>ELECTRICAL</b> Lamp Type: LED (Zhaga Standard) Input Wattage (W): 15.5 Total Output Wattage (W): 14 Dimming: Tri-Mode (Non-Dimming and Phase Dimming (120Vac only) and 0-10V Dimming) Driver Included: Yes Driver Location: Integrated Driver Type: Constant Current - Universal Driver Class: Class 2 Input Voltage (V): 120 - 277 Constant Current (MA): 350 <b>LED</b> Number of LEDs: 1 Color Temperature (°K): 2700 / 3000 / 3500 / 4000 Max. Delivered Lumen (Im): 930 / 960 / 1009 / 1030 CRI: >90 CRI	Max. Overall Height (mm): 190
Light Distribution: Adjustable / Direct Weight (kg): 0.564 Weight (kg): 0.564 Weight (lbs): 1 1/4 Fixture Finish: SSR / BKV / CWI / CRY / HAB / UFT / ITA / RUA / FTG / MYG / LOD / PUS / FRO / FUP / KIA / POP / BLS / SPG / MEY / GOH / GUM / CHC / COM / ABZ / JAG / OBR / MOS / ROR Fixture Material: Aluminum Die Cast <b>ELECTRICAL</b> Lamp Type: LED (Zhaga Standard) Input Wattage (W): 15.5 Total Output Wattage (W): 14 Dimming: Tri-Mode (Non-Dimming and Phase Dimming (120Vac only) and 0-10V Dimming) Driver Included: Yes Driver Location: Integrated Driver Type: Constant Current - Universal Driver Class: Class 2 Input Voltage (V): 120 - 277 Constant Current (MA): 350 <b>LED</b> Number of LEDs: 1 Color Temperature (°K): 2700 / 3000 / 3500 / 4000 Max. Delivered Lumen (Im): 930 / 960 / 1009 / 1030 CRI: >90 CRI	
Weight (lbs): 1 1/4         Fixture Finish: SSR / BKV / CWI / CRY / HAB / UFT / ITA / RUA / FTG / MYG /         LOD / PUS / FRO / FUP / KIA / POP / BLS / SPG / MEY / GOH / GUM / CHC /         COM / ABZ / JAG / OBR / MOS / ROR         Fixture Material: Aluminum Die Cast         ELECTRICAL         Lamp Type: LED (Zhaga Standard)         Input Wattage (W): 15.5         Total Output Wattage (W): 14         Dimming: Tri-Mode (Non-Dimming and Phase Dimming (120Vac only)         and 0-10V Dimming)         Driver Included: Yes         Driver Included: Yes         Driver Class: Class 2         Input Voltage (V): 120 - 277         Constant Current (MA): 350         LED         Number of LEDs: 1         Color Temperature (°K): 2700 / 3000 / 3500 / 4000         Max. Delivered Lumen (Im): 930 / 960 / 1009 / 1030         CRI: >90 CRI	
Fixture Finish: SSR / BKV / CWI / CRY / HAB / UFT / ITA / RUA / FTG / MYG / LOD / PUS / FRO / FUP / KIA / POP / BLS / SPG / MEY / GOH / GUM / CHC / COM / ABZ / JAG / OBR / MOS / ROR Fixture Material: Aluminum Die Cast <b>ELECTRICAL</b> Lamp Type: LED (Zhaga Standard) Input Wattage (W): 15.5 Total Output Wattage (W): 14 Dimming: Tri-Mode (Non-Dimming and Phase Dimming (120Vac only) and 0-10V Dimming) Driver Included: Yes Driver Location: Integrated Driver Type: Constant Current - Universal Driver Class: Class 2 Input Voltage (V): 120 - 277 Constant Current (MA): 350 <b>LED</b> Number of LEDs: 1 Color Temperature (°K): 2700 / 3000 / 3500 / 4000 Max. Delivered Lumen (Im): 930 / 960 / 1009 / 1030 CRI: >90 CRI	Weight (kg): 0.564
LOD / PUS / FRO / FUP / KIA / POP / BLS / SPG / MEY / GOH / GUM / CHC / COM / ABZ / JAG / OBR / MOS / ROR Fixture Material: Aluminum Die Cast ELECTRICAL Lamp Type: LED (Zhaga Standard) Input Wattage (W): 15.5 Total Output Wattage (W): 14 Dimming: Tri-Mode (Non-Dimming and Phase Dimming (120Vac only) and 0-10V Dimming) Driver Included: Yes Driver Location: Integrated Driver Type: Constant Current - Universal Driver Class: Class 2 Input Voltage (V): 120 - 277 Constant Current (MA): 350 LED Number of LEDs: 1 Color Temperature (°K): 2700 / 3000 / 3500 / 4000 Max. Delivered Lumen (Im): 930 / 960 / 1009 / 1030 CRI: >90 CRI	Weight (lbs): 1 1/4
COM / ABZ / JAG / OBR / MOS / ROR         Fixture Material: Aluminum Die Cast         ELECTRICAL         Lamp Type: LED (Zhaga Standard)         Input Wattage (W): 15.5         Total Output Wattage (W): 14         Dimming: Tri-Mode (Non-Dimming and Phase Dimming (120Vac only)         and 0-10V Dimming)         Driver Included: Yes         Driver Location: Integrated         Driver Class: Class 2         Input Voltage (V): 120 - 277         Constant Current (MA): 350         LED         Number of LEDs: 1         Color Temperature (°K): 2700 / 3000 / 3500 / 4000         Max. Delivered Lumen (Im): 930 / 960 / 1009 / 1030         CRI: >90 CRI	Fixture Finish: SSR / BKV / CWI / CRY / HAB / UFT / ITA / RUA / FTG / MYG /
Fixture Material: Aluminum Die Cast  ELECTRICAL Lamp Type: LED (Zhaga Standard) Input Wattage (W): 15.5 Total Output Wattage (W): 14 Dimming: Tri-Mode (Non-Dimming and Phase Dimming (120Vac only) and 0-10V Dimming) Driver Included: Yes Driver Location: Integrated Driver Type: Constant Current - Universal Driver Class: Class 2 Input Voltage (V): 120 - 277 Constant Current (MA): 350  LED Number of LEDs: 1 Color Temperature (°K): 2700 / 3000 / 3500 / 4000 Max. Delivered Lumen (Im): 930 / 960 / 1009 / 1030 CRI: >90 CRI	
ELECTRICAL         Lamp Type: LED (Zhaga Standard)         Input Wattage (W): 15.5         Total Output Wattage (W): 14         Dimming: Tri-Mode (Non-Dimming and Phase Dimming (120Vac only) and 0-10V Dimming)         Driver Included: Yes         Driver Included: Yes         Driver Class: Class 2         Input Voltage (V): 120 - 277         Constant Current (MA): 350         LED         Number of LEDs: 1         Color Temperature (°K): 2700 / 3000 / 3500 / 4000         Max. Delivered Lumen (Im): 930 / 960 / 1009 / 1030         CRI: >90 CRI	
Lamp Type: LED (Zhaga Standard) Input Wattage (W): 15.5 Total Output Wattage (W): 14 Dimming: Tri-Mode (Non-Dimming and Phase Dimming (120Vac only) and 0-10V Dimming) Driver Included: Yes Driver Location: Integrated Driver Location: Integrated Driver Class: Class 2 Input Voltage (V): 120 - 277 Constant Current (MA): 350 LED Number of LEDs: 1 Color Temperature (°K): 2700 / 3000 / 3500 / 4000 Max. Delivered Lumen (Im): 930 / 960 / 1009 / 1030 CRI: >90 CRI	Fixture Material: Aluminum Die Cast
Input Wattage (W): 15.5 Total Output Wattage (W): 14 Dimming: Tri-Mode (Non-Dimming and Phase Dimming (120Vac only) and 0-10V Dimming) Driver Included: Yes Driver Location: Integrated Driver Type: Constant Current - Universal Driver Class: Class 2 Input Voltage (V): 120 - 277 Constant Current (MA): 350 LED Number of LEDs: 1 Color Temperature (°K): 2700 / 3000 / 3500 / 4000 Max. Delivered Lumen (Im): 930 / 960 / 1009 / 1030 CRI: >90 CRI	ELECTRICAL
Total Output Wattage (W): 14 Dimming: Tri-Mode (Non-Dimming and Phase Dimming (120Vac only) and 0-10V Dimming) Driver Included: Yes Driver Location: Integrated Driver Type: Constant Current - Universal Driver Class: Class 2 Input Voltage (V): 120 - 277 Constant Current (MA): 350 LED Number of LEDs: 1 Color Temperature (°K): 2700 / 3000 / 3500 / 4000 Max. Delivered Lumen (Im): 930 / 960 / 1009 / 1030 CRI: >90 CRI	Lamp Type: LED (Zhaga Standard)
Dimming: Tri-Mode (Non-Dimming and Phase Dimming (120Vac only) and 0-10V Dimming) Driver Included: Yes Driver Location: Integrated Driver Type: Constant Current - Universal Driver Class: Class 2 Input Voltage (V): 120 - 277 Constant Current (MA): 350 LED Number of LEDs: 1 Color Temperature (°K): 2700 / 3000 / 3500 / 4000 Max. Delivered Lumen (Im): 930 / 960 / 1009 / 1030 CRI: >90 CRI	Input Wattage (W): 15.5
and 0-10V Dimming) Driver Included: Yes Driver Location: Integrated Driver Type: Constant Current - Universal Driver Class: Class 2 Input Voltage (V): 120 - 277 Constant Current (MA): 350 LED Number of LEDs: 1 Color Temperature (°K): 2700 / 3000 / 3500 / 4000 Max. Delivered Lumen (Im): 930 / 960 / 1009 / 1030 CRI: >90 CRI	Total Output Wattage (W): 14
Driver Included: Yes Driver Location: Integrated Driver Type: Constant Current - Universal Driver Class: Class 2 Input Voltage (V): 120 - 277 Constant Current (MA): 350 LED Number of LEDs: 1 Color Temperature (°K): 2700 / 3000 / 3500 / 4000 Max. Delivered Lumen (Im): 930 / 960 / 1009 / 1030 CRI: >90 CRI	
Driver Location: Integrated Driver Type: Constant Current - Universal Driver Class: Class 2 Input Voltage (V): 120 - 277 Constant Current (MA): 350 LED Number of LEDs: 1 Color Temperature (°K): 2700 / 3000 / 3500 / 4000 Max. Delivered Lumen (Im): 930 / 960 / 1009 / 1030 CRI: >90 CRI	
Driver Type: Constant Current - Universal Driver Class: Class 2 Input Voltage (V): 120 - 277 Constant Current (MA): 350 LED Number of LEDs: 1 Color Temperature (°K): 2700 / 3000 / 3500 / 4000 Max. Delivered Lumen (Im): 930 / 960 / 1009 / 1030 CRI: >90 CRI	
Driver Class: Class 2 Input Voltage (V): 120 - 277 Constant Current (MA): 350 LED Number of LEDs: 1 Color Temperature (°K): 2700 / 3000 / 3500 / 4000 Max. Delivered Lumen (Im): 930 / 960 / 1009 / 1030 CRI: >90 CRI	
Input Voltage (V): 120 - 277         Constant Current (MA): 350         LED         Number of LEDs: 1         Color Temperature (°K): 2700 / 3000 / 3500 / 4000         Max. Delivered Lumen (Im): 930 / 960 / 1009 / 1030         CRI: >90 CRI	
Constant Current (MA): 350 LED Number of LEDs: 1 Color Temperature (°K): 2700 / 3000 / 3500 / 4000 Max. Delivered Lumen (Im): 930 / 960 / 1009 / 1030 CRI: >90 CRI	
LED Number of LEDs: 1 Color Temperature (°K): 2700 / 3000 / 3500 / 4000 Max. Delivered Lumen (Im): 930 / 960 / 1009 / 1030 CRI: >90 CRI	
Number of LEDs: 1           Color Temperature (°K): 2700 / 3000 / 3500 / 4000           Max. Delivered Lumen (lm): 930 / 960 / 1009 / 1030           CRI: >90 CRI	Constant Current (MA): 350
Color Temperature (°K): 2700 / 3000 / 3500 / 4000           Max. Delivered Lumen (lm): 930 / 960 / 1009 / 1030           CRI: >90 CRI	
Max. Delivered Lumen (lm): 930 / 960 / 1009 / 1030 CRI: >90 CRI	
CRI: >90 CRI	
Lamp Life (hrs): 50000	
	Lamp Life (hrs): 50000

#### OPTICAL

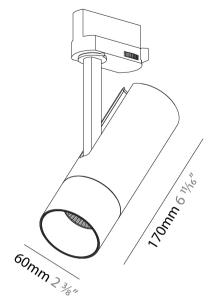
Reflector°: 20 / 40 / 60

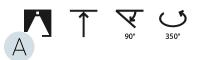
#### RATINGS AND CERTIFICATIONS

Certified By: Certified for North American Standards IP rating: IP20 PROJECT

DATE	 		
QUANTITY			
SPECIFIER			
TYPE			
PROJECT			







Zaneen Group Inc. © 2024, T 1800-388-3382, F 416-247-9319, www.zaneen.com

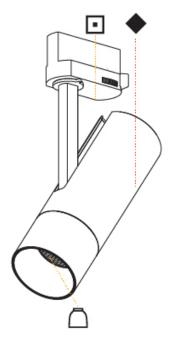
Available for International specifications by adding 'INT' at the end of the existing Model #. For assistance on 'custom' specifications, contact zteam@zaneen.com.



## **IMAGINE 60 TRACK**

A3T007-

PROJECT			
TYPE			
SPECIFIER			
QUANTITY			
DATE			



Zaneen Group Inc. © 2024, T 1800-388-3382, F 416-247-9319, www.zaneen.com

Available for International specifications by adding 'INT' at the end of the existing Model #. For assistance on 'custom' specifications, contact zteam@zaneen.com. In a constant effort to supply the best product, we reserve the right to change specifications or materials without notice. The most recent specification sheets are found at zaneen.com

А

Page 2/10

# **ZANEEN**<sub>®</sub>

## **IMAGINE 60 TRACK**

### A3T010-

LED Dimming	Color Temperature	Finishes (Diamond)	Track Adapter Finish	Lens Options

1. To build a product code in our configurator select the specify button on the base model # product page

2. To build a manual product code on this datasheet choose from the

options listed below in blue font and add the suffix to the base model #

### GENERAL

Series: Imagine
Subseries: Imagine 60
Brand: Prolicht
Division: Architectural
Mounting Type: Track
Mounting Location: Ceiling
PHYSICAL
Shape: Cylinder
Diameter (mm): 60
Diameter (in): $2\frac{3}{8}$
Height (mm): 170
Height (in): 6 <sup>11</sup> / <sub>16</sub>
Max. Overall Height (mm): 190
Max. Overall Height (in): $7\frac{1}{2}$
Light Distribution: Adjustable / Direct
Weight (kg): 0.522
Weight (lbs): 1.15
Fixture Finish: SSR / BKV / CWI / CRY / HAB / UFT / ITA / RUA / FTG / MYG /
LOD / PUS / FRO / FUP / KIA / POP / BLS / SPG / MEY / GOH / GUM / CHC /
COM / ABZ / JAG / OBR / MOS / ROR Holder Finish: BLK / WHI / SIL
Fixture Material: Aluminum Die Cast
ELECTRICAL
Lamp Type: LED (Zhaga Standard)
Input Wattage (W): 14
Total Output Wattage (W): 13.8
Dimming: Tri-Mode (Non-Dimming and Phase Dimming (120Vac only)
and 0-10V Dimming)
Driver Included: Yes
Driver Location: Integrated
Driver Type: Constant Current - Universal Driver Class: Class 2
Input Voltage (V): 120 - 277 Constant Current (MA): 350
LED

#### Number of LEDs 1

Number of LEDS: 1
Color Temperature (°K): 2700 / 3000 / 3500 / 4000
Max. Delivered Lumen (lm): 776 / 836 / 869 / 887
Nominal Lumen (lm): 1276 / 1342 / 1395 / 1424
CRI: >90 CRI
Lamp Life (hrs): 50000

#### OPTICAL

Opticº: Lens Pack - No Lens / Linear Spread Lens / Honeycomb / Spread Lens

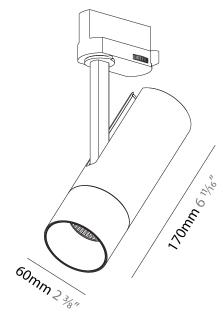
Beam Angle: 12

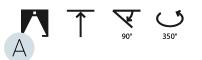
RATINGS AND CERTIFICATIONS

Certified By: Certified for North American Standards IP rating: IP20

PROJECT			
TYPE			
SPECIFIER			
QUANTITY			
DATE			







Zaneen Group Inc. © 2024, T 1800-388-3382, F 416-247-9319, www.zaneen.com

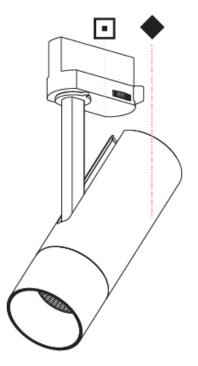
Available for International specifications by adding 'INT' at the end of the existing Model #. For assistance on 'custom' specifications, contact zteam@zaneen.com.



## **IMAGINE 60 TRACK**

A3T010-

PROJECT		
ТҮРЕ		
SPECIFIER		
QUANTITY		
DATE		



Zaneen Group Inc. © 2024, T 1800-388-3382, F 416-247-9319, www.zaneen.com

Available for International specifications by adding 'INT' at the end of the existing Model #. For assistance on 'custom' specifications, contact zteam@zaneen.com.

А

Page 4/10

# **ZANEEN**<sub>®</sub>

## **IMAGINE 75 TRACK**

#### A3T042-

base number	LED	Color	Finishes	Track	Lens
	Dimming	Temperature	(Diamond)	Adapter	Options
				Finish	

1. To build a product code in our configurator select the specify button on the base model # product page

2. To build a manual product code on this datasheet choose from the options listed below in blue font and add the suffix to the base model #

GENERAL

GENERAL	
Series: Imagine	
Subseries: Imagine 75	
Brand: Prolicht	
Division: Architectural	
Mounting Type: Track	
Mounting Location: Ceiling	
PHYSICAL	
Shape: Cylinder	
Diameter (mm): 75	
Diameter (in): 2 <sup>15</sup> / <sub>16</sub>	
Height (mm): 190	
Height (in): $7\frac{1}{2}$	
Max. Overall Height (mm): 210	
Max. Overall Height (in): 8 ¼	
Light Distribution: Adjustable / Direct	
Weight (kg): 0.716	
Weight (lbs): 1.58	
Fixture Finish: SSR / BKV / CWI / CRY / HAB / UFT / ITA / RUA / F	
LOD / PUS / FRO / FUP / KIA / POP / BLS / SPG / MEY / GOH / GU	M / CHC /
COM / ABZ / JAG / OBR / MOS / ROR	
Holder Finish: BLK / WHI / SIL Fixture Material: Aluminum Die Cast	
Fixture Material: Aluminum Die Cast	
ELECTRICAL	
Lamp Type: LED (Zhaga Standard)	
Input Wattage (W): 14	
Total Output Wattage (W): 12.8	
Dimming: Tri-Mode (Non-Dimming and Phase Dimming (120Va and 0-10V Dimming)	ac only)
Driver Included: Yes	
Driver Location: Integrated	
Driver Type: Constant Current - Universal	
Driver Class: Class 2	
Input Voltage (V): 120 - 277	
Constant Current (MA): 350	
LED	
Number of LEDs: 1	
Color Temperature (°K): 2700 / 3000 / 3500 / 4000	

Color Temperature (°K): 2700 / 3000 / 3500 / 4000	
Max. Delivered Lumen (lm): 1124 / 1210 / 1258 / 1284	
Nominal Lumen (lm): 1246 / 1342 / 1396 / 1424	
CRI: >90 CRI	

Lamp Life (hrs): 50000

#### OPTICAL

Opticº: Lens Pack - No Lens / Linear Spread Lens / Honeycomb / Spread
Lens
Beam Angle: 12

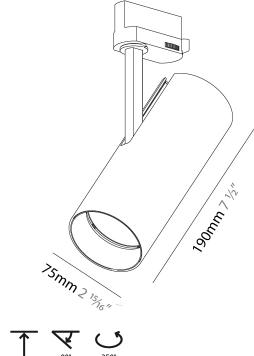
#### Adjustability: Rotational 350°; Tilt 90°

#### **RATINGS AND CERTIFICATIONS**

Certified By: Certified for North American Standards	
IP rating: IP20	

DATE			
QUANTITY			
SPECIFIER			
ТҮРЕ			
PROJECT			





90, 350°

Zaneen Group Inc. © 2024, T 1800-388-3382, F 416-247-9319, www.zaneen.com

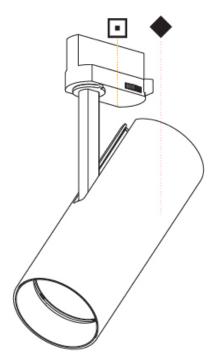
Available for International specifications by adding 'INT' at the end of the existing Model #. For assistance on 'custom' specifications, contact zteam@zaneen.com.



## **IMAGINE 75 TRACK**

A3T042-

PROJECT			
TYPE			
SPECIFIER			
QUANTITY			
DATE			



Zaneen Group Inc. © 2024, T 1800-388-3382, F 416-247-9319, www.zaneen.com

Available for International specifications by adding 'INT' at the end of the existing Model #. For assistance on 'custom' specifications, contact zteam@zaneen.com. In a constant effort to supply the best product, we reserve the right to change specifications or materials without notice. The most recent specification sheets are found at zaneen.com

А

# **ZANEEN**<sub>®</sub>

## **IMAGINE 90 TRACK**

### A3T048-

base number	LED Dimming	Color Temperature	Finishes (Diamond)	Track Adapter Finish	Lens Options
				FIIIISII	


1. To build a product code in our configurator select the specify button on the base model # product page

2. To build a manual product code on this datasheet choose from the

options listed below in blue font and add the suffix to the base model #

### GENERAL

GENERAL
Series: Imagine
Subseries: Imagine 90
Brand: Prolicht
Division: Architectural
Mounting Type: Track
Mounting Location: Ceiling
PHYSICAL
Shape: Cylinder
Diameter (mm): 90
Diameter (in): $3^{9}_{16}$
Height (mm): 210
Height (in): $8\frac{1}{4}$
Max. Overall Height (mm): 230
Max. Overall Height (in): $9\frac{1}{6}$
Light Distribution: Adjustable / Direct
Weight (kg): 0.903
Weight (kg): 0.905 Weight (lbs): 1.99
Fixture Finish: SSR / BKV / CWI / CRY / HAB / UFT / ITA / RUA / FTG / MYG /
LOD / PUS / FRO / FUP / KIA / POP / BLS / SPG / MEY / GOH / GUM / CHC /
COM / ABZ / JAG / OBR / MOS / ROR
Fixture Material: Aluminum Die Cast
ELECTRICAL
Lamp Type: LED (Zhaga Standard)
Input Wattage (W): 14
Total Output Wattage (W): 12.1
Dimming: Tri-Mode (Non-Dimming and Phase Dimming (120Vac only)
and 0-10V Dimming)
Driver Included: Yes
Driver Location: Integrated
Driver Type: Constant Current - Universal
Driver Class: Class 2
Input Voltage (V): 120 - 277
Constant Current (MA): 350
LED
Number of LEDs: 1
Color Temperature (°K): 2700 / 3000 / 3500 / 4000
Max. Delivered Lumen (lm): 846 / 911 / 948 / 967
Nominal Lumen (lm): 1246 / 1342 / 1396 / 1424
CRI: >90 CRI
Lamp Life (hrs): 50000
OPTICAL
Reflector <sup>o</sup> : 6
Optic <sup>o</sup> : Lens Pack - No Lens / Linear Spread Lens / Honeycomb / Spread
Lens
Adjustability: Rotational 350°: Tilt 90°

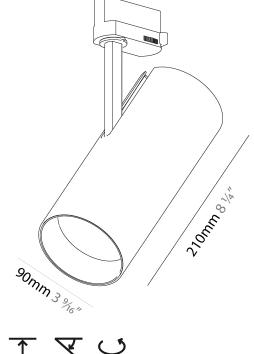


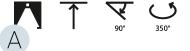
#### **RATINGS AND CERTIFICATIONS**

Certified By: Certified for North American Standards IP rating: IP20

DATE			
QUANTITY			
SPECIFIER			
TYPE			
PROJECT			







Zaneen Group Inc. © 2024, T 1800-388-3382, F 416-247-9319, www.zaneen.com

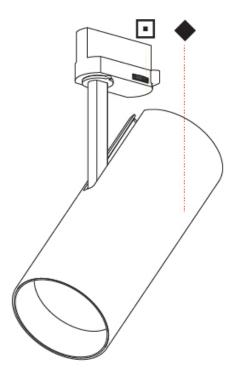
Available for International specifications by adding 'INT' at the end of the existing Model #. For assistance on 'custom' specifications, contact zteam@zaneen.com.



## **IMAGINE 90 TRACK**

A3T048-

PROJECT			
TYPE			
SPECIFIER			
QUANTITY			
DATE			



Zaneen Group Inc. © 2024, T 1800-388-3382, F 416-247-9319, www.zaneen.com

Available for International specifications by adding 'INT' at the end of the existing Model #. For assistance on 'custom' specifications, contact zteam@zaneen.com. In a constant effort to supply the best product, we reserve the right to change specifications or materials without notice. The most recent specification sheets are found at zaneen.com

А

## ZANEEN

## IMAGINE

**COLOR FINISH CHART** 

**Fixture Finish** 

PRO IFCT

PROJECT			
ТҮРЕ			
SPECIFIER			
QUANTITY			
DATE			

Sparkling Silver - 01 (SSR)	Black Velvet - 02 (BKV)	Crystal White - 03 (CWI)	Creamy - 04 (CRY)	Hampton Bay - 05 (HAB)	Urban Forest - 07 (UFT)
In the Army - 08 (ITA)	Rusty Angel - 09 (RUA)	Fade to Gray - 12 (FTG)	Mysterious Gray - 13 (MYG)	Lost Dream - 15 (LOD)	Purple Sky - 16 (PUS)
Fresh Oh - 17 (FRO)	Funky P 18 (FUP)	Kissing Aphrodite - 19 (KIA)	Poseidon's Paradise - 20 (POP)	Blue Sky - 21 (BLS)	Spring Green - 22 (SPG)
Mellow Yellow - 23 (MEY)	Golden Heart - 24 (GOH)	Gun Metal - 25 (GUM)	Champagne Cream - 26 (CHC)	Copper Mine - 27 (COM)	Ancient Bronze - 28 (ABZ)
Jazz Gold - 29 (JAG)	Olive Breeze - 30 (OBR)	Moonlight Silver - 31 (MOS)	Rosewood Red - 32 (ROR)		

#### **Holder Finish**





Page 9/10

Digital: Not all screens are calibrated the same, and therefore, colors will appear differently between screens. Zaneen G**pդֈֈვiይვi: ዓ/ቶርብተ ፤ ኢትይምር ዓምራን አንደረስ የተለይምረ አስተምር አስተምር አስተምር አስተምር አስተምር አስተምር አስተምር አስተምር አስተምር አስተምር** 

Available for International specifications by adding 'INT' at the end of the existing Model #. For assistance on 'custom' specifications, contact zteam@zaneen.com. In a constant Metablo spip the big by big the big by bi

А

## ZANEEN

### IMAGINE

LEGEND

1

Î

Î

€

У

2

0

2

PROJECT

TYPE

SPECIFIER QUANTITY

DATE

#### special LED (upon request) RGB, RGBW, tunable, gold+, meat+, art+, fashion+\_\_\_ floor-mounted Y pivotable $\circledast$ 1 0 wall and ceiling: recessed and surface mounted rotating warm dim / natural dimming LED Œ illuminate tilted ceiling-mounted and wall-mounted rechargeable battery powered Ø Ţ wall-mounted color of suspension cable fixture with natural vivid LED (upon request) -> 1 $\mathbb{Y}$ omni-directional light distribution 1 CRI length of suspension cable color rendering index Ä direct light distribution Δ reflector degree selection °K color temperature direct/indirect light distribution s s LM) super spot lumen (luminous flux) Å Y LM indirect light distribution lens efficacy (lumens per watt) asymmetric light distribution Q UGR Unified Glare Rating (UGR) range from 5-40 lens pack 0 ÷ marine grade (AISI 316 stainless steel) Ă aura light distribution shine ring 9 round wall or ceiling cut-out lacksquareintegrated shine ring with diffuser 1 walk on 5 square wall or ceiling cut-out ĥ free individual colors 01-29 . drive on individual colors: 00 (free of charge), 01-25 (extra d Ċ DSC the supplied jig specifies the cutout dimensions Dark Sky Compliance charge) Americans with Disabilities Act (less than 4" off the wall located between 27"-84" from floor) (++) M minimum distance (meters) lamp - object luminaire part to be colored (F1) Ġ • lamp protected against explosion recessed depth luminaire part to be colored (F2) blown glass using traditional methods by master ceiling thickness in mm luminaire part to be colored (F3) A glass blower T ceiling thickness selection luminaire part to be colored (F4) 1) acoustic material dimmable DP (phase), DV (0-10V), DD (dali), DS (step-dim) luminaire part to be colored (F5) protection class I, protection insulation included or excluded LED driver/transformer/ control gear color of 3-circuit adaptor protection class II, protection insulation $\odot$ indirect diffuser 1 separately switchable ETL Certified to UL and CSA Standards sensor D direct diffuser 6 UL Certified to UL and CSA Standards

### **IP RATING**

remote control

available upon request

IP20	protected against ingress of solid bodies greater than 12.5mm (finger)
IP33	protected against ingress of solid bodies greater than 2.5mm protected against sprays of water up to 60 degrees from the vertical (rain)
1940	protected against ingress of solid bodies greater than 1mm (wire) no protection against the ingress of moisture
IP43	protected against ingress of solid bodies greater than 1mm (wire) protected against sprays of water up to 60 degrees from the vertical (rain)
1944	protected against ingress of solid bodies greater than 1mm (wire) protected against water splashed from all directions
IP54	protected against limited ingress of dust (wet rooms/covered outdoor areas) protected against water splashed from all directions
1965	protected against ingress of dust protected against jets of water
1966	protected against ingress of dust protected against powerful jets of water or heavy seas
IP67	protected against ingress of dust protected against immersion of water between 15cm - 1m for 30 minutes
1968	protected against ingress of dust protected against immersion of water under pressure for long periods

### **IK RATING**

SP

(Z)

КО1	protected against 0.14 joules impact (equivalent to 0.25kg mass dropped from 56mm above the surface)
IK02	protected against 0.2 joules impact (equivalent to 0.25kg mass dropped from 80mm above the surface)
КОЗ	protected against 0.35 joules impact (equivalent to 0.25kg mass dropped from 140mm above the surface)
IK04	protected against 0.5 joules impact (equivalent to 0.25kg mass dropped from 200mm above the surface)
КО5	protected against 0.7 joules impact (equivalent to 0.25kg mass dropped from 280mm above the surface)
КОб	protected against 1 joules impact (equivalent to 0.25kg mass dropped from 400mm above the surface)
IK07	protected against 2 joules impact (equivalent to 0.5kg mass dropped from 400mm above the surface)
КОВ	protected against 5 joules impact (equivalent to 1.7kg mass dropped from 300mm above the surface)
1609	protected against 10 joules impact (equivalent to 5.0kg mass dropped from 200mm above the surface)
IK10	protected against 20 joules impact (equivalent to 5.0kg mass dropped from 400mm above the surface)

CSA Certified to UL and CSA Standards

Certified for North American Standards

0

U

accessory

ball-proof (upon request)