

# **JACKIE - WITH BASE PORTABLE**

#### D84351-

base number

Finish Options

1.To build a product code in our configurator select the specify button on the base model # product page

2. To build a manual product code on this datasheet choose from the options listed below in blue font and add the suffix to the base model #

#### GENERAL

Series: Jackie
Subseries: Jackie - with Base
Brand: Panzeri
Division: Design
Mounting Type: Portable
Mounting Location: Table
Subcategory: Task

Subcategory: Task	
PHYSICAL	
Shape: Abstract	
Length (mm): 590	
Length (in): 23 1/4	
Height (mm): 540	
Height (in): 21 1/4	
Light Distribution: Adjustable / Direct	
Weight (kg): 4.205	
Weight (lbs): 9.27	
Fixture Finish: WHI / BLK / TIM	
Fixture Material: Aluminum Die Cast	
Upon Request: Bolt Down	
FLECTRICAL	

ELECTRICAL
Lamp Type: LED
Input Wattage (W): 10
Total Output Wattage (W): 8
Dimming: 5-Step Touch Dimming
Driver Location: Inline Transformer Plug
Input Voltage (V): 120
Output Voltage (V): 24

#### LED

Color Temperature (°K): 3000
Max. Delivered Lumen (lm): 526
Nominal Lumen (lm): 600
CRI: >90 CRI
Lamp Life (hrs): 50000

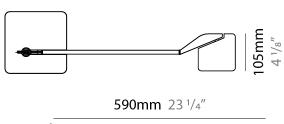
#### OPTICAL

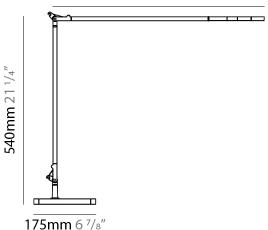
#### **RATINGS AND CERTIFICATIONS**

Certified By: Certified for North American Standards	
IP rating: IP40	









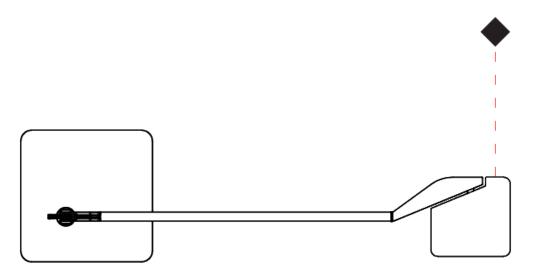




# **JACKIE - WITH BASE PORTABLE**

D84351-

PROJECT
TYPE
SPECIFIER
QUANTITY
DATE







# **JACKIE - WITH CLAMP PORTABLE**

#### D84355-

base number

Finish Options

 $1. To \ build\ a\ product\ code\ in\ our\ configurator\ select\ the\ specify\ button\ on\ the\ base\ model\ \#\ product\ page$ 

2. To build a manual product code on this datasheet choose from the options listed below in blue font and add the suffix to the base model #

#### GENERAL

Series: Jackie
Subseries: Jackie - with Clamp
Brand: Panzeri
Division: Design
Mounting Type: Portable
Mounting Location: Table
Colorate and Trade

Subcategory: Task  PHYSICAL  Shape: Abstract  Length (mm): 590  Length (in): 23 <sup>1</sup> / <sub>4</sub> Height (mm): 530  Height (in): 20 <sup>7</sup> / <sub>8</sub> Light Distribution: Adjustable / Direct  Weight (kg): 0.825	
Subcategory: Task  PHYSICAL  Shape: Abstract  Length (mm): 590  Length (in): 23 ½  Height (mm): 530  Height (in): 20 ½  Light Distribution: Adjustable / Direct  Weight (kg): 0.825  Weight (lbs): 1.82  Fixture Finish: WHI / BLK / TIM  Fixture Material: Aluminum Die Cast	Mounting Type: Portable
PHYSICAL Shape: Abstract Length (mm): 590 Length (in): 23 ½ Height (mm): 530 Height (in): 20 ½ Light Distribution: Adjustable / Direct Weight (kg): 0.825 Weight (lbs): 1.82 Fixture Finish: WHI / BLK / TIM Fixture Material: Aluminum Die Cast	Mounting Location: Table
Shape: Abstract  Length (mm): 590  Length (in): 23 ½  Height (mm): 530  Height (in): 20 ½  Light Distribution: Adjustable / Direct  Weight (kg): 0.825  Weight (lbs): 1.82  Fixture Finish: WHI / BLK / TIM  Fixture Material: Aluminum Die Cast	Subcategory: Task
Length (mm): 590  Length (in): 23 ¾  Height (in): 530  Height (in): 20 ¾  Light Distribution: Adjustable / Direct  Weight (kg): 0.825  Weight (lbs): 1.82  Fixture Finish: WHI / BLK / TIM  Fixture Material: Aluminum Die Cast	PHYSICAL
Length (in): 23 ¼  Height (mm): 530  Height (in): 20 ⅙  Light Distribution: Adjustable / Direct  Weight (kg): 0.825  Weight (lbs): 1.82  Fixture Finish: WHI / BLK / TIM  Fixture Material: Aluminum Die Cast	Shape: Abstract
Height (mm): 530  Height (in): 20 1/8  Light Distribution: Adjustable / Direct  Weight (kg): 0.825  Weight (lbs): 1.82  Fixture Finish: WHI / BLK / TIM  Fixture Material: Aluminum Die Cast	Length (mm): 590
Height (in): 20 ½ Light Distribution: Adjustable / Direct Weight (kg): 0.825 Weight (lbs): 1.82 Fixture Finish: WHI / BLK / TIM Fixture Material: Aluminum Die Cast	Length (in): 23 1/4
Light Distribution: Adjustable / Direct Weight (kg): 0.825 Weight (lbs): 1.82 Fixture Finish: WHI / BLK / TIM Fixture Material: Aluminum Die Cast	Height (mm): 530
Weight (kg): 0.825 Weight (lbs): 1.82 Fixture Finish: WHI / BLK / TIM Fixture Material: Aluminum Die Cast	Height (in): 20 $\frac{7}{8}$
Weight (lbs): 1.82 Fixture Finish: WHI / BLK / TIM Fixture Material: Aluminum Die Cast	Light Distribution: Adjustable / Direct
Fixture Finish: WHI / BLK / TIM Fixture Material: Aluminum Die Cast	Weight (kg): 0.825
Fixture Material: Aluminum Die Cast	Weight (lbs): 1.82
	Fixture Finish: WHI / BLK / TIM
ELECTRICAL	Fixture Material: Aluminum Die Cast
	ELECTRICAL

ELECTRICAL
Lamp Type: LED
Input Wattage (W): 10
Total Output Wattage (W): 8
Dimming: 5-Step Touch Dimming
Driver Location: Inline Transformer Plug
Input Voltage (V): 120
Output Voltage (V): 24
LED

#### LED


	LED
	Color Temperature (°K): 3000
	Max. Delivered Lumen (lm): 526
	Nominal Lumen (lm): 600
	CRI: >90 CRI
	Lamp Life (hrs): 50000

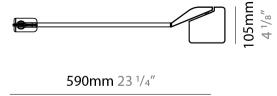
#### OPTICAL

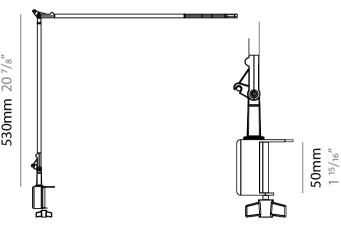
#### **RATINGS AND CERTIFICATIONS**

Certified By: Certified for North American Standards
IP rating: IP40

PROJECT
TYPE
SPECIFIER
QUANTITY
DATE







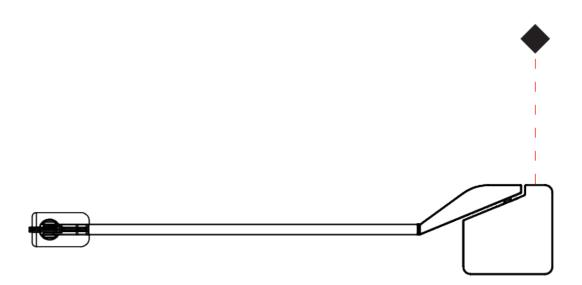




# **JACKIE - WITH CLAMP PORTABLE**

D84355-

PROJECT
ТУРЕ
SPECIFIER
QUANTITY
DATE







# **JACKIE - WITH BOLT DOWN PORTABLE**

#### D84359-

base number

Finish Options

 $1. To \ build\ a\ product\ code\ in\ our\ configurator\ select\ the\ specify\ button\ on\ the\ base\ model\ \#\ product\ page$ 

2. To build a manual product code on this datasheet choose from the options listed below in blue font and add the suffix to the base model #

#### GENERAL

Series: Jackie	
Subseries: Jackie - with Bolt Down	
Brand: Panzeri	
Division: Design	
Mounting Type: Portable	
Mounting Location: Table	
Subcategory: Task	

PHYSICAL	
Shape: Abstract	
Length (mm): 590	
Length (in): 23 1/4	
Height (mm): 530	
Height (in): 20 1/8	
Light Distribution: Adjustable / Direct	
Fixture Finish: WHI / BLK / TIM	
Fixture Material: Aluminum Die Cast	

#### EI ECTDICAL

ELECTRICAL
Lamp Type: LED
Input Wattage (W): 10
Total Output Wattage (W): 8
Dimming: 5-Step Touch Dimming
Driver Location: Inline Transformer Plug
Input Voltage (V): 120
Output Voltage (V): 24

#### LED


Color Temperature (°K): 3000
Max. Delivered Lumen (lm): 526
Nominal Lumen (lm): 600
CRI: >90 CRI
Lamp Life (hrs): 50000

#### OPTICAL

# RATINGS AND CERTIFICATIONS

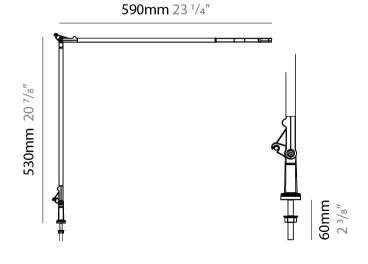
Cert	itied	By:	Certified	tor	North	American	Standards

IP rating: IP40









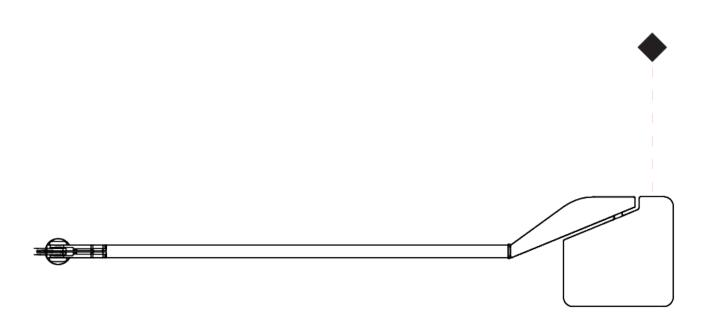




# **JACKIE - WITH BOLT DOWN PORTABLE**

D84359-

PROJECT
ТУРЕ
SPECIFIER
QUANTITY
DATE





# **ZANEEN**®

# **JACKIE PORTABLE**

### D84363-

base number

Finish Options

 $1. To \ build\ a\ product\ code\ in\ our\ configurator\ select\ the\ specify\ button\ on\ the\ base\ model\ \#\ product\ page$ 

2. To build a manual product code on this datasheet choose from the options listed below in blue font and add the suffix to the base model #

#### GENERAL

Series: Jackie	
Brand: Panzeri	
Division: Design	
Mounting Type: Portable	
Mounting Location: Floor	
Subcategory: Task	

#### PHYSICAL

Shape: Abstract
Length (mm): 590
Length (in): 23 1/4
Height (mm): 1280
Height (in): 50 3/8
Light Distribution: Adjustable / Direct
Weight (kg): 5.104
Weight (lbs): 11.25
Fixture Finish: WHI / BLK / TIM
Fixture Material: Aluminum Die Cast
Upon Request: Bolt Down

#### EI ECTDICAL

ELECTRICAL
Lamp Type: LED
Input Wattage (W): 10
Total Output Wattage (W): 8
Dimming: 5-Step Touch Dimming
Driver Location: Inline Transformer Plug
Input Voltage (V): 120
Output Voltage (V): 24

#### LED

Color Temperature (°K): 3000	
Max. Delivered Lumen (lm): 526	
Nominal Lumen (lm): 600	
CRI: >90 CRI	
Lamp Life (hrs): 50000	

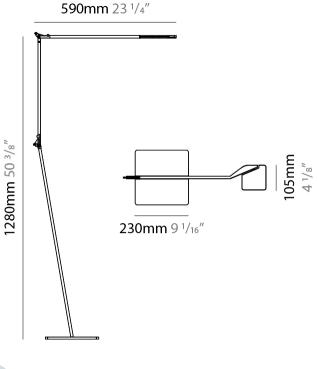
# OPTICAL

#### **RATINGS AND CERTIFICATIONS**

Certified By: Certified for North American Standards
IP rating: IP40







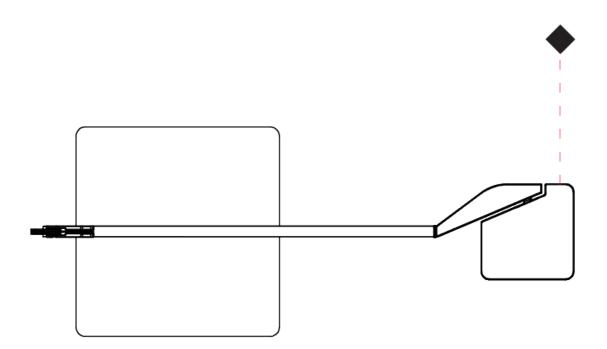




**JACKIE PORTABLE** 

D84363-

PROJECT
ТУРЕ
SPECIFIER
QUANTITY
DATE







# **JACKIE**

PROJECT	
TYPE	
SPECIFIER	
QUANTITY	
DATE	

#### **Fixture Finish**

White - WH	I	





**Digital:** Not all screens are calibrated the same, and therefore, colors will appear differently between screens. **Physical:** When texture is involved, there will be variations in color, character and tone within a product series and between product families.





# **JACKIE**

# **LEGEND**

	floor-mounted	¥	pivotable	*	special LED (upon request) RGB, RGBW, tunable, gold+, meat+, art+, fashion+
Ť	wall and ceiling: recessed and surface mounted	<u>`</u>	rotating		warm dim / natural dimming LED
		V.			0
1	ceiling-mounted and wall-mounted	Œ	illuminate tilted	0	rechargeable battery powered
$\rightarrow$	wall-mounted	Y	color of suspension cable	71400	fixture with natural vivid LED (upon request)
Y	omni-directional light distribution	↓	length of suspension cable	CRI	color rendering index
À	direct light distribution	Δ	reflector degree selection	(°K)	color temperature
	direct/indirect light distribution	s s	super spot	LM	lumen (luminous flux)
Y	indirect light distribution	*	lens	₩)	efficacy (lumens per watt)
	asymmetric light distribution	8	lens pack	UGR	Unified Glare Rating (UGR) range from 5-40
X	aura light distribution	0	shine ring	*	marine grade (AISI 316 stainless steel)
R	round wall or ceiling cut-out	0	integrated shine ring with diffuser	30	walk on
$\Box$	square wall or ceiling cut-out		free individual colors 01-29	<b>9</b>	drive on
4	the supplied jig specifies the cutout dimensions	C	individual colors: 00 (free of charge), 01-25 (extra charge)	OSC	Dark Sky Compliance
<b>d</b> **	minimum distance (meters) lamp - object	<b>♦</b>	luminaire part to be colored (F1)	Ġ	Americans with Disabilities Act (less than 4" off the wall located between 27"-84" from floor)
$\hat{\pm}$	recessed depth		luminaire part to be colored (F2)		lamp protected against explosion
<u></u>	ceiling thickness in mm		luminaire part to be colored (F3)		blown glass using traditional methods by master glass blower
1	ceiling thickness selection		luminaire part to be colored (F4)	<b>♦</b> ®	acoustic material
	dimmable DP (phase), DV (0-10V), DD (dali), DS (step-dim)	•	luminaire part to be colored (F5)		protection class I, protection insulation
C.S.	included or excluded LED driver/transformer/ control gear		color of 3-circuit adaptor		protection class II, protection insulation
8	separately switchable	$\odot$	indirect diffuser	. <b>@</b>	ETL Certified to UL and CSA Standards
<b>•</b>	sensor	0	direct diffuser	. (Ju) .	UL Certified to UL and CSA Standards
	remote control	0	ball-proof (upon request)	<b>(II</b> )	CSA Certified to UL and CSA Standards
9	available upon request	9	accessory	$\mathbf{Z}$	Certified for North American Standards

# **IP RATING**

IP20	protected against ingress of solid bodies greater than 12.5mm (finger)
IP33	protected against ingress of solid bodies greater than 2.5mm protected against sprays of water up to 60 degrees from the vertical (rain)
IP40	protected against ingress of solid bodies greater than 1mm (wire) no protection against the ingress of moisture
[P43]	protected against ingress of solid bodies greater than 1mm (wire) protected against sprays of water up to 60 degrees from the vertical (rain)
[P44]	protected against ingress of solid bodies greater than 1mm (wire) protected against water splashed from all directions
IP54	protected against limited ingress of dust (wet rooms/covered outdoor areas) protected against water splashed from all directions
IP65	protected against ingress of dust protected against jets of water
IP66	protected against ingress of dust protected against powerful jets of water or heavy seas
IP67	protected against ingress of dust protected against immersion of water between 15cm - 1m for 30 minutes
IP68	protected against ingress of dust protected against immersion of water under pressure for long periods

# **IK RATING**

100000	281496400 28-24-24-384-38-3-24-24-3-2-24-3-3-2-4-3-3-3-3-3-3-3-3-
IK02	protected against 0.2 joules impact (equivalent to 0.25kg mass dropped from 80mm above the surface)
<b>ІКОЗ</b>	protected against 0.35 joules impact (equivalent to 0.25kg mass dropped from 140mm above the surface)
IK04	protected against 0.5 joules impact (equivalent to 0.25kg mass dropped from 200mm above the surface)
IK05	protected against 0.7 joules impact (equivalent to 0.25kg mass dropped from 280mm above the surface)
1K06	protected against 1 joules impact (equivalent to 0.25kg mass dropped from 400mm above the surface)
IK07	protected against 2 joules impact (equivalent to 0.5kg mass dropped from 400mm above the surface)
IK08	protected against 5 joules impact (equivalent to 1.7kg mass dropped from 300mm above the surface)
IK09	protected against 10 joules impact (equivalent to 5.0kg mass dropped from 200mm above the surface)

protected against 20 joules impact (equivalent to 5.0kg mass dropped from 400mm above the surface)

protected against 0.14 joules impact (equivalent to 0.25kg mass dropped from 56mm above the surface)  $\,$