

### **EMMA SUSPENSION**

Canopy

D81539-

base number

Holder and

1.To build a product code in our configurator select the specify button on the base model # product page

2. To build a manual product code on this datasheet choose from the options listed below in blue font and add the suffix to the base model #

#### GENERAL

Series: Ladies Subseries: Emma Brand: Panzeri Division: Design Mounting Type: Suspension Mounting Location: Ceiling

Subcategory: Pendant PHYSICAL Shape: Abstract Diameter (mm): 260 Diameter (in): 10 1/4 Height (mm): 185 Height (in): 7 1/16 Max. Overall Height (mm): 2385 Max. Overall Height (in): 93 1/8 Light Distribution: Direct Weight (kg): 1.45 Weight (lbs): 3.19 Diffuser: Glass - See Finish Options Fixture Finish: CRY / STE / AMB / BRZ / TOB / GRN / WHI Holder Finish: BLK / MBR Fixture Material: Glass / Aluminum Cable Details: 2200mm / 86 5/8" Transparent Cable

### **ELECTRICAL**

Number of Lamps: 1 Lamp Type: LED Retrofit / CFL Bulb Included: Bulb Not Included Max. Wattage Per Lamp (W): 7 / 15 Lamp Base: E26 Input Voltage (V): 120 Upon Request: 277Vac / GU24


### LED

#### OPTICAL

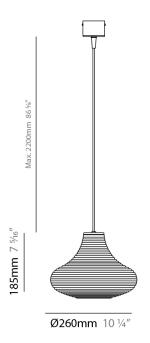
# RATINGS AND CERTIFICATIONS

Certified By: Certified for North American Standards

IP rating: IP20







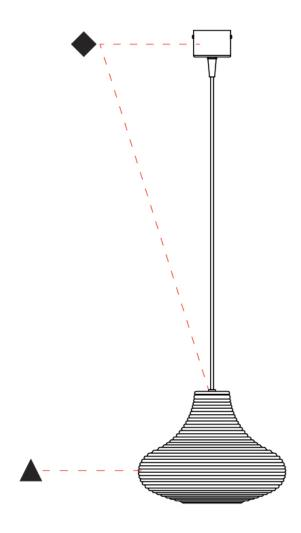




# **EMMA SUSPENSION**

D81539-

ROJECT	
YPE	
PECIFIER	
UANTITY	
ATE	







### **CLIO SUSPENSION**

### D81549-

base number

Holder and Canopy

1.To build a product code in our configurator select the specify button on the base model # product page

2. To build a manual product code on this datasheet choose from the options listed below in blue font and add the suffix to the base model #

#### GENERAL

Series: Ladies Subseries: Clio Brand: Panzeri Division: Design

Mounting Type: Suspension Mounting Location: Ceiling Subcategory: Pendant PHYSICAL Shape: Cylinder Diameter (mm): 85 Diameter (in): 3 \( \frac{1}{2} \) Height (mm): 310 Height (in): 12 1/16 Max. Overall Height (mm): 2310 Max. Overall Height (in): 90 15/16 Light Distribution: Direct Weight (kg): 1.20 Weight (lbs): 2.64 Diffuser: Glass - See Finish Options Fixture Finish: CRY / STE / AMB / BRZ / TOB / GRN / WHI Holder Finish: BLK / MBR Fixture Material: Glass / Aluminum Cable Details: 2200mm / 86 5/8" Transparent Cable

### **ELECTRICAL**

Number of Lamps: 1 Lamp Type: LED Retrofit Bulb Included: Bulb Not Included Max. Wattage Per Lamp (W): 7 Lamp Base: E26 Input Voltage (V): 120 Lamp Voltage (V): 120 Upon Request: 277Vac / GU24

### LED

### OPTICAL


### Certified By: Certified for North American Standards

RATINGS AND CERTIFICATIONS

IP rating: IP20

PROJECT	
ТҮРЕ	
SPECIFIER	
QUANTITY	
DATE	





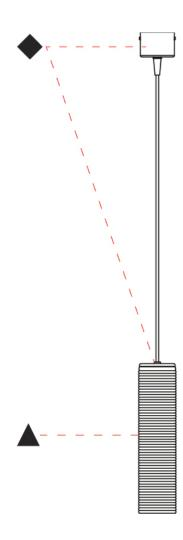




# **CLIO SUSPENSION**

D81549-

PROJECT		
TYPE		
SPECIFIER		
QUANTITY		
DATE		







### **OLIVIA SUSPENSION**

D81582-

base number

Holder and Canopy

1.To build a product code in our configurator select the specify button on the base model # product page

2. To build a manual product code on this datasheet choose from the options listed below in blue font and add the suffix to the base model #

#### GENERAL

Series: Ladies Subseries: Olivia Brand: Panzeri Division: Design Mounting Type: Suspension

Mounting Location: Ceiling Subcategory: Pendant PHYSICAL Shape: Abstract Diameter (mm): 130 Diameter (in): 5 1/8 Height (mm): 274 Height (in): 10 13/16 Max. Overall Height (mm): 2474 Max. Overall Height (in): 97 \% Light Distribution: Direct Weight (kg): 1.09 Weight (lbs): 2.40 Diffuser: Glass - See Finish Options Fixture Finish: CRY / STE / AMB / BRZ / TOB / GRN / WHI Holder Finish: BLK / MBR Fixture Material: Glass / Aluminum Cable Details: 2200mm / 86 5/8" Transparent Cable

### **ELECTRICAL**

Number of Lamps: 1 Lamp Type: LED Retrofit Lamp Shape: A19 Bulb Included: Bulb Not Included Max. Wattage Per Lamp (W): 7 / 15 Lamp Base: E26 Input Voltage (V): 120 Upon Request: 277Vac / GU24

#### LED

### OPTICAL

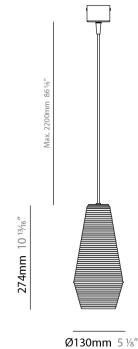
## Certified By: Certified for North American Standards

RATINGS AND CERTIFICATIONS

IP rating: IP20

PROJECT		
TYPE		
SPECIFIER		
QUANTITY		
DATE		





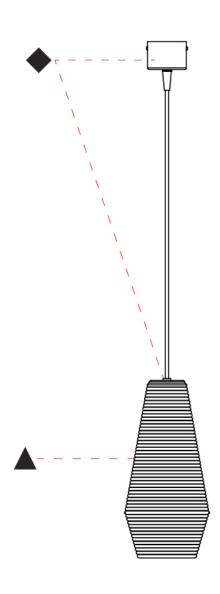




# **OLIVIA SUSPENSION**

D81582-

PROJECT	
YPE	_
PECIFIER	
QUANTITY	_
DATE	







# **LADIES MODULAR SYSTEM SUSPENSION**

### **D8LAD-MOD-SYS**

base number

1.To build a product code in our configurator select the specify button on the base model # product page

2. To build a manual product code on this datasheet choose from the options listed below in blue font and add the suffix to the base model #

#### **GENERAL**

Series: Ladies	
Subseries: Ladies Modular System	
Brand: Panzeri	
Division: Design	
Mounting Type: Suspension	
Mounting Location: Ceiling	
Subcategory: Modular	

#### PHYSICAL

#### **ELECTRICAL**

Lamp Type: LED Retrofit / CFL	
Bulb Included: Bulb Not Included	
Lamp Base: E26	
Input Voltage (V): 120	
Upon Request: 277Vac / GU24	

#### LED

#### OPTICAL

#### **RATINGS AND CERTIFICATIONS**

Certified By: Certified for North American Standards IP rating: IP20









# **LADIES**


COLOR FINISH CHART

PROJECT	
ТҮРЕ	
SPECIFIER	
QUANTITY	
DATE	

#### **Fixture Finish**













### **Holder Finish**

White - WHI





**Digital:** Not all screens are calibrated the same, and therefore, colors will appear differently between screens. **Physical:** When texture is involved, there will be variations in color, character and tone within a product series and between product families.





# **LADIES**

# **LEGEND**

Т		_			special LED (upon request) RGR_RGRW_tunable
	floor-mounted	¥	pivotable	⊛	special LED (upon request) RGB, RGBW, tunable, gold+, meat+, art+, fashion+
7	wall and ceiling: recessed and surface mounted	S	rotating	0	warm dim / natural dimming LED
$\uparrow$	ceiling-mounted and wall-mounted	Œ	illuminate tilted	0	rechargeable battery powered
$\rightarrow$	wall-mounted	I	color of suspension cable	THESE	fixture with natural vivid LED (upon request)
Y	omni-directional light distribution	↓	length of suspension cable	CRI	color rendering index
	direct light distribution		reflector degree selection	<b>(K)</b>	color temperature
X	direct/indirect light distribution	s s	super spot	(LM)	lumen (luminous flux)
Y	indirect light distribution	*	lens	₩ <u></u>	efficacy (lumens per watt)
	asymmetric light distribution	$\otimes$	lens pack	UGR	Unified Glare Rating (UGR) range from 5-40
X	aura light distribution	0	shine ring	*	marine grade (AISI 316 stainless steel)
R	round wall or ceiling cut-out	0	integrated shine ring with diffuser	3	walk on
7	square wall or ceiling cut-out		free individual colors 01-29	<b>②</b>	drive on
4	the supplied jig specifies the cutout dimensions	Ĉ	individual colors: 00 (free of charge), 01-25 (extra charge)	DSC	Dark Sky Compliance
<b>□+,</b> +	minimum distance (meters) lamp - object	<b>•</b>	luminaire part to be colored (F1)	Ġ	Americans with Disabilities Act (less than 4" off the wall located between 27"-84" from floor)
$\hat{\pm}$	recessed depth	lack	luminaire part to be colored (F2)		lamp protected against explosion
<b></b>	ceiling thickness in mm		luminaire part to be colored (F3)		blown glass using traditional methods by master glass blower
1	ceiling thickness selection		luminaire part to be colored (F4)	<b>♦</b> ®	acoustic material
	dimmable DP (phase), DV (0-10V), DD (dali), DS (step-dim)	•	luminaire part to be colored (F5)		protection class I, protection insulation
<b>₹</b>	included or excluded LED driver/transformer/ control gear	•	color of 3-circuit adaptor		protection class II, protection insulation
8	separately switchable	$\odot$	indirect diffuser	. <b>(1)</b>	ETL Certified to UL and CSA Standards
<b>9</b>	sensor	O	direct diffuser	։ (Մ) ու	UL Certified to UL and CSA Standards
	remote control	1	ball-proof (upon request)	<b>(1)</b>	CSA Certified to UL and CSA Standards
9	available upon request	0	accessory	<b>(Z</b> )	Certified for North American Standards

# **IP RATING**

IP20	protected against ingress of solid bodies greater than 12.5mm (finger)
IP33	protected against ingress of solid bodies greater than 2.5mm protected against sprays of water up to 60 degrees from the vertical (rain)
IP40	protected against ingress of solid bodies greater than 1mm (wire) no protection against the ingress of moisture
IP43	protected against ingress of solid bodies greater than 1mm (wire) protected against sprays of water up to 60 degrees from the vertical (rain)
IP44	protected against ingress of solid bodies greater than 1mm (wire) protected against water splashed from all directions
IP54	protected against limited ingress of dust (wet rooms/covered outdoor areas) protected against water splashed from all directions
IP65	protected against ingress of dust protected against jets of water
IP66	protected against ingress of dust protected against powerful jets of water or heavy seas
IP67	protected against ingress of dust protected against immersion of water between 15cm - 1m for 30 minutes
IP68	protected against ingress of dust protected against immersion of water under pressure for long periods

### **IK RATING**

above the surface)

IK02	protected against 0.2 joules impact (equivalent to 0.25kg mass dropped from 80mm above the surface)
ІКОЗ	protected against 0.35 joules impact (equivalent to 0.25kg mass dropped from 140mm above the surface)
IK04	protected against 0.5 joules impact (equivalent to 0.25kg mass dropped from 200mm above the surface)
IK05	protected against 0.7 joules impact (equivalent to 0.25kg mass dropped from 280mm above the surface)
IK06	protected against 1 joules impact (equivalent to 0.25kg mass dropped from 400mm above the surface)
IK07	protected against 2 joules impact (equivalent to 0.5kg mass dropped from 400mm above the surface)
IK08	protected against 5 joules impact (equivalent to 1.7kg mass dropped from 300mm above the surface)
IK09	protected against 10 joules impact (equivalent to 5.0kg mass dropped from 200mm above the surface)

protected against 20 joules impact (equivalent to 5.0kg mass dropped from 400mm above the surface)

protected against 0.14 joules impact (equivalent to 0.25kg mass dropped from 56mm