LUA DOUBLE SUSPENSION

D41033-

base number Finish Options

1. To build a product code in our configurator select the specify button on the base model # product page

2. To build a manual product code on this datasheet choose from the options listed below in blue font and add the suffix to the base model #

GENERAL

| Series: Lua |
|--|
| Subseries: Lua Double |
| Brand: Icone |
| Division: Design |
| Mounting Type: Suspension |
| Mounting Location: Ceiling |
| Subcategory: Pendant |
| PHYSICAL |
| Shape: Disc |
| Diameter (mm): 310 |
| Diameter (in): 12 ³ / ₁₆ |
| Width (mm): 400 |
| Width (in): $15\frac{3}{4}$ |
| Height (mm): 600 |
| Height (in): 23 ⁵ / ₈ |
| Light Distribution: Indirect |
| Fixture Finish: WHI / DCS / WAM / WGS / CGS |
| Fixture Material: Aluminum |

ELECTRICAL

| LEEGTHGHE |
|---|
| Lamp Type: LED |
| Input Wattage (W): 50 |
| Dimming: Electronic Low Voltage Dimming |
| Input Voltage (V): 120Vac Direct Line |
| |


LED

| Color Temperature (°K): 3000 | |
|------------------------------|--|
| Nominal Lumen (lm): 4250 | |
| CRI: >90 CRI | |
| Lamp Life (hrs): 50000 | |

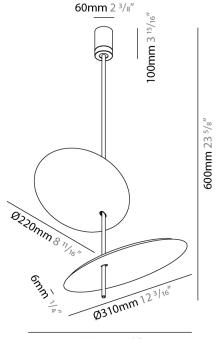
OPTICAL

RATINGS AND CERTIFICATIONS

Certified By: Certified for North American Standards IP rating: IP20







400mm 15 3/4"

Zaneen Group Inc. © 2024, T 1800-388-3382, F 416-247-9319, www.zaneen.com

Available for International specifications by adding 'INT' at the end of the existing Model #. For assistance on 'custom' specifications, contact zteam@zaneen.com.

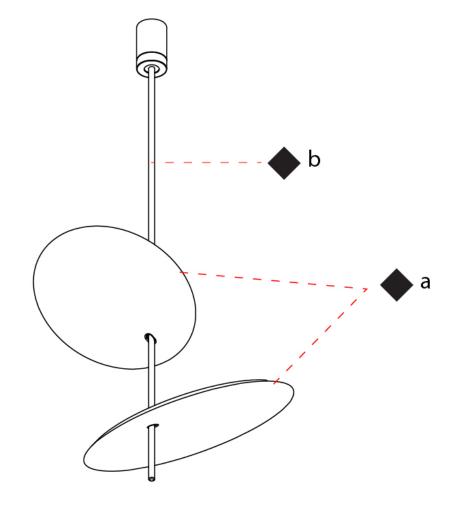
In a constant effort to supply the best product, we reserve the right to change specifications or materials without notice. The most recent specification sheets are found at zaneen.com

ZANEEN.

LUA DOUBLE SUSPENSION

D41033-

| PROJECT | | | |
|-----------|--|--|--|
| TYPE | | | |
| SPECIFIER | | | |
| QUANTITY | | | |
| DATE | | | |
| | | | |



LUA SINGLE SUSPENSION

D41034-

base number Finish Options

1. To build a product code in our configurator select the specify button on the base model # product page

2. To build a manual product code on this datasheet choose from the options listed below in blue font and add the suffix to the base model #

GENERAL

| Series: Lua |
|---|
| Subseries: Lua Single |
| Brand: Icone |
| Division: Design |
| Mounting Type: Suspension |
| Mounting Location: Ceiling |
| Subcategory: Pendant |
| PHYSICAL |
| Shape: Disc |
| Diameter (mm): 600 |
| Diameter (in): 23 ⁵ / ₈ |
| Height (mm): 600 |
| Height (in): 23 $\frac{1}{3}$ |
| Light Distribution: Indirect |
| Fixture Finish: WHI / DCS / WAM / WGS / CGS |
| Fixture Material: Aluminum |
| |

ELECTRICAL

| Lamp Type: LED |
|---|
| Total Output Wattage (W): 90 |
| Dimming: Electronic Low Voltage Dimming |
| Input Voltage (V): 120Vac Direct Line |
| |

LED

| Lamp Life (hrs): 50000 | |
|------------------------------|--|
| CRI: >90 CRI | |
| Nominal Lumen (lm): 7650 | |
| Color Temperature (°K): 3000 | |

OPTICAL

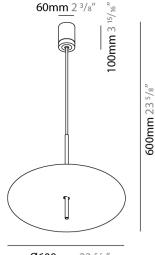
RATINGS AND CERTIFICATIONS

Certified By: Certified for North American Standards IP rating: IP20



| PROJECT | | | |
|-----------|--|--|--|
| ТҮРЕ | | | |
| SPECIFIER | | | |
| QUANTITY | | | |
| DATE | | | |





Ø600mm 23 5/8"

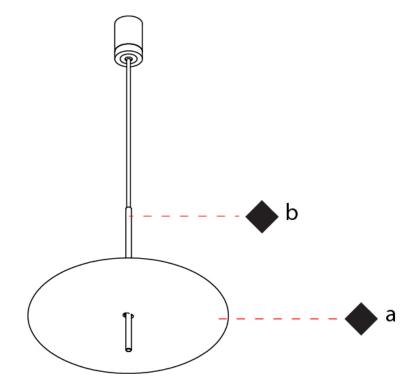
ZANEEN.

LUA SINGLE SUSPENSION

D41034-

PROJECT

| PROJECT | | | |
|-----------|--|--|--|
| ТҮРЕ | | | |
| SPECIFIER | | | |
| QUANTITY | | | |
| DATE | | | |



Zaneen Group Inc. © 2024, T 1800-388-3382, F 416-247-9319, www.zaneen.com

LUA SINGLE SURFACE

D43012-

base number Finish Options

1. To build a product code in our configurator select the specify button on the base model # product page

2. To build a manual product code on this datasheet choose from the options listed below in blue font and add the suffix to the base model #

GENERAL

| Series: Lua |
|--|
| Subseries: Lua Single |
| Brand: Icone |
| Division: Design |
| Mounting Type: Surface |
| Mounting Location: Wall |
| Subcategory: Ambient |
| PHYSICAL |
| Shape: Disc |
| Diameter (mm): 310 |
| Diameter (in): 12 ³ / ₁₆ |
| Depth (mm): 180 |
| Depth (in): $7\frac{1}{16}$ |
| Light Distribution: Indirect |
| Fixture Finish: WHI / DCS / WAM / WGS / CGS |
| Fixture Material: Aluminum |
| |

ELECTRICAL

| Lamp Type: LED | |
|---|--|
| Total Output Wattage (W): 30 | |
| Dimming: Electronic Low Voltage Dimming | |
| Input Voltage (V): 120Vac Direct Line | |
| | |

LED

| Color Temperature (°K): 3000 | |
|------------------------------|--|
| Nominal Lumen (lm): 2550 | |
| CRI: >90 CRI | |
| Lamp Life (hrs): 50000 | |
| | |

OPTICAL

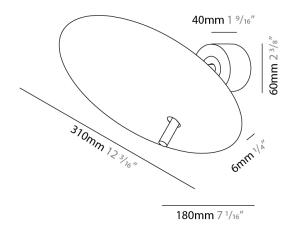
RATINGS AND CERTIFICATIONS

Certified By: Certified for North American Standards IP rating: IP20



| PROJECT | | | |
|-----------|--|--|--|
| TYPE | | | |
| SPECIFIER | | | |
| QUANTITY | | | |
| DATE | | | |





370mm 14 9/16"

Zaneen Group Inc. © 2024, T 1800-388-3382, F 416-247-9319, www.zaneen.com

Available for International specifications by adding 'INT' at the end of the existing Model #. For assistance on 'custom' specifications, contact zteam@zaneen.com.

Page 5/16

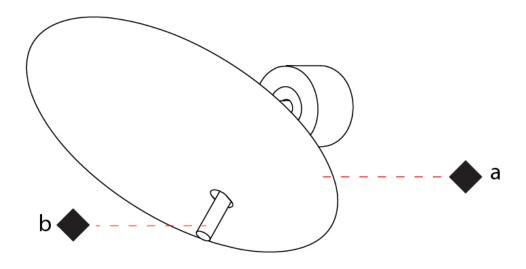


LUA SINGLE SURFACE

D43012-

PROJECT

| PROJECT | | | |
|-----------|--|--|--|
| ТҮРЕ | | | |
| SPECIFIER | | | |
| QUANTITY | | | |
| DATE | | | |



Zaneen Group Inc. © 2024, T 1800-388-3382, F 416-247-9319, www.zaneen.com

LUA SINGLE SURFACE

D43015-

base number Finish Options

1. To build a product code in our configurator select the specify button on the base model # product page

2. To build a manual product code on this datasheet choose from the options listed below in blue font and add the suffix to the base model #

GENERAL

| Series: Lua |
|--|
| Subseries: Lua Single |
| Brand: Icone |
| Division: Design |
| Mounting Type: Surface |
| Mounting Location: Wall |
| Subcategory: Ambient |
| PHYSICAL |
| Shape: Disc |
| Diameter (mm): 220 |
| Diameter (in): 8 ¹¹ / ₁₆ |
| Length (mm): 140 |
| Length (in): $5\frac{1}{2}$ |
| Light Distribution: Indirect |
| Fixture Finish: WHI / DCS / WAM / WGS / CGS |
| Fixture Material: Aluminum |

ELECTRICAL

| Lamp Type: LED |
|---|
| Total Output Wattage (W): 20 |
| Dimming: Electronic Low Voltage Dimming |
| Driver Included: No |
| Input Voltage (V): 120Vac Direct Line |
| |

LED

| Color Temperature (°K): 3000 | |
|------------------------------|--|
| Nominal Lumen (lm): 1700 | |
| CRI: >90 CRI | |
| Lamp Life (hrs): 50000 | |

OPTICAL

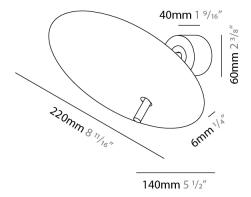
RATINGS AND CERTIFICATIONS

Certified By: Certified for North American Standards IP rating: IP20



| PROJECT | | | |
|-----------|--|--|--|
| TYPE | | | |
| SPECIFIER | | | |
| QUANTITY | | | |
| DATE | | | |





270mm 10 5/8"

Zaneen Group Inc. © 2024, T 1800-388-3382, F 416-247-9319, www.zaneen.com

Available for International specifications by adding 'INT' at the end of the existing Model #. For assistance on 'custom' specifications, contact zteam@zaneen.com.

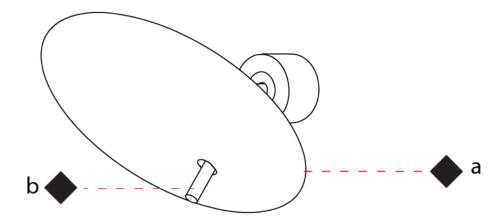


LUA SINGLE SURFACE

D43015-

PROJECT

| PROJECT | | | |
|-----------|--|--|--|
| ТҮРЕ | | | |
| SPECIFIER | | | |
| QUANTITY | | | |
| DATE | | | |
| | | | |



Zaneen Group Inc. © 2024, T 1800-388-3382, F 416-247-9319, www.zaneen.com

LUA PORTABLE

D44004-

Finish Options base number

1. To build a product code in our configurator select the specify button on the base model # product page

2. To build a manual product code on this datasheet choose from the options listed below in blue font and add the suffix to the base model #

GENERAL

| Series: Lua |
|---|
| Brand: Icone |
| Division: Design |
| Mounting Type: Portable |
| Mounting Location: Table |
| Subcategory: Ambient |
| PHYSICAL |
| Shape: Round |
| Diameter (mm): 310 |
| Diameter (in): 12 $\frac{3}{16}$ |
| Length (mm): 680 |
| Length (in): 26 ³ / ₄ |
| Light Distribution: Indirect |
| Fixture Finish: WHI / DCS / WAM / WGS / CGS |
| Fixture Material: Aluminum |
| Upon Request: Bolt Down |
| ELECTRICAL |
| Lamp Type: LED |
| Total Output Wattage (W): 30 |

| · · · · · · · · · · · · · · · · · · · | |
|--|--|
| Dimming: Electronic Low Voltage Dimming | |
| Driver Location: Inline Transformer Plug | |
| Input Voltage (V): 120 | |
| | |

LED

| Color Temperature (°K): 3000 | |
|------------------------------|--|
| Nominal Lumen (lm): 2550 | |
| CRI: >90 CRI | |
| Lamp Life (hrs): 50000 | |

OPTICAL

RATINGS AND CERTIFICATIONS

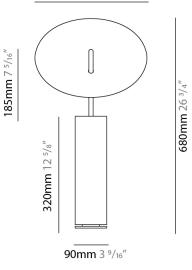
| Certified By: Certified for North American Standards | |
|--|--|
| IP rating: IP20 | |



| PROJECT | | |
|-----------|--|--|
| ТҮРЕ | | |
| SPECIFIER | | |
| QUANTITY | | |
| DATE | | |



Ø310mm 12 3/16"



Zaneen Group Inc. © 2024, T 1800-388-3382, F 416-247-9319, www.zaneen.com

Available for International specifications by adding 'INT' at the end of the existing Model #. For assistance on 'custom' specifications, contact zteam@zaneen.com.

In a constant effort to supply the best product, we reserve the right to change specifications or materials without notice. The most recent specification sheets are found at zaneen.com

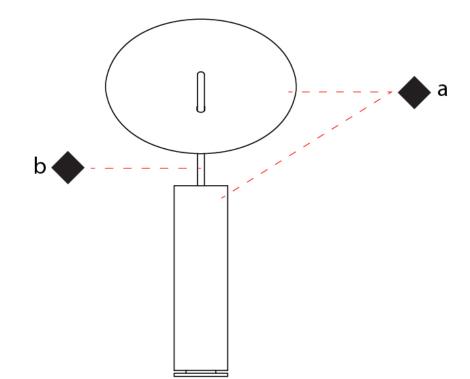


LUA PORTABLE

D44004-

PROJECT

| PROJECT | | | |
|-----------|--|--|--|
| ТҮРЕ | | | |
| SPECIFIER | | | |
| QUANTITY | | | |
| DATE | | | |



Zaneen Group Inc. © 2024, T 1800-388-3382, F 416-247-9319, www.zaneen.com

LUA PORTABLE

D44005-

Finish Options base number

1. To build a product code in our configurator select the specify button on the base model # product page

2. To build a manual product code on this datasheet choose from the options listed below in blue font and add the suffix to the base model #

GENERAL

| Brand: Icone |
|--|
| Division: Design |
| Mounting Type: Portable |
| Mounting Location: Table |
| Subcategory: Ambient |
| PHYSICAL |
| Shape: Round |
| Diameter (mm): 220 |
| Diameter (in): 8 ¹¹ / ₁₆ |
| Length (mm): 460 |
| Length (in): 18 1/8 |
| Light Distribution: Indirect |
| Fixture Finish: WHI / DCS / WAM / WGS / CGS |
| Fixture Material: Aluminum |
| Upon Request: Bolt Down |
| ELECTRICAL |
| Lamp Type: LED |
| Total Output Wattage (W): 15 |

| Total Output Wattage (W): 15 | |
|--|--|
| Dimming: Electronic Low Voltage Dimming | |
| Driver Location: Inline Transformer Plug | |
| Input Voltage (V): 120 | |
| | |

LED

| Color Temperature (°K): 3000 | |
|------------------------------|--|
| Nominal Lumen (lm): 1275 | |
| CRI: >90 CRI | |
| Lamp Life (hrs): 50000 | |

OPTICAL

RATINGS AND CERTIFICATIONS

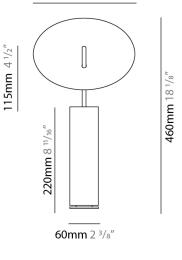
Certified By: Certified for North American Standards IP rating: IP20



| DATE | | | |
|-----------|------|--|--|
| QUANTITY | | | |
| SPECIFIER | | | |
| TYPE | | | |
| PROJECT | | | |



Ø220mm 8 11/16"



Zaneen Group Inc. © 2024, T 1800-388-3382, F 416-247-9319, www.zaneen.com

Available for International specifications by adding 'INT' at the end of the existing Model #. For assistance on 'custom' specifications, contact zteam@zaneen.com.

In a constant effort to supply the best product, we reserve the right to change specifications or materials without notice. The most recent specification sheets are found at zaneen.com

Page 11/16

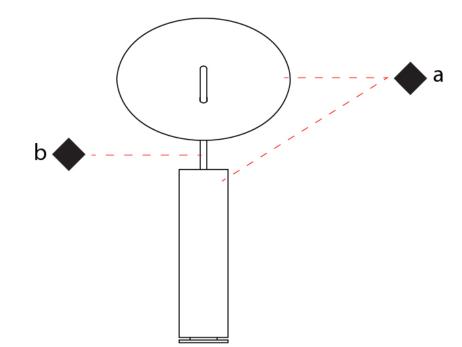


LUA PORTABLE

D44005-

PROJECT

| PROJECT | | | |
|-----------|---|--|--|
| TYPE | · | | |
| SPECIFIER | | | |
| QUANTITY | | | |
| DATE | | | |
| | | | |



Zaneen Group Inc. © 2024, T 1800-388-3382, F 416-247-9319, www.zaneen.com

LUA PORTABLE

D44006-

base number Finish Options

1. To build a product code in our configurator select the specify button on the base model # product page

2. To build a manual product code on this datasheet choose from the options listed below in blue font and add the suffix to the base model #

GENERAL

| Series: Lua |
|--|
| Brand: Icone |
| Division: Design |
| Mounting Type: Portable |
| Mounting Location: Floor |
| Subcategory: Ambient |
| PHYSICAL |
| Shape: Round |
| Diameter (mm): 310 |
| Diameter (in): 12 ³ / ₁₆ |
| Length (mm): 1900 |
| Length (in): 74 ¹³ / ₁₆ |
| Light Distribution: Indirect |
| Fixture Finish: WHI / DCS / WAM / WGS / CGS |
| Fixture Material: Aluminum |
| Upon Request: Bolt Down |
| ELECTRICAL |
| Lamp Type: LED |
| Total Output Wattage (W): 30 |
| |

Driver Location: Inline Transformer Plug

Input Voltage (V): 120

Lamp Life (hrs): 50000

Color Temperature (°K): 3000 Nominal Lumen (lm): 2550

RATINGS AND CERTIFICATIONS

Certified By: Certified for North American Standards

LED

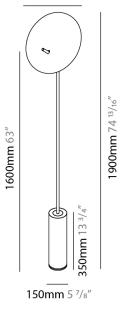
CRI: >90 CRI

OPTICAL

IP rating: IP20



Ø310mm 12 3/16"



Zaneen Group Inc. © 2024, T 1800-388-3382, F 416-247-9319, www.zaneen.com

Available for International specifications by adding 'INT' at the end of the existing Model #. For assistance on 'custom' specifications, contact zteam@zaneen.com.

In a constant effort to supply the best product, we reserve the right to change specifications or materials without notice. The most recent specification sheets are found at zaneen.com

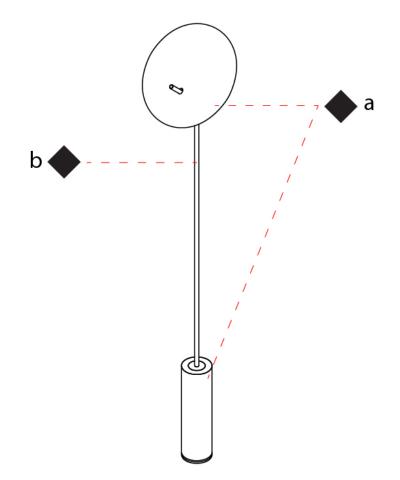


LUA PORTABLE

D44006-

PROJECT

| PROJECT | | |
|-----------|--|--|
| ТҮРЕ | | |
| SPECIFIER | | |
| QUANTITY | | |
| DATE | | |
| | | |



Zaneen Group Inc. © 2024, T 1800-388-3382, F 416-247-9319, www.zaneen.com

Available for International specifications by adding 'INT' at the end of the existing Model #. For assistance on 'custom' specifications, contact zteam@zaneen.com.

Page 14/16



LUA COLOR FINISH CHART

PROJECT

| PROJECT | | | |
|-----------|--|--|--|
| ТҮРЕ | | | |
| SPECIFIER | | | |
| QUANTITY | | | |
| DATE | | | |
| | | | |

Fixture Finish

White - WHI



White/Aluminium - WAM



Copper/Gold Silver - CGS



Digital: Not all screens are calibrated the same, and therefore, colors will appear differently between screens. Physical: When texture is involved, there will be variations in color, character and tone within a product series and between product families.



ZANEEN.

PROJECT

TYPE

SPECIFIER

QUANTITY

DATE

LEGEND

LUA

| ↓_ | floor-mounted | ¥ | pivotable | \circledast | special LED (upon request) RGB, RGBW, tunable, gold+, meat+, art+, fashion+ |
|---------------|--|---------|--|---------------|--|
| $\overline{}$ | wall and ceiling: recessed and surface mounted | C | rotating | 0 | warm dim / natural dimming LED |
| \uparrow | ceiling-mounted and wall-mounted | Œ | illuminate tilted | Ø | rechargeable battery powered |
| \rightarrow | wall-mounted | T | color of suspension cable | 1111 1140 | fixture with natural vivid LED (upon request) |
| Y | omni-directional light distribution | | length of suspension cable | CRI | color rendering index |
| Ä | direct light distribution | Δ | reflector degree selection | °K | color temperature |
| X | direct/indirect light distribution | s s | super spot | LM | lumen (luminous flux) |
| Y | indirect light distribution | * | lens | (₩ | efficacy (lumens per watt) |
| | asymmetric light distribution | Ø | lens pack | UGR | Unified Glare Rating (UGR) range from 5-40 |
| Ä | aura light distribution | 0 | shine ring | 3 | marine grade (AISI 316 stainless steel) |
| R | round wall or ceiling cut-out | \odot | integrated shine ring with diffuser | ٢ | walk on |
| 5 | square wall or ceiling cut-out | Ū. | free individual colors 01-29 | | drive on |
| d | the supplied jig specifies the cutout dimensions | ů). | individual colors: 00 (free of charge), 01-25 (extra charge) | B SC | Dark Sky Compliance |
| (]** | minimum distance (meters) lamp - object | ۲ | luminaire part to be colored (F1) | Ġ | Americans with Disabilities Act (less than 4" off the wall located between 27"-84" from floor) |
| £ | recessed depth | | luminaire part to be colored (F2) | | lamp protected against explosion |
| | ceiling thickness in mm | | luminaire part to be colored (F3) | | blown glass using traditional methods by master glass blower |
| | ceiling thickness selection | | luminaire part to be colored (F4) | ۥ | acoustic material |
| | dimmable DP (phase), DV (0-10V), DD (dali), DS (step-dim) | | luminaire part to be colored (F5) | | protection class I, protection insulation |
| 6 | included or excluded LED driver/transformer/ control gear | | color of 3-circuit adaptor | | protection class II, protection insulation |
| R | separately switchable | \odot | indirect diffuser | | ETL Certified to UL and CSA Standards |
| シリ | sensor | D | direct diffuser | c (UL) us | UL Certified to UL and CSA Standards |
| Ĩ | remote control | \odot | ball-proof (upon request) | œ. | CSA Certified to UL and CSA Standards |
| 2 | available upon request | U | accessory | Z | Certified for North American Standards |

IP RATING

| IP20 | protected against ingress of solid bodies greater than 12.5mm (finger) |
|------|--|
| IP33 | protected against ingress of solid bodies greater than 2.5mm protected against sprays of water up to 60 degrees from the vertical (rain) |
| IP40 | protected against ingress of solid bodies greater than 1mm (wire) no protection against the ingress of moisture |
| IP43 | protected against ingress of solid bodies greater than 1mm (wire) protected against sprays of water up to 60 degrees from the vertical (rain) |
| IP44 | protected against ingress of solid bodies greater than 1mm (wire) protected against water splashed from all directions |
| IP54 | protected against limited ingress of dust (wet rooms/covered outdoor areas) protected against water splashed from all directions |
| IP65 | protected against ingress of dust protected against jets of water |
| 1966 | protected against ingress of dust protected against powerful jets of water or heavy seas |
| IP67 | protected against ingress of dust protected against immersion of water between 15cm - 1m for 30 minutes |
| 1968 | protected against ingress of dust protected against immersion of water under pressure for long periods |

IK RATING

| КОТ | protected against 0.14 joules impact (equivalent to 0.25kg mass dropped from 56mm above the surface) |
|------|---|
| КО2 | protected against 0.2 joules impact (equivalent to 0.25kg mass dropped from 80mm above the surface) |
| КОЗ | protected against 0.35 joules impact (equivalent to 0.25kg mass dropped from 140mm above the surface) |
| КО4 | protected against 0.5 joules impact (equivalent to 0.25kg mass dropped from 200mm above the surface) |
| КО5 | protected against 0.7 joules impact (equivalent to 0.25kg mass dropped from 280mm above the surface) |
| КОб | protected against 1 joules impact (equivalent to 0.25kg mass dropped from 400mm above the surface) |
| IK07 | protected against 2 joules impact (equivalent to 0.5kg mass dropped from 400mm above the surface) |
| КОВ | protected against 5 joules impact (equivalent to 1.7kg mass dropped from 300mm above the surface) |
| 1609 | protected against 10 joules impact (equivalent to 5.0kg mass dropped from 200mm above the surface) |
| К10 | protected against 20 joules impact (equivalent to 5.0kg mass dropped from 400mm above the surface) |

Page 16/16