# ZANEEN.

# **MAGIQ 2 CELL KORONA TRIMLESS**

A35569		-	-	-
base number	Color	Finishes	Finish	Reflector
	Temperature	(Diamond)	Ontions	Ontions

1.To build a product code in our configurator select the specify button on the base model # product page

2. To build a manual product code on this datasheet choose from the options listed below in blue font and add the suffix to the base model #

### **GENERAL**

Series: Magiq	
Subseries: Magiq 2 Cell Korona	
Brand: Prolicht	
Division: Architectural	
Mounting Type: Trimless	
Mounting Location: Ceiling	
Subcategory: Downlight	

Division: Architectural  Mounting Type: Trimless  Mounting Location: Ceiling  Subcategory: Downlight  PHYSICAL  Shape: Rectangle  Length (mm): 70  Length (in): 2 ¾  Width (mm): 35  Width (in): 1 ⅓  Height (mm): 65  Height (in): 2 ∮  Ceiling Thickness (mm): 12.5  Ceiling Thickness (in): 1/2  Min. Recessing Depth (mm): 100  Min. Recessing Depth (in): 3 ½  Light Distribution: Direct  Weight (kg): 0.246  Weight (lbs): 0.54  Fixture Finish: SSR / BKV / CWI / CRY / HAB / LAG / UFT / ITA / RUA / RUR /	
Mounting Location: Ceiling Subcategory: Downlight  PHYSICAL  Shape: Rectangle Length (mm): 70 Length (in): 2 $\frac{3}{4}$ Width (mm): 35 Width (in): 1 $\frac{3}{8}$ Height (mm): 65 Height (in): 2 $\frac{9}{4}$ Ceiling Thickness (mm): 12.5 Ceiling Thickness (in): 1/2 Min. Recessing Depth (mm): 100 Min. Recessing Depth (in): 3 $\frac{15}{4}$ Light Distribution: Direct Weight (kg): 0.246 Weight (lbs): 0.54	Division: Architectural
Subcategory: Downlight  PHYSICAL  Shape: Rectangle  Length (mm): 70  Length (in): 2 <sup>3</sup> / <sub>4</sub> Width (mm): 35  Width (in): 1 <sup>3</sup> / <sub>6</sub> Height (mm): 65  Height (in): 2 <sup>3</sup> / <sub>16</sub> Ceiling Thickness (mm): 12.5  Ceiling Thickness (in): 1/2  Min. Recessing Depth (mm): 100  Min. Recessing Depth (in): 3 <sup>15</sup> / <sub>16</sub> Light Distribution: Direct  Weight (kg): 0.246  Weight (lbs): 0.54	Mounting Type: Trimless
PHYSICAL  Shape: Rectangle  Length (mm): 70  Length (in): 2 <sup>3</sup> / <sub>4</sub> Width (mm): 35  Width (in): 1 <sup>3</sup> / <sub>8</sub> Height (mm): 65  Height (in): 2 <sup>3</sup> / <sub>16</sub> Ceiling Thickness (mm): 12.5  Ceiling Thickness (in): 1/2  Min. Recessing Depth (mm): 100  Min. Recessing Depth (in): 3 <sup>15</sup> / <sub>16</sub> Light Distribution: Direct  Weight (kg): 0.246  Weight (lbs): 0.54	Mounting Location: Ceiling
Shape: Rectangle Length (mm): 70 Length (in): 2 $\frac{3}{4}$ Width (mm): 35 Width (in): 1 $\frac{3}{8}$ Height (in): 65 Height (in): 2 $\frac{9}{16}$ Ceiling Thickness (mm): 12.5 Ceiling Thickness (in): 1/2 Min. Recessing Depth (in): 3 $\frac{15}{4}$ Light Distribution: Direct Weight (kg): 0.246 Weight (lbs): 0.54	Subcategory: Downlight
Length (mm): 70  Length (in): 2 <sup>3</sup> / <sub>4</sub> Width (mm): 35  Width (in): 1 <sup>3</sup> / <sub>8</sub> Height (in): 65  Height (in): 2 <sup>9</sup> / <sub>16</sub> Ceiling Thickness (mm): 12.5  Ceiling Thickness (in): 1/2  Min. Recessing Depth (mm): 100  Min. Recessing Depth (in): 3 <sup>15</sup> / <sub>16</sub> Light Distribution: Direct  Weight (kg): 0.246  Weight (lbs): 0.54	PHYSICAL
Length (in): $2^{\frac{3}{4}}$ Width (mm): 35 Width (in): $1^{\frac{3}{8}}$ Height (mm): 65 Height (in): $2^{\frac{9}{16}}$ Ceiling Thickness (mm): 12.5 Ceiling Thickness (in): $1/2$ Min. Recessing Depth (mm): 100 Min. Recessing Depth (in): $3^{\frac{15}{16}}$ Light Distribution: Direct Weight (kg): 0.246 Weight (lbs): 0.54	Shape: Rectangle
Width (mm): 35  Width (in): $1\frac{3}{8}$ Height (mm): 65  Height (in): $2\frac{9}{16}$ Ceiling Thickness (mm): 12.5  Ceiling Thickness (in): $1/2$ Min. Recessing Depth (mm): 100  Min. Recessing Depth (in): $3\frac{15}{16}$ Light Distribution: Direct  Weight (kg): 0.246  Weight (lbs): 0.54	Length (mm): 70
Width (in): 1 $\frac{3}{8}$ Height (mm): 65 Height (in): 2 $\frac{9}{16}$ Ceiling Thickness (mm): 12.5 Ceiling Thickness (in): 1/2 Min. Recessing Depth (mm): 100 Min. Recessing Depth (in): 3 $\frac{15}{16}$ Light Distribution: Direct Weight (kg): 0.246 Weight (lbs): 0.54	Length (in): 2 <sup>3</sup> / <sub>4</sub>
Height (mm): 65 Height (in): 2 ${}^9/_{16}$ Ceiling Thickness (mm): 12.5 Ceiling Thickness (in): 1/2 Min. Recessing Depth (mm): 100 Min. Recessing Depth (in): 3 ${}^{15}/_{16}$ Light Distribution: Direct Weight (kg): 0.246 Weight (lbs): 0.54	Width (mm): 35
Height (in): 2 $\frac{9}{16}$ Ceiling Thickness (mm): 12.5 Ceiling Thickness (in): 1/2 Min. Recessing Depth (mm): 100 Min. Recessing Depth (in): 3 $\frac{15}{16}$ Light Distribution: Direct Weight (kg): 0.246 Weight (lbs): 0.54	Width (in): $1\frac{3}{8}$
Ceiling Thickness (mm): 12.5 Ceiling Thickness (in): 1/2 Min. Recessing Depth (mm): 100 Min. Recessing Depth (in): 3 15/16 Light Distribution: Direct Weight (kg): 0.246 Weight (lbs): 0.54	Height (mm): 65
Ceiling Thickness (in): 1/2  Min. Recessing Depth (mm): 100  Min. Recessing Depth (in): 3 15/16  Light Distribution: Direct  Weight (kg): 0.246  Weight (lbs): 0.54	Height (in): 2 <sup>9</sup> / <sub>16</sub>
Min. Recessing Depth (mm): 100 Min. Recessing Depth (in): 3 15/16 Light Distribution: Direct Weight (kg): 0.246 Weight (lbs): 0.54	Ceiling Thickness (mm): 12.5
Min. Recessing Depth (in): 3 <sup>15</sup> / <sub>16</sub> Light Distribution: Direct Weight (kg): 0.246 Weight (lbs): 0.54	Ceiling Thickness (in): 1/2
Light Distribution: Direct Weight (kg): 0.246 Weight (lbs): 0.54	Min. Recessing Depth (mm): 100
Weight (kg): 0.246 Weight (lbs): 0.54	Min. Recessing Depth (in): 3 <sup>15</sup> / <sub>16</sub>
Weight (lbs): 0.54	Light Distribution: Direct
	Weight (kg): 0.246
Fixture Finish: SSR / BKV / CWI / CRY / HAB / LAG / UFT / ITA / RUA / RUR /	Weight (lbs): 0.54
	Fixture Finish: SSR / BKV / CWI / CRY / HAB / LAG / UFT / ITA / RUA / RUR /

MIC / FTG / MYG / TWT / LOD / PUS / FRO / FUP / KIA / POP / BLS / SPG / MEY / GOH / GUM / CHC / COM / ABZ / JAG / OBR / MOS / ROR

Holder Finish: WHI / BLK Fixture Material: Aluminum Die Cast Cut-out Measurements: 82mm / 3 1/4" x 42mm / 1 5/8"

Upon Request: Unique Ceiling Thickness

### **ELECTRICAL**

Lamp Type: LED (Zhaga Standard) Input Wattage (W): 7.7 Total Output Wattage (W): 6.6 Dimming: Tri-Mode (Non-Dimming and Phase Dimming (120Vac only) and 0-10V Dimming) Driver Included: No Driver Location: Remote Driver Type: Constant Current - Universal Driver Class: Class 2 Input Voltage (V): 120 - 277 Constant Current (MA): 1050

LED
Number of LEDs: 2
Color Temperature (°K): 2700 / 3000 / 3500 / 4000
Max. Delivered Lumen (lm): 319 / 348 / 356 / 363
Nominal Lumen (lm): 440 / 480 / 490 / 500
CRI: >90 CRI
Lamp Life (hrs): 50000
Upon Request: Special Color Temperature


### OPTICAL

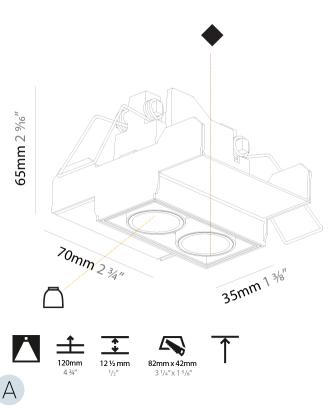
Reflector°: 8 / 18 / 34 Upon Request: Special Beam Angles

### **RATINGS AND CERTIFICATIONS**

Sartified By i CSA Sertified to 361 and FSA Standard Sww.zaneen.com

PROJECT	
ТҮРЕ	
SPECIFIER	
QUANTITY	
DATE	





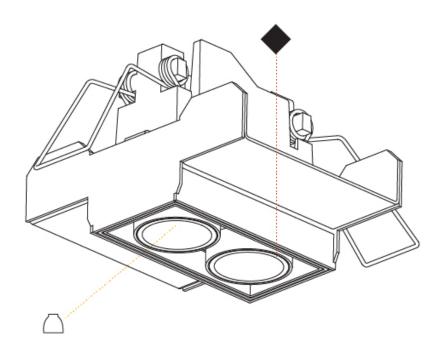
Page 1/6



# **MAGIQ 2 CELL KORONA TRIMLESS**

A35569-

PROJECT		
TYPE		
SPECIFIER		
QUANTITY		
DATE		





# ZANEEN

# **MAGIQ 2 CELL RECESSED**

A35631-		-	-	
hace number	Color	Finishes		

Temperature (Diamond)

1.To build a product code in our configurator select the specify button on the base model # product page

2. To build a manual product code on this datasheet choose from the options listed below in blue font and add the suffix to the base model #

### **GENERAL**

Series: Magiq	
Subseries: Magiq 2 Cell	
Brand: Prolicht	
Division: Architectural	
Mounting Type: Recessed	
Mounting Location: Ceiling	
Subcategory: Downlight	

Mounting Type: Recessed
Mounting Location: Ceiling
Subcategory: Downlight
PHYSICAL
Shape: Rectangle
Length (mm): 80
Length (in): 3 ½
Width (mm): 45
Width (in): 1 <sup>3</sup> / <sub>4</sub>
Height (mm): 64
Height (in): $2\frac{1}{2}$
Ceiling Thickness (mm): 10 / 12.5 / 15 / 25 / 30
Ceiling Thickness (in): 3/8 or 1/2 or 9/16 or 1 or 1 3/16
Min. Recessing Depth (mm): 100
Min. Recessing Depth (in): 3 15/16
Light Distribution: Downlight
Weight (kg): 0.145
Weight (lbs): 0.32
Fixture Finish: SSR / BKV / CWI / CRY / HAB / LAG / UFT / ITA / RUA / RUR /

MIC / FTG / MYG / TWT / LOD / PUS / FRO / FUP / KIA / POP / BLS / SPG / MEY / GOH / GUM / CHC / COM / ABZ / JAG / OBR / MOS / ROR

Holder Finish: WHI / BLK

Fixture Material: Aluminum Die Cast

Cut-out Measurements: 73mm / 2 7/8" x 38mm / 1 1/2"

Lamp Type: LED (Zhaga Standard) Input Wattage (W): 7.7

Total Output Wattage (W): 6.6

Dimming: Tri-Mode (Non-Dimming and Phase Dimming (120Vac only)

and 0-10V Dimming)

Driver Included: No

Driver Location: Remote

Driver Type: Constant Current - Universal

Driver Class: Class 2

Input Voltage (V): 120 - 277

Constant Current (MA): 1050

Number of LEDs: 2

Color Temperature (°K): 2700 / 3000 / 3500 / 4000

Max. Delivered Lumen (lm): 390 / 410 / 421 / 430

Nominal Lumen (lm): 440 / 465 / 470 / 480

CRI: >90 CRI

Lamp Life (hrs): 50000

### OPTICAL

Reflector°: 8 / 18 / 34

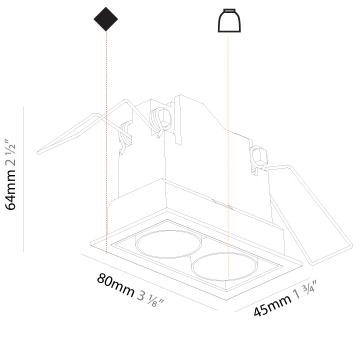
## **RATINGS AND CERTIFICATIONS**

Certified By: CSA Certified to UL and CSA Standards

IP rating: IP20

PROJECT			
TYPE			
SPECIFIER			
QUANTITY			
DATE			















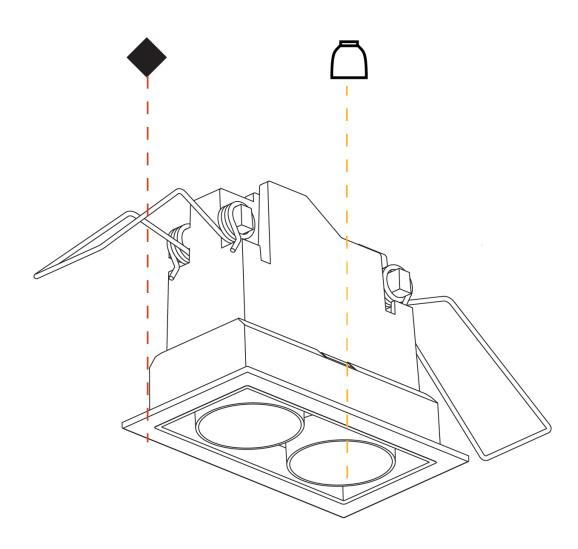




**MAGIQ 2 CELL RECESSED** 

A35631-

PROJECT
ТҮРЕ
SPECIFIER
QUANTITY
DATE







### **MAGIQ**

COLOR FINISH CHART

PROJECT			
TYPE			
SPECIFIER			
QUANTITY			
DATE			

### Fixture Finish



### **Holder Finish**





Digital: Not all screens are calibrated the same, and therefore, colors will appear differently between screens.

Physical: When texture is involved, there will be variations in color, character and tone within a product series and between product families.

Gun Metal: No Gun Metal finish is alike. It combines a mixture of transparent and black color particles which ensures a highly individual effect and no luminaire being identical. Champagne Cream, Copper Mine, Ancient Bronze + Jazz Gold: These finishes have slight fading from specific powder coating production. Each luminaire will slightly vary.





# **MAGIQ**

	PROJECT
	TYPE
	SPECIFIER
	QUANTITY
	DATE

# **LEGEND**

100				-	1 1 1 5 1 1 1 1 1 1 1 1 1 1 1 1 1 1 1 1
<u></u>	floor-mounted	¥	pivotable	⊛	special LED (upon request) RGB, RGBW, tunable, gold+, meat+, art+, fashion+
7	wall and ceiling: recessed and surface mounted	C	rotating	0	warm dim / natural dimming LED
$\uparrow$	ceiling-mounted and wall-mounted	Œ	illuminate tilted	0	rechargeable battery powered
$\rightarrow$	wall-mounted	I	color of suspension cable	in the second	fixture with natural vivid LED (upon request)
Y	omni-directional light distribution	1	length of suspension cable	CRI	color rendering index
À	direct light distribution	Δ	reflector degree selection	<b>℃</b>	color temperature
X	direct/indirect light distribution	s s	super spot	(LM)	lumen (luminous flux)
Y	indirect light distribution	*	lens	₩	efficacy (lumens per watt)
	asymmetric light distribution	8	lens pack	UGR	Unified Glare Rating (UGR) range from 5-40
$\overline{\Lambda}$	aura light distribution	0	shine ring	*	marine grade (AISI 316 stainless steel)
R	round wall or ceiling cut-out	$\odot$	integrated shine ring with diffuser	30	walk on
$\Box$	square wall or ceiling cut-out		free individual colors 01-29	<b>②</b>	drive on
4	the supplied jig specifies the cutout dimensions	Ĉ	individual colors: 00 (free of charge), 01-25 (extra charge)	DSC	Dark Sky Compliance
<b>□</b> ←,→	minimum distance (meters) lamp - object	<b>♦</b>	luminaire part to be colored (F1)	Ġ	Americans with Disabilities Act (less than 4" off the wall located between 27"-84" from floor)
$\hat{\pm}$	recessed depth		luminaire part to be colored (F2)		lamp protected against explosion
<u></u>	ceiling thickness in mm		luminaire part to be colored (F3)	4	blown glass using traditional methods by master glass blower
1	ceiling thickness selection		luminaire part to be colored (F4)	<b>(</b> )	acoustic material
	dimmable DP (phase), DV (0-10V), DD (dali), DS (step-dim)	•	luminaire part to be colored (F5)		protection class I, protection insulation
	included or excluded LED driver/transformer/ control gear	•	color of 3-circuit adaptor		protection class II, protection insulation
8	separately switchable	$\odot$	indirect diffuser		ETL Certified to UL and CSA Standards
<b>•</b>	sensor	0	direct diffuser	շ <b>(</b> Մ) սո	UL Certified to UL and CSA Standards
	remote control	1	ball-proof (upon request)	<b>(II</b> )	CSA Certified to UL and CSA Standards
9	available upon request	O	accessory	<b>Z</b>	Certified for North American Standards

## **IP RATING**

IP20	protected against ingress of solid bodies greater than 12.5mm (finger)
IP33	protected against ingress of solid bodies greater than 2.5mm protected against sprays of water up to 60 degrees from the vertical (rain)
IP40	protected against ingress of solid bodies greater than 1mm (wire) no protection against the ingress of moisture
IP43	protected against ingress of solid bodies greater than 1mm (wire) protected against sprays of water up to 60 degrees from the vertical (rain)
IP44	protected against ingress of solid bodies greater than 1mm (wire) protected against water splashed from all directions
IP54	protected against limited ingress of dust (wet rooms/covered outdoor areas) protected against water splashed from all directions
IP65	protected against ingress of dust protected against jets of water
IP66	protected against ingress of dust protected against powerful jets of water or heavy seas
IP67	protected against ingress of dust protected against immersion of water between 15cm - 1m for 30 minutes
IP68	protected against ingress of dust protected against immersion of water under pressure for long periods

### **IK RATING**

above the surface)

	anaphotic (in the College of the Col					
IK02	protected against 0.2 joules impact (equivalent to 0.25kg mass dropped from 80mm above the surface)					
ІКОЗ	protected against 0.35 joules impact (equivalent to 0.25kg mass dropped from 140mm above the surface)					
IK04	protected against 0.5 joules impact (equivalent to 0.25kg mass dropped from 200mm above the surface)					
protected against 0.7 joules impact (equivalent to 0.25kg mass dropped from 2 above the surface)						
IK06	protected against 1 joules impact (equivalent to 0.25kg mass dropped from 400mm above the surface)					
IK07	protected against 2 joules impact (equivalent to 0.5kg mass dropped from 400mm above the surface) $$					
IKOB	protected against 5 joules impact (equivalent to 1.7kg mass dropped from 300mm above the surface) $$					
IK09	protected against 10 joules impact (equivalent to 5.0kg mass dropped from 200mm above the surface)					

protected against 20 joules impact (equivalent to 5.0kg mass dropped from 400mm above the surface)

protected against 0.14 joules impact (equivalent to 0.25kg mass dropped from 56mm