# ZANEEN.

# **MAGIQ 8 CELL TRIMLESS**

| A35130- | 1 |
|---------|---|
|         |   |

Temperature Options

1.To build a product code in our configurator select the specify button on the base model # product page

2. To build a manual product code on this datasheet choose from the options listed below in blue font and add the suffix to the base model #

### **GENERAL**

| Series: Magiq              |  |
|----------------------------|--|
| Subseries: Magiq 8 Cell    |  |
| Brand: Prolicht            |  |
| Division: Architectural    |  |
| Mounting Type: Trimless    |  |
| Mounting Location: Ceiling |  |
| Subcategory: Downlight     |  |

| Brand: Prolicht   |
|---|
| Division: Architectural                                 |
| Mounting Type: Trimless                                 |
| Mounting Location: Ceiling                              |
| Subcategory: Downlight                                  |
| PHYSICAL  |
| Shape: Rectangle  |
| Length (mm): 267  |
| Length (in): 10 $\frac{1}{2}$                           |
| Width (mm): 35  |
| Width (in): 1 3/8                                       |
| Height (mm): 64   |
| Height (in): 2 ½  |
| Ceiling Thickness (mm): 12.5                            |
| Ceiling Thickness (in): 1/2                             |
| Min. Recessing Depth (mm): 100                          |
| Min. Recessing Depth (in): 3 15/16                      |
| Weight (kg): 0.737                                      |
| Weight (lbs): 1.61                                      |
| Fixture Finish: BLK / WHI                               |
| Fixture Material: Aluminum Die Cast                     |
| Cut-out Measurements: 272mm / 10 11/16" x 42mm / 1 5/8" |

## **ELECTRICAL**

Upon Request: Unique Ceiling Thickness

| Lamp Type: LED (Zhaga Standard)   |
|---|
| Input Wattage (W): 30.2   |
| Total Output Wattage (W): 25.9  |
| Dimming: Tri-Mode (Non-Dimming and Phase Dimming (120Vac only) and 0-10V Dimming) |
| Driver Included: No   |
| Driver Location: Remote   |
| Driver Type: Constant Current - Universal   |
| Driver Class: Class 2   |
| Input Voltage (V): 120 - 277  |
| Constant Current (MA): 1050   |

# LED

Number of LEDs: 8

Color Temperature (°K): 2700 / 3000 / 3500 / 4000

Max. Delivered Lumen (lm): 1560 / 1700 / 1725 / 1760

CRI: >90 CRI

Lamp Life (hrs): 50000

Upon Request: Special Color Temperature

### **OPTICAL**


Reflector°: 8 / 14 / 34

Upon Request: Special Beam Angles

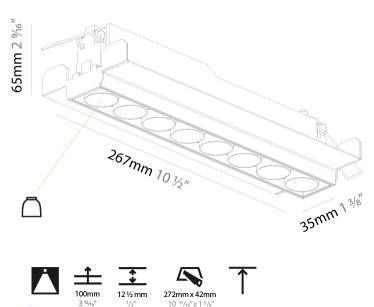
# **RATINGS AND CERTIFICATIONS**

Certified By: CSA Certified to UL and CSA Standards

IP rating: IP20









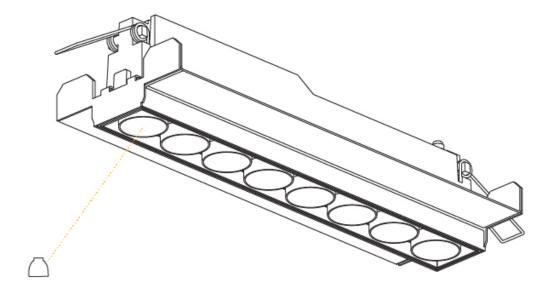
Page 1/10



# **MAGIQ 8 CELL TRIMLESS**

A35130-

| PROJECT   |  |  |
|-----------|--|--|
| TYPE      |  |  |
| SPECIFIER |  |  |
| QUANTITY  |  |  |
| DATE      |  |  |





# ZANEEN

# **MAGIQ 8 CELL KORONA TRIMLESS**

| A35136-     |       | -        | -         |
|-------------|-------|----------|-----------|
| base number | Color | Finishes | Reflector |

1.To build a product code in our configurator select the specify button on the base model # product page

2. To build a manual product code on this datasheet choose from the options listed below in blue font and add the suffix to the base model #

### **GENERAL**

| Series: Magiq                  |  |
|--------------------------------|--|
| Subseries: Magiq 8 Cell Korona |  |
| Brand: Prolicht                |  |
| Division: Architectural        |  |
| Mounting Type: Trimless        |  |
| Mounting Location: Ceiling     |  |
| Subcategory: Downlight         |  |

| В  | rand: Prolicht  |
|----|---|
| D  | ivision: Architectural  |
| М  | lounting Type: Trimless   |
| М  | lounting Location: Ceiling  |
| Sı | ubcategory: Downlight   |
| P  | HYSICAL   |
| SI | hape: Rectangle   |
| Le | ength (mm): 267   |
| Le | ength (in): 10 ½  |
| W  | /idth (mm): 35  |
| W  | /idth (in): 1 <sup>3</sup> / <sub>8</sub>   |
| Н  | eight (mm): 65  |
| Н  | eight (in): 2 1/16  |
| C  | eiling Thickness (mm): 12.5   |
| C  | eiling Thickness (in): 1/2  |
| М  | lin. Recessing Depth (mm): 100  |
| М  | lin. Recessing Depth (in): 3 15/16  |
| Li | ight Distribution: Downlight  |
| W  | /eight (kg): 0.737  |
| W  | /eight (lbs): 1.61  |
|    | ixture Finish: SSR / BKV / CWI / CRY / HAB / LAG / UFT / ITA / RUA / RUR /<br>IIC / FTG / MYG / TWT / LOD / PUS / FRO / FUP / KIA / POP / BLS / SPG / |

MEY / GOH / GUM / CHC / COM / ABZ / JAG / OBR / MOS / ROR

Holder Finish: WHI / BLK

Fixture Material: Aluminum Die Cast

Cut-out Measurements: 273mm / 10 3/4" x 42mm / 15/8"

Upon Request: Unique Ceiling Thickness

# **ELECTRICAL**

Lamp Type: LED (Zhaga Standard) Input Wattage (W): 27 Total Output Wattage (W): 25.9 Dimming: Tri-Mode (Non-Dimming and Phase Dimming (120Vac only) and 0-10V Dimming) Driver Included: No Driver Location: Remote Driver Type: Constant Current - Universal Driver Class: Class 2 Input Voltage (V): 120 - 277 Constant Current (MA): 1050

## LED

Number of LEDs: 8

Color Temperature (°K): 2700 / 3000 / 3500 / 4000

Max. Delivered Lumen (lm): MAX. 1561 / 1685 / 1721 / 1756 Nominal Lumen (lm): MAX. 1760 / 1900 / 1940 / 1980

Lamp Life (hrs): 50000

Upon Request: Special Color Temperature

Reflector°: 8 / 14 / 34

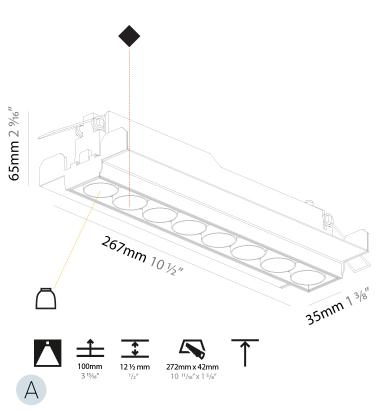
Upon Request: Special Beam Angles

## **RATINGS AND CERTIFICATIONS**

Sertified By: CSA Sertified to JUL and CSA Standards www.zaneen.com

PROJECT TYPE SPECIFIER QUANTITY DATE





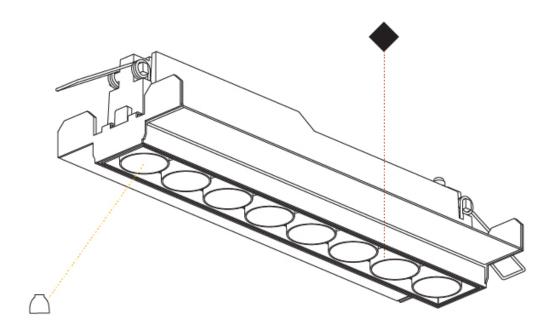
Page 3/10



# **MAGIQ 8 CELL KORONA TRIMLESS**

A35136-

| PROJECT   |  |  |
|-----------|--|--|
| TYPE      |  |  |
| SPECIFIER |  |  |
| QUANTITY  |  |  |
| DATE      |  |  |





# ZANEEN

# **MAGIQ 2 CELL KORONA TRIMLESS**

| A35569      |             | -         | -       | -         |
|-------------|-------------|-----------|---------|-----------|
| base number | Color       | Finishes  | Finish  | Reflector |
|             | Temperature | (Diamond) | Ontions | Ontions   |

1.To build a product code in our configurator select the specify button on the base model # product page

2. To build a manual product code on this datasheet choose from the options listed below in blue font and add the suffix to the base model #

### **GENERAL**

| Series: Magiq                  |  |
|--------------------------------|--|
| Subseries: Magiq 2 Cell Korona |  |
| Brand: Prolicht                |  |
| Division: Architectural        |  |
| Mounting Type: Trimless        |  |
| Mounting Location: Ceiling     |  |
| Subcategory: Downlight         |  |

| Dianari rottene   |
|---|
| Division: Architectural   |
| Mounting Type: Trimless   |
| Mounting Location: Ceiling  |
| Subcategory: Downlight  |
| PHYSICAL  |
| Shape: Rectangle  |
| Length (mm): 70   |
| Length (in): 2 <sup>3</sup> / <sub>4</sub>                                  |
| Width (mm): 35  |
| Width (in): 1 3/8   |
| Height (mm): 65   |
| Height (in): 2 <sup>9</sup> / <sub>16</sub>                                 |
| Ceiling Thickness (mm): 12.5  |
| Ceiling Thickness (in): 1/2   |
| Min. Recessing Depth (mm): 100  |
| Min. Recessing Depth (in): 3 15/16  |
| Light Distribution: Direct  |
| Weight (kg): 0.246  |
| Weight (lbs): 0.54  |
| Fixture Finish: SSR / BKV / CWI / CRY / HAB / LAG / UFT / ITA / RUA / RUR / |
| MIC / ETC / MYC / TWT / LOD / DUC / EDO / EUD / WA / DOD / DLC / CDC /      |

MIC / FTG / MYG / TWT / LOD / PUS / FRO / FUP / KIA / POP / BLS / SPG / MEY / GOH / GUM / CHC / COM / ABZ / JAG / OBR / MOS / ROR

Holder Finish: WHI / BLK

Fixture Material: Aluminum Die Cast

Cut-out Measurements: 82mm / 3 1/4" x 42mm / 1 5/8"

Upon Request: Unique Ceiling Thickness

# **ELECTRICAL**

Lamp Type: LED (Zhaga Standard) Input Wattage (W): 7.7 Total Output Wattage (W): 6.6 Dimming: Tri-Mode (Non-Dimming and Phase Dimming (120Vac only) and 0-10V Dimming) Driver Included: No Driver Location: Remote Driver Type: Constant Current - Universal Driver Class: Class 2 Input Voltage (V): 120 - 277 Constant Current (MA): 1050

Number of LEDs: 2

Color Temperature (°K): 2700 / 3000 / 3500 / 4000 Max. Delivered Lumen (lm): 319 / 348 / 356 / 363 Nominal Lumen (lm): 440 / 480 / 490 / 500

Lamp Life (hrs): 50000

Upon Request: Special Color Temperature


Reflector°: 8 / 18 / 34

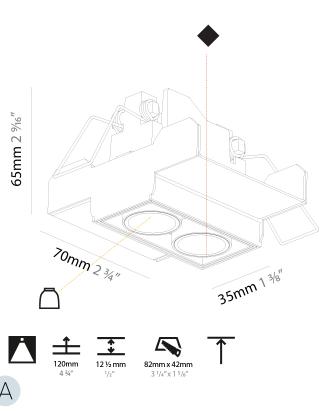
Upon Request: Special Beam Angles

### **RATINGS AND CERTIFICATIONS**

Sertified By: CSA Sertified to JUL and CSA Standards www.zaneen.com

| PROJECT   |  |
|-----------|--|
| TYPE      |  |
| SPECIFIER |  |
| QUANTITY  |  |
| DATE      |  |





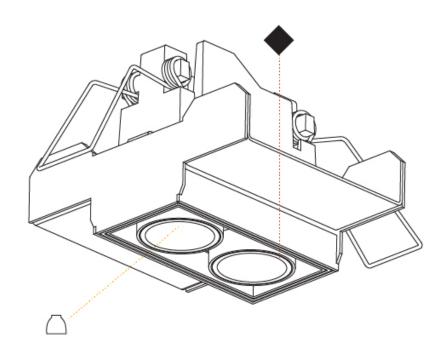
Page 5/10



# **MAGIQ 2 CELL KORONA TRIMLESS**

A35569-

| PROJECT   |
|-----------|
| YPE       |
| SPECIFIER |
| QUANTITY  |
| DATE      |





# **ZANEEN**<sub>®</sub>

# **MAGIQ 2 CELL TRIMLESS**

| Λa          | 5 | 61 | 6-   |
|-------------|---|----|------|
| <b>A</b> .3 |   | DТ | . D- |

base number

| 1.To build a product code in ou | r configurator | select the | specify | button o |
|---------------------------------|----------------|------------|---------|----------|
| the base model # product page   |                |            |         |          |

2. To build a manual product code on this datasheet choose from the options listed below in blue font and add the suffix to the base model #

### **GENERAL**

| Series: Magiq              |  |
|----------------------------|--|
| Subseries: Magiq 2 Cell    |  |
| Brand: Prolicht            |  |
| Division: Architectural    |  |
| Mounting Type: Trimless    |  |
| Mounting Location: Ceiling |  |
| Subcategory: Downlight     |  |

| =  |
|--|
| Division: Architectural                            |
| Mounting Type: Trimless                            |
| Mounting Location: Ceiling                         |
| Subcategory: Downlight                             |
| PHYSICAL   |
| Shape: Rectangle                                   |
| Length (mm): 70                                    |
| Length (in): 2 <sup>3</sup> / <sub>4</sub>         |
| Width (mm): 35                                     |
| Width (in): 1 <sup>3</sup> / <sub>8</sub>          |
| Height (mm): 65                                    |
| Height (in): 2 %,6                                 |
| Ceiling Thickness (mm): 12.5                       |
| Ceiling Thickness (in): 1/2                        |
| Min. Recessing Depth (mm): 100                     |
| Min. Recessing Depth (in): 3 15/16                 |
| Light Distribution: Downlight                      |
| Weight (kg): 0.241                                 |
| Weight (lbs): 0.53                                 |
| Fixture Finish: BLK / WHI                          |
| Fixture Material: Aluminum Die Cast                |
| Cut-out Measurements: 82mm/ 3 1/4" x 42mm / 1 5/8" |
| Upon Request: Unique Ceiling Thickness             |
|  |

### **ELECTRICAL**

Lamp Type: LED (7haga Standard)

| Lamp Type: LED (Znaga Standard)   |
|---|
| Input Wattage (W): 9  |
| Total Output Wattage (W): 8.2   |
| Dimming: Tri-Mode (Non-Dimming and Phase Dimming (120Vac only) and 0-10V Dimming) |
| Driver Included: No   |
| Driver Location: Remote   |
| Driver Type: Constant Current - Universal   |
| Driver Class: Class 2   |
| Input Voltage (V): 120 - 277  |
| Constant Current (MA): 1050   |
|   |

## LED

Number of LEDs: 2 Color Temperature (°K): 2700 / 3000 / 3500 / 4000 Max. Delivered Lumen (lm): 314 / 342 / 350 / 357 Nominal Lumen (lm): 440 / 480 / 490 / 500 CRI: >90 CRI Lamp Life (hrs): 50000 Upon Request: Special Color Temperature

### OPTICAL

Reflector°: 8 / 18 / 34 Upon Request: Special Beam Angles

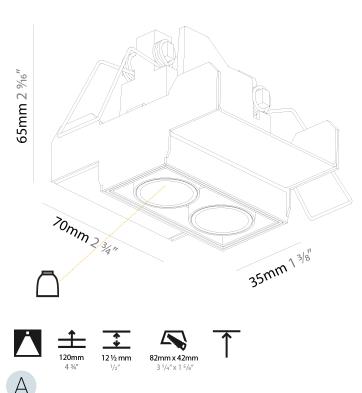
# RATINGS AND CERTIFICATIONS

Certified By: CSA Certified to UL and CSA Standards

IP rating: IP20

PROJECT TYPE SPECIFIER QUANTITY DATE





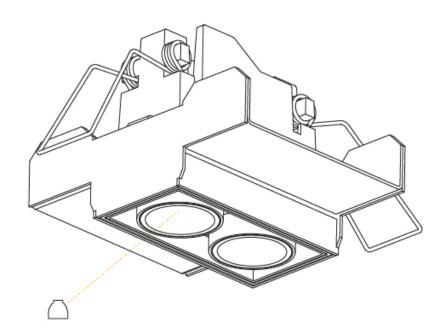
Page 7/10



# **MAGIQ 2 CELL TRIMLESS**

A35616-

| PROJECT   |
|-----------|
| TYPE      |
| SPECIFIER |
| QUANTITY  |
| DATE      |







# **MAGIQ**

COLOR FINISH CHART

| PROJECT   |
|-----------|
| TYPE      |
| SPECIFIER |
| QUANTITY  |
| DATE      |

### Fixture Finish



### **Holder Finish**



Digital: Not all screens are calibrated the same, and therefore, colors will appear differently between screens.

Physical: When texture is involved, there will be variations in color, character and tone within a product series and between product families.

Gun Metal: No Gun Metal finish is alike. It combines a mixture of transparent and black color particles which ensures a highly individual effect and no luminaire being identical. Champagne Cream, Copper Mine, Ancient Bronze + Jazz Gold: These finishes have slight fading from specific powder coating production. Each luminaire will slightly vary.





# **MAGIQ**

# **LEGEND**

| $\downarrow$  | floor-mounted  | ¥        | pivotable  | *            | special LED (upon request) RGB, RGBW, tunable,<br>gold+, meat+, art+, fashion+                 |
|---------------|--|----------|--|--------------|--|
| ラ             | wall and ceiling: recessed and surface mounted               | S        | rotating   | 0            | warm dim / natural dimming LED   |
| 1             | ceiling-mounted and wall-mounted                             | Œ        | illuminate tilted  | 0            | rechargeable battery powered   |
| $\rightarrow$ | wall-mounted   | I        | color of suspension cable                                    | ill<br>neo   | fixture with natural vivid LED (upon request)  |
| Y             | omni-directional light distribution                          | 1        | length of suspension cable                                   | CRI          | color rendering index  |
| Ä             | direct light distribution                                    |          | reflector degree selection                                   | (K)          | color temperature  |
| X             | direct/indirect light distribution                           | s s      | super spot   | (M)          | lumen (luminous flux)  |
| M             | indirect light distribution                                  | *        | lens   | ₩)           | efficacy (lumens per watt)   |
|               | asymmetric light distribution                                | 8        | lens pack  | UGR          | Unified Glare Rating (UGR) range from 5-40   |
| X             | aura light distribution                                      | 0        | shine ring   | *            | marine grade (AISI 316 stainless steel)  |
| R             | round wall or ceiling cut-out                                | 0        | integrated shine ring with diffuser                          | 30           | walk on  |
| $\Box$        | square wall or ceiling cut-out                               | Ġ        | free individual colors 01-29                                 | <b>9</b>     | drive on   |
| 4             | the supplied jig specifies the cutout dimensions             | ē        | individual colors: 00 (free of charge), 01-25 (extra charge) | DSC          | Dark Sky Compliance  |
| <b>d+</b> .≯  | minimum distance (meters) lamp - object                      | <b>♦</b> | luminaire part to be colored (F1)                            | Ġ            | Americans with Disabilities Act (less than 4" off the wall located between 27"-84" from floor) |
| $\hat{\pm}$   | recessed depth   |          | luminaire part to be colored (F2)                            |              | lamp protected against explosion   |
| <u></u>       | ceiling thickness in mm                                      |          | luminaire part to be colored (F3)                            |              | blown glass using traditional methods by master glass blower                                   |
| 1             | ceiling thickness selection                                  |          | luminaire part to be colored (F4)                            | <b>(</b> )   | acoustic material  |
|               | dimmable DP (phase), DV (0-10V), DD (dali), DS (step-dim)    |          | luminaire part to be colored (F5)                            |              | protection class I, protection insulation  |
|               | included or excluded LED driver/transformer/<br>control gear | •        | color of 3-circuit adaptor                                   |              | protection class II, protection insulation   |
| み             | separately switchable  | $\odot$  | indirect diffuser  | . <b>(1)</b> | ETL Certified to UL and CSA Standards  |
| <b>9</b>      | sensor   | O        | direct diffuser  | .(H).        | UL Certified to UL and CSA Standards   |
|               | remote control   | 0        | ball-proof (upon request)                                    | <b>(B</b> )  | CSA Certified to UL and CSA Standards  |
| 9             | available upon request                                       | O        | accessory  | <b>Z</b> )   | Certified for North American Standards   |

# **IP RATING**

| IP20 | protected against ingress of solid bodies greater than 12.5mm (finger)   |
|------|--|
| IP33 | protected against ingress of solid bodies greater than 2.5mm<br>protected against sprays of water up to 60 degrees from the vertical (rain)      |
| IP40 | protected against ingress of solid bodies greater than 1mm (wire) no protection against the ingress of moisture                                  |
| IP43 | protected against ingress of solid bodies greater than 1mm (wire)<br>protected against sprays of water up to 60 degrees from the vertical (rain) |
| IP44 | protected against ingress of solid bodies greater than 1mm (wire) protected against water splashed from all directions                           |
| IP54 | protected against limited ingress of dust (wet rooms/covered outdoor areas) protected against water splashed from all directions                 |
| IP65 | protected against ingress of dust protected against jets of water  |
| IP66 | protected against ingress of dust<br>protected against powerful jets of water or heavy seas  |
| IP67 | protected against ingress of dust<br>protected against immersion of water between 15cm - 1m for 30 minutes                                       |
| IP68 | protected against ingress of dust protected against immersion of water under pressure for long periods   |

# **IK RATING**

|      | anaphotic (in the College of the Col |
|------|--|
| IK02 | protected against 0.2 joules impact (equivalent to 0.25kg mass dropped from 80mm above the surface)  |
| ІКОЗ | protected against 0.35 joules impact (equivalent to 0.25kg mass dropped from 140mm above the surface)  |
| IK04 | protected against 0.5 joules impact (equivalent to 0.25kg mass dropped from 200mm above the surface)   |
| IK05 | protected against 0.7 joules impact (equivalent to 0.25kg mass dropped from 280mm above the surface)   |
| IK06 | protected against 1 joules impact (equivalent to 0.25kg mass dropped from 400mm above the surface)   |
| IK07 | protected against 2 joules impact (equivalent to 0.5kg mass dropped from 400mm above the surface) $$   |
| IKOB | protected against 5 joules impact (equivalent to 1.7kg mass dropped from 300mm above the surface) $$   |
| IK09 | protected against 10 joules impact (equivalent to 5.0kg mass dropped from 200mm above the surface)   |

protected against 20 joules impact (equivalent to 5.0kg mass dropped from 400mm above the surface)

protected against 0.14 joules impact (equivalent to 0.25kg mass dropped from 56mm above the surface)