MATCH 3 LIGHT SUSPENSION

D101469-

base number

Finish Options

1.To build a product code in our configurator select the specify button on the base model # product page

2. To build a manual product code on this datasheet choose from the options listed below in blue font and add the suffix to the base model #

GENERAL

| Series: Match | |
|----------------------------|--|
| Subseries: Match 3 Light | |
| Brand: Quasar | |
| Division: Design | |
| Mounting Type: Suspension | |
| Mounting Location: Ceiling | |
| Subcategory: Pendant | |
| | |

| Division: Design |
|---|
| Mounting Type: Suspension |
| Mounting Location: Ceiling |
| Subcategory: Pendant |
| PHYSICAL |
| Shape: Rectangle |
| Length (mm): 800 |
| Length (in): 31 ½ |
| Width (mm): 80 |
| Width (in): 3 $\frac{1}{8}$ |
| Height (mm): 63 |
| Height (in): 2 ½ |
| Max. Overall Height (mm): 2063 |
| Max. Overall Height (in): 81 1/4 |
| Light Distribution: Downlight |
| Weight (kg): 3 |
| Weight (lbs): 6.61 |
| Diffuser: Acrylic – See Finish Options |
| Fixture Finish: RED / ORG / YEL / GRN / LBL / TRA |
| Fixture Material: Aluminum |
| Cable Details: 2000mm Cable |
| |

ELECTRICAL

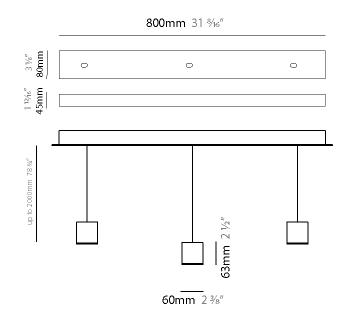
| ELECTRICAL |
|--|
| Lamp Type: LED |
| Input Wattage (W): 12 |
| Total Output Wattage (W): 9.3 |
| Dimming: Phase Dimming (120Vac Only) |
| Driver Included: Yes |
| Driver Location: Integrated |
| Driver Type: Constant Current - Universal |
| Driver Class: Class 2 |
| Input Voltage (V): 120 - 277 |
| Constant Current (MA): 350 |
| Upon Request: (Not included - see components) Integral: Phase dimming @120Vac only |
| LED |
| Number of LEDs: 3 |
| Color Temperature (°K): 2700 |
| Max. Delivered Lumen (lm): 825 |
| CRI: >90 CRI |
| Lamp Life (hrs): 50000 |
| OPTICAL |

OPTICAL

RATINGS AND CERTIFICATIONS







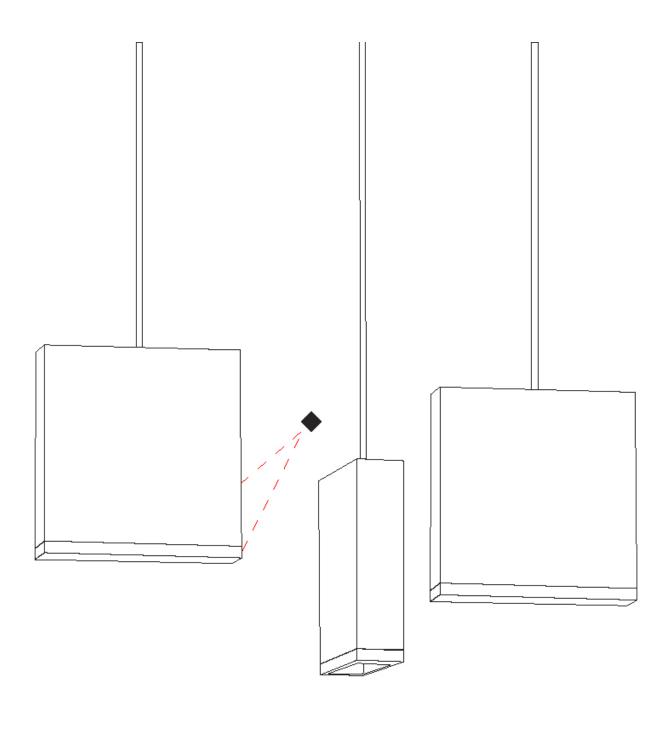




MATCH 3 LIGHT SUSPENSION

D101469-

| ROJECT | |
|----------|--|
| PE | |
| PECIFIER | |
| JANTITY | |
| ATE | |





MATCH 4 LIGHT SUSPENSION

D101470-

base number

Options

 $1. To \ build\ a\ product\ code\ in\ our\ configurator\ select\ the\ specify\ button\ on\ the\ base\ model\ \#\ product\ page$

2. To build a manual product code on this datasheet choose from the options listed below in blue font and add the suffix to the base model #

GENERAL

| Series: Match |
|----------------------------|
| Subseries: Match 4 Light |
| Brand: Quasar |
| Division: Design |
| Mounting Type: Suspension |
| Mounting Location: Ceiling |
| Subcategory: Pendant |
| |

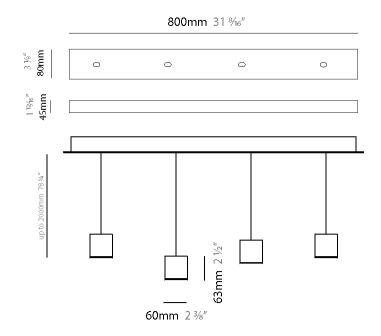
| Division, Design |
|---|
| Mounting Type: Suspension |
| Mounting Location: Ceiling |
| Subcategory: Pendant |
| PHYSICAL |
| Shape: Rectangle |
| Length (mm): 800 |
| Length (in): 31 ½ |
| Width (mm): 80 |
| Width (in): 3 ½ |
| Height (mm): 63 |
| Height (in): 2 ½ |
| Max. Overall Height (mm): 2063 |
| Max. Overall Height (in): 81 1/4 |
| Light Distribution: Downlight |
| Weight (kg): 3 |
| Weight (lbs): 6.61 |
| Diffuser: Acrylic – See Finish Options |
| Fixture Finish: RED / ORG / YEL / GRN / LBL / TRA |
| Fixture Material: Aluminum |
| Cable Details: 2000mm Cable |

ELECTRICA

| ELECTRICAL |
|--|
| Lamp Type: LED |
| Input Wattage (W): 16 |
| Total Output Wattage (W): 12.4 |
| Dimming: Phase Dimming (120Vac Only) |
| Driver Included: Yes |
| Driver Location: Integrated |
| Driver Type: Constant Current - Universal |
| Driver Class: Class 2 |
| Input Voltage (V): 120 - 277 |
| Constant Current (MA): 350 |
| Upon Request: (Not included - see components) Integral: Phase dimming @120Vac only |
| LED |
| Number of LEDs: 4 |
| Color Temperature (°K): 2700 |
| Max. Delivered Lumen (lm): 1100 |
| CRI: >90 CRI |
| Lamp Life (hrs): 50000 |
| OPTICAL |









RATINGS AND CERTIFICATIONS

IP rating: IP20

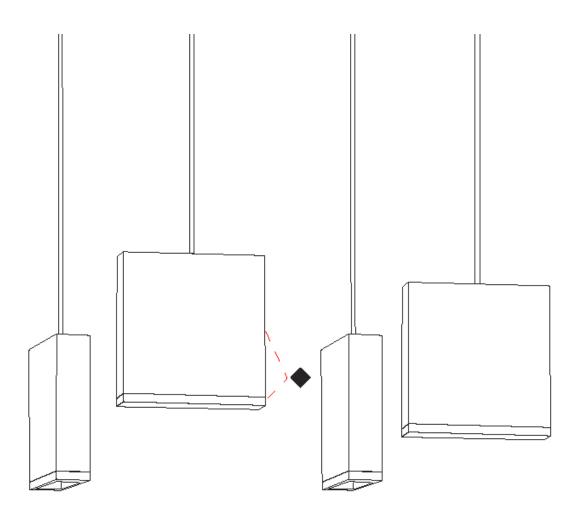
Certified By: Certified for North American Standards



MATCH 4 LIGHT SUSPENSION

D101470-

| PROJECT | | |
|-----------|--|--|
| TYPE | | |
| SPECIFIER | | |
| QUANTITY | | |
| DATE | | |





MATCH 5 LIGHT SUSPENSION

D101471-

base number

Finish Options

 $1. To \ build\ a\ product\ code\ in\ our\ configurator\ select\ the\ specify\ button\ on\ the\ base\ model\ \#\ product\ page$

2. To build a manual product code on this datasheet choose from the options listed below in blue font and add the suffix to the base model #

GENERAL

| Series: Match | |
|----------------------------|--|
| Subseries: Match 5 Light | |
| Brand: Quasar | |
| Division: Design | |
| Mounting Type: Suspension | |
| Mounting Location: Ceiling | |
| Subcategory: Pendant | |

| Division: Design |
|---|
| Mounting Type: Suspension |
| Mounting Location: Ceiling |
| Subcategory: Pendant |
| PHYSICAL |
| Shape: Rectangle |
| Length (mm): 1200 |
| Length (in): 47 1/4 |
| Width (mm): 80 |
| Width (in): $3\frac{1}{8}$ |
| Height (mm): 63 |
| Height (in): 2 ½ |
| Max. Overall Height (mm): 2063 |
| Max. Overall Height (in): 81 $\frac{1}{4}$ |
| Light Distribution: Downlight |
| Weight (kg): 4 |
| Weight (lbs): 8.82 |
| Diffuser: Acrylic – See Finish Options |
| Fixture Finish: RED / ORG / YEL / GRN / LBL / TRA |
| Fixture Material: Aluminum |
| Cable Details: 2000mm Cable |
| |

| ELECTRICAL |
|--|
| Lamp Type: LED |
| Input Wattage (W): 20 |
| Total Output Wattage (W): 15.5 |
| Dimming: Phase Dimming (120Vac Only) |
| Driver Included: Yes |
| Driver Location: Integrated |
| Driver Type: Constant Current - Universal |
| Driver Class: Class 2 |
| Input Voltage (V): 120 - 277 |
| Constant Current (MA): 350 |
| Upon Request: (Not included - see components) Integral: Phase dimming @120Vac only |
| LED |
| Number of LEDs: 5 |
| Color Temperature (°K): 2700 |
| Max. Delivered Lumen (lm): 1375 |
| CRI: >90 CRI |
| Lamp Life (hrs): 50000 |
| |

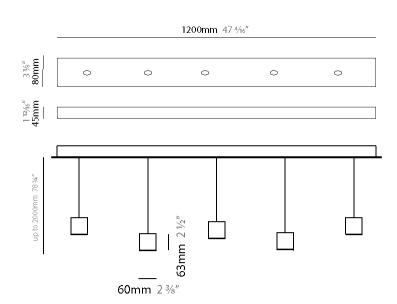
OPTICAL

RATINGS AND CERTIFICATIONS

| Certified By: Certified for North American Standards |
|--|
| IP rating: IP20 |







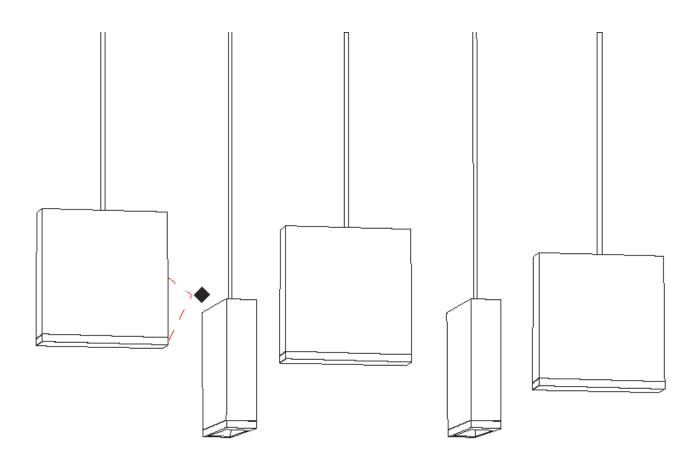




MATCH 5 LIGHT SUSPENSION

D101471-

| ROJECT | |
|----------|--|
| /PE | |
| PECIFIER | |
| UANTITY | |
| ATE | |





MATCH 6 LIGHT SUSPENSION

D101472-

base number

Finish Options

1.To build a product code in our configurator select the specify button on the base model # product page

2. To build a manual product code on this datasheet choose from the options listed below in blue font and add the suffix to the base model #


GENERAL

| Series: Match | |
|----------------------------|--|
| Subseries: Match 6 Light | |
| Brand: Quasar | |
| Division: Design | |
| Mounting Type: Suspension | |
| Mounting Location: Ceiling | |
| Subcategory: Pendant | |
| DUVEICAL | |

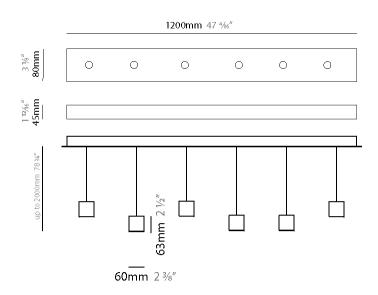
| Division: Design |
|---|
| Mounting Type: Suspension |
| Mounting Location: Ceiling |
| Subcategory: Pendant |
| PHYSICAL |
| Shape: Rectangle |
| Length (mm): 1200 |
| Length (in): 47 1/4 |
| Width (mm): 80 |
| Width (in): 3 1/8 |
| Height (mm): 63 |
| Height (in): 2 ½ |
| Max. Overall Height (mm): 2063 |
| Max. Overall Height (in): 81 ½ |
| Light Distribution: Downlight |
| Weight (kg): 4 |
| Weight (lbs): 8.82 |
| Diffuser: Acrylic – See Finish Options |
| Fixture Finish: RED / ORG / YEL / GRN / LBL / TRA |
| Fixture Material: Aluminum |
| Cable Details: 2000mm Cable |
| |

| ELECTRICAL |
|--|
| Lamp Type: LED |
| Input Wattage (W): 24 |
| Total Output Wattage (W): 18.6 |
| Dimming: Phase Dimming (120Vac Only) |
| Driver Included: Yes |
| Driver Location: Integrated |
| Driver Type: Constant Current - Universal |
| Driver Class: Class 2 |
| Input Voltage (V): 120 - 277 |
| Constant Current (MA): 350 |
| Upon Request: (Not included - see components) Integral: Phase dimming @120Vac only |
| LED |
| Number of LEDs: 6 |
| Color Temperature (°K): 2700 |
| Max. Delivered Lumen (lm): 1650 |
| CRI: >90 CRI |
| Lamp Life (hrs): 50000 |
| ORTICAL |

RATINGS AND CERTIFICATIONS







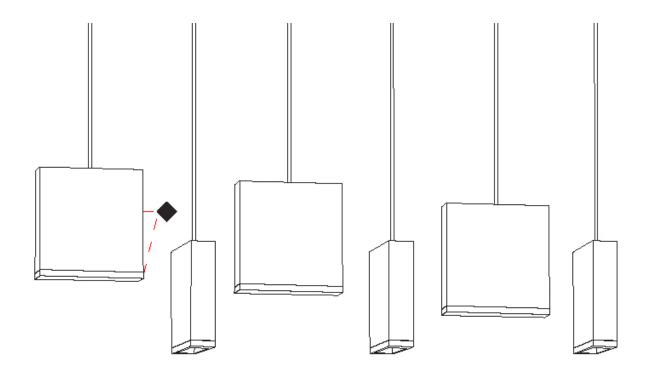




MATCH 6 LIGHT SUSPENSION

D101472-

| PROJECT | |
|-----------|--|
| ТҮРЕ | |
| SPECIFIER | |
| QUANTITY | |
| DATE | |





MATCH 7 LIGHT SUSPENSION

D101473-

base number

Options

 $1. To \ build\ a\ product\ code\ in\ our\ configurator\ select\ the\ specify\ button\ on\ the\ base\ model\ \#\ product\ page$

2. To build a manual product code on this datasheet choose from the options listed below in blue font and add the suffix to the base model #

GENERAL

| Series: Match |
|----------------------------|
| Subseries: Match 7 Light |
| Brand: Quasar |
| Division: Design |
| Mounting Type: Suspension |
| Mounting Location: Ceiling |
| Subcategory: Pendant |
| |

| Mounting Type: Suspension |
|---|
| Mounting Location: Ceiling |
| Subcategory: Pendant |
| PHYSICAL |
| Shape: Rectangle |
| Length (mm): 1400 |
| Length (in): $55\frac{1}{8}$ |
| Width (mm): 80 |
| Width (in): 3 ½ |
| Height (mm): 63 |
| Height (in): 2 ½ |
| Max. Overall Height (mm): 2063 |
| Max. Overall Height (in): $81\frac{1}{4}$ |
| Light Distribution: Downlight |
| Weight (kg): 5 |
| Weight (lbs): 11.02 |
| Diffuser: Acrylic – See Finish Options |
| Fixture Finish: RED / ORG / YEL / GRN / LBL / TRA |
| Fixture Material: Aluminum |
| Cable Details: 2000mm Cable |

ELECTRICAL

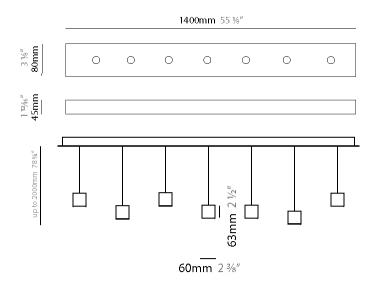
| ELECTRICAL |
|---|
| Lamp Type: LED |
| Input Wattage (W): 28 |
| Total Output Wattage (W): 21.7 |
| Dimming: Phase Dimming (120Vac Only) |
| Driver Included: Yes |
| Driver Location: Integrated |
| Driver Type: Constant Current - Universal |
| Driver Class: Class 2 |
| Input Voltage (V): 120 - 277 |
| Constant Current (MA): 350 |
| Upon Request: (Not included - see components) Integral: Phase |
| dimming @120Vac only [Class 1] |
| LED |
| Number of LEDs: 7 |
| Color Temperature (°K): 2700 |
| Max. Delivered Lumen (lm): 1925 |
| CRI: >90 CRI |
| Lamp Life (hrs): 50000 |
| OPTICAL |

OPTICAL

RATINGS AND CERTIFICATIONS







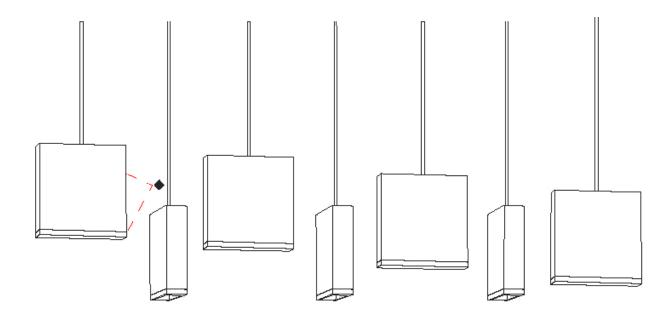




MATCH 7 LIGHT SUSPENSION

D101473-

| PROJECT | |
|-----------|--|
| TYPE | |
| SPECIFIER | |
| QUANTITY | |
| DATE | |







MATCH SINGLE STANDARD SUSPENSION

D101618-

base number

Options

1.To build a product code in our configurator select the specify button on the base model # product page

2. To build a manual product code on this datasheet choose from the options listed below in blue font and add the suffix to the base model #

GENERAL

| Series: Match | |
|----------------------------------|--|
| Subseries: Match Single Standard | |
| Brand: Quasar | |
| Division: Design | |
| Mounting Type: Suspension | |
| Mounting Location: Ceiling | |
| Subcategory: Pendant | |

| Mounting Type: Suspension |
|---|
| Mounting Location: Ceiling |
| Subcategory: Pendant |
| PHYSICAL |
| Shape: Rectangle |
| Length (mm): 60 |
| Length (in): 2 3/8 |
| Height (mm): 63 |
| Height (in): 2 ½ |
| Max. Overall Height (mm): 2063 |
| Max. Overall Height (in): 81 ½ |
| Light Distribution: Downlight |
| Weight (kg): 1 |
| Weight (lbs): 2.2 |
| Diffuser: Acrylic – See Finish Options |
| Fixture Finish: RED / ORG / YEL / GRN / LBL / TRA |
| Fixture Material: Aluminum |
| Cable Details: 2000mm Cable |
| ELECTRICAL |
| |

ELECTRICAL

LED

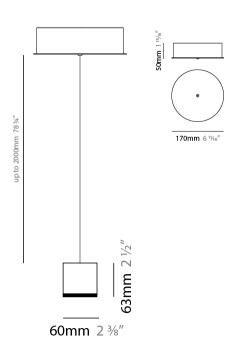
| Color Temperature (°K): 2700 |
|--------------------------------|
| Max. Delivered Lumen (lm): 275 |
| CRI: >90 CRI |
| Lamp Life (hrs): 50000 |
| |

OPTICAL

RATINGS AND CERTIFICATIONS

| PROJECT | | |
|-----------|--|--|
| ГҮРЕ | | |
| SPECIFIER | | |
| QUANTITY | | |
| DATE | | |





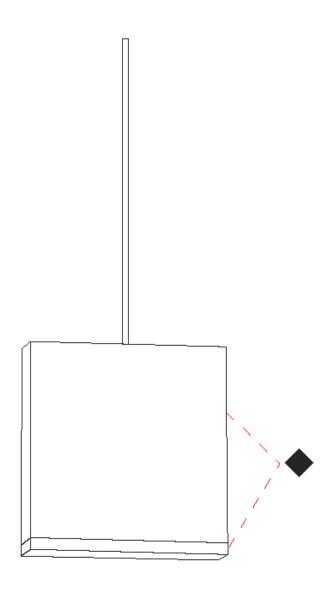




MATCH SINGLE STANDARD SUSPENSION

D101618-

| PROJECT | | |
|-----------|--|--|
| TYPE | | |
| SPECIFIER | | |
| QUANTITY | | |
| DATE | | |

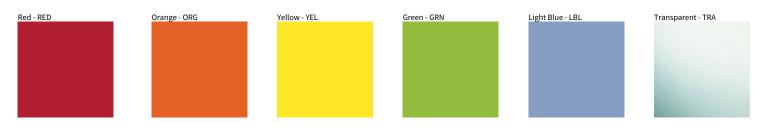






MATCH

Fixture Finish



Digital: Not all screens are calibrated the same, and therefore, colors will appear differently between screens. **Physical:** When texture is involved, there will be variations in color, character and tone within a product series and between product families.





MATCH

| PROJECT | | |
|-----------|--|--|
| TYPE | | |
| SPECIFIER | | |
| QUANTITY | | |
| DATE | | |

LEGEND

| 100 | | | | - | 1 1 1 5 1 1 1 1 1 1 1 1 1 1 1 1 1 1 1 1 |
|----------------------|--|----------|--|------------------|--|
| <u></u> | floor-mounted | ¥ | pivotable | ⊛ | special LED (upon request) RGB, RGBW, tunable, gold+, meat+, art+, fashion+ |
| 7 | wall and ceiling: recessed and surface mounted | C | rotating | 0 | warm dim / natural dimming LED |
| \uparrow | ceiling-mounted and wall-mounted | Œ | illuminate tilted | 0 | rechargeable battery powered |
| \rightarrow | wall-mounted | I | color of suspension cable | in the second | fixture with natural vivid LED (upon request) |
| Y | omni-directional light distribution | 1 | length of suspension cable | CRI | color rendering index |
| À | direct light distribution | Δ | reflector degree selection | ℃ | color temperature |
| X | direct/indirect light distribution | s s | super spot | (LM) | lumen (luminous flux) |
| Y | indirect light distribution | * | lens | ₩ | efficacy (lumens per watt) |
| | asymmetric light distribution | 8 | lens pack | UGR | Unified Glare Rating (UGR) range from 5-40 |
| $\overline{\Lambda}$ | aura light distribution | 0 | shine ring | * | marine grade (AISI 316 stainless steel) |
| R | round wall or ceiling cut-out | \odot | integrated shine ring with diffuser | 30 | walk on |
| \Box | square wall or ceiling cut-out | | free individual colors 01-29 | ② | drive on |
| 4 | the supplied jig specifies the cutout dimensions | Ĉ | individual colors: 00 (free of charge), 01-25 (extra charge) | DSC | Dark Sky Compliance |
| □ ←,→ | minimum distance (meters) lamp - object | ♦ | luminaire part to be colored (F1) | Ġ | Americans with Disabilities Act (less than 4" off the wall located between 27"-84" from floor) |
| $\hat{\pm}$ | recessed depth | | luminaire part to be colored (F2) | | lamp protected against explosion |
| <u></u> | ceiling thickness in mm | | luminaire part to be colored (F3) | 4 | blown glass using traditional methods by master glass blower |
| 1 | ceiling thickness selection | | luminaire part to be colored (F4) | () | acoustic material |
| | dimmable DP (phase), DV (0-10V), DD (dali), DS (step-dim) | • | luminaire part to be colored (F5) | | protection class I, protection insulation |
| | included or excluded LED driver/transformer/ control gear | • | color of 3-circuit adaptor | | protection class II, protection insulation |
| 8 | separately switchable | \odot | indirect diffuser | | ETL Certified to UL and CSA Standards |
| • | sensor | 0 | direct diffuser | շ (Մ) սո | UL Certified to UL and CSA Standards |
| | remote control | 1 | ball-proof (upon request) | (II) | CSA Certified to UL and CSA Standards |
| 9 | available upon request | O | accessory | Z | Certified for North American Standards |

IP RATING

| IP20 | protected against ingress of solid bodies greater than 12.5mm (finger) |
|------|---|
| IP33 | protected against ingress of solid bodies greater than 2.5mm protected against sprays of water up to 60 degrees from the vertical (rain) |
| IP40 | protected against ingress of solid bodies greater than 1mm (wire) no protection against the ingress of moisture |
| IP43 | protected against ingress of solid bodies greater than 1mm (wire) protected against sprays of water up to 60 degrees from the vertical (rain) |
| IP44 | protected against ingress of solid bodies greater than 1mm (wire) protected against water splashed from all directions |
| IP54 | protected against limited ingress of dust (wet rooms/covered outdoor areas) protected against water splashed from all directions |
| IP65 | protected against ingress of dust protected against jets of water |
| IP66 | protected against ingress of dust protected against powerful jets of water or heavy seas |
| IP67 | protected against ingress of dust protected against immersion of water between 15cm - 1m for 30 minutes |
| IP68 | protected against ingress of dust protected against immersion of water under pressure for long periods |

IK RATING

above the surface)

| IK03 | protected against 0.35 joules impact (equivalent to 0.25kg mass dropped from 140mm above the surface) |
|------|--|
| IK04 | protected against 0.5 joules impact (equivalent to 0.25kg mass dropped from 200mm above the surface) |
| IK05 | protected against 0.7 joules impact (equivalent to 0.25kg mass dropped from 280mm above the surface) |
| IK06 | protected against 1 joules impact (equivalent to 0.25kg mass dropped from 400mm above the surface) |
| IK07 | protected against 2 joules impact (equivalent to 0.5kg mass dropped from 400mm above the surface) |
| IKOB | protected against 5 joules impact (equivalent to 1.7kg mass dropped from 300mm above the surface) |
| IK09 | protected against 10 joules impact (equivalent to 5.0kg mass dropped from 200mm above the surface) |
| IK10 | protected against 20 joules impact (equivalent to $5.0 kg$ mass dropped from $400 mm$ above the surface) |

protected against 0.14 joules impact (equivalent to 0.25kg mass dropped from 56mm

protected against 0.2 joules impact (equivalent to 0.25kg mass dropped from 80mm above the surface) $\,$