

E9W338-

base number

Temperature Options

1.To build a product code in our configurator select the specify button on the base model # product page

2. To build a manual product code on this datasheet choose from the options listed below in blue font and add the suffix to the base model #

GENERAL

Series: Monaco	
Brand: Platek	
Division: Exterior	
Mounting Type: Surface	
Mounting Location: Wall	
Subcategory: Wall Effect	

Division: Exterior
Mounting Type: Surface
Mounting Location: Wall
Subcategory: Wall Effect
PHYSICAL
Shape: Cylinder
Diameter (mm): 200
Diameter (in): 7 1/8
Height (mm): 425
Height (in): 16 ³ / ₄
Extension (mm): 280
Extension (in): 11
Light Distribution: Direct
Weight (kg): 3.5
Weight (lbs): 7.7
Screws: A4 stainless steel
Diffuser: Clear tempered glass
Fixture Finish: BLK / WHI / GRY / COR / ANT / BRZ
Fixture Material: Extruded Aluminum

ELECTRICAL
Lamp Type: LED
Input Wattage (W): 19.4
Total Output Wattage (W): 17.05
Dimming: Non-Dimmable
Driver Included: Yes
Driver Location: Integrated
Driver Type: Constant Current - Universal
Driver Class: Class 2
Input Voltage (V): 120 - 277
Constant Current (MA): 500
Upon Request: Integral: Phase dimming 120Vac / Remote: 0-10Vdc dimming

LED
Number of LEDs: 12
Color Temperature (°K): 3000 / 4000
Max. Delivered Lumen (lm): 1400 - 1600 / 1455 - 1665
Nominal Lumen (lm): 2280 / 2400
CRI: >80 CRI
Lamp Life (hrs): 60000
OPTICAL

O	ptic	:°: S	ıngle	e Em	ission

Beam Angle: 9 / 50

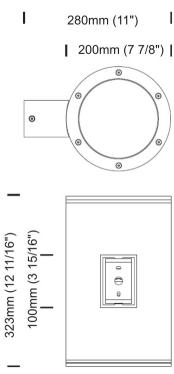
RATINGS AND CERTIFICATIONS

Certified By: Certified for North American Standards
IP rating: IP65
IK Rating: IK10
Bug Rating: B2 U0 G0

Upon Request: Higher Maximum Ambient Temperature

PROJECT	
TYPE	
SPECIFIER	
QUANTITY	
DATE	



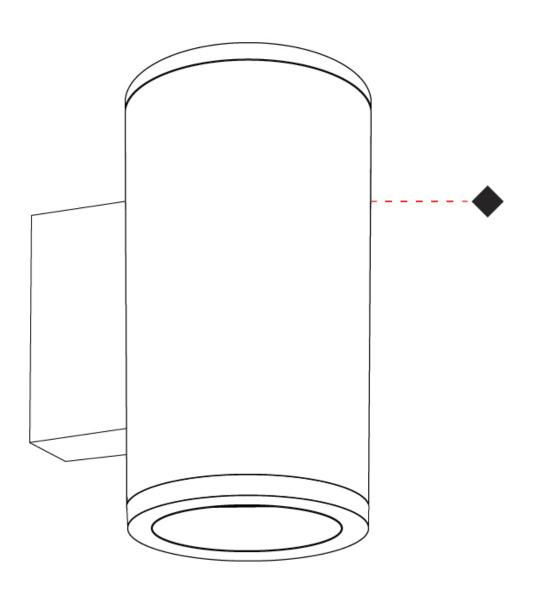






E9W338-

PROJECT
TYPE
SPECIFIER
QUANTITY
DATE







EOI	MЗ	En	١.
EJI	ws	วบ	,-

1.To build a product code in our configurator select the specify button on the base model # product page

2. To build a manual product code on this datasheet choose from the options listed below in blue font and add the suffix to the base model #

GENERAL

Series: Monaco	
Brand: Platek	
Division: Exterior	
Mounting Type: Surface	
Mounting Location: Wall	
Subcategory: Wall Effect	

Mounting Location: Wall Subcategory: Wall Effect PHYSICAL Shape: Cylinder Diameter (mm): 200 Diameter (in): 7 ½ Height (mm): 425 Height (in): 16 ¾ Extension (mm): 280 Extension (in): 11 Light Distribution: Direct / Indirect Weight (kg): 6 / 8 Weight (lbs): 13.23 / 17.64 Screws: A4 stainless steel Diffuser: Clear tempered glass Fixture Finish: BLK / WHI / GRY / COR / ANT / BRZ Fixture Material: Extruded Aluminum	Mounting Type: Surface
PHYSICAL Shape: Cylinder Diameter (mm): 200 Diameter (in): 7 ½ Height (mm): 425 Height (in): 16 ¾ Extension (mm): 280 Extension (in): 11 Light Distribution: Direct / Indirect Weight (kg): 6 / 8 Weight (lbs): 13.23 / 17.64 Screws: A4 stainless steel Diffuser: Clear tempered glass Fixture Finish: BLK / WHI / GRY / COR / ANT / BRZ	Mounting Location: Wall
Shape: Cylinder Diameter (mm): 200 Diameter (in): 7 ½ Height (mm): 425 Height (in): 16 ¾ Extension (mm): 280 Extension (in): 11 Light Distribution: Direct / Indirect Weight (kg): 6 / 8 Weight (lbs): 13.23 / 17.64 Screws: A4 stainless steel Diffuser: Clear tempered glass Fixture Finish: BLK / WHI / GRY / COR / ANT / BRZ	Subcategory: Wall Effect
Diameter (mm): 200 Diameter (in): 7 % Height (mm): 425 Height (in): 16 ¾ Extension (mm): 280 Extension (in): 11 Light Distribution: Direct / Indirect Weight (kg): 6 / 8 Weight (lbs): 13.23 / 17.64 Screws: A4 stainless steel Diffuser: Clear tempered glass Fixture Finish: BLK / WHI / GRY / COR / ANT / BRZ	PHYSICAL
Diameter (in): 7 % Height (mm): 425 Height (in): 16 ¾ Extension (mm): 280 Extension (in): 11 Light Distribution: Direct / Indirect Weight (kg): 6 / 8 Weight (lbs): 13.23 / 17.64 Screws: A4 stainless steel Diffuser: Clear tempered glass Fixture Finish: BLK / WHI / GRY / COR / ANT / BRZ	Shape: Cylinder
Height (mm): 425 Height (in): 16 $\frac{3}{4}$ Extension (mm): 280 Extension (in): 11 Light Distribution: Direct / Indirect Weight (kg): 6 / 8 Weight (lbs): 13.23 / 17.64 Screws: A4 stainless steel Diffuser: Clear tempered glass Fixture Finish: BLK / WHI / GRY / COR / ANT / BRZ	Diameter (mm): 200
Height (in): 16 ¾ Extension (mm): 280 Extension (in): 11 Light Distribution: Direct / Indirect Weight (kg): 6 / 8 Weight (lbs): 13.23 / 17.64 Screws: A4 stainless steel Diffuser: Clear tempered glass Fixture Finish: BLK / WHI / GRY / COR / ANT / BRZ	Diameter (in): 7 ½
Extension (mm): 280 Extension (in): 11 Light Distribution: Direct / Indirect Weight (kg): 6 / 8 Weight (lbs): 13.23 / 17.64 Screws: A4 stainless steel Diffuser: Clear tempered glass Fixture Finish: BLK / WHI / GRY / COR / ANT / BRZ	Height (mm): 425
Extension (in): 11 Light Distribution: Direct / Indirect Weight (kg): 6 / 8 Weight (lbs): 13.23 / 17.64 Screws: A4 stainless steel Diffuser: Clear tempered glass Fixture Finish: BLK / WHI / GRY / COR / ANT / BRZ	Height (in): 16 ³ / ₄
Light Distribution: Direct / Indirect Weight (kg): 6 / 8 Weight (lbs): 13.23 / 17.64 Screws: A4 stainless steel Diffuser: Clear tempered glass Fixture Finish: BLK / WHI / GRY / COR / ANT / BRZ	Extension (mm): 280
Weight (kg): 6 / 8 Weight (lbs): 13.23 / 17.64 Screws: A4 stainless steel Diffuser: Clear tempered glass Fixture Finish: BLK / WHI / GRY / COR / ANT / BRZ	Extension (in): 11
Weight (lbs): 13.23 / 17.64 Screws: A4 stainless steel Diffuser: Clear tempered glass Fixture Finish: BLK / WHI / GRY / COR / ANT / BRZ	Light Distribution: Direct / Indirect
Screws: A4 stainless steel Diffuser: Clear tempered glass Fixture Finish: BLK / WHI / GRY / COR / ANT / BRZ	Weight (kg): 6 / 8
Diffuser: Clear tempered glass Fixture Finish: BLK / WHI / GRY / COR / ANT / BRZ	Weight (lbs): 13.23 / 17.64
Fixture Finish: BLK / WHI / GRY / COR / ANT / BRZ	Screws: A4 stainless steel
	Diffuser: Clear tempered glass
Fixture Material: Extruded Aluminum	Fixture Finish: BLK / WHI / GRY / COR / ANT / BRZ
	Fixture Material: Extruded Aluminum

ELECTRICAL
Lamp Type: LED
Input Wattage (W): 19.9 / 19.9
Dimming: Non-Dimmable
Driver Included: Yes
Driver Location: Integrated
Driver Type: Constant Current - Universal
Driver Class: Class 2
Input Voltage (V): 120 - 277
Constant Current (MA): 500

LED

Number of LEDs: 24	
Color Temperature (°K): 3000 / 4000	
Max. Delivered Lumen (lm): 2800 - 3200 / 2910 - 3330	
Nominal Lumen (lm): 4560 / 4800	
CRI: >80 CRI	

OPTICAL

Optic°: Double Emission


Lamp Life (hrs): 60000

Beam Angle: 9 / 50 / 9/45

RATINGS AND CERTIFICATIONS

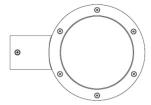
KATINGS AND CERTIFICATIONS	
Certified By: Certified for North American Standar	ds
IP rating: IP65	
IK Rating: IK10	
Bug Rating: B2 U5 G0	

Upon Request: Higher Maximum Ambient Temperature





| 200mm (7 7/8") |



400mm (15 3/4")

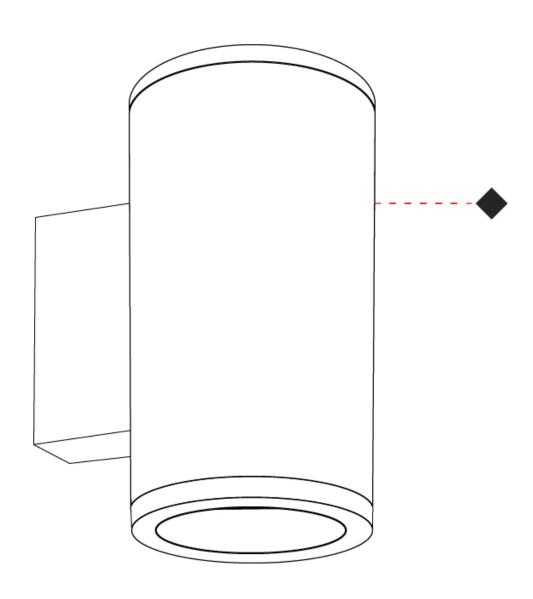




E9W350-

PROJECT
TYPE

SPECIFIER
QUANTITY
DATE








MONACO

Fixture Finish













Digital: Not all screens are calibrated the same, and therefore, colors will appear differently between screens. **Physical:** When texture is involved, there will be variations in color, character and tone within a product series and between product families.





MONACO

PROJECT
TYPE
SPECIFIER
QUANTITY
DATE

LEGEND

Т		_			special LED (upon request) RGR_RGRW_tunable
	floor-mounted	¥	pivotable	⊛	special LED (upon request) RGB, RGBW, tunable, gold+, meat+, art+, fashion+
7	wall and ceiling: recessed and surface mounted	S	rotating	0	warm dim / natural dimming LED
\uparrow	ceiling-mounted and wall-mounted	Œ	illuminate tilted	0	rechargeable battery powered
\rightarrow	wall-mounted	I	color of suspension cable	THESE	fixture with natural vivid LED (upon request)
Y	omni-directional light distribution	↓	length of suspension cable	CRI	color rendering index
	direct light distribution		reflector degree selection	(K)	color temperature
X	direct/indirect light distribution	s s	super spot	ĹM	lumen (luminous flux)
Y	indirect light distribution	*	lens	₩ <u></u>	efficacy (lumens per watt)
	asymmetric light distribution	\otimes	lens pack	UGR	Unified Glare Rating (UGR) range from 5-40
X	aura light distribution	0	shine ring	*	marine grade (AISI 316 stainless steel)
R	round wall or ceiling cut-out	0	integrated shine ring with diffuser	3	walk on
7	square wall or ceiling cut-out		free individual colors 01-29	②	drive on
4	the supplied jig specifies the cutout dimensions	Ĉ	individual colors: 00 (free of charge), 01-25 (extra charge)	DSC	Dark Sky Compliance
□+, +	minimum distance (meters) lamp - object	•	luminaire part to be colored (F1)	Ġ	Americans with Disabilities Act (less than 4" off the wall located between 27"-84" from floor)
$\hat{\pm}$	recessed depth	lack	luminaire part to be colored (F2)		lamp protected against explosion
	ceiling thickness in mm		luminaire part to be colored (F3)		blown glass using traditional methods by master glass blower
1	ceiling thickness selection		luminaire part to be colored (F4)	♦ ®	acoustic material
	dimmable DP (phase), DV (0-10V), DD (dali), DS (step-dim)	•	luminaire part to be colored (F5)		protection class I, protection insulation
₹	included or excluded LED driver/transformer/ control gear	•	color of 3-circuit adaptor		protection class II, protection insulation
8	separately switchable	\odot	indirect diffuser	. (1)	ETL Certified to UL and CSA Standards
9	sensor	O	direct diffuser	։ (Մ) ու	UL Certified to UL and CSA Standards
	remote control	1	ball-proof (upon request)	(1)	CSA Certified to UL and CSA Standards
9	available upon request	0	accessory	(Z)	Certified for North American Standards

IP RATING

IP20	protected against ingress of solid bodies greater than 12.5mm (finger)
IP33	protected against ingress of solid bodies greater than 2.5mm protected against sprays of water up to 60 degrees from the vertical (rain)
IP40	protected against ingress of solid bodies greater than 1mm (wire) no protection against the ingress of moisture
IP43	protected against ingress of solid bodies greater than 1mm (wire) protected against sprays of water up to 60 degrees from the vertical (rain)
IP44	protected against ingress of solid bodies greater than 1mm (wire) protected against water splashed from all directions
IP54	protected against limited ingress of dust (wet rooms/covered outdoor areas) protected against water splashed from all directions
IP65	protected against ingress of dust protected against jets of water
IP66	protected against ingress of dust protected against powerful jets of water or heavy seas
IP67	protected against ingress of dust protected against immersion of water between 15cm - 1m for 30 minutes
IP68	protected against ingress of dust protected against immersion of water under pressure for long periods

IK RATING

above the surface)

IK02	protected against 0.2 joules impact (equivalent to 0.25kg mass dropped from 80mm above the surface)
ІКОЗ	protected against 0.35 joules impact (equivalent to 0.25kg mass dropped from 140mm above the surface)
IK04	protected against 0.5 joules impact (equivalent to 0.25kg mass dropped from 200mm above the surface)
IK05	protected against 0.7 joules impact (equivalent to 0.25kg mass dropped from 280mm above the surface)
IK06	protected against 1 joules impact (equivalent to 0.25kg mass dropped from 400mm above the surface)
IK07	protected against 2 joules impact (equivalent to 0.5kg mass dropped from 400mm above the surface)
IK08	protected against 5 joules impact (equivalent to 1.7kg mass dropped from 300mm above the surface)
IK09	protected against 10 joules impact (equivalent to 5.0kg mass dropped from 200mm above the surface)

protected against 20 joules impact (equivalent to 5.0kg mass dropped from 400mm above the surface)

protected against 0.14 joules impact (equivalent to 0.25kg mass dropped from 56mm