NATURE SURFACE

D112017

base number

1.To build a product code in our configurator select the specify button on the base model # product page

2. To build a manual product code on this datasheet choose from the options listed below in blue font and add the suffix to the base model #

GENERAL

| GENERAL |
|----------------------------|
| Series: Nature |
| Brand: Ole |
| Division: Design |
| Mounting Type: Surface |
| Mounting Location: Ceiling |
| Subcategory: Ambient |
| |

| Subcategory: Ambient | |
|---|--|
| PHYSICAL | |
| Shape: Square | |
| Length (mm): 400 | |
| Length (in): 15 ³ / ₄ | |
| Width (mm): 400 | |
| Width (in): 15 ³ / ₄ | |
| Height (mm): 70 | |
| Height (in): 2 ³ / ₄ | |
| Light Distribution: Direct | |
| Diffuser: PMMA - Opal | |
| Fixture Finish: OAK | |
| Fixture Material: Metal / Wood | |


| Fixture Material: Metal / Wood |
|----------------------------------|
| ELECTRICAL |
| Number of Lamps: 4 |
| Lamp Type: LED Retrofit |
| Lamp Shape: A15 |
| Bulb Included: Bulb Not Included |
| Max. Wattage Per Lamp (W): 4 |
| Lamp Base: E26 |
| Input Voltage (V): 120 |
| Upon Request: 277Vac / GU24 |

LED

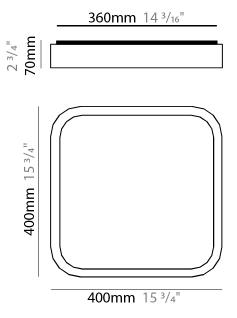
OPTICAL

RATINGS AND CERTIFICATIONS

Certified By: Certified for North American Standards
IP rating: IP20







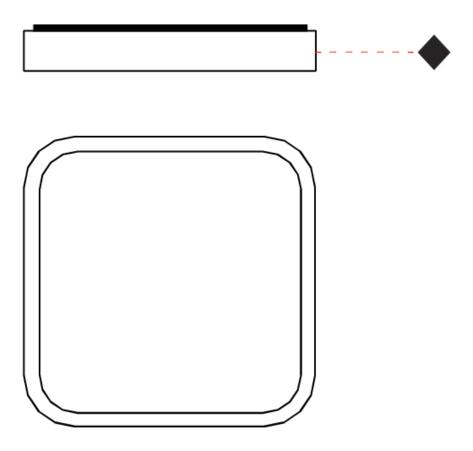




NATURE SURFACE

D112017

| PROJECT | |
|-----------|---|
| ТҮРЕ | _ |
| SPECIFIER | _ |
| QUANTITY | _ |
| DATE | _ |





NATURE SURFACE

D112018-

base number

Color Temperature

 $1. To \ build\ a\ product\ code\ in\ our\ configurator\ select\ the\ specify\ button\ on\ the\ base\ model\ \#\ product\ page$

2. To build a manual product code on this datasheet choose from the options listed below in blue font and add the suffix to the base model #

GENERAL

| Series: Nature | |
|----------------------------|--|
| Brand: Ole | |
| Division: Design | |
| Mounting Type: Surface | |
| Mounting Location: Ceiling | |
| Subcategory: Ambient | |

PHYSICA

| PHYSICAL | |
|--|--|
| Shape: Square | |
| Length (mm): 400 | |
| Length (in): 15 ¾ | |
| Width (mm): 400 | |
| Width (in): 15 ³ / ₄ | |
| Height (mm): 70 | |
| Height (in): 2 ³ / ₄ | |
| Light Distribution: Direct | |
| Diffuser: PMMA - Opal | |
| Fixture Finish: OAK | |
| Fixture Material: Metal / Wood | |
| | |

| ELECTRICAL | |
|---|--|
| Lamp Type: LED | |
| Input Wattage (W): 25 | |
| Dimming: Non-Dimmable / 0-10V Dimming | |
| Driver Included: Yes | |
| Driver Location: Integrated | |
| Driver Type: Constant Current - Universal | |
| Driver Class: Class 2 | |
| Input Voltage (V): 120 - 277 | |
| Constant Current (MA): 700 | |

LED

| Color Temperature (°K): 3000 / 4000 | |
|--|--|
| Max. Delivered Lumen (lm): 1057 / 1106 | |
| CRI: >80 CRI | |
| Lamp Life (hrs): 50000 | |

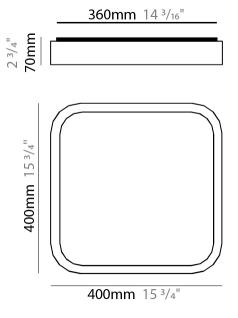
OPTICAL

RATINGS AND CERTIFICATIONS

| Certified By: Certified for North American Standards |
|--|
| IP rating: IP20 |







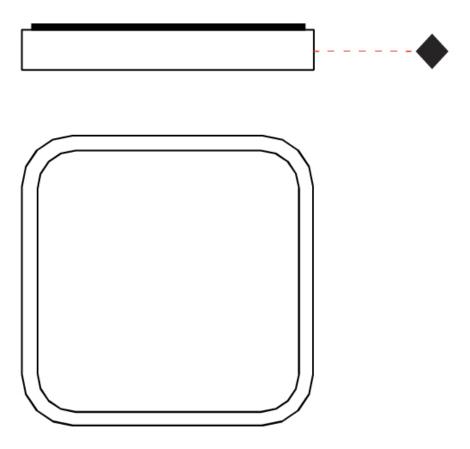




NATURE SURFACE

D112018-

| PROJECT | |
|-----------|---|
| ТҮРЕ | |
| SPECIFIER | |
| QUANTITY | _ |
| DATE | |





NATURE SURFACE

D112019

base number

1.To build a product code in our configurator select the specify button on the base model # product page

2. To build a manual product code on this datasheet choose from the options listed below in blue font and add the suffix to the base model #

GENERAL

| GENERAL |
|----------------------------|
| Series: Nature |
| Brand: Ole |
| Division: Design |
| Mounting Type: Surface |
| Mounting Location: Ceiling |
| Subcategory: Ambient |
| |

| Subcategory: Ambient | |
|--|--|
| PHYSICAL | |
| Shape: Square | |
| Length (mm): 500 | |
| Length (in): 19 11/16 | |
| Width (mm): 500 | |
| Width (in): 19 11/16 | |
| Height (mm): 70 | |
| Height (in): 2 ³ / ₄ | |
| Light Distribution: Direct | |
| Diffuser: PMMA - Opal | |
| Fixture Finish: OAK | |
| Fixture Material: Metal / Wood | |

| Fixture Material: Metal / Wood | | | |
|--------------------------------|----------------------------------|--|--|
| | ELECTRICAL | | |
| | Number of Lamps: 4 | | |
| | Lamp Type: LED Retrofit | | |
| | Lamp Shape: A15 | | |
| | Bulb Included: Bulb Not Included | | |
| | Max. Wattage Per Lamp (W): 4 | | |
| | Lamp Base: E26 | | |
| | Input Voltage (V): 120 | | |
| | Upon Request: 277Vac / GU24 | | |

LED

OPTICAL

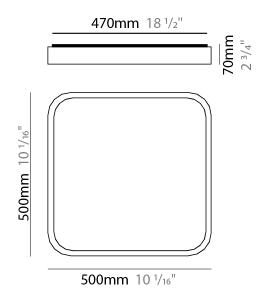
RATINGS AND CERTIFICATIONS

Certified By: Certified for North American Standards

IP rating: IP20









NATURE SURFACE

D112020-

base number

Color Temperature

 $1. To \ build\ a\ product\ code\ in\ our\ configurator\ select\ the\ specify\ button\ on\ the\ base\ model\ \#\ product\ page$

2. To build a manual product code on this datasheet choose from the options listed below in blue font and add the suffix to the base model #

GENERAL

| Series: Nature | |
|----------------------------|--|
| Brand: Ole | |
| Division: Design | |
| Mounting Type: Surface | |
| Mounting Location: Ceiling | |
| Subcategory: Ambient | |

PHYSICAL

| PHYSICAL |
|--|
| Shape: Square |
| Length (mm): 500 |
| Length (in): 19 11/16 |
| Width (mm): 500 |
| Width (in): 19 11/16 |
| Height (mm): 70 |
| Height (in): 2 ³ / ₄ |
| Light Distribution: Direct |
| Diffuser: PMMA - Opal |
| Fixture Finish: OAK |
| Fixture Material: Metal / Wood |
| |

ELECTRICAL

| ELECTRICAL |
|---|
| Lamp Type: LED |
| Input Wattage (W): 29.3 |
| Total Output Wattage (W): 25.3 |
| Dimming: Non-Dimmable / 0-10V Dimming |
| Driver Included: Yes |
| Driver Location: Integrated |
| Driver Type: Constant Current - Universal |
| Driver Class: Class 2 |
| Input Voltage (V): 120 - 277 |
| Constant Current (MA): 700 |
| |


LED

| Color Temperature (°K): 3000 / 4000 | |
|--|--|
| Max. Delivered Lumen (lm): 1661 / 1738 | |
| CRI: >80 CRI | |
| Lamp Life (hrs): 50000 | |
| | |

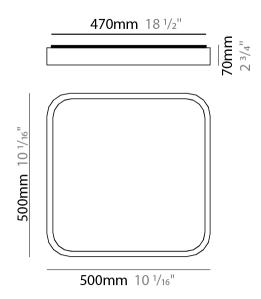
OPTICAL

RATINGS AND CERTIFICATIONS

| CE | ertified By: Certified for North American Standards | |
|----|---|--|
| ΙP | Prating: IP20 | |











NATURE

COLOR FINISH CHART

| PROJECT | |
|-----------|--|
| TYPE | |
| SPECIFIER | |
| QUANTITY | |
| DATE | |

Fixture Finish



Digital: Not all screens are calibrated the same, and therefore, colors will appear differently between screens. **Physical:** When texture is involved, there will be variations in color, character and tone within a product series and between product families.





COLOR FINISH CHART

PROJECT TYPE NOTES QUANTITY DATE























| OLIVE - OLV Pant. 5625 | |
|---------------------------|--|
| | |

Digital: Not all screens are calibrated the same, and therefore, colors will appear differently between screens. **Physical:** When texture is involved, there will be variations in color, character and tone within a product series and between product families.



| PROJECT | | | |
|----------|--|--|--|
| TYPE | | | |
| NOTES | | | |
| QUANTITY | | | |
| DATE | | | |



Digital: Not all screens are calibrated the same, and therefore, colors will appear differently between screens.

Physical: When texture is involved, there will be variations in color, character and tone within a product series and between product families.



| PROJECT | |
|----------|--|
| TYPE | |
| NOTES | |
| QUANTITY | |
| DATE | |



Digital: Not all screens are calibrated the same, and therefore, colors will appear differently between screens.

Physical: When texture is involved, there will be variations in color, character and tone within a product series and between product families.



| PROJECT | |
|----------|--|
| TYPE | |
| NOTES | |
| QUANTITY | |
| DATE | |



Digital: Not all screens are calibrated the same, and therefore, colors will appear differently between screens.

Physical: When texture is involved, there will be variations in color, character and tone within a product series and between product families.



| PROJECT | |
|----------|--|
| TYPE | |
| NOTES | |
| QUANTITY | |
| DATE | |











NATURE

| | PROJECT |
|--|-----------|
| | TYPE |
| | SPECIFIER |
| | QUANTITY |
| | DATE |
| | |

LEGEND

| 100 | | | | - | 1 1 1 5 1 1 1 1 1 1 1 1 1 1 1 1 1 1 1 1 |
|----------------------|--|----------|--|------------------|--|
| <u></u> | floor-mounted | ¥ | pivotable | ⊛ | special LED (upon request) RGB, RGBW, tunable, gold+, meat+, art+, fashion+ |
| 7 | wall and ceiling: recessed and surface mounted | C | rotating | 0 | warm dim / natural dimming LED |
| \uparrow | ceiling-mounted and wall-mounted | Œ | illuminate tilted | 0 | rechargeable battery powered |
| \rightarrow | wall-mounted | I | color of suspension cable | in the second | fixture with natural vivid LED (upon request) |
| Y | omni-directional light distribution | 1 | length of suspension cable | CRI | color rendering index |
| À | direct light distribution | Δ | reflector degree selection | (K) | color temperature |
| X | direct/indirect light distribution | s s | super spot | (LM) | lumen (luminous flux) |
| Y | indirect light distribution | * | lens | ₩ | efficacy (lumens per watt) |
| | asymmetric light distribution | 8 | lens pack | UGR | Unified Glare Rating (UGR) range from 5-40 |
| $\overline{\Lambda}$ | aura light distribution | 0 | shine ring | * | marine grade (AISI 316 stainless steel) |
| R | round wall or ceiling cut-out | \odot | integrated shine ring with diffuser | 30 | walk on |
| \Box | square wall or ceiling cut-out | | free individual colors 01-29 | ② | drive on |
| 4 | the supplied jig specifies the cutout dimensions | Ĉ | individual colors: 00 (free of charge), 01-25 (extra charge) | DSC | Dark Sky Compliance |
| □ ←,→ | minimum distance (meters) lamp - object | ♦ | luminaire part to be colored (F1) | Ġ | Americans with Disabilities Act (less than 4" off the wall located between 27"-84" from floor) |
| $\hat{\pm}$ | recessed depth | | luminaire part to be colored (F2) | | lamp protected against explosion |
| <u></u> | ceiling thickness in mm | | luminaire part to be colored (F3) | 4 | blown glass using traditional methods by master glass blower |
| 1 | ceiling thickness selection | | luminaire part to be colored (F4) | () | acoustic material |
| | dimmable DP (phase), DV (0-10V), DD (dali), DS (step-dim) | • | luminaire part to be colored (F5) | | protection class I, protection insulation |
| | included or excluded LED driver/transformer/ control gear | • | color of 3-circuit adaptor | | protection class II, protection insulation |
| 8 | separately switchable | \odot | indirect diffuser | | ETL Certified to UL and CSA Standards |
| • | sensor | 0 | direct diffuser | շ (Մ) սո | UL Certified to UL and CSA Standards |
| | remote control | 1 | ball-proof (upon request) | (II) | CSA Certified to UL and CSA Standards |
| 9 | available upon request | O | accessory | Z | Certified for North American Standards |

IP RATING

| IP20 | protected against ingress of solid bodies greater than 12.5mm (finger) |
|------|---|
| IP33 | protected against ingress of solid bodies greater than 2.5mm protected against sprays of water up to 60 degrees from the vertical (rain) |
| IP40 | protected against ingress of solid bodies greater than 1mm (wire) no protection against the ingress of moisture |
| IP43 | protected against ingress of solid bodies greater than 1mm (wire) protected against sprays of water up to 60 degrees from the vertical (rain) |
| IP44 | protected against ingress of solid bodies greater than 1mm (wire) protected against water splashed from all directions |
| IP54 | protected against limited ingress of dust (wet rooms/covered outdoor areas) protected against water splashed from all directions |
| IP65 | protected against ingress of dust protected against jets of water |
| IP66 | protected against ingress of dust protected against powerful jets of water or heavy seas |
| IP67 | protected against ingress of dust protected against immersion of water between 15cm - 1m for 30 minutes |
| IP68 | protected against ingress of dust protected against immersion of water under pressure for long periods |

IK RATING

above the surface)

| IK02 | protected against 0.2 joules impact (equivalent to 0.25kg mass dropped from 80mm above the surface) |
|------|---|
| ІКОЗ | protected against 0.35 joules impact (equivalent to 0.25kg mass dropped from 140mm above the surface) |
| IK04 | protected against 0.5 joules impact (equivalent to 0.25kg mass dropped from 200mm above the surface) |
| IK05 | protected against 0.7 joules impact (equivalent to 0.25kg mass dropped from 280mm above the surface) |
| IK06 | protected against 1 joules impact (equivalent to 0.25kg mass dropped from 400mm above the surface) |
| IK07 | protected against 2 joules impact (equivalent to 0.5kg mass dropped from 400mm above the surface) |
| IK08 | protected against 5 joules impact (equivalent to 1.7kg mass dropped from 300mm above the surface) |
| IK09 | protected against 10 joules impact (equivalent to 5.0kg mass dropped from 200mm above the surface) |

protected against 20 joules impact (equivalent to 5.0kg mass dropped from 400mm above the surface)

protected against 0.14 joules impact (equivalent to 0.25kg mass dropped from 56mm