

## **PI2 STANDARD SUSPENSION**

A300110	-		-	-	-	-
base number	LED	Color	Finishes	Finishes	Diffuser	Cable
	Dimming	Temperature	(Diamond)	(Triangle)	Options	Length

1	PROJECT	
1	TYPE	
,	SPECIFIER	
(	QUANTITY	
Ī	DATE	

- 1.To build a product code in our configurator select the specify button on the base model # product page
- 2. To build a manual product code on this datasheet choose from the options listed below in blue font and add the suffix to the base model #

#### **GENERAL**

Series: Pi2	
Subseries: Pi2 Standard	
Brand: Prolicht	
Division: Architectural	
Mounting Type: Suspension	
Mounting Location: Ceiling	
Subcategory: Ambient	

Subcategory: Ambient
PHYSICAL
Shape: Square
Length (mm): 600
Length (in): 23 <sup>5</sup> / <sub>8</sub>
Width (mm): 600
Width (in): 23 <sup>5</sup> / <sub>8</sub>
Height (mm): 60
Height (in): $2\frac{3}{8}$
Light Distribution: Direct / Indirect
Weight (kg): 9.9
Weight (lbs): 21.83
Diffuser: PMMA - Opal or Micro-Prism
Fixture Finish: SSR / BKV / CWI / CRY / HAB / LAG / UFT / ITA / RUA / RUR /

MIC / FTG / MYG / TWT / LOD / PUS / FRO / FUP / KIA / POP / BLS / SPG /

#### **ELECTRICAL**

Lamp Type: LED (Zhaga Standard)

MEY / GOH / GUM / CHC / COM / ABZ / JAG

Input Wattage (W): 55

Total Output Wattage (W): 50

Fixture Material: Aluminum Cable Details: 2000mm or 6000mm

Dimming: Tri-Mode (Non-Dimming and Phase Dimming (120Vac only) and 0-10V Dimming)

Driver Included: Yes

Driver Location: Integrated

Driver Type: Constant Current - Universal

Driver Class: Class 2

Input Voltage (V): 120 - 277

Constant Current (MA): 350

Color Temperature (°K): 3000 / 3500 / 4000

Max. Delivered Lumen (lm): 5710 / 5802 / 5920

CRI: >80 CRI

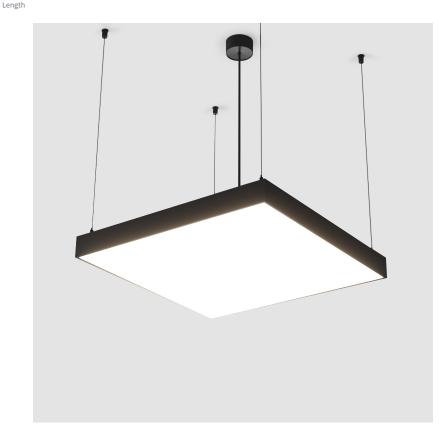
Efficiency (%): 0.65

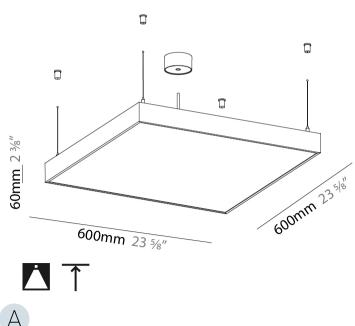
Lamp Life (hrs): 50000

#### OPTICAL

### RATINGS AND CERTIFICATIONS

Certified By: Certified for North American Standards





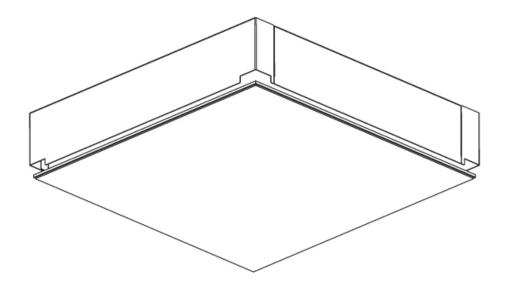




# **PI2 STANDARD SUSPENSION**

A300110-

PROJECT	
ТҮРЕ	_
SPECIFIER	_
QUANTITY	_
DATE	_





# **PI2 STANDARD SURFACE**

A32332	-	-	-	-	
base number	LED	Color	Finishes	Diffuser	
	Dimming	Temperature		Ontions	

1.To build a product code in our configurator select the specify button on the base model # product page

2. To build a manual product code on this datasheet choose from the options listed below in blue font and add the suffix to the base model #

#### GENERAL

Series: Pi2	
Subseries: Pi2 Standard	
Brand: Prolicht	
Division: Architectural	
Mounting Type: Surface	
Mounting Location: Ceiling	
Subcategory: Ambient	

Biana. Fronche
Division: Architectural
Mounting Type: Surface
Mounting Location: Ceiling
Subcategory: Ambient
PHYSICAL
Shape: Square
Length (mm): 370
Length (in): 14 <sup>9</sup> / <sub>16</sub>
Width (mm): 60
Width (in): 2 <sup>3</sup> / <sub>8</sub>
Height (mm): 370
Depth (mm): 60
Height (in): 14 %
Depth (in): 2 <sup>3</sup> / <sub>8</sub>
Light Distribution: Direct
Weight (kg): 3.41
Weight (lbs): 7.50
Diffuser: PMMA - Opal or Micro-Prism
Fixture Finish: SSR / BKV / CWI / CRY / HAB / LAG / UFT / ITA / RUA / RUR / MIC / FTG / MYG / TWT / LOD / PUS / FRO / FUP / KIA / POP / BLS / SPG /

ELECTRICAL
Lamp Type: LED (Zhaga Standard)
Input Wattage (W): 13.2
Total Output Wattage (W): 12
Dimming: Tri-Mode (Non-Dimming and Phase Dimming (120Vac only) and 0-10V Dimming)
Driver Included: Yes
Driver Location: Integrated
Driver Type: Constant Current - Universal
Driver Class: Class 2
Input Voltage (V): 120 - 277
Constant Current (MA): 350
LED

MEY / GOH / GUM / CHC / COM / ABZ / JAG

LED
Color Temperature (°K): 3000 / 3500 / 4000
Max. Delivered Lumen (lm): 1140 / 1156 / 1180
CRI: >80 CRI
Efficiency (%): 65
Lamp Life (hrs): 50000

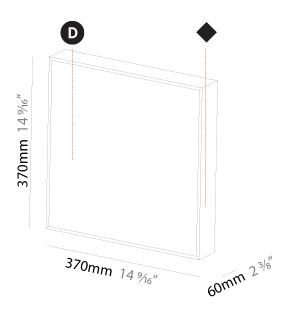
#### OPTICAL

#### RATINGS AND CERTIFICATIONS

Certified By: Certified for North American Standards IP rating: IP20

PROJECT			
TYPE			
SPECIFIER			
QUANTITY			
DATE			







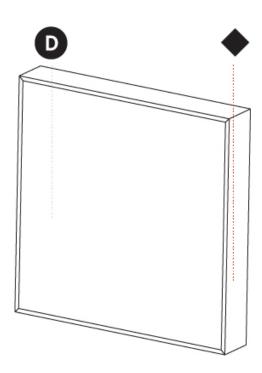
Page 3/44



# **PI2 STANDARD SURFACE**

A32332-

PROJECT			
TYPE			
SPECIFIER			
QUANTITY			
DATE			





## **PI2 STANDARD SURFACE**

A32334		-	-	-
base number	LED	Color	Finishes	Diffuser
	Dimming	Temperature		Ontions

1.To build a product code in our configurator select the specify button on the base model # product page

2. To build a manual product code on this datasheet choose from the options listed below in blue font and add the suffix to the base model #

#### **GENERAL**

Series: Pi2	
Subseries: Pi2 Standard	
Brand: Prolicht	
Division: Architectural	
Mounting Type: Surface	
Mounting Location: Ceiling	

Division: Architectural
Mounting Type: Surface
Mounting Location: Ceiling
PHYSICAL
Length (mm): 600
Length (in): 23 <sup>5</sup> / <sub>8</sub>
Height (mm): 600
Height (in): 23 1/8
Extension (mm): 60
Extension (in): 2 <sup>3</sup> / <sub>8</sub>
Light Distribution: Direct
Weight (kg): 9.5
Weight (lbs): 20.94
Diffuser: PMMA - Opal or Micro-Prism
Fixture Finish: SSR / BKV / CWI / CRY / HAB / LAG / UFT / ITA / RUA / RUR MIC / FTG / MYG / TWT / LOD / PUS / FRO / FUP / KIA / POP / BLS / SPG /

MEY / GOH / GUM / CHC / COM / ABZ / JAG

#### **ELECTRICAL**

Lamp Type: LED (Zhaga Standard)

Input Wattage (W): 55

Total Output Wattage (W): 50

Dimming: Tri-Mode (Non-Dimming and Phase Dimming (120Vac only) and 0-10V Dimming)

Driver Included: Yes

Driver Location: Integrated

Driver Type: Constant Current - Universal

Driver Class: Class 1

Input Voltage (V): 120 - 277

Constant Current (MA): 350

Color Temperature (°K): 3000 / 3500 / 4000

Max. Delivered Lumen (lm): 5368 Nominal Lumen (lm): 6680 CRI: >80 CRI

Efficiency (%): 0.81

Lamp Life (hrs): 50000


OPTICAL

## **RATINGS AND CERTIFICATIONS**

Certified By: Certified for North American Standards

PROJECT	
TYPE	
SPECIFIER	
QUANTITY	
DATE	














# **PI2 STANDARD SURFACE**

A32334-

PROJECT	
TYPE	_
SPECIFIER	_
QUANTITY	
DATE	







A36389-

base number

Temperature

1.To build a product code in our configurator select the specify button on the base model # product page

2. To build a manual product code on this datasheet choose from the options listed below in blue font and add the suffix to the base model #

#### GENERAL

Series: Pi2 Subseries: Pi2 Standard Brand: Prolicht Division: Architectural Mounting Type: Trimless Mounting Location: Ceiling

Subcategory: Ambient PHYSICAL Shape: Square Length (mm): 600 Length (in): 23 1/8 Width (mm): 600 Width (in): 23 1/8 Height (mm): 150 Height (in):  $5\frac{7}{8}$ Ceiling Thickness (mm): 10 / 12.5 / 15 / 25 / 30 Ceiling Thickness (in): 3/8 or 1/2 or 9/16 or 1 or 1 3/16 Min. Recessing Depth (mm): 180 Min. Recessing Depth (in): 7 1/16 Light Distribution: Direct

Diffuser: PMMA - Opal

Fixture Finish: SSR / BKV / CWI / CRY / HAB / LAG / UFT / ITA / RUA / RUR / MIC / FTG / MYG / TWT / LOD / PUS / FRO / FUP / KIA / POP / BLS / SPG / MEY / GOH / GUM / CHC / COM / ABZ / JAG

Fixture Material: Aluminum

Cut-out Measurements: 635mm / 25" x 635mm / 25"

Upon Request: Unique Sizes Unique Ceiling Thickness Unique Mounting Depth Spot Inserts

#### **ELECTRICAL**

Lamp Type: LED (Zhaga Standard)

Input Wattage (W): 55

Total Output Wattage (W): 46

Dimming: Tri-Mode (Non-Dimming and Phase Dimming (120Vac only) and 0-10V Dimming)

Driver Included: Yes

Driver Location: Integrated

Driver Type: Constant Current - Universal

Driver Class: Class 2

Input Voltage (V): 120 - 277

Constant Current (MA): 350

Color Temperature (°K): 3000 / 3500 / 4000

Max. Delivered Lumen (lm): 4350 / 4410 / 4500

CRI: >80 CRI

Efficiency (%): 65% (5mm Perspex)|65.10%

Lamp Life (hrs): 50000

Upon Request: RGB-W Tunable White Special Color Temperature CRI90


#### OPTICAL

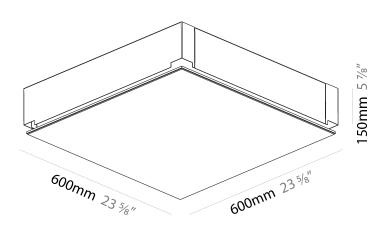
#### **RATINGS AND CERTIFICATIONS**

Certified By: Certified for North American Standards

IP rating: IP20

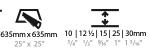
**PROJECT** TYPE SPECIFIER QUANTITY DATE









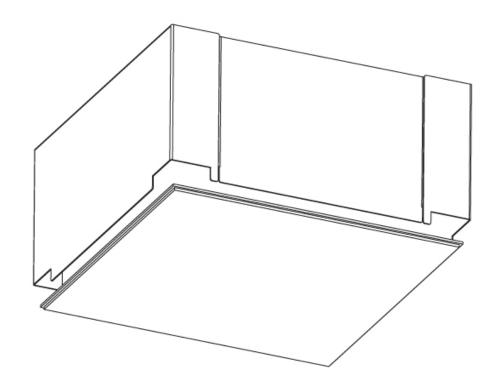






A36389-

PROJECT	
ТҮРЕ	
SPECIFIER	
QUANTITY	
DATE	





### PI2 WHITELINE TRIMLESS

Λ			

base number

1.To build a product code in our configurator select the specify button on the base model # product page

2. To build a manual product code on this datasheet choose from the options listed below in blue font and add the suffix to the base model #

#### GENERAL

Series: Pi2 Subseries: Pi2 Whiteline Brand: Prolicht Division: Architectural Mounting Type: Trimless Mounting Location: Ceiling

Subcategory: Ambient PHYSICAL Shape: Rectangle Length (mm): 1200 Length (in): 47 1/4 Width (mm): 300 Width (in): 11 13/16 Depth (mm): 165 Depth (in): 6 1/2 Ceiling Thickness (mm): 10 / 12.5 / 15 / 25 / 30 Ceiling Thickness (in): 3/8 or 1/2 or 9/16 or 1 or 1 3/16 Min. Recessing Depth (mm): 180 Min. Recessing Depth (in): 7 1/16 Light Distribution: Direct Weight (kg): 12.564 Weight (lbs): 27.64 Diffuser: PMMA - Opal

#### **ELECTRICAL**

**Depth Spot Inserts** 

Lamp Type: LED (Zhaga Standard) Input Wattage (W): 55 Total Output Wattage (W): 46 Dimming: Tri-Mode (Non-Dimming and Phase Dimming (120Vac only) and 0-10V Dimming)

Cut-out Measurements: 1235mm / 48 5/8" x 335mm / 13 3/16" Upon Request: Unique Sizes Unique Ceiling Thickness Unique Mounting

Driver Included: Yes

Driver Location: Integrated

Driver Type: Constant Current - Universal

Fixture Material: Extruded Aluminum / Steel

Driver Class: Class 2

Input Voltage (V): 120 - 277

Constant Current (MA): 350

Color Temperature (°K): 3000 / 3500 / 4000

Max. Delivered Lumen (lm): 4350 / 4410 / 4500

CRI: >80 CRI

Efficiency (%): 0.651

Lamp Life (hrs): 50000


Upon Request: RGB-W Tunable White Special Color Temperature CRI90

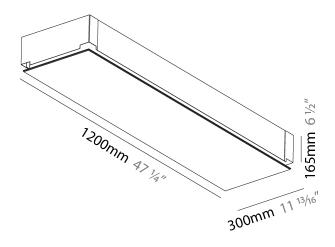
#### OPTICAL

#### **RATINGS AND CERTIFICATIONS**

Certified By: Certified for North American Standards

PROJECT			
TYPE			
SPECIFIER			
QUANTITY			
DATE			

















# **PI2 WHITELINE TRIMLESS**

A36412-

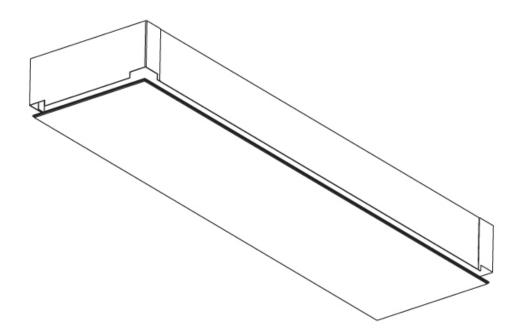
PROJECT

TYPE

SPECIFIER

QUANTITY

DATE





### PI2 WHITELINE TRIMLESS

A36507-

base number

1.To build a product code in our configurator select the specify button on the base model # product page

2. To build a manual product code on this datasheet choose from the options listed below in blue font and add the suffix to the base model #

#### GENERAL

Series: Pi2 Subseries: Pi2 Whiteline Brand: Prolicht Division: Architectural Mounting Type: Trimless Mounting Location: Ceiling

Subcategory: Ambient **PHYSICAL** Shape: Rectangle Length (mm): 1200 Length (in): 47 1/4 Width (mm): 600 Width (in): 23 1/8 Depth (mm): 165 Depth (in): 6 1/2 Ceiling Thickness (mm): 10 / 12.5 / 15 / 25 / 30 Ceiling Thickness (in): 3/8 or 1/2 or 9/16 or 1 or 1 3/16 Min. Recessing Depth (mm): 180 Min. Recessing Depth (in): 7 1/16 Light Distribution: Direct Weight (kg): 22.217 Weight (lbs): 48.88 Diffuser: PMMA - Opal Fixture Material: Extruded Aluminum / Steel Cut-out Measurements: 1235mm / 48 5/8" x 635mm / 25"

#### **ELECTRICAL**

**Depth Spot Inserts** 

Lamp Type: LED (Zhaga Standard) Input Wattage (W): 110 Total Output Wattage (W): 92 Dimming: Tri-Mode (Non-Dimming and Phase Dimming (120Vac only) and 0-10V Dimming) Driver Included: Yes

Upon Request: Unique Sizes Unique Ceiling Thickness Unique Mounting

Driver Location: Integrated

Driver Type: Constant Current - Universal

Driver Class: Class 2

Input Voltage (V): 120 - 277

Constant Current (MA): 350

Color Temperature (°K): 3000 / 3500 / 4000

Max. Delivered Lumen (lm): 8690 / 8830 / 9010

CRI: >80 CRI

Efficiency (%): 0.651


Lamp Life (hrs): 50000


Upon Request: RGB Tunable White Special Color Temperature CRI90

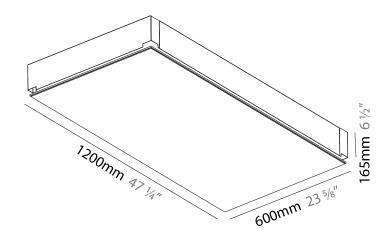
#### OPTICAL

#### **RATINGS AND CERTIFICATIONS**

Certified By: Certified for North American Standards















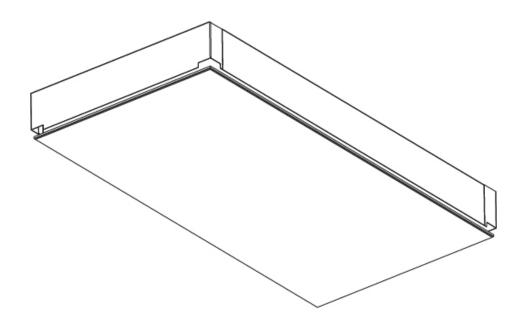




# **PI2 WHITELINE TRIMLESS**

A36507-

PROJECT	
ТҮРЕ	
SPECIFIER	
QUANTITY	
DATE	







#### A36809-

base number

Temperature

1.To build a product code in our configurator select the specify button on the base model # product page

2. To build a manual product code on this datasheet choose from the options listed below in blue font and add the suffix to the base model #

#### GENERAL

V-11-101-
Series: Pi2
Subseries: Pi2 Standard
Brand: Prolicht
Division: Architectural
Mounting Type: Trimless
Mounting Location: Ceiling
Subcategory: Ambient

PHYSICAL
Shape: Square
Length (mm): 370
Length (in): 14 % 16
Width (mm): 370
Width (in): 14 <sup>9</sup> / <sub>16</sub>
Height (mm): 180
Height (in): $7\frac{1}{16}$
Ceiling Thickness (mm): 10 / 12.5 / 15 / 25 / 30
Ceiling Thickness (in): 3/8 or 1/2 or 9/16 or 1 or 1 3/16
Min. Recessing Depth (mm): 200
Min. Recessing Depth (in): 7 1/8

Light Distribution: Direct Diffuser: PMMA - Opal

Fixture Finish: SSR / BKV / CWI / CRY / HAB / LAG / UFT / ITA / RUA / RUR / MIC / FTG / MYG / TWT / LOD / PUS / FRO / FUP / KIA / POP / BLS / SPG / MEY / GOH / GUM / CHC / COM / ABZ / JAG

Fixture Material: Extruded Aluminum / Steel

Cable Details: 405mm 15 15/16" x 405mm / 15 15/16"

Upon Request: Unique Sizes Unique Ceiling Thickness Unique Mounting **Depth Spot Inserts** 

#### **ELECTRICAL**

Lamp Type: LED (Zhaga Standard)

Input Wattage (W): 12.4

Total Output Wattage (W): 10.8

Dimming: Tri-Mode (Non-Dimming and Phase Dimming (120Vac only) and 0-10V Dimming)

Driver Included: Yes

Driver Location: Integrated

Driver Type: Constant Current - Universal

Driver Class: Class 2

Input Voltage (V): 120 - 277

Constant Current (MA): 350

Color Temperature (°K): 3000 / 3500 / 4000

Max. Delivered Lumen (lm): 1090 / 1107 / 1130

CRI: >80 CRI

Efficiency (%): 0.651

Lamp Life (hrs): 50000


Upon Request: RGB-W Tunable White Special Color Temperature CRI90

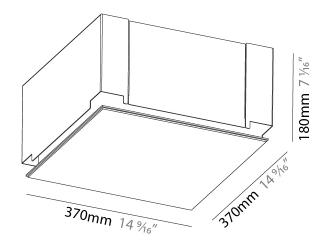
#### OPTICAL

#### **RATINGS AND CERTIFICATIONS**

Certified By: Certified for North American Standards

PROJECT	
TYPE	
SPECIFIER	
QUANTITY	
DATE	











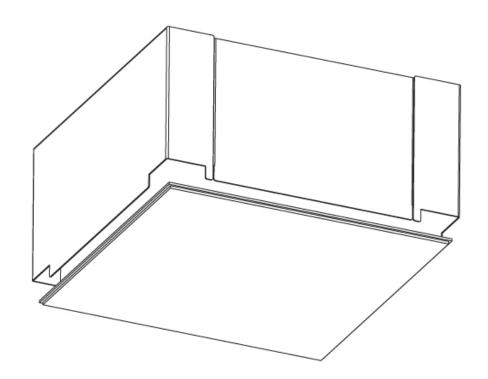






A36809-

PROJECT	
ГҮРЕ	_
SPECIFIER	_
QUANTITY	_
DATE	_





### PI2 WHITELINE TRIMLESS

A36814-

base number

Temperature

1.To build a product code in our configurator select the specify button on the base model # product page

2. To build a manual product code on this datasheet choose from the options listed below in blue font and add the suffix to the base model #

#### GENERAL

Series: Pi2 Subseries: Pi2 Whiteline Brand: Prolicht Division: Architectural Mounting Type: Trimless Mounting Location: Ceiling

Subcategory: Ambient PHYSICAL Shape: Rectangle Length (mm): 600 Length (in): 23 1/8 Width (mm): 300 Width (in): 11 13/16 Depth (mm): 165 Depth (in): 6 1/2 Ceiling Thickness (mm): 10 / 12.5 / 15 / 25 / 30 Ceiling Thickness (in): 3/8 or 1/2 or 9/16 or 1 or 1 3/16 Min. Recessing Depth (mm): 180 Min. Recessing Depth (in): 7 1/16 Light Distribution: Direct Weight (kg): 6.557 Weight (lbs): 14.53 Diffuser: PMMA - Opal Fixture Material: Extruded Aluminum / Steel Cut-out Measurements: 635mm / 25" x 335mm / 13 3/16"

#### **ELECTRICAL**

**Depth Spot Inserts** 

Lamp Type: LED (Zhaga Standard) Input Wattage (W): 26 Total Output Wattage (W): 23 Dimming: Tri-Mode (Non-Dimming and Phase Dimming (120Vac only) and 0-10V Dimming)

Upon Request: Unique Sizes Unique Ceiling Thickness Unique Mounting

Driver Included: Yes

Driver Location: Integrated

Driver Type: Constant Current - Universal

Driver Class: Class 2

Input Voltage (V): 120 - 277

Constant Current (MA): 350

Color Temperature (°K): 3000 / 3500 / 4000

Max. Delivered Lumen (lm): 1940 / 1970 / 2010

CRI: >80 CRI

Efficiency (%): 0.651

Lamp Life (hrs): 50000


Upon Request: RGB-W Tunable White Special Color Temperature CRI90

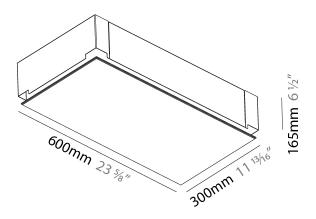
#### OPTICAL

#### **RATINGS AND CERTIFICATIONS**

Certified By: Certified for North American Standards

PROJECT	
TYPE	
SPECIFIER	
QUANTITY	
DATE	

















# **PI2 WHITELINE TRIMLESS**

A36814-

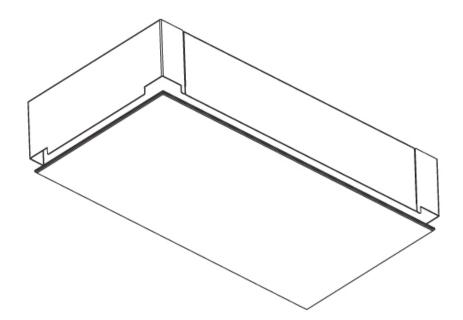
PROJECT

TYPE

SPECIFIER

QUANTITY

DATE





### **PI2 STANDARD RECESSED**

A37130	-	-	-	-	
base number	LED	Color	Finishes	Diffuser	
	Dimming	Temperature	(Diamond)	Ontions	

1.To build a product code in our configurator select the specify button on the base model # product page

2. To build a manual product code on this datasheet choose from the options listed below in blue font and add the suffix to the base model #

#### **GENERAL**

Series: Pi2	
Subseries: Pi2 Standard	
Brand: Prolicht	
Division: Architectural	
Mounting Type: Recessed	
Mounting Location: Ceiling	
Subcategory: Ambient	

Mounting Type: Recessed
Mounting Location: Ceiling
Subcategory: Ambient
PHYSICAL
Shape: Square
Length (mm): 410
Length (in): 16 ½
Width (mm): 410
Width (in): 16 ½
Height (mm): 150
Height (in): 5 1/8
Ceiling Thickness (mm): 10 / 12.5 / 15 / 25 / 30
Ceiling Thickness (in): 3/8 or 1/2 or 9/16 or 1 or 1 3/16
Min. Recessing Depth (mm): 160
Min. Recessing Depth (in): 6 1/16
Light Distribution: Direct
Diffuser: PMMA - Opal or Micro-Prism
Fixture Finish: SSR / BKV / CWI / CRY / HAB / LAG / UFT / ITA / RUA / RUR / MIC / FTG / MYG / TWT / LOD / PUS / FRO / FUP / KIA / POP / BLS / SPG /

Fixture Material: Aluminum

#### **ELECTRICAL**

Lamp Type: LED (Zhaga Standard)

MEY / GOH / GUM / CHC / COM / ABZ / JAG

Input Wattage (W): 12.4

Total Output Wattage (W): 10.8

Dimming: Tri-Mode (Non-Dimming and Phase Dimming (120Vac only) and 0-10V Dimming)

Driver Included: Yes

Driver Location: Integrated

Driver Type: Constant Current - Universal

Driver Class: Class 2

Input Voltage (V): 120 - 277

Constant Current (MA): 350

#### LED

Color Temperature (°K): 3000 / 3500 / 4000

Max. Delivered Lumen (lm): 1140 / 1156 / 1180

CRI: >80 CRI

Efficiency (%): 0.65


Lamp Life (hrs): 50000

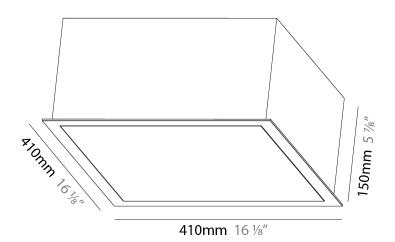
#### OPTICAL

#### **RATINGS AND CERTIFICATIONS**

Certified By: Certified for North American Standards

PROJECT			
TYPE			
SPECIFIER			
QUANTITY			
DATE			













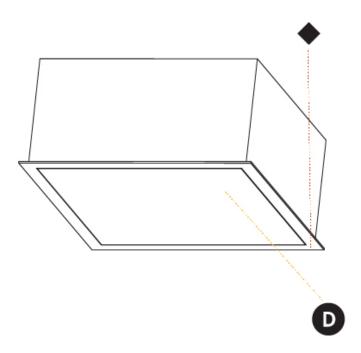




# **PI2 STANDARD RECESSED**

A37130-

PROJECT	
YPE	_
PECIFIER	_
QUANTITY	_
DATE	_





### PI2 WHITELINE TRIMLESS

A37525-

base number

Temperature

1.To build a product code in our configurator select the specify button on the base model # product page

2. To build a manual product code on this datasheet choose from the options listed below in blue font and add the suffix to the base model #

#### GENERAL

Series: Pi2 Subseries: Pi2 Whiteline Brand: Prolicht Division: Architectural Mounting Type: Trimless Mounting Location: Ceiling

Subcategory: Ambient PHYSICAL Shape: Rectangle Length (mm): 600 Length (in): 23 1/8 Width (mm): 195 Width (in): 7 11/16 Depth (mm): 165 Depth (in): 6 1/2 Ceiling Thickness (mm): 10 / 12.5 / 15 / 25 / 30 Ceiling Thickness (in): 3/8 or 1/2 or 9/16 or 1 or 1 3/16 Min. Recessing Depth (mm): 180 Min. Recessing Depth (in): 7 1/16 Light Distribution: Direct Weight (kg): 4.2 Weight (lbs): 9.24 Diffuser: PMMA - Opal Fixture Material: Extruded Aluminum / Steel

### **ELECTRICAL**

**Depth Spot Inserts** 

Lamp Type: LED (Zhaga Standard) Total Output Wattage (W): 19.1 Dimming: Tri-Mode (Non-Dimming and Phase Dimming (120Vac only)

Cut-out Measurements: 635mm / 25" x 230mm / 9 1/16"

and 0-10V Dimming)

Upon Request: Unique Sizes Unique Ceiling Thickness Unique Mounting

Driver Included: Yes

Driver Location: Integrated

Driver Type: Constant Current - Universal

Driver Class: Class 2

Input Voltage (V): 120 - 277 Constant Current (MA): 500

Color Temperature (°K): 3000 / 3500 / 4000

Max. Delivered Lumen (lm): 1430 / 1538 / 1570

CRI: >80 CRI

Efficiency (%): 58.2

Lamp Life (hrs): 50000

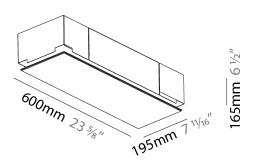
Upon Request: RGB-W Tunable White Special Color Temperature CRI90

#### **RATINGS AND CERTIFICATIONS**

Certified By: Certified for North American Standards

PROJECT		
TYPE		
SPECIFIER		
QUANTITY		
DATE		

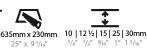












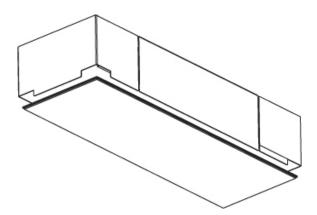




# **PI2 WHITELINE TRIMLESS**

A37525-







# **ZANEEN**<sub>®</sub>

## **PI2 WHITELINE TRIMLESS**

Λ	3	7	5	ว	Q	_
м		•	. 1	_	a	-

base number

1.To build a product code in our configurator select the specify button on the base model # product page

2. To build a manual product code on this datasheet choose from the options listed below in blue font and add the suffix to the base model #

#### **GENERAL**

Series: Pi2	
Subseries: Pi2 Whiteline	
Brand: Prolicht	
Division: Architectural	
Mounting Type: Trimless	
Mounting Location: Ceiling	
6 1 1 4 11 1	

Division. Al cinecetarat
Mounting Type: Trimless
Mounting Location: Ceiling
Subcategory: Ambient
PHYSICAL
Shape: Rectangle
Length (mm): 900
Length (in): $35\frac{7}{16}$
Width (mm): 195
Width (in): 7 11/16
Depth (mm): 165
Depth (in): $6\frac{1}{2}$
Ceiling Thickness (mm): 10 / 12.5 / 15 / 25 / 30
Ceiling Thickness (in): 3/8 or 1/2 or 9/16 or 1 or 1 3/16
Min. Recessing Depth (mm): 180
Min. Recessing Depth (in): 7 1/16
Light Distribution: Direct
Weight (kg): 6.1
Weight (lbs): 13.42
Diffuser: PMMA - Opal
Fixture Material: Extruded Aluminum / Steel

#### **ELECTRICAL**

**Depth Spot Inserts** 

Lamp Type: LED (Zhaga Standard)
Total Output Wattage (W): 28.7
Dimming: Tri-Mode (Non-Dimming and Phase Dimming (120Vac only) and 0-10V Dimming)
Driver Included: Yes
Driver Location: Integrated
Driver Type: Constant Current - Universal
Driver Class: Class 2
Input Voltage (V): 120 - 277

 $\underline{\text{Cut-out Measurements: 935mm / 36 13/16" x 230mm / }} \, 9 \, 1/16"$ Upon Request: Unique Sizes Unique Ceiling Thickness Unique Mounting

#### LED

Color Temperature (°K): 3000 / 3500 / 4000
Max. Delivered Lumen (lm): 2340 / 2518 / 2570
CRI: >80 CRI
Efficiency (%): 59.6
Lamp Life (hrs): 50000
Upon Request: RGB-W Tunable White Special Color Temperature CRI90


#### OPTICAL

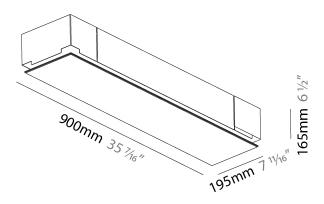
### **RATINGS AND CERTIFICATIONS**

Constant Current (MA): 500

Certified By: Certified for North American Standards IP rating: IP20

PROJECT	
TYPE	
SPECIFIER	
QUANTITY	
DATE	













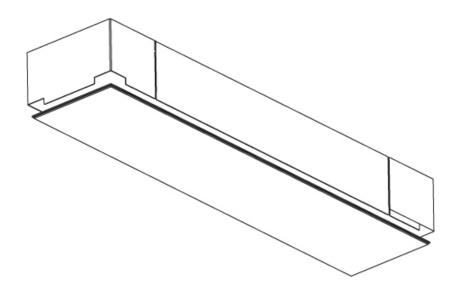




# **PI2 WHITELINE TRIMLESS**

A37528-

PROJECT	
TYPE	
SPECIFIER	
QUANTITY	
DATE	





### PI2 WHITELINE TRIMLESS

base number

1.To build a product code in our configurator select the specify button on the base model # product page

2. To build a manual product code on this datasheet choose from the options listed below in blue font and add the suffix to the base model #

#### GENERAL

Series: Pi2 Subseries: Pi2 Whiteline Brand: Prolicht Division: Architectural Mounting Type: Trimless Mounting Location: Ceiling

Subcategory: Ambient PHYSICAL Shape: Rectangle Length (mm): 1200 Length (in): 47 1/4 Width (mm): 195 Width (in): 7 11/16 Depth (mm): 165 Depth (in): 6 1/2 Ceiling Thickness (mm): 10 / 12.5 / 15 / 25 / 30 Ceiling Thickness (in): 3/8 or 1/2 or 9/16 or 1 or 1 3/16 Min. Recessing Depth (mm): 180 Min. Recessing Depth (in): 7 1/16 Light Distribution: Direct Weight (kg): 7.9 Weight (lbs): 17.38 Diffuser: PMMA - Opal Fixture Material: Extruded Aluminum / Steel

### **ELECTRICAL**

**Depth Spot Inserts** 

Lamp Type: LED (Zhaga Standard) Total Output Wattage (W): 38.3 Dimming: Tri-Mode (Non-Dimming and Phase Dimming (120Vac only) and 0-10V Dimming) Driver Included: Yes Driver Location: Integrated Driver Type: Constant Current - Universal

Upon Request: Unique Sizes Unique Ceiling Thickness Unique Mounting

Cut-out Measurements: 1235mm / 48 5/8" x 230mm / 9 1/16"

Driver Class: Class 2

Input Voltage (V): 120 - 277 Constant Current (MA): 500

Color Temperature (°K): 3000 / 3500 / 4000

Max. Delivered Lumen (lm): 3120 / 3352 / 3420 CRI: >80 CRI


Efficiency (%): 0.606 Lamp Life (hrs): 50000

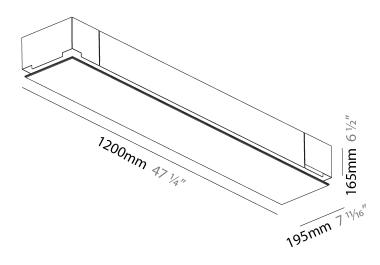
Upon Request: RGB-W Tunable White Special Color Temperature CRI90

#### **RATINGS AND CERTIFICATIONS**

Certified By: Certified for North American Standards

TYPE SPECIFIER
SPECIFIER
QUANTITY
DATE













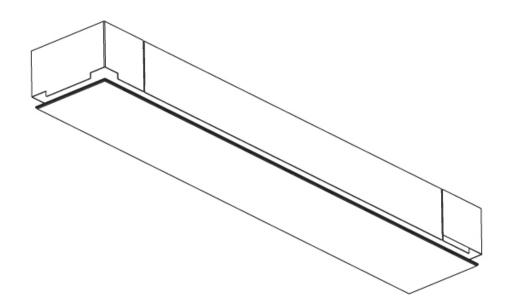




# **PI2 WHITELINE TRIMLESS**

A37531-

PROJECT	
TYPE	-
SPECIFIER	_
QUANTITY	-
DATE	-





## **PI2 WHITELINE TRIMLESS**

Λ	3	7	5	3	1	_
_			. 1	.7	-	_

base number

1.To build a product code in our configurator select the specify button on the base model # product page

2. To build a manual product code on this datasheet choose from the options listed below in blue font and add the suffix to the base model #

#### **GENERAL**

Series: Pi2	
Subseries: Pi2 Whiteline	
Brand: Prolicht	
Division: Architectural	
Mounting Type: Trimless	
Mounting Location: Ceiling	
Culturate and Aughtent	

Mounting Type: Trimless
Mounting Location: Ceiling
Subcategory: Ambient
PHYSICAL
Shape: Rectangle
Length (mm): 1500
Length (in): $59\frac{1}{16}$
Width (mm): 195
Width (in): 7 11/16
Depth (mm): 165
Depth (in): 6 ½
Ceiling Thickness (mm): 10 / 12.5 / 15 / 25 / 30
Ceiling Thickness (in): 3/8 or 1/2 or 9/16 or 1 or 1 3/16
Min. Recessing Depth (mm): 180
Min. Recessing Depth (in): 7 1/16
Light Distribution: Direct
Weight (kg): 9.7
Weight (lbs): 21.34
Diffuser: PMMA - Opal
Fixture Material: Extruded Aluminum / Steel
Cut-out Measurements: 1535mm / 60 7/16" x 230mm / 9 1/16"

#### **ELECTRICAL**

**Depth Spot Inserts** 

Upon Request: Unique Sizes Unique Ceiling Thickness Unique Mounting

#### LED

Color Temperature (°K): 3000 / 3500 / 4000
Max. Delivered Lumen (lm): 3890 / 4194 / 4280
CRI: >80 CRI
Efficiency (%): 0.611
Lamp Life (hrs): 50000
Upon Request: RGB-W Tunable White Special Color Temperature CRI90

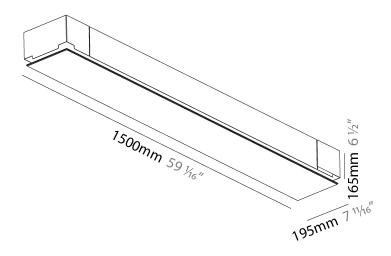
#### OPTICAL

### **RATINGS AND CERTIFICATIONS**

Certified By: Certified for North American Standards IP rating: IP20

PROJECT	
ТҮРЕ	
SPECIFIER	
QUANTITY	
DATE	













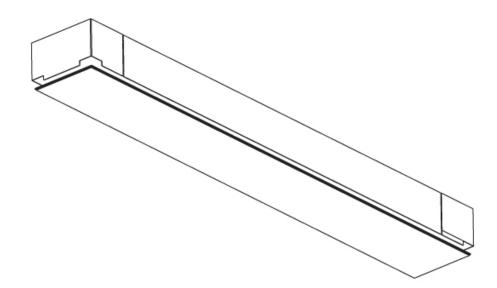




# **PI2 WHITELINE TRIMLESS**

A37534-

PROJECT	
TYPE	-
SPECIFIER	_
QUANTITY	-
DATE	-





### **PI2 WHITELINE RECESSED**

A37553	•		-	-
base number	LED	Color	Finishes	Diffuser

1.To build a product code in our configurator select the specify button on the base model # product page

2. To build a manual product code on this datasheet choose from the options listed below in blue font and add the suffix to the base model #

#### **GENERAL**

Series: Pi2	
Subseries: Pi2 Whiteline	
Brand: Prolicht	
Division: Architectural	
Mounting Type: Recessed	
Mounting Location: Ceiling	

Division: Architectural
Mounting Type: Recessed
Mounting Location: Ceiling
PHYSICAL
Shape: Rectangle
Length (mm): 640
Length (in): 25 <sup>3</sup> / <sub>16</sub>
Width (mm): 235
Width (in): 9 1/4
Depth (mm): 150
Depth (in): 5 1/8
Ceiling Thickness (mm): 10 / 12.5 / 15 / 25 / 30
Ceiling Thickness (in): 3/8 or 1/2 or 9/16 or 1 or 1 3/16
Min. Recessing Depth (mm): 160
Min. Recessing Depth (in): 6 1/16
Light Distribution: Direct
Weight (kg): 4.274
Weight (lbs): 9.40
Diffuser: PMMA - Opal or Micro-Prism
eq:fixtureFinish:SSR/BKV/CWI/CRY/HAB/LAG/UFT/ITA/RUA/RUA/RUA/RUA/RUA/RUA/RUA/RUA/RUA/RU

MEY / GOH / GUM / CHC / COM / ABZ / JAG Fixture Material: Aluminum

Cut-out Measurements: 625mm / 24 5/8" x 220mm / 8 11/16"

### ELECTRICAL

Lamp Type: LED (Zhaga Standard)

Total Output Wattage (W): 19

Dimming: Tri-Mode (Non-Dimming and Phase Dimming (120Vac only) and 0-10V Dimming)

Driver Included: Yes

Driver Location: Integrated

Driver Type: Constant Current - Universal

Driver Class: Class 2

Input Voltage (V): 120 - 277 Constant Current (MA): 500

Color Temperature (°K): 3000 / 3500 / 4000


Max. Delivered Lumen (lm): 1430 / 1539 / 1570 CRI: >80 CRI Efficiency (%): 0.516 Lamp Life (hrs): 50000

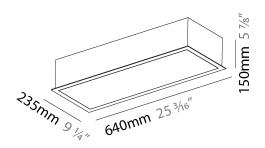
OPTICAL

#### **RATINGS AND CERTIFICATIONS**

Certified By: Certified for North American Standards

PROJECT		
TYPE		
SPECIFIER		
QUANTITY		
DATE		













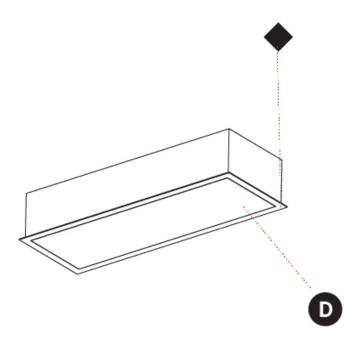




# **PI2 WHITELINE RECESSED**

A37553-

PROJECT	
TYPE	
SPECIFIER	
QUANTITY	
DATE	





### **PI2 WHITELINE RECESSED**

A37555	-	-	-	-	
base number	LED	Color	Finishes	Diffuser	_
	Dimming	Temperature	(Diamond)	Ontions	

1.To build a product code in our configurator select the specify button on the base model # product page

2. To build a manual product code on this datasheet choose from the options listed below in blue font and add the suffix to the base model #

#### **GENERAL**

Series: Pi2	
Subseries: Pi2 Whiteline	
Brand: Prolicht	
Division: Architectural	
Mounting Type: Recessed	
Mounting Location: Ceiling	
Subcategory: Ambient	

Diν	vision: Architectural
Мо	ounting Type: Recessed
Мо	ounting Location: Ceiling
Su	bcategory: Ambient
PH	IYSICAL
Sh	ape: Rectangle
Lei	ngth (mm): 940
Lei	ngth (in): 37
Wie	dth (mm): 235
Wie	dth (in): 9 ½
De	pth (mm): 150
De	pth (in): 5 1/8
Cei	iling Thickness (mm): 10 / 12.5 / 15 / 25
Cei	iling Thickness (in): 3/8 or 1/2 or 9/16 or 1
Mir	n. Recessing Depth (mm): 160
Min	n. Recessing Depth (in): 6 <sup>5</sup> / <sub>16</sub>
Lig	tht Distribution: Direct
We	eight (kg): 6.31
We	eight (lbs): 13.88
Dif	fuser: PMMA - Opal or Micro-Prism
Fix	ture Finish: SSR / BKV / CWI / CRY / HAB / LAG / UFT / ITA / RUA / RUR /

MIC / FTG / MYG / TWT / LOD / PUS / FRO / FUP / KIA / POP / BLS / SPG / MEY / GOH / GUM / CHC / COM / ABZ / JAG

MEY / GOH / GUM / CHC / COM / ABZ / JAG
Fixture Material: Aluminum

rixture Material. Aluminum

Cut-out Measurements: 925mm / 36 7/16" x 220mm / 8 11/16"

#### **ELECTRICAL**

Lamp Type: LED (Zhaga Standard)

Total Output Wattage (W): 29

Dimming: Tri-Mode (Non-Dimming and Phase Dimming (120Vac only) and 0-10V Dimming)

Driver Included: Yes

Driver Location: Integrated

Driver Type: Constant Current - Universal

Driver Class: Class 2

Input Voltage (V): 120 - 277

Constant Current (MA): 500

#### LED

Color Temperature (°K): 3000 / 3500 / 4000

Max. Delivered Lumen (lm): 2140 / 2303 / 2350

CRI: >80 CRI

Efficiency (%): 0.53

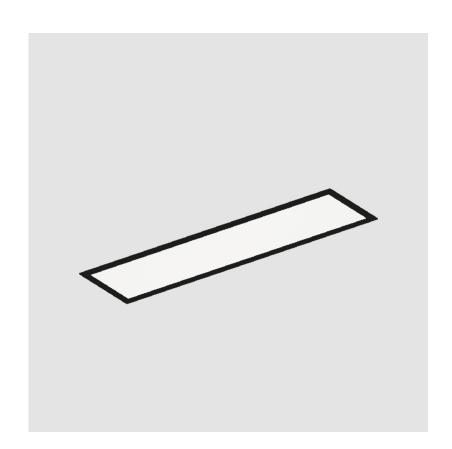
Lamp Life (hrs): 50000

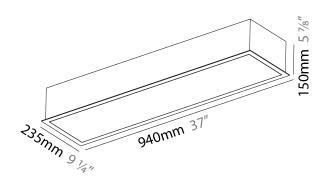
#### OPTICAL

#### RATINGS AND CERTIFICATIONS

Certified By: Certified for North American Standards















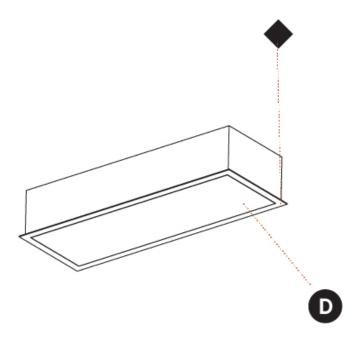




# **PI2 WHITELINE RECESSED**

A37555-

ROJECT	
YPE	
PECIFIER	_
QUANTITY	_
ATE	





## **PI2 WHITELINE RECESSED**

A37557	-	-	-	-	
base number	LED	Color	Finishes	Diffuser	_
	Dimming	Temperature	(Diamond)	Ontions	

1.To build a product code in our configurator select the specify button on the base model # product page

2. To build a manual product code on this datasheet choose from the options listed below in blue font and add the suffix to the base model #

#### **GENERAL**

Series: Pi2	
Subseries: Pi2 Whiteline	
Brand: Prolicht	
Division: Architectural	
Mounting Type: Recessed	
Mounting Location: Ceiling	
Subcategory: Ambient	

ivision: Architectural
lounting Type: Recessed
lounting Location: Ceiling
ubcategory: Ambient
HYSICAL
hape: Rectangle
ength (mm): 1240
ength (in): 48 <sup>13</sup> / <sub>16</sub>
/idth (mm): 235
/idth (in): 9 ½
epth (mm): 150
epth (in): 5 $\frac{7}{8}$
eiling Thickness (mm): 10 / 12.5 / 15 / 25
eiling Thickness (in): 3/8 or 1/2 or 9/16 or 1
lin. Recessing Depth (mm): 160
lin. Recessing Depth (in): 6 1/16
ight Distribution: Direct
/eight (kg): 7.65
/eight (lbs): 16.83
iffuser: PMMA - Opal or Micro-Prism
ixture Finish: SSR / BKV / CWI / CRY / HAB / LAG / UFT / ITA / RUA / RUR / IIC / FTG / MYG / TWT / LOD / PUS / FRO / FUP / KIA / POP / BLS / SPG /

# Fixture Material: Aluminum

Lamp Type: LED (Zhaga Standard)

MEY / GOH / GUM / CHC / COM / ABZ / JAG

Cut-out Measurements: 1225mm / 48 1/4" x 220mm / 8 11/16"

Total Output Wattage (W): 38 Dimming: Tri-Mode (Non-Dimming and Phase Dimming (120Vac only) and 0-10V Dimming) Driver Included: Yes Driver Location: Integrated Driver Type: Constant Current - Universal

Driver Class: Class 2

Input Voltage (V): 120 - 277 Constant Current (MA): 500

Color Temperature (°K): 3000 / 3500 / 4000

Max. Delivered Lumen (lm): 2860 / 3077 / 3140

CRI: >80 CRI Efficiency (%): 0.539

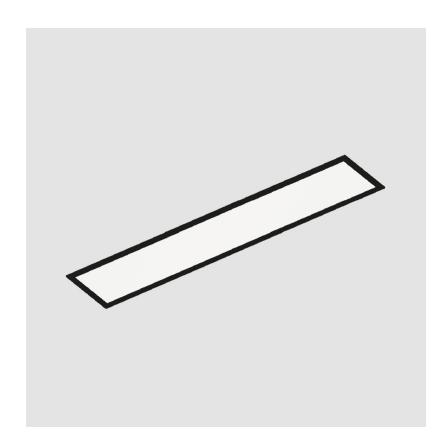
Lamp Life (hrs): 50000

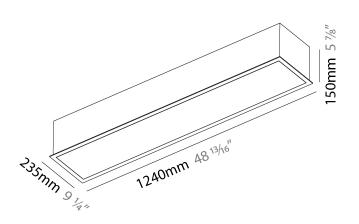
OPTICAL

#### RATINGS AND CERTIFICATIONS

Certified By: Certified for North American Standards IP rating: IP20

PROJECT	
ТҮРЕ	
SPECIFIER	
QUANTITY	
DATE	













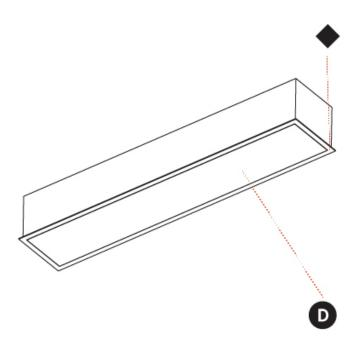




# **PI2 WHITELINE RECESSED**

A37557-

PROJECT	
ГҮРЕ	_
SPECIFIER	_
QUANTITY	_
DATE	_





## **PI2 WHITELINE RECESSED**

A37559	-	-	-	-	
base number	LED	Color	Finishes	Diffuser	_
	Dimming	Temperature	(Diamond)	Ontions	

1.To build a product code in our configurator select the specify button on the base model # product page

2. To build a manual product code on this datasheet choose from the options listed below in blue font and add the suffix to the base model #

#### **GENERAL**

Series: Pi2	
Subseries: Pi2 Whiteline	
Brand: Prolicht	
Division: Architectural	
Mounting Type: Recessed	
Mounting Location: Ceiling	
Subcategory: Ambient	

Brand: Prolicnt
Division: Architectural
Mounting Type: Recessed
Mounting Location: Ceiling
Subcategory: Ambient
PHYSICAL
Shape: Rectangle
Length (mm): 1540
Length (in): 60 <sup>5</sup> / <sub>8</sub>
Width (mm): 235
Width (in): 9 ½
Depth (mm): 150
Depth (in): 5 1/8
Ceiling Thickness (mm): 10 / 12.5 / 15 / 25
Ceiling Thickness (in): 3/8 or 1/2 or 9/16 or 1
Min. Recessing Depth (mm): 160
Min. Recessing Depth (in): 6 1/16
Light Distribution: Direct
Weight (kg): 9.919
Weight (lbs): 21.82
Diffuser: PMMA - Opal or Micro-Prism
Fixture Finish: SSR / BKV / CWI / CRY / HAB / LAG / UFT / ITA / RUA / RUR / MIC / FTG / MYG / TWT / LOD / PUS / FRO / FUP / KIA / POP / BLS / SPG /

MEY / GOH / GUM / CHC / COM / ABZ / JAG Fixture Material: Aluminum

Lamp Type: LED (Zhaga Standard)

Cut-out Measurements: 1525mm / 60 1/16" x 220mm / 8 11/16"

Total Output Wattage (W): 48 Dimming: Tri-Mode (Non-Dimming and Phase Dimming (120Vac only) and 0-10V Dimming) Driver Included: Yes Driver Location: Integrated Driver Type: Constant Current - Universal Driver Class: Class 2

Input Voltage (V): 120 - 277

Constant Current (MA): 500

Color Temperature (°K): 3000 / 3500 / 4000

Max. Delivered Lumen (lm): 3570 / 3842 / 3920

CRI: >80 CRI

Efficiency (%): 0.549

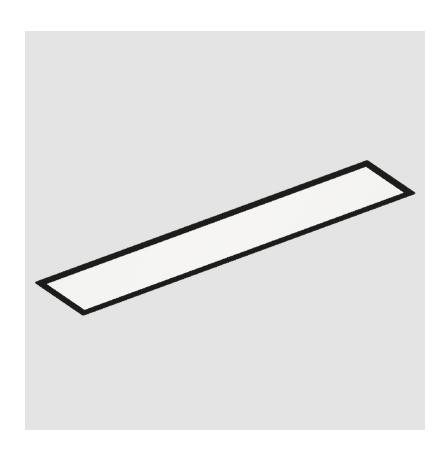
Lamp Life (hrs): 50000

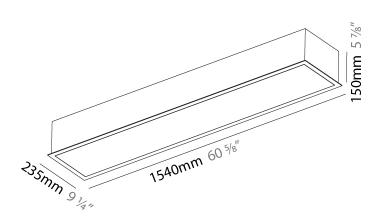
#### OPTICAL

#### RATINGS AND CERTIFICATIONS

Certified By: Certified for North American Standards IP rating: IP20

PROJECT			
TYPE			
SPECIFIER			
QUANTITY			
DATE			









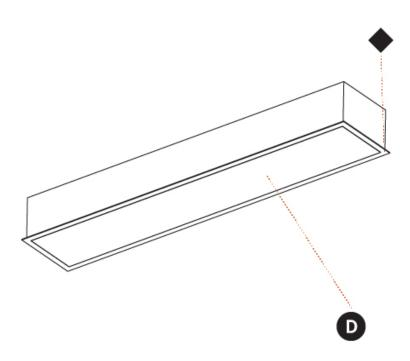




# **PI2 WHITELINE RECESSED**

A37559-

PROJECT	
TYPE	
SPECIFIER	
QUANTITY	
DATE	







A37640-

base number

Temperature

1.To build a product code in our configurator select the specify button on the base model # product page

2. To build a manual product code on this datasheet choose from the options listed below in blue font and add the suffix to the base model #

#### GENERAL

	<del></del>
	Series: Pi2
	Subseries: Pi2 Standard
	Brand: Prolicht
	Division: Architectural
Mounting Type: Trimless	
	Mounting Location: Ceiling
	Subcategory: Ambient

PHYSICAL	
Shape: Square	
Length (mm): 300	
Length (in): 11 <sup>13</sup> / <sub>16</sub>	
Width (mm): 300	
Width (in): 11 <sup>13</sup> / <sub>16</sub>	
Height (mm): 180	
Height (in): 7 ½	
Ceiling Thickness (mm): 10 / 12.5 / 15 / 25 / 30	
Ceiling Thickness (in): 3/8 or 1/2 or 9/16 or 1 or 1 3/16	
Min. Recessing Depth (mm): 200	

Min. Recessing Depth (in): 7 1/8 Light Distribution: Direct

Diffuser: PMMA - Opal

Fixture Finish: SSR / BKV / CWI / CRY / HAB / LAG / UFT / ITA / RUA / RUR / MIC / FTG / MYG / TWT / LOD / PUS / FRO / FUP / KIA / POP / BLS / SPG / MEY / GOH / GUM / CHC / COM / ABZ / JAG

Fixture Material: Extruded Aluminum / Steel

Cut-out Measurements: 335mm 13 3/16" x 335mm / 13 3/16"

Upon Request: Unique Sizes Unique Ceiling Thickness Unique Mounting **Depth Spot Inserts** 

#### **ELECTRICAL**

Lamp Type: LED (Zhaga Standard)

Input Wattage (W): 12.4

Total Output Wattage (W): 10.8

Dimming: Tri-Mode (Non-Dimming and Phase Dimming (120Vac only) and 0-10V Dimming)

Driver Included: Yes

Driver Location: Integrated

Driver Type: Constant Current - Universal

Driver Class: Class 2

Input Voltage (V): 120 - 277

Constant Current (MA): 350

Color Temperature (°K): 3000 / 3500 / 4000

Max. Delivered Lumen (lm): 850 / 902 / 920

CRI: >80 CRI

Efficiency (%): 65% (5mm Perspex)

Lamp Life (hrs): 50000


Upon Request: RGB-W Tunable White Special Color Temperature CRI90

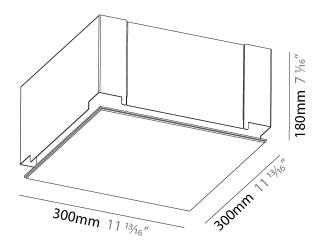
#### OPTICAL

#### **RATINGS AND CERTIFICATIONS**

Certified By: Certified for North American Standards

PROJECT	
TYPE	
SPECIFIER	
QUANTITY	
DATE	











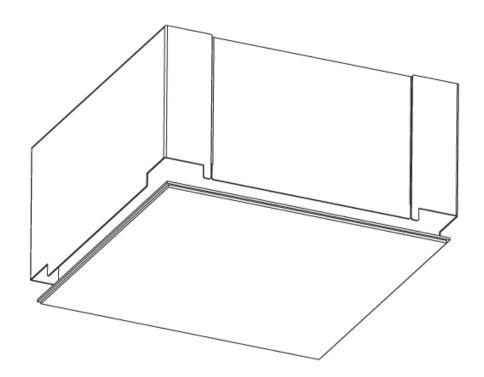






A37640-

PROJECT	
ТҮРЕ	
SPECIFIER	_
QUANTITY	_
DATE	







A37644-

base number

Temperature

1.To build a product code in our configurator select the specify button on the base model # product page

2. To build a manual product code on this datasheet choose from the options listed below in blue font and add the suffix to the base model #

#### GENERAL

Series: Pi2 Subseries: Pi2 Standard Brand: Prolicht Division: Architectural Mounting Type: Trimless Mounting Location: Ceiling Subcategory: Ambient

**PHYSICAL** Shape: Square Length (mm): 200 Length (in): 7 1/8 Width (mm): 200 Width (in):  $7\frac{7}{8}$ Height (mm): 180 Height (in): 7 1/16 Ceiling Thickness (mm): 10 / 12.5 / 15 / 25 / 30 Ceiling Thickness (in): 3/8 or 1/2 or 9/16 or 1 or 1 3/16 Min. Recessing Depth (mm): 200

Min. Recessing Depth (in): 7 1/8

Light Distribution: Direct

Diffuser: PMMA - Opal

Fixture Finish: SSR / BKV / CWI / CRY / HAB / LAG / UFT / ITA / RUA / RUR / MIC / FTG / MYG / TWT / LOD / PUS / FRO / FUP / KIA / POP / BLS / SPG / MEY / GOH / GUM / CHC / COM / ABZ / JAG

Fixture Material: Extruded Aluminum / Steel

Cut-out Measurements: 235mm / 9 1/4" x 235mm / 9 1/4"

Upon Request: Unique Sizes Unique Ceiling Thickness Unique Mounting Depth Spot Inserts

#### **ELECTRICAL**

Lamp Type: LED (Zhaga Standard)

Input Wattage (W): 12.4

Total Output Wattage (W): 10.8

Dimming: Tri-Mode (Non-Dimming and Phase Dimming (120Vac only) and 0-10V Dimming)

Driver Included: Yes

Driver Location: Integrated

Driver Type: Constant Current - Universal

Driver Class: Class 2

Input Voltage (V): 120 - 277

Constant Current (MA): 350

Color Temperature (°K): 3000 / 3500 / 4000

Max. Delivered Lumen (lm): 880 / 880 / 880 Nominal Lumen (lm): 1360 / 1360 / 1360

CRI: >80 CRI

Efficiency (%): 65 (5mm Perspex) / 65.10


Lamp Life (hrs): 50000


Upon Request: RGB-W Tunable White Special Color Temperature CRI90

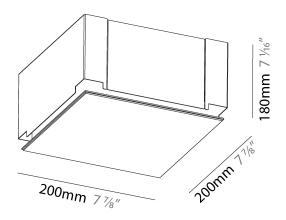
#### OPTICAL

#### **RATINGS AND CERTIFICATIONS**

Certified By: Certified for North American Standards












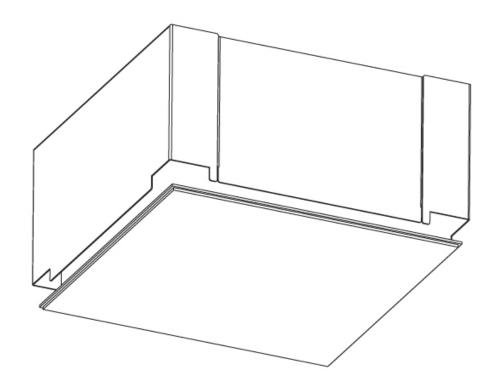






A37644-

PROJECT	
TYPE	
SPECIFIER	
QUANTITY	
DATE	





## **PI2 STANDARD RECESSED**

A37737	-	-	-	-	
base number	LED	Color	Finishes	Diffuser	_
	Dimming	Temperature	(Diamond)	Ontions	

1.To build a product code in our configurator select the specify button on the base model # product page

2. To build a manual product code on this datasheet choose from the options listed below in blue font and add the suffix to the base model #

#### **GENERAL**

Series: Pi2	
Subseries: Pi2 Standard	
Brand: Prolicht	
Division: Architectural	
Mounting Type: Recessed	
Mounting Location: Ceiling	
Subcategory: Ambient	

Division: Architectural
Mounting Type: Recessed
Mounting Location: Ceiling
Subcategory: Ambient
PHYSICAL
Shape: Square
Length (mm): 640
Length (in): 25 <sup>3</sup> / <sub>16</sub>
Width (mm): 640
Width (in): $25\frac{3}{16}$
Height (mm): 150
Height (in): $5\frac{7}{8}$
Ceiling Thickness (mm): 10 / 12.5 / 15 / 25 / 30
Ceiling Thickness (in): 3/8 or 1/2 or 9/16 or 1 or 1 3/16
Min. Recessing Depth (mm): 160
Min. Recessing Depth (in): 6 1/16
Light Distribution: Direct
Diffuser: PMMA - Opal or Micro-Prism
Fixture Finish: SSR / BKV / CWI / CRY / HAB / LAG / UFT / ITA / RUA / RUR MIC / FTG / MYG / TWT / LOD / PUS / FRO / FUP / KIA / POP / BLS / SPG / MEY / GOH / GUM / CHC / COM / ABZ / JAG

Fixture Material: Aluminum

#### **ELECTRICAL**

Lamp Type: LED (Zhaga Standard) Input Wattage (W): 55 Total Output Wattage (W): 46 Dimming: Tri-Mode (Non-Dimming and Phase Dimming (120Vac only) and 0-10V Dimming) Driver Included: Yes Driver Location: Integrated Driver Type: Constant Current - Universal

Constant Current (MA): 800

Driver Class: Class 2 Input Voltage (V): 120 - 277

Color Temperature (°K): 3000 / 3500 / 4000 Max. Delivered Lumen (lm): 4550 / 4616 / 4710

CRI: >80 CRI Efficiency (%): 0.65 Lamp Life (hrs): 50000

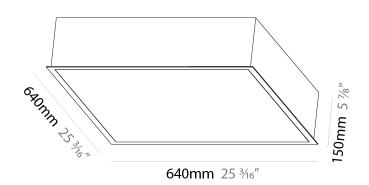
#### OPTICAL

#### **RATINGS AND CERTIFICATIONS**

Certified By: Certified for North American Standards IP rating: IP20

PROJECT	
TYPE	
SPECIFIER	
QUANTITY	
DATE	













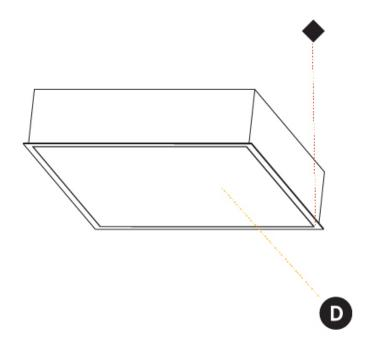




# **PI2 STANDARD RECESSED**

A37737-

PROJECT		
TYPE		
SPECIFIER		
QUANTITY		
DATE		





## **PI2 STANDARD RECESSED**

A37741	-		-	-	
base number	LED Dimming	Color Temperature	Finishes (Diamond)	Diffuser Options	

1.To build a product code in our configurator select the specify button on the base model # product page

2. To build a manual product code on this datasheet choose from the options listed below in blue font and add the suffix to the base model #

#### **GENERAL**

Series: Pi2	
Subseries: Pi2 Standard	
Brand: Prolicht	
Division: Architectural	
Mounting Type: Recessed	
Mounting Location: Ceiling	
Subcategory: Ambient	

Mounting Type: Recessed
Mounting Location: Ceiling
Subcategory: Ambient
PHYSICAL
Shape: Square
Length (mm): 340
Length (in): 13 <sup>3</sup> / <sub>8</sub>
Width (mm): 340
Width (in): 13 <sup>3</sup> / <sub>8</sub>
Height (mm): 150
Height (in): $5\frac{7}{8}$
Ceiling Thickness (mm): 10 / 12.5 / 15 / 25 / 30
Ceiling Thickness (in): 3/8 or 1/2 or 9/16 or 1 or 1 3/16
Min. Recessing Depth (mm): 160
Min. Recessing Depth (in): 6 1/16
Light Distribution: Direct
Diffuser: PMMA - Opal or Micro-Prism
Fixture Finish: SSR / BKV / CWI / CRY / HAB / LAG / UFT / ITA / RUA / RUR /

Fixture Material: Aluminum

#### **ELECTRICAL**

Lamp Type: LED (Zhaga Standard)

MEY / GOH / GUM / CHC / COM / ABZ / JAG

Input Wattage (W): 12.4

Total Output Wattage (W): 10.8

Dimming: Tri-Mode (Non-Dimming and Phase Dimming (120Vac only) and 0-10V Dimming)

MIC / FTG / MYG / TWT / LOD / PUS / FRO / FUP / KIA / POP / BLS / SPG /

Driver Included: Yes

Driver Location: Integrated

Driver Type: Constant Current - Universal

Driver Class: Class 2

Input Voltage (V): 120 - 277

Constant Current (MA): 350

#### LED

Color Temperature (°K): 3000 / 3500 / 4000

Max. Delivered Lumen (lm): 880 / 950 / 970

CRI: >80 CRI

Efficiency (%): 0.65

Lamp Life (hrs): 50000

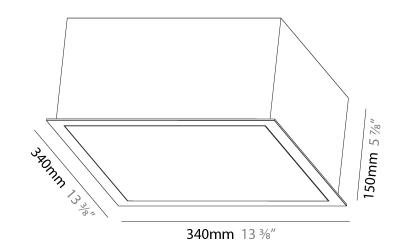
#### OPTICAL

#### **RATINGS AND CERTIFICATIONS**

Certified By: Certified for North American Standards

PROJECT		
TYPE		
SPECIFIER		
QUANTITY		
DATE		













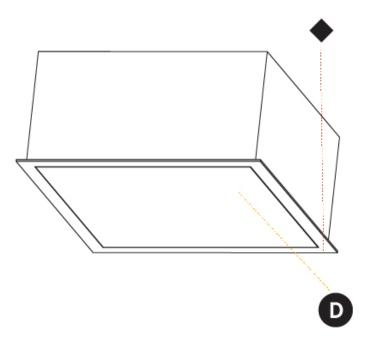




# **PI2 STANDARD RECESSED**

A37741-

PROJECT	
TYPE	
SPECIFIER	_
QUANTITY	_
DATE	







#### PI<sub>2</sub>

COLOR FINISH CHART

PROJECT
ТҮРЕ
SPECIFIER
QUANTITY
DATE

#### **Fixture Finish**



**Digital:** Not all screens are calibrated the same, and therefore, colors will appear differently between screens. **Physical:** When texture is involved, there will be variations in color, character and tone within a product series and between product families.

**Gun Metal:** No Gun Metal finish is alike. It combines a mixture of transparent and black color particles which ensures a highly individual effect and no luminaire being identical. **Champagne Cream, Copper Mine, Ancient Bronze + Jazz Gold:** These finishes have slight fading from specific powder coating production. Each luminaire will slightly vary.





PI2

PROJECT			
TYPE			
SPECIFIER			
QUANTITY			
DATE			

# **LEGEND**

100				-	1 1 1 5 1 1 1 1 1 1 1 1 1 1 1 1 1 1 1 1
<u></u>	floor-mounted		pivotable	⊛	special LED (upon request) RGB, RGBW, tunable, gold+, meat+, art+, fashion+
7	wall and ceiling: recessed and surface mounted		rotating	0	warm dim / natural dimming LED
$\uparrow$	ceiling-mounted and wall-mounted	Œ	illuminate tilted	0	rechargeable battery powered
$\rightarrow$	wall-mounted	I	color of suspension cable	in the second	fixture with natural vivid LED (upon request)
Y	omni-directional light distribution	1	length of suspension cable	CRI	color rendering index
À	direct light distribution	Δ	reflector degree selection	(K)	color temperature
X	direct/indirect light distribution	s s	super spot	(LM)	lumen (luminous flux)
Y	indirect light distribution	*	lens	₩	efficacy (lumens per watt)
	asymmetric light distribution	8	lens pack	UGR	Unified Glare Rating (UGR) range from 5-40
$\overline{\Lambda}$	aura light distribution	0	shine ring	*	marine grade (AISI 316 stainless steel)
R	round wall or ceiling cut-out	$\odot$	integrated shine ring with diffuser	30	walk on
$\Box$	square wall or ceiling cut-out		free individual colors 01-29	<b>②</b>	drive on
4	the supplied jig specifies the cutout dimensions	Ĉ	individual colors: 00 (free of charge), 01-25 (extra charge)	DSC	Dark Sky Compliance
<b>□</b> ←,→	minimum distance (meters) lamp - object	<b>♦</b>	luminaire part to be colored (F1)	Ġ	Americans with Disabilities Act (less than 4" off the wall located between 27"-84" from floor)
$\hat{\pm}$	recessed depth		luminaire part to be colored (F2)		lamp protected against explosion
<u></u>	ceiling thickness in mm		luminaire part to be colored (F3)	4	blown glass using traditional methods by master glass blower
1	ceiling thickness selection		luminaire part to be colored (F4)	<b>(</b> )	acoustic material
	dimmable DP (phase), DV (0-10V), DD (dali), DS (step-dim)	•	luminaire part to be colored (F5)		protection class I, protection insulation
	included or excluded LED driver/transformer/ control gear	•	color of 3-circuit adaptor		protection class II, protection insulation
8	separately switchable	$\odot$	indirect diffuser		ETL Certified to UL and CSA Standards
<b>•</b>	sensor	0	direct diffuser	շ <b>(</b> Մ) սո	UL Certified to UL and CSA Standards
	remote control	1	ball-proof (upon request)	<b>(II</b> )	CSA Certified to UL and CSA Standards
9	available upon request	O	accessory	<b>Z</b>	Certified for North American Standards

## **IP RATING**

IP20	protected against ingress of solid bodies greater than 12.5mm (finger)
IP33	protected against ingress of solid bodies greater than 2.5mm protected against sprays of water up to 60 degrees from the vertical (rain)
IP40	protected against ingress of solid bodies greater than 1mm (wire) no protection against the ingress of moisture
IP43	protected against ingress of solid bodies greater than 1mm (wire) protected against sprays of water up to 60 degrees from the vertical (rain)
IP44	protected against ingress of solid bodies greater than 1mm (wire) protected against water splashed from all directions
IP54	protected against limited ingress of dust (wet rooms/covered outdoor areas) protected against water splashed from all directions
IP65	protected against ingress of dust protected against jets of water
IP66	protected against ingress of dust protected against powerful jets of water or heavy seas
IP67	protected against ingress of dust protected against immersion of water between 15cm - 1m for 30 minutes
IP68	protected against ingress of dust protected against immersion of water under pressure for long periods

### **IK RATING**

100000	288 (400 C) - 26 5 (100 C) - 26 5 (
IK02	protected against 0.2 joules impact (equivalent to 0.25kg mass dropped from 80mm above the surface)
ІКОЗ	protected against 0.35 joules impact (equivalent to 0.25kg mass dropped from 140mm above the surface)
IK04	protected against 0.5 joules impact (equivalent to 0.25kg mass dropped from 200mm above the surface)
IK05	protected against 0.7 joules impact (equivalent to 0.25kg mass dropped from 280mm above the surface)
IK06	protected against 1 joules impact (equivalent to 0.25kg mass dropped from 400mm above the surface)
IK07	protected against 2 joules impact (equivalent to 0.5kg mass dropped from 400mm above the surface) $$
IK08	protected against 5 joules impact (equivalent to 1.7kg mass dropped from 300mm above the surface)
IK09	protected against 10 joules impact (equivalent to 5.0kg mass dropped from 200mm above the surface)

protected against 20 joules impact (equivalent to 5.0kg mass dropped from 400mm above the surface)

protected against 0.14 joules impact (equivalent to 0.25kg mass dropped from 56mm above the surface)