PI2 STANDARD RECESSED

A37130	-		-	-	
base number	LED Dimming	Color Temperature	Finishes (Diamond)	Diffuser Options	

1.To build a product code in our configurator select the specify button on the base model # product page

2. To build a manual product code on this datasheet choose from the options listed below in blue font and add the suffix to the base model #

GENERAL

Series: Pi2	
Subseries: Pi2 Standard	
Brand: Prolicht	
Division: Architectural	
Mounting Type: Recessed	
Mounting Location: Ceiling	
Subcategory: Ambient	

Division: Architecturat
Mounting Type: Recessed
Mounting Location: Ceiling
Subcategory: Ambient
PHYSICAL
Shape: Square
Length (mm): 410
Length (in): 16 1/8
Width (mm): 410
Width (in): 16 1/8
Height (mm): 150
Height (in): 5 1/8
Ceiling Thickness (mm): 10 / 12.5 / 15 / 25 / 30
Ceiling Thickness (in): 3/8 or 1/2 or 9/16 or 1 or 1 3/16
Min. Recessing Depth (mm): 160
Min. Recessing Depth (in): 6 ½
Light Distribution: Direct
Diffuser: PMMA - Opal or Micro-Prism
Fixture Finish: SSR / BKV / CWI / CRY / HAB / LAG / UFT / ITA / RUA / RUF

Fixture Material: Aluminum

ELECTRICAL

Lamp Type: LED (Zhaga Standard) Input Wattage (W): 12.4 Total Output Wattage (W): 10.8 Dimming: Tri-Mode (Non-Dimming and Phase Dimming (120Vac only) and 0-10V Dimming) Driver Included: Yes Driver Location: Integrated

MIC / FTG / MYG / TWT / LOD / PUS / FRO / FUP / KIA / POP / BLS / SPG / MEY / GOH / GUM / CHC / COM / ABZ / JAG / OBR / MOS / ROR

Driver Type: Constant Current - Universal

Driver Class: Class 2 Input Voltage (V): 120 - 277

Constant Current (MA): 350

Color Temperature (°K): 3000 / 3500 / 4000

Max. Delivered Lumen (lm): 1140 / 1156 / 1180

CRI: >80 CRI Efficiency (%): 0.65


Lamp Life (hrs): 50000

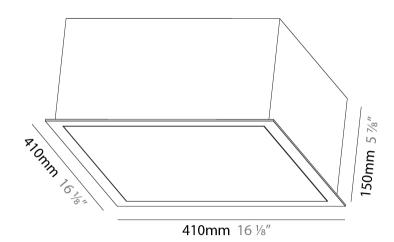
OPTICAL

RATINGS AND CERTIFICATIONS

Certified By: Certified for North American Standards

PROJECT	
TYPE	
SPECIFIER	
QUANTITY	
DATE	













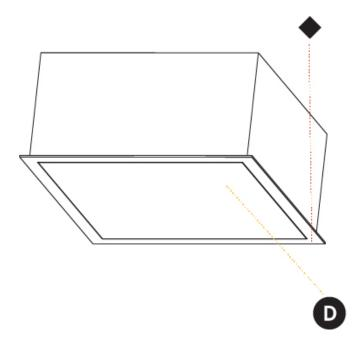




PI2 STANDARD RECESSED

A37130-

PROJECT
ТҮРЕ
SPECIFIER
QUANTITY
DATE





PI2 WHITELINE RECESSED

A37553	-		-	-	
base number	LED	Color	Finishes	Diffuser	_
	Dimming	Temperature	(Diamond)	Ontions	

1.To build a product code in our configurator select the specify button on the base model # product page

2. To build a manual product code on this datasheet choose from the options listed below in blue font and add the suffix to the base model #

GENERAL

Series: Pi2	
Subseries: Pi2 Whiteline	
Brand: Prolicht	
Division: Architectural	
Mounting Type: Recessed	
Mounting Location: Ceiling	

Didn'd i Totici C
Division: Architectural
Mounting Type: Recessed
Mounting Location: Ceiling
PHYSICAL
Shape: Rectangle
Length (mm): 640
Length (in): 25 ³ / ₁₆
Width (mm): 235
Width (in): 9 1/4
Depth (mm): 150
Depth (in): 5 $\frac{7}{8}$
Ceiling Thickness (mm): 10 / 12.5 / 15 / 25 / 30
Ceiling Thickness (in): 3/8 or 1/2 or 9/16 or 1 or 1 3/16
Min. Recessing Depth (mm): 160
Min. Recessing Depth (in): 6 $\frac{5}{16}$
Light Distribution: Direct
Weight (kg): 4.274
Weight (lbs): 9.40
Diffuser: PMMA - Opal or Micro-Prism
$ Fixture\ Finish:\ SSR\ /\ BKV\ /\ CWI\ /\ CRY\ /\ HAB\ /\ LAG\ /\ UFT\ /\ ITA\ /\ RUA\ /\ RUR\ , \\$
MIC / ETC / MVC / TMT / LOD / DUC / EDO / EUD / WIA / DOD / DUC / CDC /

MIC / FTG / MYG / TWT / LOD / PUS / FRO / FUP / KIA / POP / BLS / SPG / MEY / GOH / GUM / CHC / COM / ABZ / JAG / OBR / MOS / ROR

Fixture Material: Aluminum

Cut-out Measurements: 625mm / 24 5/8" x 220mm / 8 11/16"

ELECTRICAL

Lamp Type: LED (Zhaga Standard)

Total Output Wattage (W): 19

Dimming: Tri-Mode (Non-Dimming and Phase Dimming (120Vac only) and 0-10V Dimming)

Driver Included: Yes

Driver Location: Integrated

Driver Type: Constant Current - Universal

Driver Class: Class 2

Input Voltage (V): 120 - 277

Constant Current (MA): 500

Color Temperature (°K): 3000 / 3500 / 4000

Max. Delivered Lumen (lm): 1430 / 1539 / 1570 CRI: >80 CRI

Efficiency (%): 0.516


Lamp Life (hrs): 50000

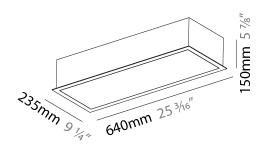
OPTICAL

RATINGS AND CERTIFICATIONS

Certified By: Certified for North American Standards

PROJECT	
TYPE	
SPECIFIER	
QUANTITY	
DATE	











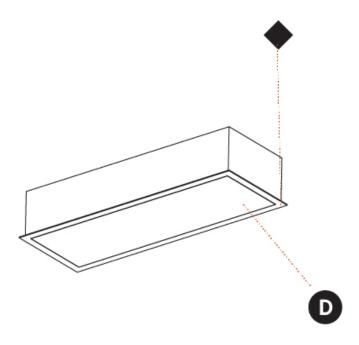






A37553-

PROJECT	
TYPE	
SPECIFIER	
QUANTITY	
DATE	





PI2 WHITELINE RECESSED

A37555	-	-	-	-	
base number	LED	Color	Finishes	Diffuser	_
	Dimming	Temperature	(Diamond)	Ontions	

1.To build a product code in our configurator select the specify button on the base model # product page

2. To build a manual product code on this datasheet choose from the options listed below in blue font and add the suffix to the base model #

GENERAL

Series: Pi2	
Subseries: Pi2 Whiteline	
Brand: Prolicht	
Division: Architectural	
Mounting Type: Recessed	
Mounting Location: Ceiling	
Subcategory: Ambient	

Division: Architectural
Mounting Type: Recessed
Mounting Location: Ceiling
Subcategory: Ambient
PHYSICAL
Shape: Rectangle
Length (mm): 940
Length (in): 37
Width (mm): 235
Width (in): 9 1/4
Depth (mm): 150
Depth (in): 5 1/8
Ceiling Thickness (mm): 10 / 12.5 / 15 / 25
Ceiling Thickness (in): 3/8 or 1/2 or 9/16 or 1
Min. Recessing Depth (mm): 160
Min. Recessing Depth (in): 6 1/16
Light Distribution: Direct
Weight (kg): 6.31
Weight (lbs): 13.88
Diffuser: PMMA - Opal or Micro-Prism
Fixture Finish: SSR / BKV / CWI / CRY / HAB / LAG / UFT / ITA / RUA / RUR /

Fixture Finish: SSR / BKV / CWI / CRY / HAB / LAG / UFT / ITA / RUA / RUF MIC / FTG / MYG / TWT / LOD / PUS / FRO / FUP / KIA / POP / BLS / SPG / MEY / GOH / GUM / CHC / COM / ABZ / JAG / OBR / MOS / ROR

Fixture Material: Aluminum

Cut-out Measurements: 925mm / 36 7/16" x 220mm / 8 11/16"

ELECTRICAL

Lamp Type: LED (Zhaga Standard)

Total Output Wattage (W): 29

Dimming: Tri-Mode (Non-Dimming and Phase Dimming (120Vac only) and 0-10V Dimming)

Driver Included: Yes

Driver Location: Integrated

Driver Type: Constant Current - Universal

Driver Class: Class 2

Input Voltage (V): 120 - 277

Constant Current (MA): 500

LED

Color Temperature (°K): 3000 / 3500 / 4000

Max. Delivered Lumen (lm): 2140 / 2303 / 2350

CRI: >80 CRI

Efficiency (%): 0.53

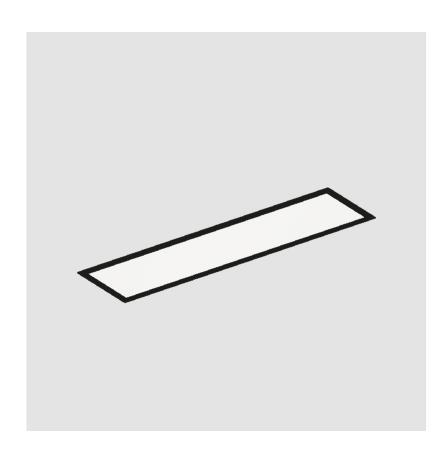
Lamp Life (hrs): 50000

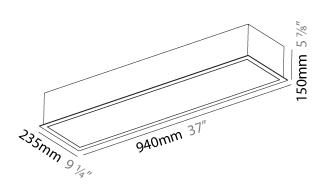
OPTICAL

RATINGS AND CERTIFICATIONS

Certified By: Certified for North American Standards













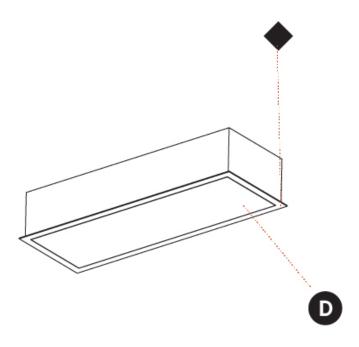






A37555-

PROJECT	
TYPE	
SPECIFIER	_
QUANTITY	_
DATE	_





ZANEEN.

PI2 WHITELINE RECESSED

A37557	-	-	-	-	
base number	LED	Color	Finishes	Diffuser	_
	Dimming	Temperature	(Diamond)	Ontions	

1.To build a product code in our configurator select the specify button on the base model # product page

2. To build a manual product code on this datasheet choose from the options listed below in blue font and add the suffix to the base model #

GENERAL

Series: Pi2	
Subseries: Pi2 Whiteline	
Brand: Prolicht	
Division: Architectural	
Mounting Type: Recessed	
Mounting Location: Ceiling	
Subcategory: Ambient	

Division: Architectural
Mounting Type: Recessed
Mounting Location: Ceiling
Subcategory: Ambient
PHYSICAL
Shape: Rectangle
Length (mm): 1240
Length (in): 48 ¹³ / ₁₆
Width (mm): 235
Width (in): 9 1/4
Depth (mm): 150
Depth (in): 5 1/8
Ceiling Thickness (mm): 10 / 12.5 / 15 / 25
Ceiling Thickness (in): 3/8 or 1/2 or 9/16 or 1
Min. Recessing Depth (mm): 160
Min. Recessing Depth (in): 6 \(^5\)/16
Light Distribution: Direct
Weight (kg): 7.65
Weight (lbs): 16.83
Diffuser: PMMA - Opal or Micro-Prism
Fixture Finish: SSR / BKV / CWI / CRY / HAB / LAG / UFT / ITA / RUA / RUR / MIC / FTG / MYG / TWT / LOD / PLIS / FRO / FLIP / KIA / POP / RLS / SPG /

MIC / FTG / MYG / TWT / LOD / PUS / FRO / FUP / KIA / POP / BLS / SPG / MEY / GOH / GUM / CHC / COM / ABZ / JAG / OBR / MOS / ROR

Fixture Material: Aluminum

Lamp Type: LED (Zhaga Standard)

Cut-out Measurements: 1225mm / 48 1/4" x 220mm / 8 11/16"

Total Output Wattage (W): 38 Dimming: Tri-Mode (Non-Dimming and Phase Dimming (120Vac only) and 0-10V Dimming) Driver Included: Yes Driver Location: Integrated Driver Type: Constant Current - Universal

Driver Class: Class 2 Input Voltage (V): 120 - 277

Constant Current (MA): 500

Color Temperature (°K): 3000 / 3500 / 4000

Max. Delivered Lumen (lm): 2860 / 3077 / 3140

CRI: >80 CRI

Efficiency (%): 0.539

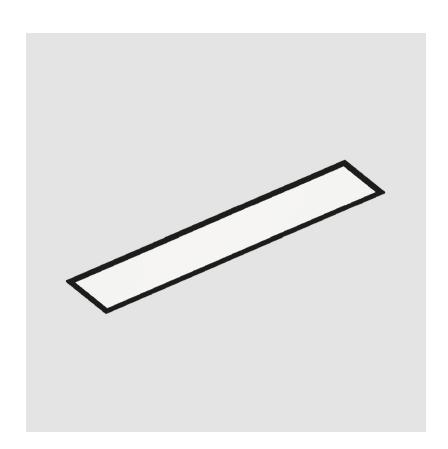
Lamp Life (hrs): 50000

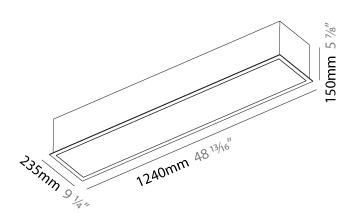
OPTICAL

RATINGS AND CERTIFICATIONS

Certified By: Certified for North American Standards

PROJECT	
TYPE	
SPECIFIER	
QUANTITY	
DATE	











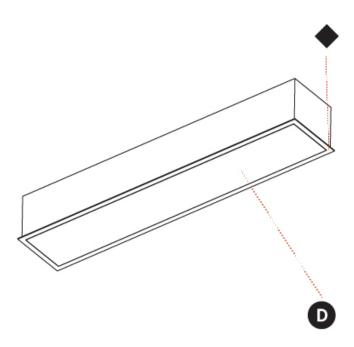






A37557-

PROJECT	
TYPE	-
SPECIFIER	_
QUANTITY	-
DATE	-





PI2 WHITELINE RECESSED

A37559	-	-	-	-	
base number	LED	Color	Finishes	Diffuser	_
	Dimming	Temperature	(Diamond)	Ontions	

1.To build a product code in our configurator select the specify button on the base model # product page

2. To build a manual product code on this datasheet choose from the options listed below in blue font and add the suffix to the base model #

GENERAL

Series: Pi2	
Subseries: Pi2 Whiteline	
Brand: Prolicht	
Division: Architectural	
Mounting Type: Recessed	
Mounting Location: Ceiling	
Subcategory: Ambient	

Diana, i Tolichi
Division: Architectural
Mounting Type: Recessed
Mounting Location: Ceiling
Subcategory: Ambient
PHYSICAL
Shape: Rectangle
Length (mm): 1540
Length (in): 60 ⁵ / ₈
Width (mm): 235
Width (in): 9 1/4
Depth (mm): 150
Depth (in): 5 1/8
Ceiling Thickness (mm): 10 / 12.5 / 15 / 25
Ceiling Thickness (in): 3/8 or 1/2 or 9/16 or 1
Min. Recessing Depth (mm): 160
Min. Recessing Depth (in): 6 1/16
Light Distribution: Direct
Weight (kg): 9.919
Weight (lbs): 21.82
Diffuser: PMMA - Opal or Micro-Prism
Fixture Finish: SSR / BKV / CWI / CRY / HAB / LAG / UFT / ITA / RUA / RUR / MIC / FTG / MYG / TWT / LOD / PUS / FRO / FUP / KIA / POP / BLS / SPG /

Fixture Material: Aluminum

Lamp Type: LED (Zhaga Standard)
Total Output Wattage (W): 48
Dimming: Tri-Mode (Non-Dimming and Phase Dimming (120Vac only) and 0-10V Dimming)
Driver Included: Yes
Driver Location: Integrated
Driver Type: Constant Current - Universal

MEY / GOH / GUM / CHC / COM / ABZ / JAG / OBR / MOS / ROR

Cut-out Measurements: 1525mm / 60 1/16" x 220mm / 8 11/16"

Driver Class: Class 2 Input Voltage (V): 120 - 277

Constant Current (MA): 500

Color Temperature (°K): 3000 / 3500 / 4000

Max. Delivered Lumen (lm): 3570 / 3842 / 3920

CRI: >80 CRI

Efficiency (%): 0.549

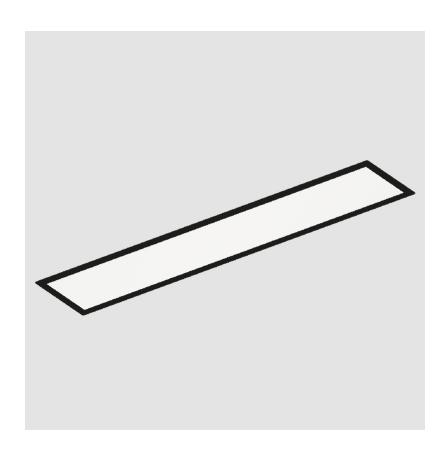
Lamp Life (hrs): 50000

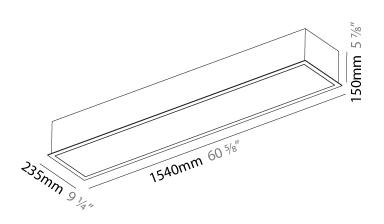
OPTICAL

RATINGS AND CERTIFICATIONS

Certified By: Certified for North American Standards IP rating: IP20

PROJECT			
TYPE			
SPECIFIER			
QUANTITY			
DATE			







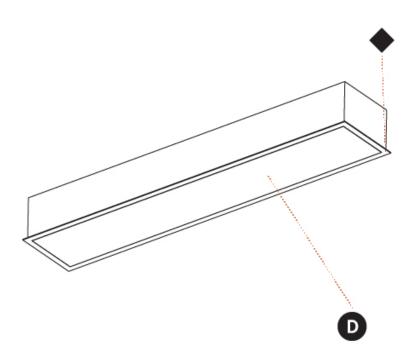






A37559-

PROJECT		
TYPE		
SPECIFIER		
QUANTITY		
DATE		





PI2 STANDARD RECESSED

A37737	-	-	-	-	
base number	LED	Color	Finishes	Diffuser	

 ${\it 1. To \ build \ a \ product \ code \ in \ our \ configurator \ select \ the \ specify \ button \ on}}$ the base model # product page

2. To build a manual product code on this datasheet choose from the options listed below in blue font and add the suffix to the base model #

GENERAL

Series: Pi2	
Subseries: Pi2 Standard	
Brand: Prolicht	
Division: Architectural	
Mounting Type: Recessed	
Mounting Location: Ceiling	
Subcategory: Ambient	

Brand: Proficit
Division: Architectural
Mounting Type: Recessed
Mounting Location: Ceiling
Subcategory: Ambient
PHYSICAL
Shape: Square
Length (mm): 640
Length (in): 25 ³ / ₁₆
Width (mm): 640
Width (in): 25 ³ / ₁₆
Height (mm): 150
Height (in): 5 $\frac{7}{8}$
Ceiling Thickness (mm): 10 / 12.5 / 15 / 25 / 30
Ceiling Thickness (in): 3/8 or 1/2 or 9/16 or 1 or 1 3/16
Min. Recessing Depth (mm): 160
Min. Recessing Depth (in): 6 1/16
Light Distribution: Direct
Diffuser: PMMA - Opal or Micro-Prism
Fixture Finish: SSR/BKV/CWI/CRY/HAB/LAG/UFT/ITA/RUA/RUR/MIC/FTG/MYG/TWT/LOD/PUS/FRO/FUP/KIA/POP/BLS/SPG/MEY/GOH/GUM/CHC/COM/ABZ/JAG/OBR/MOS/ROR

ELECTRICAL

Fixture Material: Aluminum

Constant Current (MA): 800

Lamp Type: LED (Zhaga Standard)
Input Wattage (W): 55
Total Output Wattage (W): 46
Dimming: Tri-Mode (Non-Dimming and Phase Dimming (120Vac only) and 0-10V Dimming)
Driver Included: Yes
Driver Location: Integrated
Driver Type: Constant Current - Universal
Driver Class: Class 2
Input Voltage (V): 120 - 277

LED	
Color Temperature (°K): 3000 / 3500 / 4000	
Max. Delivered Lumen (lm): 4550 / 4616 / 4710	
CRI: >80 CRI	
Efficiency (%): 0.65	
Lamp Life (hrs): 50000	

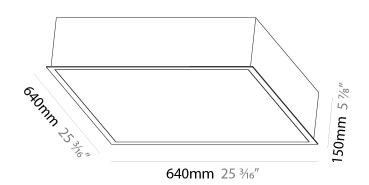
OPTICAL

RATINGS AND CERTIFICATIONS

Certified By: Certified for North American Standards IP rating: IP20

PROJECT	
TYPE	
SPECIFIER	
QUANTITY	
DATE	











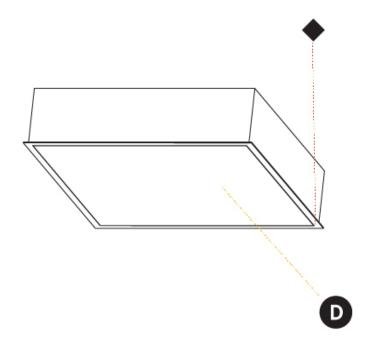




PI2 STANDARD RECESSED

A37737-

PROJECT		
TYPE		
SPECIFIER		
QUANTITY		
DATE		





PI2 STANDARD RECESSED

A37741	•		-	-
base number	LED Dimming	Color	Finishes (Diamond)	Diffuser

1.To build a product code in our configurator select the specify button on the base model # product page

2. To build a manual product code on this datasheet choose from the options listed below in blue font and add the suffix to the base model #

GENERAL

Series: Pi2	
Subseries: Pi2 Standard	
Brand: Prolicht	
Division: Architectural	
Mounting Type: Recessed	
Mounting Location: Ceiling	
Subcategory: Ambient	

Mounting Type: Recessed Mounting Location: Ceiling Subcategory: Ambient PHYSICAL Shape: Square Length (mm): 340 Length (in): 13 ¾ Width (mm): 340 Width (in): 13 ¾ Height (in): 15 ¾ Height (in): 5 ¼ Ceiling Thickness (mm): 10 / 12.5 / 15 / 25 / 30 Ceiling Thickness (in): 3/8 or 1/2 or 9/16 or 1 or 1 3/16 Min. Recessing Depth (mm): 160 Min. Recessing Depth (in): 6 ¾ Light Distribution: Direct Diffuser: PMMA - Opal or Micro-Prism Fixture Finish: SSR / BKV / CWI / CRY / HAB / LAG / UFT / ITA / RUA / RUR /	211 STOTE COLUMN
Subcategory: Ambient PHYSICAL Shape: Square Length (mm): 340 Length (in): $13\frac{3}{6}$ Width (mm): 340 Width (in): $13\frac{3}{6}$ Height (mm): 150 Height (in): $5\frac{7}{6}$ Ceiling Thickness (mm): $10 / 12.5 / 15 / 25 / 30$ Ceiling Thickness (in): $3/8$ or $1/2$ or $9/16$ or 1 or $13/16$ Min. Recessing Depth (in): $6\frac{5}{16}$ Light Distribution: Direct Diffuser: PMMA - Opal or Micro-Prism Fixture Finish: SSR / BKV / CWI / CRY / HAB / LAG / UFT / ITA / RUA / RUR /	Mounting Type: Recessed
PHYSICAL Shape: Square Length (mm): 340 Length (in): $13\frac{3}{6}$ Width (mm): 340 Width (in): $13\frac{3}{6}$ Height (mm): 150 Height (in): $5\frac{7}{6}$ Ceiling Thickness (mm): $10 / 12.5 / 15 / 25 / 30$ Ceiling Thickness (in): $3/8$ or $1/2$ or $9/16$ or 1 or $13/16$ Min. Recessing Depth (in): $6\frac{5}{16}$ Light Distribution: Direct Diffuser: PMMA - Opal or Micro-Prism Fixture Finish: SSR / BKV / CWI / CRY / HAB / LAG / UFT / ITA / RUA / RUR /	Mounting Location: Ceiling
Shape: Square Length (mm): 340 Length (in): $13\frac{3}{6}$ Width (mm): 340 Width (in): $13\frac{3}{6}$ Height (in): $15\frac{3}{6}$ Height (in): $15\frac{3}{6}$ Ceiling Thickness (mm): $10/12.5/15/25/30$ Ceiling Thickness (in): $3/8$ or $1/2$ or $9/16$ or 1 or $13/16$ Min. Recessing Depth (in): $6\frac{5}{16}$ Light Distribution: Direct Diffuser: PMMA - Opal or Micro-Prism Fixture Finish: SSR / BKV / CWI / CRY / HAB / LAG / UFT / ITA / RUA / RUR /	Subcategory: Ambient
Length (mm): 340 Length (in): 13 $\frac{3}{6}$ Width (mm): 340 Width (in): 13 $\frac{3}{6}$ Height (in): 150 Height (in): 5 $\frac{7}{6}$ Ceiling Thickness (mm): 10 / 12.5 / 15 / 25 / 30 Ceiling Thickness (in): 3/8 or 1/2 or 9/16 or 1 or 1 3/16 Min. Recessing Depth (in): 6 $\frac{5}{16}$ Light Distribution: Direct Diffuser: PMMA - Opal or Micro-Prism Fixture Finish: SSR / BKV / CWI / CRY / HAB / LAG / UFT / ITA / RUA / RUR /	PHYSICAL
Length (in): 13 $\frac{3}{6}$ Width (mm): 340 Width (in): 13 $\frac{3}{6}$ Height (mm): 150 Height (in): 5 $\frac{7}{6}$ Ceiling Thickness (mm): 10 / 12.5 / 15 / 25 / 30 Ceiling Thickness (in): 3/8 or 1/2 or 9/16 or 1 or 1 3/16 Min. Recessing Depth (mm): 160 Min. Recessing Depth (in): 6 $\frac{5}{16}$ Light Distribution: Direct Diffuser: PMMA - Opal or Micro-Prism Fixture Finish: SSR / BKV / CWI / CRY / HAB / LAG / UFT / ITA / RUA / RUR /	Shape: Square
Width (mm): 340 Width (in): 13 $\frac{3}{8}$ Height (mm): 150 Height (in): 5 $\frac{7}{8}$ Ceiling Thickness (mm): 10 / 12.5 / 15 / 25 / 30 Ceiling Thickness (in): 3/8 or 1/2 or 9/16 or 1 or 1 3/16 Min. Recessing Depth (in): 6 $\frac{5}{16}$ Light Distribution: Direct Diffuser: PMMA - Opal or Micro-Prism Fixture Finish: SSR / BKV / CWI / CRY / HAB / LAG / UFT / ITA / RUA / RUR /	Length (mm): 340
Width (in): 13 $\frac{3}{6}$ Height (mm): 150 Height (in): 5 $\frac{7}{6}$ Ceilling Thickness (mm): 10 / 12.5 / 15 / 25 / 30 Ceilling Thickness (in): 3/8 or 1/2 or 9/16 or 1 or 1 3/16 Min. Recessing Depth (mm): 160 Min. Recessing Depth (in): 6 $\frac{5}{16}$ Light Distribution: Direct Diffuser: PMMA - Opal or Micro-Prism Fixture Finish: SSR / BKV / CWI / CRY / HAB / LAG / UFT / ITA / RUA / RUR /	Length (in): 13 3/8
Height (mm): 150 Height (in): $5\frac{7}{6}$ Ceilling Thickness (mm): $10/12.5/15/25/30$ Ceilling Thickness (in): $3/8$ or $1/2$ or $9/16$ or 1 or 1 $3/16$ Min. Recessing Depth (mm): 160 Min. Recessing Depth (in): $6\frac{5}{16}$ Light Distribution: Direct Diffuser: PMMA - Opal or Micro-Prism Fixture Finish: SSR / BKV / CWI / CRY / HAB / LAG / UFT / ITA / RUA / RUR /	Width (mm): 340
Height (in): $5\frac{7}{8}$ Ceiling Thickness (mm): $10 / 12.5 / 15 / 25 / 30$ Ceiling Thickness (in): $3/8$ or $1/2$ or $9/16$ or 1 or $13/16$ Min. Recessing Depth (mm): 160 Min. Recessing Depth (in): $6\frac{5}{16}$ Light Distribution: Direct Diffuser: PMMA - Opal or Micro-Prism Fixture Finish: SSR / BKV / CWI / CRY / HAB / LAG / UFT / ITA / RUA / RUR /	Width (in): 13 ³ / ₈
Ceiling Thickness (mm): 10 / 12.5 / 15 / 25 / 30 Ceiling Thickness (in): 3/8 or 1/2 or 9/16 or 1 or 1 3/16 Min. Recessing Depth (mm): 160 Min. Recessing Depth (in): 6 1/16 Light Distribution: Direct Diffuser: PMMA - Opal or Micro-Prism Fixture Finish: SSR / BKV / CWI / CRY / HAB / LAG / UFT / ITA / RUA / RUR /	Height (mm): 150
Ceiling Thickness (in): 3/8 or 1/2 or 9/16 or 1 or 1 3/16 Min. Recessing Depth (mm): 160 Min. Recessing Depth (in): $6\frac{7}{16}$ Light Distribution: Direct Diffuser: PMMA - Opal or Micro-Prism Fixture Finish: SSR / BKV / CWI / CRY / HAB / LAG / UFT / ITA / RUA / RUR /	Height (in): $5\frac{7}{8}$
Min. Recessing Depth (mm): 160 Min. Recessing Depth (in): 6 $\frac{5}{16}$ Light Distribution: Direct Diffuser: PMMA - Opal or Micro-Prism Fixture Finish: SSR / BKV / CWI / CRY / HAB / LAG / UFT / ITA / RUA / RUR /	Ceiling Thickness (mm): 10 / 12.5 / 15 / 25 / 30
Min. Recessing Depth (in): 6 $\frac{5}{16}$ Light Distribution: Direct Diffuser: PMMA - Opal or Micro-Prism Fixture Finish: SSR / BKV / CWI / CRY / HAB / LAG / UFT / ITA / RUA / RUR /	Ceiling Thickness (in): 3/8 or 1/2 or 9/16 or 1 or 1 3/16
Light Distribution: Direct Diffuser: PMMA - Opal or Micro-Prism Fixture Finish: SSR / BKV / CWI / CRY / HAB / LAG / UFT / ITA / RUA / RUR /	Min. Recessing Depth (mm): 160
Diffuser: PMMA - Opal or Micro-Prism Fixture Finish: SSR / BKV / CWI / CRY / HAB / LAG / UFT / ITA / RUA / RUR /	Min. Recessing Depth (in): 6 5/16
Fixture Finish: SSR / BKV / CWI / CRY / HAB / LAG / UFT / ITA / RUA / RUR /	Light Distribution: Direct
	Diffuser: PMMA - Opal or Micro-Prism
MIC/FIG/MIG/IWI/LOD/POS/FRO/FOP/RIA/POP/BLS/SPG/	Fixture Finish: SSR / BKV / CWI / CRY / HAB / LAG / UFT / ITA / RUA / RUR MIC / FTG / MYG / TWT / LOD / PUS / FRO / FUP / KIA / POP / BLS / SPG /

Fixture Material: Aluminum

ELECTRICAL

Lamp Type: LED (Zhaga Standard) Input Wattage (W): 12.4

Total Output Wattage (W): 10.8

Dimming: Tri-Mode (Non-Dimming and Phase Dimming (120Vac only) and 0-10V Dimming)

MEY / GOH / GUM / CHC / COM / ABZ / JAG / OBR / MOS / ROR

Driver Included: Yes

Driver Location: Integrated

Driver Type: Constant Current - Universal

Driver Class: Class 2

Input Voltage (V): 120 - 277 Constant Current (MA): 350

Color Temperature (°K): 3000 / 3500 / 4000

Max. Delivered Lumen (lm): 880 / 950 / 970

CRI: >80 CRI

Efficiency (%): 0.65

Lamp Life (hrs): 50000

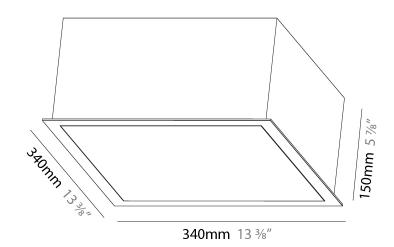
OPTICAL

RATINGS AND CERTIFICATIONS

Certified By: Certified for North American Standards

PROJECT	
TYPE	
SPECIFIER	
QUANTITY	
DATE	











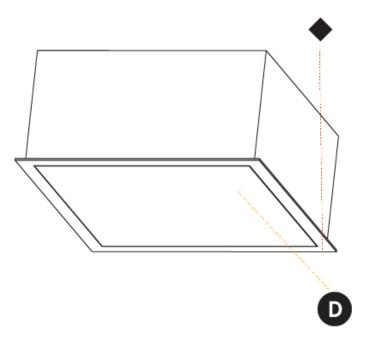




PI2 STANDARD RECESSED

A37741-

PROJECT			
TYPE			
SPECIFIER			
QUANTITY			
DATE			







PI₂

PROJECT	
TYPE	
SPECIFIER	
QUANTITY	
DATE	

Fixture Finish



Digital: Not all screens are calibrated the same, and therefore, colors will appear differently betwee Physical: When texture is involved, there will be variations in color, character and tone within a pro



and between product families.



PI2

	PROJECT
	TYPE
	SPECIFIER
	QUANTITY
	DATE

LEGEND

100				-	1 1 1 5 1 1 1 1 1 1 1 1 1 1 1 1 1 1 1 1
<u></u>	floor-mounted	¥	pivotable	⊛	special LED (upon request) RGB, RGBW, tunable, gold+, meat+, art+, fashion+
7	wall and ceiling: recessed and surface mounted	C	rotating	0	warm dim / natural dimming LED
\uparrow	ceiling-mounted and wall-mounted	Œ	illuminate tilted	0	rechargeable battery powered
\rightarrow	wall-mounted	I	color of suspension cable	in the second	fixture with natural vivid LED (upon request)
Y	omni-directional light distribution	1	length of suspension cable	CRI	color rendering index
À	direct light distribution	Δ	reflector degree selection	(K)	color temperature
X	direct/indirect light distribution	s s	super spot	(LM)	lumen (luminous flux)
Y	indirect light distribution	*	lens	₩	efficacy (lumens per watt)
	asymmetric light distribution	8	lens pack	UGR	Unified Glare Rating (UGR) range from 5-40
$\overline{\Lambda}$	aura light distribution	0	shine ring	*	marine grade (AISI 316 stainless steel)
R	round wall or ceiling cut-out	\odot	integrated shine ring with diffuser	30	walk on
\Box	square wall or ceiling cut-out		free individual colors 01-29	②	drive on
4	the supplied jig specifies the cutout dimensions	Ĉ	individual colors: 00 (free of charge), 01-25 (extra charge)	DSC	Dark Sky Compliance
□ ←,→	minimum distance (meters) lamp - object	♦	luminaire part to be colored (F1)	Ġ	Americans with Disabilities Act (less than 4" off the wall located between 27"-84" from floor)
$\hat{\pm}$	recessed depth		luminaire part to be colored (F2)		lamp protected against explosion
<u></u>	ceiling thickness in mm		luminaire part to be colored (F3)	4	blown glass using traditional methods by master glass blower
1	ceiling thickness selection		luminaire part to be colored (F4)	()	acoustic material
	dimmable DP (phase), DV (0-10V), DD (dali), DS (step-dim)	•	luminaire part to be colored (F5)		protection class I, protection insulation
	included or excluded LED driver/transformer/ control gear	•	color of 3-circuit adaptor		protection class II, protection insulation
8	separately switchable	\odot	indirect diffuser		ETL Certified to UL and CSA Standards
•	sensor	0	direct diffuser	շ (Մ) սո	UL Certified to UL and CSA Standards
	remote control	1	ball-proof (upon request)	(II)	CSA Certified to UL and CSA Standards
9	available upon request	O	accessory	Z	Certified for North American Standards

IP RATING

IP20	protected against ingress of solid bodies greater than 12.5mm (finger)
IP33	protected against ingress of solid bodies greater than 2.5mm protected against sprays of water up to 60 degrees from the vertical (rain)
IP40	protected against ingress of solid bodies greater than 1mm (wire) no protection against the ingress of moisture
IP43	protected against ingress of solid bodies greater than 1mm (wire) protected against sprays of water up to 60 degrees from the vertical (rain)
IP44	protected against ingress of solid bodies greater than 1mm (wire) protected against water splashed from all directions
IP54	protected against limited ingress of dust (wet rooms/covered outdoor areas) protected against water splashed from all directions
IP65	protected against ingress of dust protected against jets of water
IP66	protected against ingress of dust protected against powerful jets of water or heavy seas
IP67	protected against ingress of dust protected against immersion of water between 15cm - 1m for 30 minutes
IP68	protected against ingress of dust protected against immersion of water under pressure for long periods

IK RATING

above the surface)

IK02	above the surface)
IK03	protected against 0.35 joules impact (equivalent to 0.25kg mass dropped from 140mm above the surface)
IK04	protected against 0.5 joules impact (equivalent to 0.25kg mass dropped from 200mm above the surface)
IK05	protected against 0.7 joules impact (equivalent to 0.25kg mass dropped from 280mm above the surface)
IKO6	protected against 1 joules impact (equivalent to 0.25kg mass dropped from 400mm above the surface)
IK07	protected against 2 joules impact (equivalent to 0.5kg mass dropped from 400mm above the surface) $$
IK08	protected against 5 joules impact (equivalent to 1.7kg mass dropped from 300mm above the surface)
IK09	protected against 10 joules impact (equivalent to 5.0kg mass dropped from 200mm above the surface)

protected against 20 joules impact (equivalent to 5.0kg mass dropped from 400mm above the surface)

protected against 0.14 joules impact (equivalent to 0.25kg mass dropped from 56mm

protected against 0.2 joules impact (equivalent to 0.25kg mass dropped from 80mm