

| D141180     | )-     | -     |
|-------------|--------|-------|
| hase number | Finish | Finis |

Options Options

1.To build a product code in our configurator select the specify button on the base model # product page

2. To build a manual product code on this datasheet choose from the options listed below in blue font and add the suffix to the base model #

### **GENERAL**

| Series: Pit                |  |
|----------------------------|--|
| Subseries: Pit - Monopoint |  |
| Brand: Cangini & Tucci     |  |
| Division: Design           |  |
| Mounting Type: Suspension  |  |
| Mounting Location: Ceiling |  |
| Subcategory: Pendant       |  |

| Division: Design                                              |
|---------------------------------------------------------------|
| Mounting Type: Suspension                                     |
| Mounting Location: Ceiling                                    |
| Subcategory: Pendant                                          |
| PHYSICAL                                                      |
| Shape: Sphere                                                 |
| Diameter (mm): 220                                            |
| Diameter (in): 8 11/16                                        |
| Height (mm): 220                                              |
| Height (in): 8 11/16                                          |
| Max. Overall Height (mm): 2220                                |
| Max. Overall Height (in): 87 3/8                              |
| Light Distribution: Omnidirectional                           |
| Weight (kg): 0.750                                            |
| Weight (lbs): 1.65                                            |
| Fixture Finish: AMB / GRN / PNK / RUB / SKB / SMK / TOB / TRA |
| Holder Finish: CHR / WHI / BLK / BCR                          |
| Fixture Material: Glass / Metal                               |
| Cable Details: 2000mm / 78 3/4" - Transparent Cable           |

# **ELECTRICAL**

Satin Black Nickel

| Lamp Type: LED                                            |
|-----------------------------------------------------------|
| Input Wattage (W): 7.8                                    |
| Total Output Wattage (W): 6                               |
| Dimming: Non-Dimmable                                     |
| Driver Included: Yes                                      |
| Driver Location: Integrated                               |
| Input Voltage (V): 120                                    |
| Constant Current (MA): 500mA                              |
| Upon Request: Phase Dimming (120Vac only) / 0-10V Dimming |
|                                                           |

Upon Request: On Demand Holder Finishes - Satin Gold, Satin Bronze or

### LED

| Color Temperature (°K): 3000   |  |
|--------------------------------|--|
| Max. Delivered Lumen (lm): 864 |  |
| Nominal Lumen (lm): 886        |  |
| CRI: >90 CRI                   |  |


# OPTICAL

### **RATINGS AND CERTIFICATIONS**

| Certified By: Certified for North American Standards |  |
|------------------------------------------------------|--|
| IP rating: IP20                                      |  |

| PROJECT   |  |
|-----------|--|
| ТҮРЕ      |  |
| SPECIFIER |  |
| QUANTITY  |  |
| DATE      |  |





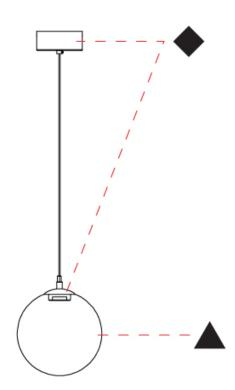
Ø220mm 8 11/16"





D141180-

| PROJECT   |
|-----------|
| ГҮРЕ      |
| SPECIFIER |
| QUANTITY  |
| DATE      |







# D141181-

base number

Finish Finish Options

1.To build a product code in our configurator select the specify button on the base model # product page

2. To build a manual product code on this datasheet choose from the options listed below in blue font and add the suffix to the base model #

### GENERAL

| ~=··=·                     |  |
|----------------------------|--|
| Series: Pit                |  |
| Subseries: Pit - Monopoint |  |
| Brand: Cangini & Tucci     |  |
| Division: Design           |  |
| Mounting Type: Suspension  |  |
| Mounting Location: Ceiling |  |
|                            |  |

| Mounting Location: Ceiling                                    |
|---------------------------------------------------------------|
| Subcategory: Pendant                                          |
| PHYSICAL                                                      |
| Shape: Sphere                                                 |
| Diameter (mm): 260                                            |
| Diameter (in): 10 ½                                           |
| Height (mm): 260                                              |
| Height (in): 10 1/4                                           |
| Max. Overall Height (mm): 2260                                |
| Max. Overall Height (in): 89                                  |
| Light Distribution: Omnidirectional                           |
| Weight (kg): 0.900                                            |
| Weight (lbs): 1.98                                            |
| Fixture Finish: AMB / GRN / PNK / RUB / SKB / SMK / TOB / TRA |
| Holder Finish: CHR / WHI / BLK / BCR                          |
|                                                               |

Fixture Material: Glass / Metal

Cable Details: 2000mm / 78 3/4" - Transparent Cable

Upon Request: On Demand Holder Finishes - Satin Gold, Satin Bronze or Satin Black Nickel

### **ELECTRICAL**

| Lamp Type: LED                                            |
|-----------------------------------------------------------|
| Input Wattage (W): 7.8                                    |
| Total Output Wattage (W): 6                               |
| Dimming: Non-Dimmable                                     |
| Driver Included: Yes                                      |
| Driver Location: Integrated                               |
| Input Voltage (V): 120                                    |
| Constant Current (MA): 500mA                              |
| Upon Request: Phase Dimming (120Vac only) / 0-10V Dimming |
| LED                                                       |

### LED

| Color Temperature (°K): 3000   |  |
|--------------------------------|--|
| Max. Delivered Lumen (lm): 866 |  |
| Nominal Lumen (lm): 886        |  |
| CRI: >90 CRI                   |  |

### OPTICAL

### **RATINGS AND CERTIFICATIONS**

Certified By: Certified for North American Standards
IP rating: IP20

| PROJECT   |  |  |
|-----------|--|--|
| TYPE      |  |  |
| SPECIFIER |  |  |
| QUANTITY  |  |  |
| DATE      |  |  |



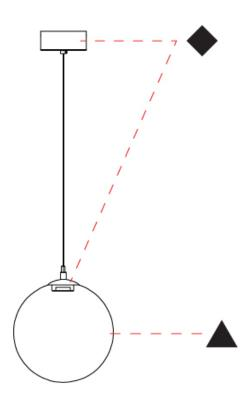






D141181-

| PROJECT   |   |
|-----------|---|
| ТҮРЕ      | _ |
| SPECIFIER | _ |
| QUANTITY  | _ |
| DATE      | _ |







# D141182-

base number

Finish Finish Options Options

1.To build a product code in our configurator select the specify button on the base model # product page

2. To build a manual product code on this datasheet choose from the options listed below in blue font and add the suffix to the base model #

### **GENERAL**

Series: Pit
Subseries: Pit - Monopoint
Brand: Cangini & Tucci
Division: Design
Mounting Type: Suspension
Mounting Location: Ceiling
Subsergers Bondont

Mounting Type: Suspension

Mounting Location: Ceiling

Subcategory: Pendant

PHYSICAL

Shape: Sphere

Diameter (mm): 300

Diameter (in): 11 13/16

Height (mm): 300

Height (in): 11 13/16

Max. Overall Height (mm): 2300

Max. Overall Height (in): 90 9/16

Light Distribution: Omnidirectional

Weight (kg): 1.100

Weight (lbs): 2.43

Fixture Finish: AMB / GRN / PNK / RUB / SKB / SMK / TOB / TRA

Holder Finish: CHR / WHI / BLK / BCR

Fixture Material: Glass / Metal

Cable Details: 2000mm / 78 3/4" - Transparent Cable

Upon Request: On Demand Holder Finishes - Satin Gold, Satin Bronze or Satin Black Nickel

### **ELECTRICAL**

Lamp Type: LED
Input Wattage (W): 7.8
Total Output Wattage (W): 6
Dimming: Non-Dimmable
Driver Included: Yes
Driver Location: Integrated
Input Voltage (V): 120
Constant Current (MA): 500mA
Upon Request: Phase Dimming (120Vac only) / 0-10V Dimming

### ---

Color Temperature (°K): 3000

Max. Delivered Lumen (Im): 866

Nominal Lumen (Im): 886

CRI: >90 CRI

### OPTICAL

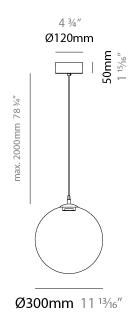
### RATINGS AND CERTIFICATIONS

Certified By: Certified for North American Standards

IP rating: IP20

| PROJECT   |  |  |
|-----------|--|--|
| TYPE      |  |  |
| SPECIFIER |  |  |
| QUANTITY  |  |  |
| DATE      |  |  |



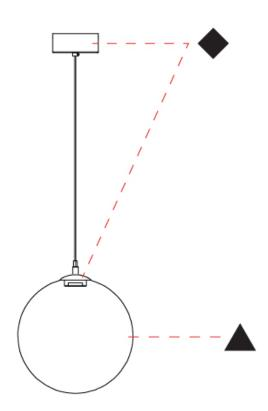






D141182-

| PROJECT   |
|-----------|
| ГҮРЕ      |
| SPECIFIER |
| QUANTITY  |
| DATE      |







| D141183- |  |
|----------|--|
|----------|--|

ase number

Finish

1.To build a product code in our configurator select the specify button on the base model # product page

2. To build a manual product code on this datasheet choose from the options listed below in blue font and add the suffix to the base model #

### GENERAL

| Series: Pit                |  |
|----------------------------|--|
| Subseries: Pit - Monopoint |  |
| Brand: Cangini & Tucci     |  |
| Division: Design           |  |
| Mounting Type: Suspension  |  |
| Mounting Location: Ceiling |  |
| C. L                       |  |

| Mounting Location: Ceiling                                    |
|---------------------------------------------------------------|
| Subcategory: Pendant                                          |
| PHYSICAL                                                      |
| Shape: Sphere                                                 |
| Diameter (mm): 360                                            |
| Diameter (in): $14\frac{3}{16}$                               |
| Height (mm): 360                                              |
| Height (in): 14 <sup>3</sup> / <sub>16</sub>                  |
| Max. Overall Height (mm): 2360                                |
| Max. Overall Height (in): 92 15/16                            |
| Light Distribution: Omnidirectional                           |
| Weight (kg): 2.400                                            |
| Weight (lbs): 5.29                                            |
| Fixture Finish: AMB / GRN / PNK / RUB / SKB / SMK / TOB / TRA |
|                                                               |

Holder Finish: CHR / MWH / MBK / BCR

Fixture Material: Glass / Metal

Cable Details: 2000mm / 78 3/4" - Transparent Cable

Upon Request: On Demand Holder Finishes - Satin Gold, Satin Bronze or Satin Black Nickel

| ELECTRICAL                                                |
|-----------------------------------------------------------|
| Lamp Type: LED                                            |
| Input Wattage (W): 11                                     |
| Total Output Wattage (W): 8.4                             |
| Dimming: Non-Dimmable                                     |
| Driver Included: Yes                                      |
| Driver Location: Integrated                               |
| Input Voltage (V): 120                                    |
| Constant Current (MA): 350mA                              |
| Upon Request: Phase Dimming (120Vac only) / 0-10V Dimming |
| LED                                                       |
| Color Temperature (°K): 3000                              |
| Max. Delivered Lumen (lm): 1200                           |
| CRI: >90 CRI                                              |

### OPTICAL

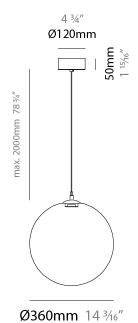
### **RATINGS AND CERTIFICATIONS**

Certified By: Certified for North American Standards

IP rating: IP20

| PROJECT   |  |
|-----------|--|
| TYPE      |  |
| SPECIFIER |  |
| QUANTITY  |  |
| DATE      |  |



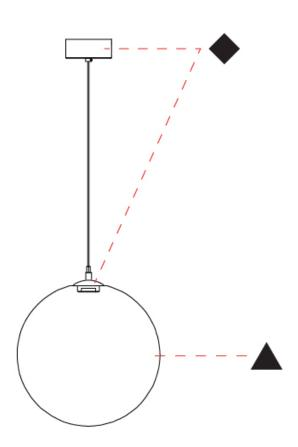






D141183-

| ROJECT   |   |
|----------|---|
| YPE      | _ |
| PECIFIER | _ |
| UANTITY  | _ |
| ATE      | _ |







## PIT - SUSPENSION 3 LIGHT ROUND SUSPENSION

# D141213-

base number Options Options

1.To build a product code in our configurator select the specify button on the base model # product page

2. To build a manual product code on this datasheet choose from the options listed below in blue font and add the suffix to the base model #

### **GENERAL**

| Series: Pit |     |
|-------------|-----|
| Subseries:  | Pit |

- Suspension 3 Light Round

Brand: Cangini & Tucci Division: Design

Mounting Type: Suspension

Mounting Location: Ceiling

Subcategory: Pendant

### **PHYSICAL**

Shape: Sphere

Diameter (mm): 520

Diameter (in): 20 1/2

Height (mm): 520

Height (in): 20 1/2 Max. Overall Height (mm): 2520

Max. Overall Height (in): 99 1/16

Light Distribution: Omnidirectional

Weight (kg): 4.800

Weight (lbs): 10.58

Fixture Finish: AMB / GRN / PNK / RUB / SKB / SMK / TOB / TRA

Holder Finish: CHR / MWH / MBK / BCR

Fixture Material: Glass / Metal

Cable Details: 2000mm / 78 3/4" - Transparent Cable

Upon Request: On Demand Holder Finishes - Satin Gold, Satin Bronze or Satin Black Nickel

### **ELECTRICAL**

Lamp Type: LED

Input Wattage (W): 23.4

Total Output Wattage (W): 18

Dimming: Non-Dimmable

Driver Included: Yes

Driver Location: Integrated

Input Voltage (V): 120

Constant Current (MA): 500mA

Upon Request: Phase Dimming (120Vac only) / 0-10V Dimming

Color Temperature (°K): 3000


Max. Delivered Lumen (lm): 2598

CRI: >90 CRI OPTICAL

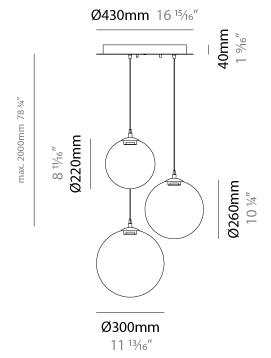
# **RATINGS AND CERTIFICATIONS**

Certified By: Certified for North American Standards

IP rating: IP20







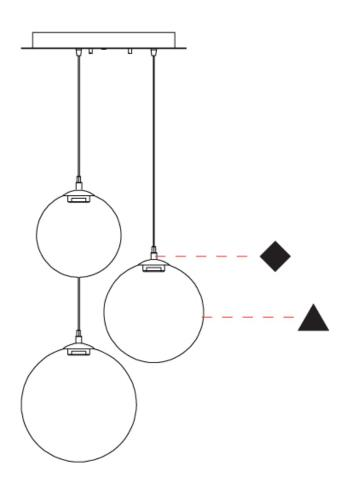




# **PIT - SUSPENSION 3 LIGHT ROUND SUSPENSION**

D141213-

| PROJECT   |  |
|-----------|--|
| TYPE      |  |
| SPECIFIER |  |
| QUANTITY  |  |
| DATE      |  |







## **PIT - 3 LIGHT LINEAR SUSPENSION**

### D141214-

base number

Finish Finish Options Options

1.To build a product code in our configurator select the specify button on the base model # product page

2. To build a manual product code on this datasheet choose from the options listed below in blue font and add the suffix to the base model #

### **GENERAL**

Series: Pit

Subseries: Pit - 3 Light Linear

Brand: Cangini & Tucci

Division: Design Mounting Type: Suspension

Mounting Location: Ceiling

Subcategory: Pendant

### PHYSICAL

Shape: Sphere

Diameter (mm): 220

Diameter (in): 8 11/16

Length (mm): 1200

Height (mm): 220

Height (in): 8 11/16

Max. Overall Height (mm): 2220

Max. Overall Height (in): 87  $\%_{16}$ 

Light Distribution: Omnidirectional

Weight (kg): 3.500 Weight (lbs): 7.72

Fixture Finish: AMB / GRN / PNK / RUB / SKB / SMK / TOB / TRA

Holder Finish: PSS

Accent Finish: CHR / MWH / MBK / BCR

Fixture Material: Glass / Metal

Cable Details: 2000mm / 78 3/4" - Transparent Cable

Upon Request: On Demand Holder Finishes - Satin Gold, Satin Bronze or Satin Black Nickel

### **ELECTRICAL**

Lamp Type: LED

Input Wattage (W): 23.4

Total Output Wattage (W): 18

Dimming: Non-Dimmable Driver Included: Yes

Driver Location: Integrated

Input Voltage (V): 120

Constant Current (MA): 500mA

Upon Request: Phase Dimming (120Vac only) / 0-10V Dimming

### LED

Color Temperature (°K): 3000

Max. Delivered Lumen (lm): 2598

CRI: >90 CRI

# OPTICAL

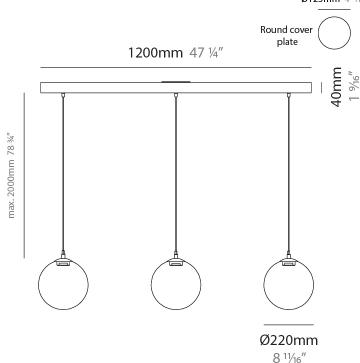
### **RATINGS AND CERTIFICATIONS**

Certified By: Certified for North American Standards

IP rating: IP20









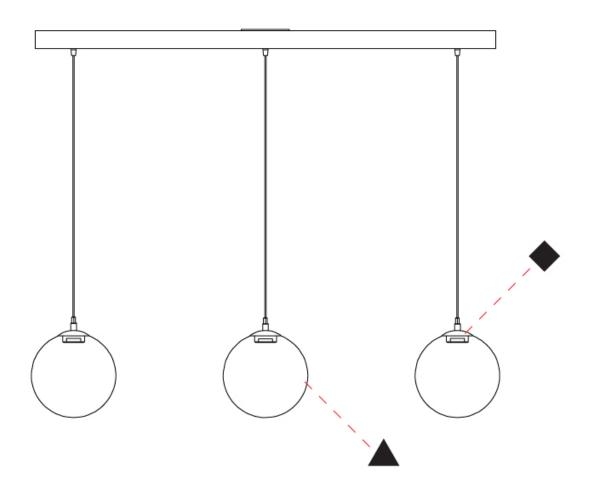
Page 11/15



# **PIT - 3 LIGHT LINEAR SUSPENSION**

D141214-

| PROJECT   |  |
|-----------|--|
| ТҮРЕ      |  |
| SPECIFIER |  |
| QUANTITY  |  |
| DATE      |  |







# **PIT**

COLOR FINISH CHART

| PROJECT   |  |
|-----------|--|
| ТҮРЕ      |  |
| SPECIFIER |  |
| QUANTITY  |  |
| DATE      |  |

### **Fixture Finish**













Tobacco - TOB



### **Holder Finish**

















# PIT - MONOPOINT, PIT - SUSPENSION 3 LIGHT ROUND, PIT - 3 LIGHT LINEAR SUSPENSION

COLOR FINISH CHART

| PROJECT   |  |
|-----------|--|
| TYPE      |  |
| SPECIFIER |  |
| QUANTITY  |  |
| DATE      |  |

### **Accent Finish**









**Digital:** Not all screens are calibrated the same, and therefore, colors will appear differently between screens. **Physical:** When texture is involved, there will be variations in color, character and tone within a product series and between product families.





PIT

# **LEGEND**

| 100                  |                                                              |          |                                                              | -                | 1 1 1 5 1 1 1 1 1 1 1 1 1 1 1 1 1 1 1 1                                                        |
|----------------------|--------------------------------------------------------------|----------|--------------------------------------------------------------|------------------|------------------------------------------------------------------------------------------------|
| <u></u>              | floor-mounted                                                | ¥        | pivotable                                                    | ⊛                | special LED (upon request) RGB, RGBW, tunable,<br>gold+, meat+, art+, fashion+                 |
| 7                    | wall and ceiling: recessed and surface mounted               | C        | rotating                                                     | 0                | warm dim / natural dimming LED                                                                 |
| $\uparrow$           | ceiling-mounted and wall-mounted                             | Œ        | illuminate tilted                                            | 0                | rechargeable battery powered                                                                   |
| $\rightarrow$        | wall-mounted                                                 | I        | color of suspension cable                                    | in the second    | fixture with natural vivid LED (upon request)                                                  |
| Y                    | omni-directional light distribution                          | 1        | length of suspension cable                                   | CRI              | color rendering index                                                                          |
| À                    | direct light distribution                                    | Δ        | reflector degree selection                                   | <b>℃</b>         | color temperature                                                                              |
| X                    | direct/indirect light distribution                           | s s      | super spot                                                   | (LM)             | lumen (luminous flux)                                                                          |
| Y                    | indirect light distribution                                  | *        | lens                                                         | ₩                | efficacy (lumens per watt)                                                                     |
|                      | asymmetric light distribution                                | 8        | lens pack                                                    | UGR              | Unified Glare Rating (UGR) range from 5-40                                                     |
| $\overline{\Lambda}$ | aura light distribution                                      | 0        | shine ring                                                   | *                | marine grade (AISI 316 stainless steel)                                                        |
| R                    | round wall or ceiling cut-out                                | $\odot$  | integrated shine ring with diffuser                          | 30               | walk on                                                                                        |
| $\Box$               | square wall or ceiling cut-out                               |          | free individual colors 01-29                                 | <b>②</b>         | drive on                                                                                       |
| 4                    | the supplied jig specifies the cutout dimensions             | Ĉ        | individual colors: 00 (free of charge), 01-25 (extra charge) | DSC              | Dark Sky Compliance                                                                            |
| <b>□</b> ←,→         | minimum distance (meters) lamp - object                      | <b>♦</b> | luminaire part to be colored (F1)                            | Ġ                | Americans with Disabilities Act (less than 4" off the wall located between 27"-84" from floor) |
| $\hat{\pm}$          | recessed depth                                               |          | luminaire part to be colored (F2)                            |                  | lamp protected against explosion                                                               |
| <u></u>              | ceiling thickness in mm                                      |          | luminaire part to be colored (F3)                            | 4                | blown glass using traditional methods by master glass blower                                   |
| 1                    | ceiling thickness selection                                  |          | luminaire part to be colored (F4)                            | <b>(</b> )       | acoustic material                                                                              |
|                      | dimmable DP (phase), DV (0-10V), DD (dali), DS (step-dim)    | •        | luminaire part to be colored (F5)                            |                  | protection class I, protection insulation                                                      |
|                      | included or excluded LED driver/transformer/<br>control gear | •        | color of 3-circuit adaptor                                   |                  | protection class II, protection insulation                                                     |
| 8                    | separately switchable                                        | $\odot$  | indirect diffuser                                            |                  | ETL Certified to UL and CSA Standards                                                          |
| <b>•</b>             | sensor                                                       | 0        | direct diffuser                                              | շ <b>(</b> Մ) սո | UL Certified to UL and CSA Standards                                                           |
|                      | remote control                                               | 1        | ball-proof (upon request)                                    | <b>(II</b> )     | CSA Certified to UL and CSA Standards                                                          |
| 9                    | available upon request                                       | O        | accessory                                                    | <b>Z</b>         | Certified for North American Standards                                                         |

# **IP RATING**

| IP20 | protected against ingress of solid bodies greater than 12.5mm (finger)                                                                        |
|------|-----------------------------------------------------------------------------------------------------------------------------------------------|
| IP33 | protected against ingress of solid bodies greater than 2.5mm<br>protected against sprays of water up to 60 degrees from the vertical (rain)   |
| IP40 | protected against ingress of solid bodies greater than 1mm (wire) no protection against the ingress of moisture                               |
| IP43 | protected against ingress of solid bodies greater than 1mm (wire) protected against sprays of water up to 60 degrees from the vertical (rain) |
| IP44 | protected against ingress of solid bodies greater than 1mm (wire) protected against water splashed from all directions                        |
| IP54 | protected against limited ingress of dust (wet rooms/covered outdoor areas) protected against water splashed from all directions              |
| IP65 | protected against ingress of dust<br>protected against jets of water                                                                          |
| IP66 | protected against ingress of dust<br>protected against powerful jets of water or heavy seas                                                   |
| IP67 | protected against ingress of dust<br>protected against immersion of water between 15cm - 1m for 30 minutes                                    |
| IP68 | protected against ingress of dust protected against immersion of water under pressure for long periods                                        |

# **IK RATING**

above the surface)

| IK02        | protected against 0.2 joules impact (equivalent to 0.25kg mass dropped from 80mm above the surface)   |
|-------------|-------------------------------------------------------------------------------------------------------|
| <b>ІКОЗ</b> | protected against 0.35 joules impact (equivalent to 0.25kg mass dropped from 140mm above the surface) |
| IK04        | protected against 0.5 joules impact (equivalent to 0.25kg mass dropped from 200mm above the surface)  |
| IK05        | protected against 0.7 joules impact (equivalent to 0.25kg mass dropped from 280mm above the surface)  |
| 1K06        | protected against 1 joules impact (equivalent to 0.25kg mass dropped from 400mm above the surface)    |
| IK07        | protected against 2 joules impact (equivalent to 0.5kg mass dropped from 400mm above the surface) $$  |
| IKOB        | protected against 5 joules impact (equivalent to 1.7kg mass dropped from 300mm above the surface)     |
| IK09        | protected against 10 joules impact (equivalent to 5.0kg mass dropped from 200mm above the surface)    |

protected against 20 joules impact (equivalent to 5.0kg mass dropped from 400mm above the surface)

protected against 0.14 joules impact (equivalent to 0.25kg mass dropped from 56mm