

D111023-

base number

Finish Options

 $1. To \ build\ a\ product\ code\ in\ our\ configurator\ select\ the\ specify\ button\ on\ the\ base\ model\ \#\ product\ page$

2. To build a manual product code on this datasheet choose from the options listed below in blue font and add the suffix to the base model #

GENERAL

| Series: Pot | |
|----------------------------|--|
| Brand: Ole | |
| Division: Design | |
| Mounting Type: Suspension | |
| Mounting Location: Ceiling | |
| Subcategory: Pendant | |

| Subcategory: Pendant |
|---|
| PHYSICAL |
| Shape: Dome |
| Diameter (mm): 160 |
| Diameter (in): 6 ½ |
| Height (mm): 140 |
| Height (in): 5 ½ |
| Max. Overall Height (mm): 1340 |
| Max. Overall Height (in): 52 ¾ |
| Light Distribution: Direct |
| Weight (kg): 1 |
| Weight (lbs): 2.2 |
| Diffuser: Acrylic - Satin |
| Fixture Finish: WHI / MBK / BEI / OGR / MSA / SCO / MWH |
| Fixture Material: Metal |
| Cable Details: 1200mm Cable |
| |

| Cable Details. 1200mm Cable | |
|----------------------------------|--|
| ELECTRICAL | |
| Number of Lamps: 1 | |
| Lamp Type: LED Retrofit | |
| Lamp Shape: A15 | |
| Bulb Included: Bulb Not Included | |
| Max. Wattage Per Lamp (W): 5 | |
| Lamp Base: E26 | |
| Input Voltage (V): 120 | |
| Upon Request: 277Vac / GU24 | |
| | |

LED

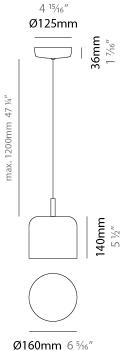
OPTICAL

RATINGS AND CERTIFICATIONS

| Certified By: Certified for North American Standards |
|--|
| IP rating: IP20 |

| PROJECT | |
|-----------|--|
| ТҮРЕ | |
| SPECIFIER | |
| QUANTITY | |
| DATE | |



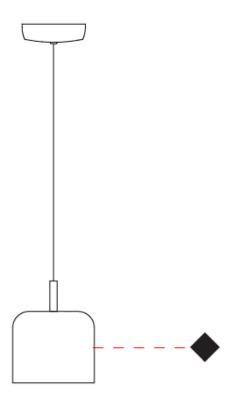






D111023-

| PROJECT | |
|-----------|---|
| ТҮРЕ | |
| SPECIFIER | |
| QUANTITY | _ |
| DATE | |







D111024-

base number

Options

1.To build a product code in our configurator select the specify button on the base model # product page

2. To build a manual product code on this datasheet choose from the options listed below in blue font and add the suffix to the base model #

GENERAL

| Series: Pot | |
|----------------------------|--|
| Brand: Ole | |
| Division: Design | |
| Mounting Type: Suspension | |
| Mounting Location: Ceiling | |
| Subcategory: Pendant | |

| Mounting Location: Ceiling |
|---|
| Subcategory: Pendant |
| PHYSICAL |
| Shape: Dome |
| Diameter (mm): 260 |
| Diameter (in): $10\frac{1}{4}$ |
| Height (mm): 140 |
| Height (in): 5 ½ |
| Max. Overall Height (mm): 1340 |
| Max. Overall Height (in): 52 ¾ |
| Light Distribution: Direct |
| Weight (kg): 1.2 |
| Weight (lbs): 2.6 |
| Diffuser: Acrylic - Satin |
| Fixture Finish: WHI / MBK / BEI / OGR / MSA / SCO / MWH |
| Fixture Material: Metal |
| Cable Details: 1200mm Cable |
| |

| Cable Details: 1200mm Cable | |
|----------------------------------|--|
| ELECTRICAL | |
| Number of Lamps: 2 | |
| Lamp Type: LED Retrofit | |
| Lamp Shape: A19 | |
| Bulb Included: Bulb Not Included | |
| Max. Wattage Per Lamp (W): 5 | |
| Lamp Base: E26 | |
| nput Voltage (V): 120 | |
| Upon Request: 277Vac / GU24 | |
| | |

LED

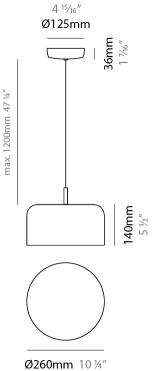
OPTICAL

RATINGS AND CERTIFICATIONS

| Certified By: Certified for North American Standards | |
|--|--|
| IP rating: IP20 | |

| PROJECT | | |
|-----------|--|--|
| TYPE | | |
| SPECIFIER | | |
| QUANTITY | | |
| DATE | | |



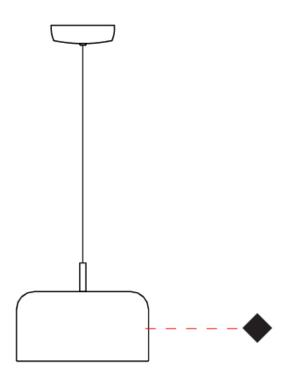






D111024-

| PROJECT | | |
|-----------|--|--|
| TYPE | | |
| SPECIFIER | | |
| QUANTITY | | |
| DATE | | |





ZANEEN®

POT SUSPENSION

D111026-

base number

Finish Options

1.To build a product code in our configurator select the specify button on the base model # product page

2. To build a manual product code on this datasheet choose from the options listed below in blue font and add the suffix to the base model #

GENERAL

| Series: Pot | |
|----------------------------|--|
| Brand: Ole | |
| Division: Design | |
| Mounting Type: Suspension | |
| Mounting Location: Ceiling | |
| Subcategory: Pendant | |

| Mounting Type: Suspension |
|---|
| Mounting Location: Ceiling |
| Subcategory: Pendant |
| PHYSICAL |
| Shape: Dome |
| Length (mm): 400 |
| Length (in): 15 ³ / ₄ |
| Width (mm): 340 |
| Width (in): 13 3/8 |
| Height (mm): 140 |
| Height (in): 5 ½ |
| Max. Overall Height (mm): 1340 |
| Max. Overall Height (in): 52 ¾ |
| Light Distribution: Direct |
| Weight (kg): 3.2 |
| Weight (lbs): 7 |
| Diffuser: Acrylic - Satin |
| Fixture Finish: WHI / MBK / BEI / OGR / MSA / SCO / MWH |
| Fixture Material: Metal |
| Cable Details: 1200mm Cable |

| ELECTRICAL |
|----------------------------------|
| Number of Lamps: 3 |
| Lamp Type: LED Retrofit |
| Lamp Shape: A15 |
| Bulb Included: Bulb Not Included |
| Max. Wattage Per Lamp (W): 5 |
| Lamp Base: E26 |
| Input Voltage (V): 120 |
| Upon Request: 277Vac / GU24 |

LED


OPTICAL

Certified By: Certified for North American Standards

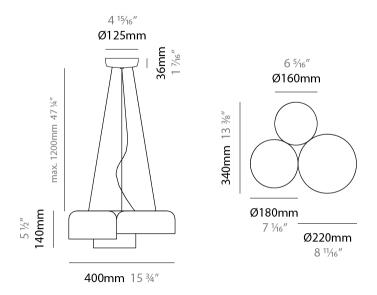
RATINGS AND CERTIFICATIONS

Certified By: Certified for North American Standard

IP rating: IP20





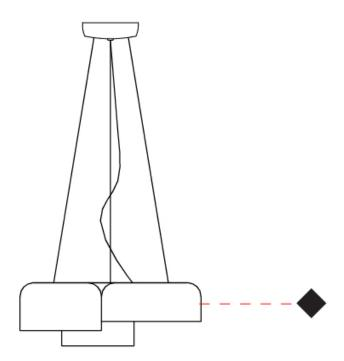






D111026-

| PROJECT |
|-----------|
| ГҮРЕ |
| SPECIFIER |
| QUANTITY |
| DATE |





ZANEEN®

POT SUSPENSION

D111027-

base number

Finish Options

1.To build a product code in our configurator select the specify button on the base model # product page

2. To build a manual product code on this datasheet choose from the options listed below in blue font and add the suffix to the base model #

GENERAL

| Series: Pot | |
|----------------------------|--|
| Brand: Ole | |
| Division: Design | |
| Mounting Type: Suspension | |
| Mounting Location: Ceiling | |
| Subcategory: Pendant | |

| Mounting Type: Suspension |
|---|
| Mounting Location: Ceiling |
| Subcategory: Pendant |
| PHYSICAL |
| Shape: Dome |
| Length (mm): 570 |
| Length (in): 22 1/16 |
| Width (mm): 500 |
| Width (in): 19 11/16 |
| Height (mm): 140 |
| Height (in): 5 ½ |
| Max. Overall Height (mm): 1340 |
| Max. Overall Height (in): 52 ¾ |
| Light Distribution: Direct |
| Weight (kg): 4 |
| Weight (lbs): 8.8 |
| Diffuser: Acrylic - Satin |
| Fixture Finish: WHI / MBK / BEI / OGR / MSA / SCO / MWH |
| Fixture Material: Metal |
| Cable Details: 1200mm Cable |

| ELECTRICAL |
|----------------------------------|
| Number of Lamps: 5 |
| Lamp Type: LED Retrofit |
| Lamp Shape: A19 |
| Bulb Included: Bulb Not Included |
| Max. Wattage Per Lamp (W): 5 |
| Lamp Base: E26 |
| Input Voltage (V): 120 |
| Upon Request: 277Vac / GU24 |
| |

LED

OPTICAL

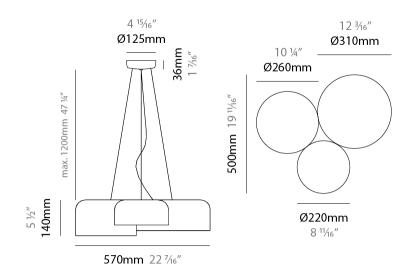
RATINGS AND CERTIFICATIONS

Certified By: Certified for North American Standards

IP rating: IP20

| ТҮРЕ | |
|-----------|--|
| SPECIFIER | |
| QUANTITY | |
| DATE | |



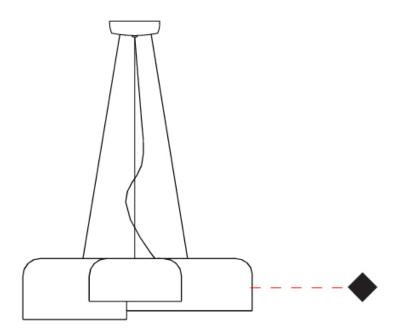






D111027-

| PROJECT | |
|----------|---|
| YPE | |
| PECIFIER | |
| QUANTITY | |
| ATE | _ |







POT

COLOR FINISH CHART

| PROJECT | |
|-----------|--|
| ТҮРЕ | |
| SPECIFIER | |
| QUANTITY | |
| DATE | |

Fixture Finish

| White - WHI | Matte Black - MBK | Beige - BEI | Olive Green - OGR | Marsala - MSA | Satin Copper - SCO |
|---------------------|-------------------|-------------|-------------------|---------------|--------------------|
| | | | | | |
| | | | | | |
| | | | | | |
| | | | | | |
| | | | | | |
| | | | | | |
| Matte White - MWH | | | | | |
| Matte Willte - MWII | | | | | |
| | | | | | |
| | | | | | |

Digital: Not all screens are calibrated the same, and therefore, colors will appear differently between screens. **Physical:** When texture is involved, there will be variations in color, character and tone within a product series and between product families.





COLOR FINISH CHART

PROJECT TYPE NOTES QUANTITY DATE























| OLIVE - OLV Pant. 5625 | |
|---------------------------|--|
| | |

Digital: Not all screens are calibrated the same, and therefore, colors will appear differently between screens. **Physical:** When texture is involved, there will be variations in color, character and tone within a product series and between product families.



| PROJECT | |
|----------|--|
| TYPE | |
| NOTES | |
| QUANTITY | |
| DATE | |



Digital: Not all screens are calibrated the same, and therefore, colors will appear differently between screens.

Physical: When texture is involved, there will be variations in color, character and tone within a product series and between product families.



| PROJECT | |
|----------|--|
| TYPE | |
| NOTES | |
| QUANTITY | |
| DATE | |



Digital: Not all screens are calibrated the same, and therefore, colors will appear differently between screens.

Physical: When texture is involved, there will be variations in color, character and tone within a product series and between product families.



| PROJECT | | |
|----------|--|--|
| TYPE | | |
| NOTES | | |
| QUANTITY | | |
| DATE | | |



Digital: Not all screens are calibrated the same, and therefore, colors will appear differently between screens.

Physical: When texture is involved, there will be variations in color, character and tone within a product series and between product families.



| PROJECT | |
|----------|--|
| TYPE | |
| NOTES | |
| QUANTITY | |
| DATE | |











POT

LEGEND

| = | loor-mounted | | | | |
|---------------------------|---|----------|---|--------------|--|
| - | 1001-Indulted | ¥ | pivotable | ⊛ | special LED (upon request) RGB, RGBW, tunable, gold+, meat+, art+, fashion+ |
| / w | vall and ceiling: recessed and surface mounted | S | rotating | 0 | warm dim / natural dimming LED |
| ↑ ce | eiling-mounted and wall-mounted | Œ | illuminate tilted | 0 | rechargeable battery powered |
| $\rightarrow \parallel w$ | vall-mounted | T | color of suspension cable | 71400 | fixture with natural vivid LED (upon request) |
| Y or | omni-directional light distribution | | length of suspension cable | CRI | color rendering index |
| ∆ di | direct light distribution | | reflector degree selection | (K) | color temperature |
| di | direct/indirect light distribution | s s | super spot | (X) | lumen (luminous flux) |
| in | ndirect light distribution | * | lens | (₹ | efficacy (lumens per watt) |
| as | asymmetric light distribution | 8 | lens pack | UGR | Unified Glare Rating (UGR) range from 5-40 |
| au | aura light distribution | 0 | shine ring | € | marine grade (AISI 316 stainless steel) |
| ℴ rc | ound wall or ceiling cut-out | \odot | integrated shine ring with diffuser | 3 | walk on |
| SC SC | quare wall or ceiling cut-out | | free individual colors 01-29 | ② | drive on |
| ද්දි th | he supplied jig specifies the cutout dimensions | 0 | individual colors: 00 (free of charge), 01-25 (extra charge) | OSC | Dark Sky Compliance |
| d•≱ m | ninimum distance (meters) lamp - object | ♦ | luminaire part to be colored (F1) | Ġ | Americans with Disabilities Act (less than 4" off the wall located between 27"-84" from floor) |
| <u></u> re | ecessed depth | lack | luminaire part to be colored (F2) | | lamp protected against explosion |
| <u></u> Се | eiling thickness in mm | | luminaire part to be colored (F3) | | blown glass using traditional methods by master glass blower |
| 1 ce | eiling thickness selection | | luminaire part to be colored (F4) | | acoustic material |
| == (s | dimmable DP (phase), DV (0-10V), DD (dali), DS step-dim) | • | luminaire part to be colored (F5) | | protection class I, protection insulation |
| in cc | ncluded or excluded LED driver/transformer/ control gear | | color of 3-circuit adaptor | | protection class II, protection insulation |
| 8 Se | separately switchable | \odot | indirect diffuser | | ETL Certified to UL and CSA Standards |
| ಿ ″/ se | sensor | 0 | direct diffuser | ։ (Մ) us | UL Certified to UL and CSA Standards |
| [re | emote control | 0 | ball-proof (upon request) | (B) | CSA Certified to UL and CSA Standards |
| J av | available upon request | 9 | accessory | \mathbf{Z} | Certified for North American Standards |

IP RATING

| IP20 | protected against ingress of solid bodies greater than 12.5mm (finger) |
|------|---|
| IP33 | protected against ingress of solid bodies greater than 2.5mm protected against sprays of water up to 60 degrees from the vertical (rain) |
| IP40 | protected against ingress of solid bodies greater than 1mm (wire) no protection against the ingress of moisture |
| IP43 | protected against ingress of solid bodies greater than 1mm (wire) protected against sprays of water up to 60 degrees from the vertical (rain) |
| IP44 | protected against ingress of solid bodies greater than 1mm (wire) protected against water splashed from all directions |
| IP54 | protected against limited ingress of dust (wet rooms/covered outdoor areas) protected against water splashed from all directions |
| IP65 | protected against ingress of dust protected against jets of water |
| IP66 | protected against ingress of dust protected against powerful jets of water or heavy seas |
| IP67 | protected against ingress of dust protected against immersion of water between 15cm - 1m for 30 minutes |
| IP68 | protected against ingress of dust protected against immersion of water under pressure for long periods |

IK RATING

above the surface)

| IK02 | protected against 0.2 joules impact (equivalent to 0.25kg mass dropped from 80mm above the surface) |
|-------------|---|
| ІКОЗ | protected against 0.35 joules impact (equivalent to 0.25kg mass dropped from 140mm above the surface) |
| IK04 | protected against 0.5 joules impact (equivalent to 0.25kg mass dropped from 200mm above the surface) |
| IK05 | protected against 0.7 joules impact (equivalent to 0.25kg mass dropped from 280mm above the surface) |
| 1K06 | protected against 1 joules impact (equivalent to 0.25kg mass dropped from 400mm above the surface) |
| IK07 | protected against 2 joules impact (equivalent to 0.5kg mass dropped from 400mm above the surface) $$ |
| IKOB | protected against 5 joules impact (equivalent to 1.7kg mass dropped from 300mm above the surface) |
| IK09 | protected against 10 joules impact (equivalent to 5.0kg mass dropped from 200mm above the surface) |

protected against 20 joules impact (equivalent to 5.0kg mass dropped from 400mm above the surface)

protected against 0.14 joules impact (equivalent to 0.25kg mass dropped from 56mm