ZANEEN_®

QUARZ SUSPENSION

-

D51051-

base number	Finish	Finish
	Options	Options

1. To build a product code in our configurator select the specify button on the base model # product page

2. To build a manual product code on this datasheet choose from the options listed below in blue font and add the suffix to the base model #

GENERAL

Series: Quarz
Brand: Fambuena
Division: Design
Mounting Type: Suspension
Mounting Location: Ceiling
Subcategory: Pendant
PHYSICAL
Shape: Abstract
Diameter (mm): 570
Diameter (in): 22 ⁷ / ₁₆
Height (mm): 680
Height (in): $26\frac{3}{4}$
Light Distribution: Direct
Fixture Finish: WHA / OAK / DOW
Holder Finish: BRA / PWT
Fixture Material: Metal / Wood
Cable Details: Cable length 2000mm / 79"
ELECTRICAL
Lamp Type: LED
Input Wattage (W): 24
Total Output Wattage (W): 20.7
Dimming: Non-Dimmable
Driver Included: Yes
Driver Location: Integrated
Driver Type: Constant Current - 120Vac
Driver Class: Class 2
Input Voltage (V): 120 - 277
Constant Current (MA): 500
Upon Request: 0-10Vdc dimming / Phase dimming 120Vac / Non-
dimming 120/277Vac

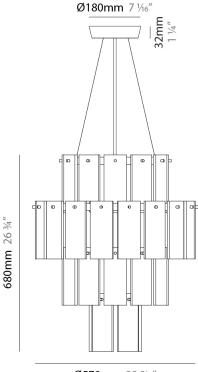
OPTICAL	
Lamp Life (hrs): 50000	
CRI: >85 CRI	
Nominal Lumen (lm): 1850	
Color Temperature (°K): 2700	

RATINGS AND CERTIFICATIONS

Certified By: Certified for North American Standards	
IP rating: IP20	

PROJECT			
TYPE			
SPECIFIER			
QUANTITY			
DATE			





Ø570mm 22 7/16"

Zaneen Group Inc. © 2024, T 1800-388-3382, F 416-247-9319, www.zaneen.com

Available for International specifications by adding 'INT' at the end of the existing Model #. For assistance on 'custom' specifications, contact zteam@zaneen.com.

In a constant effort to supply the best product, we reserve the right to change specifications or materials without notice. The most recent specification sheets are found at zaneen.com

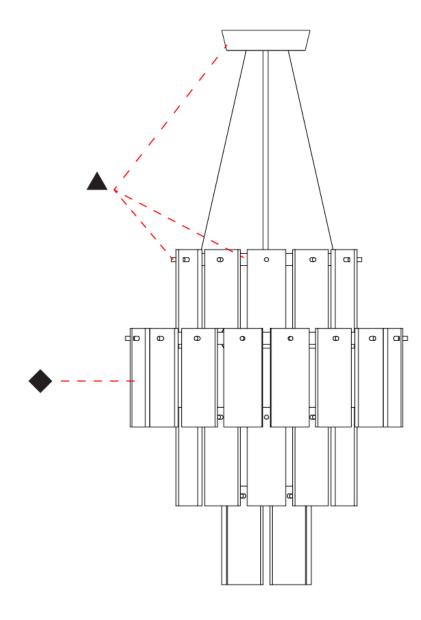
October 19, 2024, 1:27 pm



QUARZ SUSPENSION

D51051-

PROJECT	
ТҮРЕ	
SPECIFIER	
QUANTITY	
DATE	



Zaneen Group Inc. © 2024, T 1800-388-3382, F 416-247-9319, www.zaneen.com

Available for International specifications by adding 'INT' at the end of the existing Model #. For assistance on 'custom' specifications, contact zteam@zaneen.com.

 $\left[\right]$

ZANEEN_®

QUARZ SUSPENSION

_

D51054-

base number	Finish	Finish
	Options	Options

1. To build a product code in our configurator select the specify button on the base model # product page

2. To build a manual product code on this datasheet choose from the options listed below in blue font and add the suffix to the base model #

GENERAL

Series: QuarzBrand: FambuenaDivision: DesignMounting Type: SuspensionMounting Location: CeilingSubcategory: PendantPHYSICALShape: AbstractDiameter (mm): 760Diameter (in): 30Height (mm): 840Height (in): 33Light Distribution: DirectFixture Finish: WHA / OAK / DOWHolder Finish: BRA / PWTFixture Material: Metal / AlabasterCable Details: Cable length 2000mm / 79"ELECTRICALLamp Type: LEDInput Wattage (W): 24Total Output Wattage (W): 20.7Dimming: Non-DimmableDriver Location: IntegratedDriver Class: Class 2Input Voltage (V): 120 - 2777Constant Current (MA): 500Upon Request: 0-10Vdc dimming / Phase dimming 120Vac / Non- dimming 120/277Vac	JEHELONE .
Division: Design Mounting Type: Suspension Mounting Location: Ceiling Subcategory: Pendant PHYSICAL Shape: Abstract Diameter (mm): 760 Diameter (in): 30 Height (mm): 840 Height (in): 33 Light Distribution: Direct Fixture Finish: WHA / OAK / DOW Holder Finish: BRA / PWT Fixture Material: Metal / Alabaster Cable Details: Cable length 2000mm / 79" ELECTRICAL Lamp Type: LED Input Wattage (W): 24 Total Output Wattage (W): 20.7 Dimming: Non-Dimmable Driver Included: Yes Driver Clostant Current - 120Vac Driver Type: Constant Current - 120Vac Driver Class: Class 2 Input Voltage (V): 120 - 277 Constant Current (MA): 500 Upon Request: 0-10Vdc dimming / Phase dimming 120Vac / Non- dimming 120/277Vac	Series: Quarz
Mounting Type: SuspensionMounting Location: CeilingSubcategory: PendantPHYSICALShape: AbstractDiameter (mm): 760Diameter (in): 30Height (mm): 840Height (in): 33Light Distribution: DirectFixture Finish: WHA / OAK / DOWHolder Finish: BRA / PWTFixture Material: Metal / AlabasterCable Details: Cable length 2000mm / 79"ELECTRICALLamp Type: LEDInput Wattage (W): 24Total Output Wattage (W): 20.7Dimming: Non-DimmableDriver Included: YesDriver Cass: Class 2Input Voltage (V): 120 - 277Constant Current (MA): 500Upon Request: 0-10Vdc dimming / Phase dimming 120Vac / Non-dimming 120/277Vac	Brand: Fambuena
Mounting Location: Ceiling Subcategory: Pendant PHYSICAL Shape: Abstract Diameter (mm): 760 Diameter (in): 30 Height (mm): 840 Height (in): 33 Light Distribution: Direct Fixture Finish: WHA / OAK / DOW Holder Finish: BRA / PWT Fixture Material: Metal / Alabaster Cable Details: Cable length 2000mm / 79" ELECTRICAL Lamp Type: LED Input Wattage (W): 24 Total Output Wattage (W): 20.7 Dimming: Non-Dimmable Driver Included: Yes Driver Location: Integrated Driver Type: Constant Current - 120Vac Driver Type: Constant Current - 120Vac Driver Class: Class 2 Input Voltage (V): 120 - 277 Constant Current (MA): 500 Upon Request: 0-10Vdc dimming / Phase dimming 120Vac / Non- dimming 120/277Vac	Division: Design
Subcategory: Pendant PHYSICAL Shape: Abstract Diameter (mm): 760 Diameter (in): 30 Height (mm): 840 Height (in): 33 Light Distribution: Direct Fixture Finish: WHA / OAK / DOW Holder Finish: BRA / PWT Fixture Material: Metal / Alabaster Cable Details: Cable length 2000mm / 79" ELECTRICAL Lamp Type: LED Input Wattage (W): 24 Total Output Wattage (W): 20.7 Dimming: Non-Dimmable Driver Included: Yes Driver Location: Integrated Driver Class: Class 2 Input Voltage (V): 120 - 277 Constant Current (MA): 500 Upon Request: 0-10Vdc dimming / Phase dimming 120Vac / Non-dimming 120/277Vac	Mounting Type: Suspension
PHYSICAL Shape: Abstract Diameter (mm): 760 Diameter (in): 30 Height (mm): 840 Height (in): 33 Light Distribution: Direct Fixture Finish: WHA / OAK / DOW Holder Finish: BRA / PWT Fixture Material: Metal / Alabaster Cable Details: Cable length 2000mm / 79" ELECTRICAL Lamp Type: LED Input Wattage (W): 24 Total Output Wattage (W): 20.7 Dimming: Non-Dimmable Driver Included: Yes Driver Location: Integrated Driver Type: Constant Current - 120Vac Driver Class: Class 2 Input Voltage (V): 120 - 277 Constant Current (MA): 500 Upon Request: 0-10Vdc dimming / Phase dimming 120Vac / Non-dimming 120/277Vac	Mounting Location: Ceiling
Shape: Abstract Diameter (mm): 760 Diameter (in): 30 Height (mm): 840 Height (in): 33 Light Distribution: Direct Fixture Finish: WHA / OAK / DOW Holder Finish: BRA / PWT Fixture Material: Metal / Alabaster Cable Details: Cable length 2000mm / 79" ELECTRICAL Lamp Type: LED Input Wattage (W): 24 Total Output Wattage (W): 20.7 Dimming: Non-Dimmable Driver Included: Yes Driver Location: Integrated Driver Class: Class 2 Input Voltage (V): 120 - 277 Constant Current (MA): 500 Upon Request: 0-10Vdc dimming / Phase dimming 120Vac / Non- dimming 120/277Vac	Subcategory: Pendant
Diameter (mm): 760 Diameter (in): 30 Height (mm): 840 Height (in): 33 Light Distribution: Direct Fixture Finish: WHA / OAK / DOW Holder Finish: BRA / PWT Fixture Material: Metal / Alabaster Cable Details: Cable length 2000mm / 79" ELECTRICAL Lamp Type: LED Input Wattage (W): 24 Total Output Wattage (W): 20.7 Dimming: Non-Dimmable Driver Included: Yes Driver Location: Integrated Driver Class: Class 2 Input Voltage (V): 120 - 277 Constant Current (MA): 500 Upon Request: 0-10Vdc dimming / Phase dimming 120Vac / Non- dimming 120/277Vac	PHYSICAL
Diameter (in): 30 Height (mm): 840 Height (in): 33 Light Distribution: Direct Fixture Finish: WHA / OAK / DOW Holder Finish: BRA / PWT Fixture Material: Metal / Alabaster Cable Details: Cable length 2000mm / 79" ELECTRICAL Lamp Type: LED Input Wattage (W): 24 Total Output Wattage (W): 20.7 Dimming: Non-Dimmable Driver Included: Yes Driver Location: Integrated Driver Class: Class 2 Input Voltage (V): 120 - 277 Constant Current (MA): 500 Upon Request: 0-10Vdc dimming / Phase dimming 120Vac / Non- dimming 120/277Vac	Shape: Abstract
Height (mm): 840 Height (in): 33 Light Distribution: Direct Fixture Finish: WHA / OAK / DOW Holder Finish: BRA / PWT Fixture Material: Metal / Alabaster Cable Details: Cable length 2000mm / 79" ELECTRICAL Lamp Type: LED Input Wattage (W): 24 Total Output Wattage (W): 20.7 Dimming: Non-Dimmable Driver Included: Yes Driver Location: Integrated Driver Type: Constant Current - 120Vac Driver Class: Class 2 Input Voltage (V): 120 - 277 Constant Current (MA): 500 Upon Request: 0-10Vdc dimming / Phase dimming 120Vac / Non- dimming 120/277Vac	Diameter (mm): 760
Height (in): 33 Light Distribution: Direct Fixture Finish: WHA / OAK / DOW Holder Finish: BRA / PWT Fixture Material: Metal / Alabaster Cable Details: Cable length 2000mm / 79" ELECTRICAL Lamp Type: LED Input Wattage (W): 24 Total Output Wattage (W): 20.7 Dimming: Non-Dimmable Driver Included: Yes Driver Location: Integrated Driver Type: Constant Current - 120Vac Driver Class: Class 2 Input Voltage (V): 120 - 277 Constant Current (MA): 500 Upon Request: 0-10Vdc dimming / Phase dimming 120Vac / Non- dimming 120/277Vac	Diameter (in): 30
Light Distribution: Direct Fixture Finish: WHA / OAK / DOW Holder Finish: BRA / PWT Fixture Material: Metal / Alabaster Cable Details: Cable length 2000mm / 79" ELECTRICAL Lamp Type: LED Input Wattage (W): 24 Total Output Wattage (W): 20.7 Dimming: Non-Dimmable Driver Included: Yes Driver Location: Integrated Driver Type: Constant Current - 120Vac Driver Class: Class 2 Input Voltage (V): 120 - 277 Constant Current (MA): 500 Upon Request: 0-10Vdc dimming / Phase dimming 120Vac / Non- dimming 120/277Vac	Height (mm): 840
Fixture Finish: WHA / OAK / DOW Holder Finish: BRA / PWT Fixture Material: Metal / Alabaster Cable Details: Cable length 2000mm / 79" ELECTRICAL Lamp Type: LED Input Wattage (W): 24 Total Output Wattage (W): 20.7 Dimming: Non-Dimmable Driver Included: Yes Driver Location: Integrated Driver Class: Class 2 Input Voltage (V): 120 - 277 Constant Current (MA): 500 Upon Request: 0-10Vdc dimming / Phase dimming 120Vac / Non-dimming 120/277Vac	Height (in): 33
Holder Finish: BRA / PWT Fixture Material: Metal / Alabaster Cable Details: Cable length 2000mm / 79" ELECTRICAL Lamp Type: LED Input Wattage (W): 24 Total Output Wattage (W): 20.7 Dimming: Non-Dimmable Driver Included: Yes Driver Location: Integrated Driver Type: Constant Current - 120Vac Driver Class: Class 2 Input Voltage (V): 120 - 277 Constant Current (MA): 500 Upon Request: 0-10Vdc dimming / Phase dimming 120Vac / Non- dimming 120/277Vac	Light Distribution: Direct
Fixture Material: Metal / Alabaster Cable Details: Cable length 2000mm / 79" ELECTRICAL Lamp Type: LED Input Wattage (W): 24 Total Output Wattage (W): 20.7 Dimming: Non-Dimmable Driver Included: Yes Driver Location: Integrated Driver Type: Constant Current - 120Vac Driver Class: Class 2 Input Voltage (V): 120 - 277 Constant Current (MA): 500 Upon Request: 0-10Vdc dimming / Phase dimming 120Vac / Non- dimming 120/277Vac	Fixture Finish: WHA / OAK / DOW
Cable Details: Cable length 2000mm / 79" ELECTRICAL Lamp Type: LED Input Wattage (W): 24 Total Output Wattage (W): 20.7 Dimming: Non-Dimmable Driver Included: Yes Driver Location: Integrated Driver Type: Constant Current - 120Vac Driver Class: Class 2 Input Voltage (V): 120 - 277 Constant Current (MA): 500 Upon Request: 0-10Vdc dimming / Phase dimming 120Vac / Non- dimming 120/277Vac	Holder Finish: BRA / PWT
ELECTRICAL Lamp Type: LED Input Wattage (W): 24 Total Output Wattage (W): 20.7 Dimming: Non-Dimmable Driver Included: Yes Driver Location: Integrated Driver Type: Constant Current - 120Vac Driver Class: Class 2 Input Voltage (V): 120 - 277 Constant Current (MA): 500 Upon Request: 0-10Vdc dimming / Phase dimming 120Vac / Non- dimming 120/277Vac	Fixture Material: Metal / Alabaster
Lamp Type: LED Input Wattage (W): 24 Total Output Wattage (W): 20.7 Dimming: Non-Dimmable Driver Included: Yes Driver Location: Integrated Driver Type: Constant Current - 120Vac Driver Class: Class 2 Input Voltage (V): 120 - 277 Constant Current (MA): 500 Upon Request: 0-10Vdc dimming / Phase dimming 120Vac / Non- dimming 120/277Vac	Cable Details: Cable length 2000mm / 79"
Input Wattage (W): 24 Total Output Wattage (W): 20.7 Dimming: Non-Dimmable Driver Included: Yes Driver Location: Integrated Driver Type: Constant Current - 120Vac Driver Class: Class 2 Input Voltage (V): 120 - 277 Constant Current (MA): 500 Upon Request: 0-10Vdc dimming / Phase dimming 120Vac / Non- dimming 120/277Vac	ELECTRICAL
Total Output Wattage (W): 20.7 Dimming: Non-Dimmable Driver Included: Yes Driver Location: Integrated Driver Type: Constant Current - 120Vac Driver Class: Class 2 Input Voltage (V): 120 - 277 Constant Current (MA): 500 Upon Request: 0-10Vdc dimming / Phase dimming 120Vac / Non-dimming 120/277Vac	Lamp Type: LED
Dimming: Non-Dimmable Driver Included: Yes Driver Location: Integrated Driver Type: Constant Current - 120Vac Driver Class: Class 2 Input Voltage (V): 120 - 277 Constant Current (MA): 500 Upon Request: 0-10Vdc dimming / Phase dimming 120Vac / Non- dimming 120/277Vac	Input Wattage (W): 24
Driver Included: Yes Driver Included: Yes Driver Location: Integrated Driver Type: Constant Current - 120Vac Driver Class: Class 2 Input Voltage (V): 120 - 277 Constant Current (MA): 500 Upon Request: 0-10Vdc dimming / Phase dimming 120Vac / Non- dimming 120/277Vac	Total Output Wattage (W): 20.7
Driver Location: Integrated Driver Type: Constant Current - 120Vac Driver Class: Class 2 Input Voltage (V): 120 - 277 Constant Current (MA): 500 Upon Request: 0-10Vdc dimming / Phase dimming 120Vac / Non- dimming 120/277Vac	Dimming: Non-Dimmable
Driver Type: Constant Current - 120Vac Driver Class: Class 2 Input Voltage (V): 120 - 277 Constant Current (MA): 500 Upon Request: 0-10Vdc dimming / Phase dimming 120Vac / Non- dimming 120/277Vac	Driver Included: Yes
Driver Class: Class 2 Input Voltage (V): 120 - 277 Constant Current (MA): 500 Upon Request: 0-10Vdc dimming / Phase dimming 120Vac / Non- dimming 120/277Vac	Driver Location: Integrated
Input Voltage (V): 120 - 277 Constant Current (MA): 500 Upon Request: 0-10Vdc dimming / Phase dimming 120Vac / Non- dimming 120/277Vac	Driver Type: Constant Current - 120Vac
Constant Current (MA): 500 Upon Request: 0-10Vdc dimming / Phase dimming 120Vac / Non- dimming 120/277Vac	Driver Class: Class 2
Upon Request: 0-10Vdc dimming / Phase dimming 120Vac / Non- dimming 120/277Vac	Input Voltage (V): 120 - 277
dimming 120/277Vac	Constant Current (MA): 500
LED	
	LED

LEI

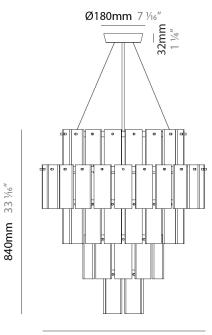
Color Temperature (°K): 2700	
Nominal Lumen (lm): 1850	
CRI: >85 CRI	
Lamp Life (hrs): 50000	

OPTICAL

RATINGS AND CERTIFICATIONS

Certified By: Certified for North American Standards	
IP rating: IP20	





Ø760mm 29 15/16"

Zaneen Group Inc. © 2024, T 1800-388-3382, F 416-247-9319, www.zaneen.com

Available for International specifications by adding 'INT' at the end of the existing Model #. For assistance on 'custom' specifications, contact zteam@zaneen.com.

In a constant effort to supply the best product, we reserve the right to change specifications or materials without notice. The most recent specification sheets are found at zaneen.com

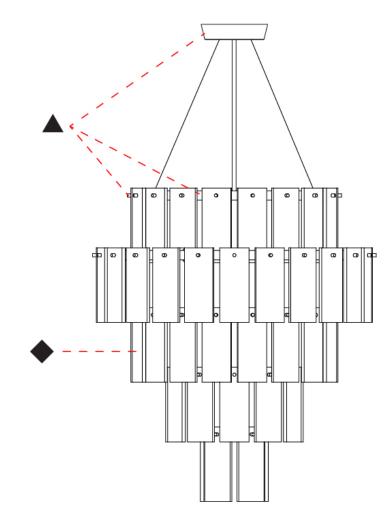


QUARZ SUSPENSION

D51054-

PROJECT

TYPE SPECIFIER	PROJECT		
SPECIFIER	TYPE		
	SPECIFIER		
QUANTITY	QUANTITY		
DATE	DATE		



Available for International specifications by adding 'INT' at the end of the existing Model #. For assistance on 'custom' specifications, contact zteam@zaneen.com.



QUARZ COLOR FINISH CHART

PROJECT	
ТҮРЕ	
SPECIFIER	
QUANTITY	
DATE	

Fixture Finish







Holder Finish



Pewter - PWT



Digital: Not all screens are calibrated the same, and therefore, colors will appear differently between screens. Physical: When texture is involved, there will be variations in color, character and tone within a product series and between product families.

Zaneen Group Inc. © 2024, T 1800-388-3382, F 416-247-9319, www.zaneen.com

Available for International specifications by adding 'INT' at the end of the existing Model #. For assistance on 'custom' specifications, contact zteam@zaneen.com. In a constant effort to supply the best product, we reserve the right to change specifications or materials without notice. The most recent specification sheets are found at zaneen.com

ZANEEN.

QUARZ

LEGEND

PROJECT

TYPE

SPECIFIER QUANTITY

DATE

special LED (upon request) RGB, RGBW, tunable, gold+, meat+, art+, fashion+ 1 floor-mounted Y pivotable 1 0 wall and ceiling: recessed and surface mounted rotating warm dim / natural dimming LED Œ illuminate tilted Î ceiling-mounted and wall-mounted rechargeable battery powered Ø Ţ wall-mounted color of suspension cable fixture with natural vivid LED (upon request) -> 1 \mathbb{Y} omni-directional light distribution 1 CRI length of suspension cable color rendering index Λ direct light distribution Δ reflector degree selection °K color temperature direct/indirect light distribution s s super spot LM) lumen (luminous flux) Å Y LM indirect light distribution lens efficacy (lumens per watt) asymmetric light distribution Q UGR Unified Glare Rating (UGR) range from 5-40 lens pack 0 ÷ marine grade (AISI 316 stainless steel) Ă aura light distribution shine ring R round wall or ceiling cut-out lacksquareintegrated shine ring with diffuser 1 walk on 5 square wall or ceiling cut-out ĥ free individual colors 01-29 . drive on individual colors: 00 (free of charge), 01-25 (extra d Ċ DSC the supplied jig specifies the cutout dimensions Dark Sky Compliance charge) Americans with Disabilities Act (less than 4" off the wall located between 27"-84" from floor) (++) M minimum distance (meters) lamp - object luminaire part to be colored (F1) Ġ • Î lamp protected against explosion recessed depth luminaire part to be colored (F2) blown glass using traditional methods by master € ceiling thickness in mm luminaire part to be colored (F3) A glass blower T ceiling thickness selection luminaire part to be colored (F4) 1) acoustic material dimmable DP (phase), DV (0-10V), DD (dali), DS (step-dim) luminaire part to be colored (F5) protection class I, protection insulation included or excluded LED driver/transformer/ control gear color of 3-circuit adaptor protection class II, protection insulation \odot У indirect diffuser 1 separately switchable ETL Certified to UL and CSA Standards 2 sensor D direct diffuser 6 UL Certified to UL and CSA Standards 0 0 ball-proof (upon request) SP CSA Certified to UL and CSA Standards remote control

IP RATING

available upon request

2

IP20	protected against ingress of solid bodies greater than 12.5mm (finger)
IP33	protected against ingress of solid bodies greater than 2.5mm protected against sprays of water up to 60 degrees from the vertical (rain)
IP40	protected against ingress of solid bodies greater than 1mm (wire) no protection against the ingress of moisture
IP43	protected against ingress of solid bodies greater than 1mm (wire) protected against sprays of water up to 60 degrees from the vertical (rain)
IP44	protected against ingress of solid bodies greater than 1mm (wire) protected against water splashed from all directions
IP54	protected against limited ingress of dust (wet rooms/covered outdoor areas) protected against water splashed from all directions
1965	protected against ingress of dust protected against jets of water
1966	protected against ingress of dust protected against powerful jets of water or heavy seas
1967	protected against ingress of dust protected against immersion of water between 15cm - 1m for 30 minutes
IP68	protected against ingress of dust protected against immersion of water under pressure for long periods

IK RATING

(Z)

КО1	protected against 0.14 joules impact (equivalent to 0.25kg mass dropped from 56mm above the surface)
IK02	protected against 0.2 joules impact (equivalent to 0.25kg mass dropped from 80mm above the surface)
КОЗ	protected against 0.35 joules impact (equivalent to 0.25kg mass dropped from 140mm above the surface)
IK04	protected against 0.5 joules impact (equivalent to 0.25kg mass dropped from 200mm above the surface)
КО5	protected against 0.7 joules impact (equivalent to 0.25kg mass dropped from 280mm above the surface)
КОб	protected against 1 joules impact (equivalent to 0.25kg mass dropped from 400mm above the surface)
IK07	protected against 2 joules impact (equivalent to 0.5kg mass dropped from 400mm above the surface)
КОВ	protected against 5 joules impact (equivalent to 1.7kg mass dropped from 300mm above the surface)
1609	protected against 10 joules impact (equivalent to 5.0kg mass dropped from 200mm above the surface)
IK10	protected against 20 joules impact (equivalent to 5.0kg mass dropped from 400mm above the surface)

Certified for North American Standards

Available for International specifications by adding 'INT' at the end of the existing Model #. For assistance on 'custom' specifications, contact zteam@zaneen.com.

U

accessory

In a constant effort to supply the best product, we reserve the right to change specifications or materials without notice. The most recent specification sheets are found at zaneen.com