## **QUARZ SUSPENSION**

-

#### D51051-

base number	Finish	Finish	
	Options	Options	

1.To build a product code in our configurator select the specify button on the base model # product page

2. To build a manual product code on this datasheet choose from the options listed below in blue font and add the suffix to the base model #

#### GENERAL

Series: Quarz
Brand: Fambuena
Division: Design
Mounting Type: Suspension
Mounting Location: Ceiling
Subcategory: Pendant
PHYSICAL
Shape: Abstract
Diameter (mm): 570
Diameter (in): 22 $\frac{1}{16}$
Height (mm): 680
Height (in): $26\frac{3}{4}$
Light Distribution: Direct
Fixture Finish: WHA / OAK / DOW
Holder Finish: BRA / PWT
Fixture Material: Metal / Wood
Cable Details: Cable length 2000mm / 79"
ELECTRICAL
Lamp Type: LED
Input Wattage (W): 24
Total Output Wattage (W): 20.7
Dimming: Non-Dimmable
Driver Included: Yes
Driver Location: Integrated
Driver Type: Constant Current - 120Vac
Driver Class: Class 2
Input Voltage (V): 120 - 277
Constant Current (MA): 500
Upon Request: 0-10Vdc dimming / Phase dimming 120Vac / Non- dimming 120/277Vac
LED

Color Temperature (°K): 2700	
Nominal Lumen (lm): 1850	
CRI: >85 CRI	
Lamp Life (hrs): 50000	

#### OPTICAL

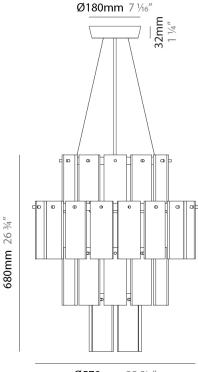
#### RATINGS AND CERTIFICATIONS

Certified By: Certified for North American Standards	
IP rating: IP20	

PROJECT

PROJECT			
ТҮРЕ			
SPECIFIER			
QUANTITY			
DATE			





Ø570mm 22 7/16"

Zaneen Group Inc. © 2024, T 1800-388-3382, F 416-247-9319, www.zaneen.com

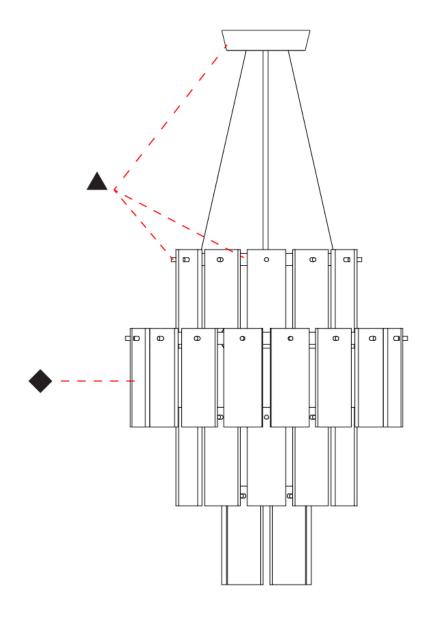
Available for International specifications by adding 'INT' at the end of the existing Model #. For assistance on 'custom' specifications, contact zteam@zaneen.com.



**QUARZ SUSPENSION** 

D51051-

PROJECT	
ТҮРЕ	
SPECIFIER	
QUANTITY	
DATE	



Zaneen Group Inc. © 2024, T 1800-388-3382, F 416-247-9319, www.zaneen.com

Available for International specifications by adding 'INT' at the end of the existing Model #. For assistance on 'custom' specifications, contact zteam@zaneen.com.

 $\square$ 

# **ZANEEN**<sub>®</sub>

### **QUARZ SUSPENSION**

\_

#### D51054-

base number	Finish	Finish
	Options	Options

1. To build a product code in our configurator select the specify button on the base model # product page

2. To build a manual product code on this datasheet choose from the options listed below in blue font and add the suffix to the base model #

#### GENERAL

Series: Quarz Brand: Fambuena Division: Design Mounting Type: Suspension Mounting Location: Ceiling Subcategory: Pendant PHYSICAL Shape: Abstract Diameter (mm): 760 Diameter (in): 30 Height (nm): 840 Height (in): 33 Light Distribution: Direct Fixture Finish: WHA / OAK / DOW Holder Finish: BRA / PWT Fixture Material: Metal / Alabaster Cable Details: Cable length 2000mm / 79" ELECTRICAL Lamp Type: LED Input Wattage (W): 24 Total Output Wattage (W): 20.7 Dimming: Non-Dimmable Driver Included: Yes Driver Location: Integrated Driver Type: Constant Current - 120Vac Driver Class: Class 2 Input Voltage (V): 120 - 277 Constant Current (MA): 500 Upon Request: 0-10Vdc dimming / Phase dimming 120Vac / Non- dimming 120/277Vac	OENEIGAE	
Division: Design         Mounting Type: Suspension         Mounting Location: Ceiling         Subcategory: Pendant         PHYSICAL         Shape: Abstract         Diameter (mm): 760         Diameter (in): 30         Height (mm): 840         Height (in): 33         Light Distribution: Direct         Fixture Finish: WHA / OAK / DOW         Holder Finish: BRA / PWT         Fixture Material: Metal / Alabaster         Cable Details: Cable length 2000mm / 79"         ELECTRICAL         Lamp Type: LED         Input Wattage (W): 24         Total Output Wattage (W): 20.7         Dimming: Non-Dimmable         Driver Included: Yes         Driver Location: Integrated         Driver Type: Constant Current - 120Vac         Driver Class: Class 2         Input Voltage (V): 120 - 277         Constant Current (MA): 500         Upon Request: 0-10Vdc dimming / Phase dimming 120Vac / Non-	Series: Quarz	
Mounting Type: Suspension         Mounting Location: Ceiling         Subcategory: Pendant         PHYSICAL         Shape: Abstract         Diameter (mm): 760         Diameter (in): 30         Height (mm): 840         Height (in): 33         Light Distribution: Direct         Fixture Finish: WHA / OAK / DOW         Holder Finish: BRA / PWT         Fixture Aaterial: Metal / Alabaster         Cable Details: Cable length 2000mm / 79"         ELECTRICAL         Lamp Type: LED         Input Wattage (W): 24         Total Output Wattage (W): 20.7         Dimming: Non-Dimmable         Driver Included: Yes         Driver Location: Integrated         Driver Type: Constant Current - 120Vac         Driver Class: Class 2         Input Voltage (V): 120 - 277         Constant Current (MA): 500         Upon Request: 0-10Vdc dimming / Phase dimming 120Vac / Non-	Brand: Fambuena	
Mounting Location: Ceiling Subcategory: Pendant PHYSICAL Shape: Abstract Diameter (mm): 760 Diameter (in): 30 Height (mm): 840 Height (in): 33 Light Distribution: Direct Fixture Finish: WHA / OAK / DOW Holder Finish: BRA / PWT Fixture Material: Metal / Alabaster Cable Details: Cable length 2000mm / 79" ELECTRICAL Lamp Type: LED Input Wattage (W): 24 Total Output Wattage (W): 20.7 Dimming: Non-Dimmable Driver Included: Yes Driver Location: Integrated Driver Type: Constant Current - 120Vac Driver Class: Class 2 Input Voltage (V): 120 - 277 Constant Current (MA): 500 Upon Request: 0-10Vdc dimming / Phase dimming 120Vac / Non-	Division: Design	
Subcategory: Pendant PHYSICAL Shape: Abstract Diameter (mm): 760 Diameter (in): 30 Height (mm): 840 Height (in): 33 Light Distribution: Direct Fixture Finish: WHA / OAK / DOW Holder Finish: BRA / PWT Fixture Material: Metal / Alabaster Cable Details: Cable length 2000mm / 79" ELECTRICAL Lamp Type: LED Input Wattage (W): 24 Total Output Wattage (W): 20.7 Dimming: Non-Dimmable Driver Included: Yes Driver Location: Integrated Driver Type: Constant Current - 120Vac Driver Class: Class 2 Input Voltage (V): 120 - 277 Constant Current (MA): 500 Upon Request: 0-10Vdc dimming / Phase dimming 120Vac / Non-	Mounting Type: Suspension	
PHYSICAL         Shape: Abstract         Diameter (mm): 760         Diameter (in): 30         Height (mm): 840         Height (in): 33         Light Distribution: Direct         Fixture Finish: WHA / OAK / DOW         Holder Finish: BRA / PWT         Fixture Material: Metal / Alabaster         Cable Details: Cable length 2000mm / 79"         ELECTRICAL         Lamp Type: LED         Input Wattage (W): 24         Total Output Wattage (W): 20.7         Dimming: Non-Dimmable         Driver Included: Yes         Driver Location: Integrated         Driver Type: Constant Current - 120Vac         Driver Class: Class 2         Input Voltage (V): 120 - 277         Constant Current (MA): 500         Upon Request: 0-10Vdc dimming / Phase dimming 120Vac / Non-	Mounting Location: Ceiling	
Shape: Abstract Diameter (mm): 760 Diameter (in): 30 Height (mm): 840 Height (in): 33 Light Distribution: Direct Fixture Finish: WHA / OAK / DOW Holder Finish: BRA / PWT Fixture Material: Metal / Alabaster Cable Details: Cable length 2000mm / 79" <b>ELECTRICAL</b> Lamp Type: LED Input Wattage (W): 24 Total Output Wattage (W): 20.7 Dimming: Non-Dimmable Driver Included: Yes Driver Location: Integrated Driver Type: Constant Current - 120Vac Driver Class: Class 2 Input Voltage (V): 120 - 277 Constant Current (MA): 500 Upon Request: 0-10Vdc dimming / Phase dimming 120Vac / Non-	Subcategory: Pendant	
Diameter (mm): 760 Diameter (in): 30 Height (mm): 840 Height (in): 33 Light Distribution: Direct Fixture Finish: WHA / OAK / DOW Holder Finish: BRA / PWT Fixture Material: Metal / Alabaster Cable Details: Cable length 2000mm / 79" <b>ELECTRICAL</b> Lamp Type: LED Input Wattage (W): 24 Total Output Wattage (W): 20.7 Dimming: Non-Dimmable Driver Included: Yes Driver Location: Integrated Driver Type: Constant Current - 120Vac Driver Class: Class 2 Input Voltage (V): 120 - 277 Constant Current (MA): 500 Upon Request: 0-10Vdc dimming / Phase dimming 120Vac / Non-	PHYSICAL	
Diameter (in): 30 Height (mm): 840 Height (in): 33 Light Distribution: Direct Fixture Finish: WHA / OAK / DOW Holder Finish: BRA / PWT Fixture Material: Metal / Alabaster Cable Details: Cable length 2000mm / 79" <b>ELECTRICAL</b> Lamp Type: LED Input Wattage (W): 24 Total Output Wattage (W): 20.7 Dimming: Non-Dimmable Driver Included: Yes Driver Location: Integrated Driver Type: Constant Current - 120Vac Driver Class: Class 2 Input Voltage (V): 120 - 277 Constant Current (MA): 500 Upon Request: 0-10Vdc dimming / Phase dimming 120Vac / Non-	Shape: Abstract	
Height (mm): 840 Height (in): 33 Light Distribution: Direct Fixture Finish: WHA / OAK / DOW Holder Finish: BRA / PWT Fixture Material: Metal / Alabaster Cable Details: Cable length 2000mm / 79" <b>ELECTRICAL</b> Lamp Type: LED Input Wattage (W): 24 Total Output Wattage (W): 20.7 Dimming: Non-Dimmable Driver Included: Yes Driver Location: Integrated Driver Type: Constant Current - 120Vac Driver Class: Class 2 Input Voltage (V): 120 - 277 Constant Current (MA): 500 Upon Request: 0-10Vdc dimming / Phase dimming 120Vac / Non-	Diameter (mm): 760	
Height (in): 33 Light Distribution: Direct Fixture Finish: WHA / OAK / DOW Holder Finish: BRA / PWT Fixture Material: Metal / Alabaster Cable Details: Cable length 2000mm / 79" <b>ELECTRICAL</b> Lamp Type: LED Input Wattage (W): 24 Total Output Wattage (W): 20.7 Dimming: Non-Dimmable Driver Included: Yes Driver Location: Integrated Driver Type: Constant Current - 120Vac Driver Class: Class 2 Input Voltage (V): 120 - 277 Constant Current (MA): 500 Upon Request: 0-10Vdc dimming / Phase dimming 120Vac / Non-	Diameter (in): 30	
Light Distribution: Direct Fixture Finish: WHA / OAK / DOW Holder Finish: BRA / PWT Fixture Material: Metal / Alabaster Cable Details: Cable length 2000mm / 79" <b>ELECTRICAL</b> Lamp Type: LED Input Wattage (W): 24 Total Output Wattage (W): 20.7 Dimming: Non-Dimmable Driver Included: Yes Driver Location: Integrated Driver Type: Constant Current - 120Vac Driver Class: Class 2 Input Voltage (V): 120 - 277 Constant Current (MA): 500 Upon Request: 0-10Vdc dimming / Phase dimming 120Vac / Non-	Height (mm): 840	
Fixture Finish: WHA / OAK / DOW Holder Finish: BRA / PWT Fixture Material: Metal / Alabaster Cable Details: Cable length 2000mm / 79" <b>ELECTRICAL</b> Lamp Type: LED Input Wattage (W): 24 Total Output Wattage (W): 20.7 Dimming: Non-Dimmable Driver Included: Yes Driver Location: Integrated Driver Type: Constant Current - 120Vac Driver Class: Class 2 Input Voltage (V): 120 - 277 Constant Current (MA): 500 Upon Request: 0-10Vdc dimming / Phase dimming 120Vac / Non-	Height (in): 33	
Holder Finish: BRA / PWT Fixture Material: Metal / Alabaster Cable Details: Cable length 2000mm / 79" <b>ELECTRICAL</b> Lamp Type: LED Input Wattage (W): 24 Total Output Wattage (W): 20.7 Dimming: Non-Dimmable Driver Included: Yes Driver Location: Integrated Driver Type: Constant Current - 120Vac Driver Class: Class 2 Input Voltage (V): 120 - 277 Constant Current (MA): 500 Upon Request: 0-10Vdc dimming / Phase dimming 120Vac / Non-	Light Distribution: Direct	
Fixture Material: Metal / Alabaster Cable Details: Cable length 2000mm / 79" ELECTRICAL Lamp Type: LED Input Wattage (W): 24 Total Output Wattage (W): 20.7 Dimming: Non-Dimmable Driver Included: Yes Driver Location: Integrated Driver Type: Constant Current - 120Vac Driver Class: Class 2 Input Voltage (V): 120 - 277 Constant Current (MA): 500 Upon Request: 0-10Vdc dimming / Phase dimming 120Vac / Non-	Fixture Finish: WHA / OAK / DOW	
Cable Details: Cable length 2000mm / 79"  ELECTRICAL Lamp Type: LED Input Wattage (W): 24 Total Output Wattage (W): 20.7 Dimming: Non-Dimmable Driver Included: Yes Driver Location: Integrated Driver Type: Constant Current - 120Vac Driver Class: Class 2 Input Voltage (V): 120 - 277 Constant Current (MA): 500 Upon Request: 0-10Vdc dimming / Phase dimming 120Vac / Non-	Holder Finish: BRA / PWT	
ELECTRICAL Lamp Type: LED Input Wattage (W): 24 Total Output Wattage (W): 20.7 Dimming: Non-Dimmable Driver Included: Yes Driver Location: Integrated Driver Type: Constant Current - 120Vac Driver Class: Class 2 Input Voltage (V): 120 - 277 Constant Current (MA): 500 Upon Request: 0-10Vdc dimming / Phase dimming 120Vac / Non-	Fixture Material: Metal / Alabaster	
Lamp Type: LED Input Wattage (W): 24 Total Output Wattage (W): 20.7 Dimming: Non-Dimmable Driver Included: Yes Driver Location: Integrated Driver Type: Constant Current - 120Vac Driver Class: Class 2 Input Voltage (V): 120 - 277 Constant Current (MA): 500 Upon Request: 0-10Vdc dimming / Phase dimming 120Vac / Non-	Cable Details: Cable length 2000mm / 79"	
Input Wattage (W): 24 Total Output Wattage (W): 20.7 Dimming: Non-Dimmable Driver Included: Yes Driver Location: Integrated Driver Type: Constant Current - 120Vac Driver Class: Class 2 Input Voltage (V): 120 - 277 Constant Current (MA): 500 Upon Request: 0-10Vdc dimming / Phase dimming 120Vac / Non-	ELECTRICAL	
Total Output Wattage (W): 20.7 Dimming: Non-Dimmable Driver Included: Yes Driver Location: Integrated Driver Type: Constant Current - 120Vac Driver Class: Class 2 Input Voltage (V): 120 - 277 Constant Current (MA): 500 Upon Request: 0-10Vdc dimming / Phase dimming 120Vac / Non-	Lamp Type: LED	
Dimming: Non-Dimmable Driver Included: Yes Driver Location: Integrated Driver Type: Constant Current - 120Vac Driver Class: Class 2 Input Voltage (V): 120 - 277 Constant Current (MA): 500 Upon Request: 0-10Vdc dimming / Phase dimming 120Vac / Non-	Input Wattage (W): 24	
Driver Included: Yes Driver Location: Integrated Driver Type: Constant Current - 120Vac Driver Class: Class 2 Input Voltage (V): 120 - 277 Constant Current (MA): 500 Upon Request: 0-10Vdc dimming / Phase dimming 120Vac / Non-	Total Output Wattage (W): 20.7	
Driver Location: Integrated Driver Type: Constant Current - 120Vac Driver Class: Class 2 Input Voltage (V): 120 - 277 Constant Current (MA): 500 Upon Request: 0-10Vdc dimming / Phase dimming 120Vac / Non-	Dimming: Non-Dimmable	
Driver Type: Constant Current - 120Vac Driver Class: Class 2 Input Voltage (V): 120 - 277 Constant Current (MA): 500 Upon Request: 0-10Vdc dimming / Phase dimming 120Vac / Non-	Driver Included: Yes	
Driver Class: Class 2 Input Voltage (V): 120 - 277 Constant Current (MA): 500 Upon Request: 0-10Vdc dimming / Phase dimming 120Vac / Non-	Driver Location: Integrated	
Input Voltage (V): 120 - 277 Constant Current (MA): 500 Upon Request: 0-10Vdc dimming / Phase dimming 120Vac / Non-	Driver Type: Constant Current - 120Vac	
Constant Current (MA): 500 Upon Request: 0-10Vdc dimming / Phase dimming 120Vac / Non-	Driver Class: Class 2	
Upon Request: 0-10Vdc dimming / Phase dimming 120Vac / Non-	Input Voltage (V): 120 - 277	
	Constant Current (MA): 500	
LED	LED	

#### LEI

Color Temperature (°K): 2700	
Nominal Lumen (lm): 1850	
CRI: >85 CRI	
Lamp Life (hrs): 50000	

#### OPTICAL

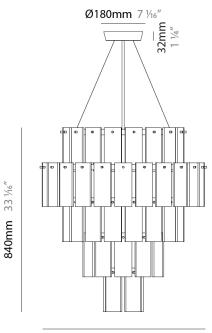
#### RATINGS AND CERTIFICATIONS

Certified By: Certified for North American Standards	
IP rating: IP20	

-----

DATE			
QUANTITY			
SPECIFIER			
TYPE			
PROJECT			





Ø760mm 29 15/16"

Zaneen Group Inc. © 2024, T 1800-388-3382, F 416-247-9319, www.zaneen.com

Available for International specifications by adding 'INT' at the end of the existing Model #. For assistance on 'custom' specifications, contact zteam@zaneen.com.

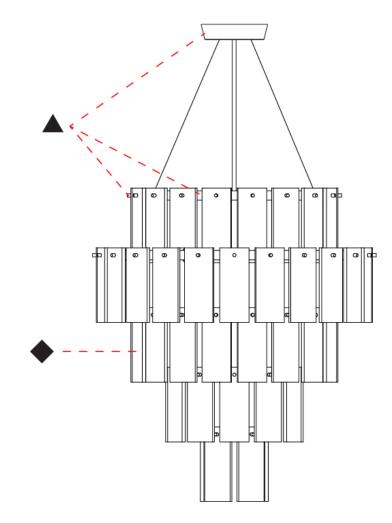


**QUARZ SUSPENSION** 

D51054-

PROJECT

PROJECT			
ТҮРЕ			
SPECIFIER			
QUANTITY			
DATE			



Zaneen Group Inc. © 2024, T 1800-388-3382, F 416-247-9319, www.zaneen.com

Available for International specifications by adding 'INT' at the end of the existing Model #. For assistance on 'custom' specifications, contact zteam@zaneen.com.

## **ZANEEN**<sub>®</sub>

\_

### **QUARZ PORTABLE**

#### D54054-

base number	Finish	Finish
	Options	Options

1. To build a product code in our configurator select the specify button on the base model # product page

2. To build a manual product code on this datasheet choose from the options listed below in blue font and add the suffix to the base model #

#### GENERAL

Series: Quarz
Brand: Fambuena
Division: Design
Mounting Type: Portable
Mounting Location: Table
Subcategory: Table
PHYSICAL
Shape: Abstract
Diameter (mm): 350
Diameter (in): 13 <sup>1</sup> / <sub>4</sub>
Height (mm): 780
Height (in): 30 $\frac{3}{4}$
Light Distribution: Direct
Fixture Finish: WHA / OAK / DOW
Holder Finish: BRA / PWT
Fixture Material: Metal / Wood
ELECTRICAL
Number of Lamps: 1
Lamp Type: LED Retrofit
Lamp Shape: A19

Lamp Shape: A19	
Bulb Included: Bulb Not Included	
Max. Wattage Per Lamp (W): 11	
Lamp Base: E26	
Input Voltage (V): 120	
Upon Request: 277Vac / GU24	

#### LED

#### OPTICAL

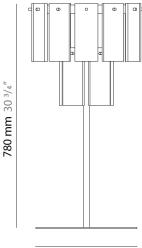
#### RATINGS AND CERTIFICATIONS

Certified By: Certified for North American Standards	
IP rating: IP20	



PRO	JECT				
TYPI	E				
SPE	CIFIER				
QUA	NTITY				
DAT	E				





Ø350 mm 13 3/4"

Zaneen Group Inc. © 2024, T 1800-388-3382, F 416-247-9319, www.zaneen.com

Available for International specifications by adding 'INT' at the end of the existing Model #. For assistance on 'custom' specifications, contact zteam@zaneen.com.

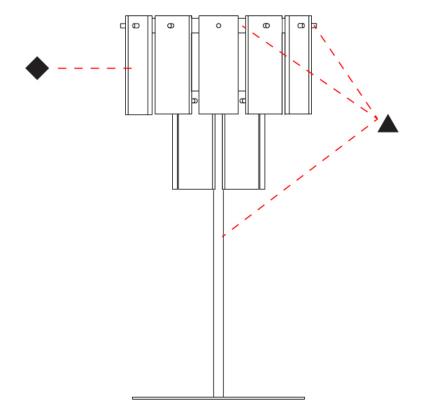


**QUARZ PORTABLE** 

D54054-

-----

PRUJECT	
ТҮРЕ	
SPECIFIER	
QUANTITY	
DATE	



Zaneen Group Inc. © 2024, T 1800-388-3382, F 416-247-9319, www.zaneen.com

\_

## QUARZ PORTABLE

#### D54055-

base number	Finish	Finish
	Options	Options

1.To build a product code in our configurator select the specify button on the base model # product page

2. To build a manual product code on this datasheet choose from the options listed below in blue font and add the suffix to the base model #

#### GENERAL

Series: Quarz
Brand: Fambuena
Division: Design
Mounting Type: Portable
Mounting Location: Floor
Subcategory: Floor
PHYSICAL
Shape: Abstract
Diameter (mm): 480
Diameter (in): 19
Height (mm): 1850
Height (in): 73
Light Distribution: Direct
Fixture Finish: WHA / OAK / DOW
Holder Finish: BRA / PWT
Fixture Material: Metal / Wood
ELECTRICAL
Number of Lamps: 1
Lamp Type: LED Retrofit
Lamp Shape: A19


Bulb Included: Bulb Not Included	
Max. Wattage Per Lamp (W): 11	
Lamp Base: E26	
Input Voltage (V): 120	
Upon Request: 277Vac / GU24	

#### LED

OPTICAL

#### RATINGS AND CERTIFICATIONS

Certified By: Certified for North American Standards







Zaneen Group Inc. © 2024, T 1800-388-3382, F 416-247-9319, www.zaneen.com

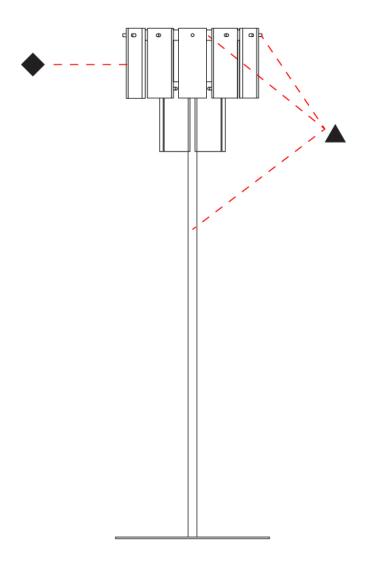
Available for International specifications by adding 'INT' at the end of the existing Model #. For assistance on 'custom' specifications, contact zteam@zaneen.com.



QUARZ PORTABLE

D54055-

PROJECT			
TYPE			
SPECIFIER			
QUANTITY			
DATE			



Zaneen Group Inc. © 2024, T 1800-388-3382, F 416-247-9319, www.zaneen.com

## QUARZ PORTABLE

#### D54055-: D54055-BRA-WHA

base number

-	
Finish	Finish
Options	Options

1. To build a product code in our configurator select the specify button on the base model # product page

2. To build a manual product code on this datasheet choose from the options listed below in blue font and add the suffix to the base model #

#### GENERAL

Series: Quarz
Brand: Fambuena
Division: Design
Mounting Type: Portable
Mounting Location: Floor
Subcategory: Floor
PHYSICAL
Shape: Abstract
Diameter (mm): 480
Diameter (in): 19
Height (mm): 1850
Height (in): 73
Light Distribution: Direct
Fixture Material: Metal
ELECTRICAL
Number of Lamps: 1

Lamp Type: LED Retrofit
Lamp Shape: A19
Bulb Included: Bulb Not Included
Max. Wattage Per Lamp (W): 11 / 20
Lamp Base: E26
Input Voltage (V): 120

#### LED

OPTICAL

#### RATINGS AND CERTIFICATIONS

Certified By: Certified for North American Standards	
IP rating: IP20	

DATE			
QUANTITY			
SPECIFIER			
TYPE			
PROJECT			





Zaneen Group Inc. © 2024, T 1800-388-3382, F 416-247-9319, www.zaneen.com

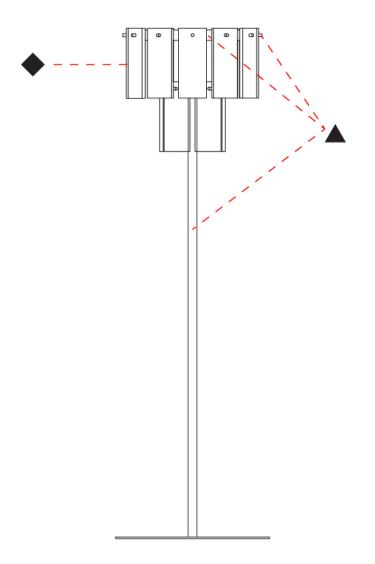


## QUARZ PORTABLE

D54055-: D54055-BRA-WHA

PROJECT

PROJECT			
ТҮРЕ			
SPECIFIER			
QUANTITY			
DATE			



Zaneen Group Inc. © 2024, T 1800-388-3382, F 416-247-9319, www.zaneen.com

Available for International specifications by adding 'INT' at the end of the existing Model #. For assistance on 'custom' specifications, contact zteam@zaneen.com.




## QUARZ COLOR FINISH CHART

PROJECT	
ТҮРЕ	
SPECIFIER	
QUANTITY	
DATE	

#### **Fixture Finish**







#### **Holder Finish**



Pewter - PWT



Digital: Not all screens are calibrated the same, and therefore, colors will appear differently between screens. Physical: When texture is involved, there will be variations in color, character and tone within a product series and between product families.

Zaneen Group Inc. © 2024, T 1800-388-3382, F 416-247-9319, www.zaneen.com

### QUARZ

1

1

Î

->

 $\mathbb{Y}$ 

Ä

Y

Ă

9

5

d

(++) M

Î

€

T

У

2

0

2

LEGEND

PROJECT

TYPE

SPECIFIER QUANTITY

DATE

#### special LED (upon request) RGB, RGBW, tunable, gold+, meat+, art+, fashion+ floor-mounted Y pivotable 0 wall and ceiling: recessed and surface mounted rotating warm dim / natural dimming LED Œ illuminate tilted ceiling-mounted and wall-mounted rechargeable battery powered Ø Ţ wall-mounted color of suspension cable fixture with natural vivid LED (upon request) 1 omni-directional light distribution 1 CRI length of suspension cable color rendering index direct light distribution Δ reflector degree selection °K color temperature direct/indirect light distribution s s super spot LM) lumen (luminous flux) Å LM indirect light distribution lens efficacy (lumens per watt) asymmetric light distribution Q UGR Unified Glare Rating (UGR) range from 5-40 lens pack 0 ÷ marine grade (AISI 316 stainless steel) aura light distribution shine ring round wall or ceiling cut-out lacksquareintegrated shine ring with diffuser 1 walk on square wall or ceiling cut-out ĥ free individual colors 01-29 . drive on individual colors: 00 (free of charge), 01-25 (extra Ċ DSC the supplied jig specifies the cutout dimensions Dark Sky Compliance charge) Americans with Disabilities Act (less than 4" off the wall located between 27"-84" from floor) minimum distance (meters) lamp - object luminaire part to be colored (F1) Ġ • recessed depth luminaire part to be colored (F2) lamp protected against explosion blown glass using traditional methods by master ceiling thickness in mm luminaire part to be colored (F3) A glass blower ceiling thickness selection luminaire part to be colored (F4) 1) acoustic material dimmable DP (phase), DV (0-10V), DD (dali), DS (step-dim) luminaire part to be colored (F5) protection class I, protection insulation included or excluded LED driver/transformer/ control gear color of 3-circuit adaptor protection class II, protection insulation $\odot$ indirect diffuser 1 separately switchable ETL Certified to UL and CSA Standards

### **IP RATING**

sensor

remote control

available upon request

IP20	protected against ingress of solid bodies greater than 12.5mm (finger)
IP33	protected against ingress of solid bodies greater than 2.5mm protected against sprays of water up to 60 degrees from the vertical (rain)
1940	protected against ingress of solid bodies greater than 1mm (wire) no protection against the ingress of moisture
IP43	protected against ingress of solid bodies greater than 1mm (wire) protected against sprays of water up to 60 degrees from the vertical (rain)
IP44	protected against ingress of solid bodies greater than 1mm (wire) protected against water splashed from all directions
IP54	protected against limited ingress of dust (wet rooms/covered outdoor areas) protected against water splashed from all directions
1965	protected against ingress of dust protected against jets of water
1966	protected against ingress of dust protected against powerful jets of water or heavy seas
IP67	protected against ingress of dust protected against immersion of water between 15cm - 1m for 30 minutes
IP68	protected against ingress of dust protected against immersion of water under pressure for long periods

### **IK RATING**

6

SP

(Z)

КО1	protected against 0.14 joules impact (equivalent to 0.25kg mass dropped from 56mm above the surface)
IK02	protected against 0.2 joules impact (equivalent to 0.25kg mass dropped from 80mm above the surface)
КОЗ	protected against 0.35 joules impact (equivalent to 0.25kg mass dropped from 140mm above the surface)
IK04	protected against 0.5 joules impact (equivalent to 0.25kg mass dropped from 200mm above the surface)
КО5	protected against 0.7 joules impact (equivalent to 0.25kg mass dropped from 280mm above the surface)
КОб	protected against 1 joules impact (equivalent to 0.25kg mass dropped from 400mm above the surface)
IK07	protected against 2 joules impact (equivalent to 0.5kg mass dropped from 400mm above the surface)
КОВ	protected against 5 joules impact (equivalent to 1.7kg mass dropped from 300mm above the surface)
1609	protected against 10 joules impact (equivalent to 5.0kg mass dropped from 200mm above the surface)
IK10	protected against 20 joules impact (equivalent to 5.0kg mass dropped from 400mm above the surface)

UL Certified to UL and CSA Standards

CSA Certified to UL and CSA Standards

Certified for North American Standards

Zaneen Group Inc. © 2024, T 1800-388-3382, F 416-247-9319, www.zaneen.com

Available for International specifications by adding 'INT' at the end of the existing Model #. For assistance on 'custom' specifications, contact zteam@zaneen.com.

D

0

U

direct diffuser

accessory

ball-proof (upon request)