

D51051-

base number

Options

Options

1.To build a product code in our configurator select the specify button on the base model # product page

2. To build a manual product code on this datasheet choose from the options listed below in blue font and add the suffix to the base model #

GENERAL	
Series: Quarz	
Brand: Fambuena	
Division: Design	
Mounting Type: Suspension	
Mounting Location: Ceiling	
Subcategory: Pendant	

Subcategory: Pendant PHYSICAL Shape: Abstract Diameter (mm): 570 Diameter (in): 22 7/16 Height (mm): 680 Height (in): 26 3/4 Light Distribution: Direct Fixture Finish: WHA / OAK / DOW Holder Finish: BRA / PWT Fixture Material: Metal / Wood Cable Details: Cable length 2000mm / 79" ELECTRICAL
Shape: Abstract Diameter (mm): 570 Diameter (in): 22 $\frac{7}{1_{16}}$ Height (mm): 680 Height (in): 26 $\frac{3}{4}$ Light Distribution: Direct Fixture Finish: WHA / OAK / DOW Holder Finish: BRA / PWT Fixture Material: Metal / Wood Cable Details: Cable length 2000mm / 79"
Diameter (mm): 570 Diameter (in): 22 $\frac{7}{16}$ Height (mm): 680 Height (in): 26 $\frac{3}{4}$ Light Distribution: Direct Fixture Finish: WHA / OAK / DOW Holder Finish: BRA / PWT Fixture Material: Metal / Wood Cable Details: Cable length 2000mm / 79"
Diameter (in): 22 $\frac{7}{16}$ Height (mm): 680 Height (in): 26 $\frac{3}{4}$ Light Distribution: Direct Fixture Finish: WHA / OAK / DOW Holder Finish: BRA / PWT Fixture Material: Metal / Wood Cable Details: Cable length 2000mm / 79"
Height (mm): 680 Height (in): 26 ¾ Light Distribution: Direct Fixture Finish: WHA / OAK / DOW Holder Finish: BRA / PWT Fixture Material: Metal / Wood Cable Details: Cable length 2000mm / 79"
Height (in): 26 ¾ Light Distribution: Direct Fixture Finish: WHA / OAK / DOW Holder Finish: BRA / PWT Fixture Material: Metal / Wood Cable Details: Cable length 2000mm / 79"
Light Distribution: Direct Fixture Finish: WHA / OAK / DOW Holder Finish: BRA / PWT Fixture Material: Metal / Wood Cable Details: Cable length 2000mm / 79"
Fixture Finish: WHA / OAK / DOW Holder Finish: BRA / PWT Fixture Material: Metal / Wood Cable Details: Cable length 2000mm / 79"
Holder Finish: BRA / PWT Fixture Material: Metal / Wood Cable Details: Cable length 2000mm / 79"
Fixture Material: Metal / Wood Cable Details: Cable length 2000mm / 79"
Cable Details: Cable length 2000mm / 79"
- V
ELECTRICAL


Lamp Type: LED
Input Wattage (W): 24
Total Output Wattage (W): 20.7
Dimming: Non-Dimmable
Driver Included: Yes
Driver Location: Integrated
Driver Type: Constant Current - 120Vac
Driver Class: Class 2
Input Voltage (V): 120 - 277
Constant Current (MA): 500
Upon Request: 0-10Vdc dimming / Phase dimming 120Vac / Non- dimming 120/277Vac

LLV	
Color Temperature (°K): 2700	
Nominal Lumen (lm): 1850	
CRI: >85 CRI	
Lamp Life (hrs): 50000	

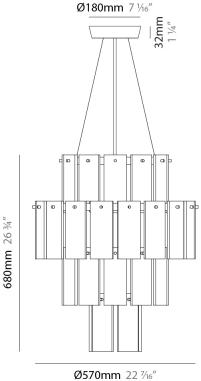
OPTICAL

RATINGS AND CERTIFICATIONS

Certified By: Certified for North American Standards IP rating: IP20











D51051-

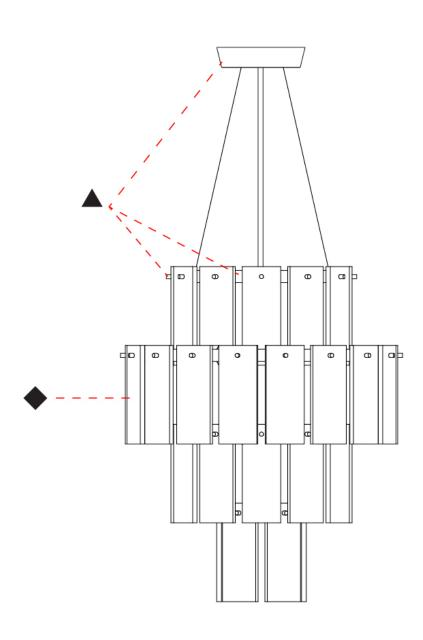
PROJECT

TYPE

SPECIFIER

QUANTITY

DATE







D51054-

base number

Finish Options Finish Options

1.To build a product code in our configurator select the specify button on the base model # product page

2. To build a manual product code on this datasheet choose from the options listed below in blue font and add the suffix to the base model #

GENERAL

GENERAL	
Series: Quarz	
Brand: Fambuena	
Division: Design	
Mounting Type: Suspension	
Mounting Location: Ceiling	
Subcategory: Pendant	

PHYSICAL

Shape: Abstract
Diameter (mm): 760
Diameter (in): 30
Height (mm): 840
Height (in): 33
Light Distribution: Direct
Fixture Finish: WHA / OAK / DOW
Holder Finish: BRA / PWT
Fixture Material: Metal / Alabaster

ELECTRICAL

Cable Details: Cable length 2000mm / 79"

Lamp Type: LED
Input Wattage (W): 24
Total Output Wattage (W): 20.7
Dimming: Non-Dimmable
Driver Included: Yes
Driver Location: Integrated
Driver Type: Constant Current - 120Vac
Driver Class: Class 2
Input Voltage (V): 120 - 277
Constant Current (MA): 500
Upon Request: 0-10Vdc dimming / Phase dimming 120Vac / Non- dimming 120/277Vac

LED

LED	
Color Temperature (°K): 2700	
Nominal Lumen (lm): 1850	
CRI: >85 CRI	
Lamp Life (hrs): 50000	

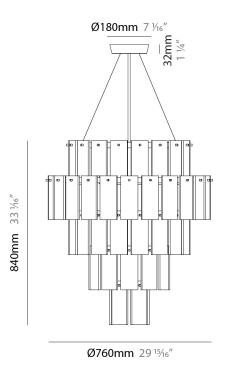
OPTICAL

RATINGS AND CERTIFICATIONS

Certified By: Certified for North American Standards
IP rating: IP20

PROJECT		
TYPE		
SPECIFIER		
QUANTITY		
DATE		



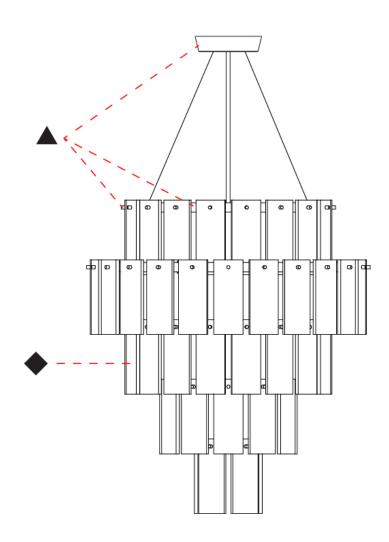






D51054-

PROJECT	
TYPE	_
SPECIFIER	
QUANTITY	
DATE	







D54054-

base number

Options

1.To build a product code in our configurator select the specify button on the base model # product page

2. To build a manual product code on this datasheet choose from the options listed below in blue font and add the suffix to the base model #

GENERAL

	Series: Quarz
	Brand: Fambuena
	Division: Design
	Mounting Type: Portable
	Mounting Location: Table
	Subcategory: Table

Subcategory: Table
PHYSICAL
Shape: Abstract
Diameter (mm): 350
Diameter (in): 13 ½
Height (mm): 780
Height (in): 30 ³ / ₄
Light Distribution: Direct
Fixture Finish: WHA / OAK / DOW
Holder Finish: BRA / PWT
Fixture Material: Metal / Wood

ELECTRICAL
Number of Lamps: 1
Lamp Type: LED Retrofit
Lamp Shape: A19
Bulb Included: Bulb Not Included
Max. Wattage Per Lamp (W): 11
Lamp Base: E26
Input Voltage (V): 120
Upon Request: 277Vac / GU24

LED

OPTICAL

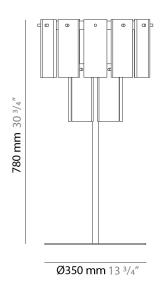
RATINGS AND CERTIFICATIONS

Cer	tified	By: Certified for North American Standards

IP rating: IP20





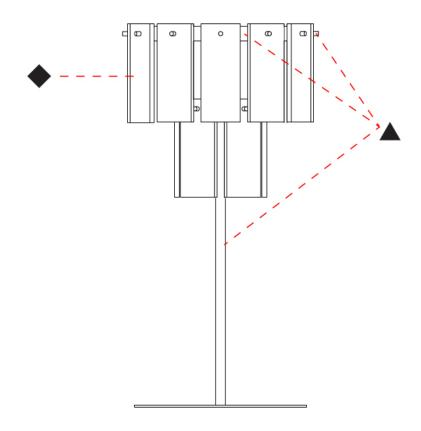






D54054-

PROJECT	
TYPE	_
SPECIFIER	_
QUANTITY	_
DATE	







D54055-

base number Fir

Finish Options Finish Options

1.To build a product code in our configurator select the specify button on the base model # product page

2. To build a manual product code on this datasheet choose from the options listed below in blue font and add the suffix to the base model #

GENERAL

Series: Quarz
Brand: Fambuena
Division: Design
Mounting Type: Portable
Mounting Location: Floor
Subcategory: Floor

oublattego.j.r.too.
PHYSICAL
Shape: Abstract
Diameter (mm): 480
Diameter (in): 19
Height (mm): 1850
Height (in): 73
Light Distribution: Direct
Fixture Finish: WHA / OAK / DOW
Holder Finish: BRA / PWT
Fixture Material: Metal / Wood

ELECTRICAL
Number of Lamps: 1
Lamp Type: LED Retrofit
Lamp Shape: A19
Bulb Included: Bulb Not Included
Max. Wattage Per Lamp (W): 11
Lamp Base: E26
Input Voltage (V): 120
Upon Request: 277Vac / GU24


LED

OPTICAL

RATINGS AND CERTIFICATIONS

 $\underline{\hbox{Certified By: Certified for North American Standards}}$

IP rating: IP20





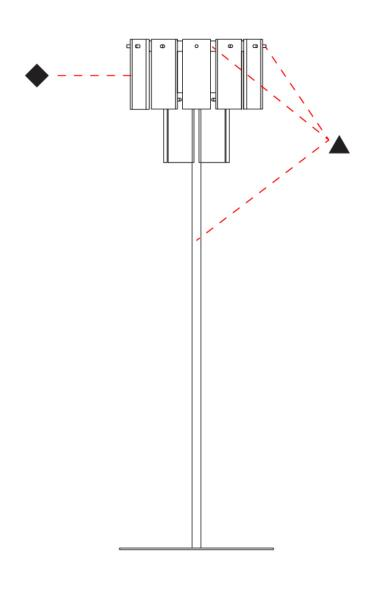






D54055-

PROJECT		
TYPE		
SPECIFIER		
QUANTITY		
DATE		







D54055-: D54055-BRA-WHA

base number

Options

Options

1.To build a product code in our configurator select the specify button on the base model # product page

2. To build a manual product code on this datasheet choose from the options listed below in blue font and add the suffix to the base model #

GENERAL

Series: Quarz	
Brand: Fambuena	
Division: Design	
Mounting Type: Portable	
Mounting Location: Floor	
Subcategory: Floor	

PHYSICAL
Shape: Abstract
Diameter (mm): 480
Diameter (in): 19
Height (mm): 1850
Height (in): 73
Light Distribution: Direct
Fixture Material: Metal

ELECTRICAL	
Number of Lamps: 1	
Lamp Type: LED Retrofit	
Lamp Shape: A19	
Bulb Included: Bulb Not Included	
Max. Wattage Per Lamp (W): 11 / 20	
Lamp Base: E26	
Input Voltage (V): 120	

LED

OPTICAL


RATINGS AND CERTIFICATIONS

Certified By: Certified for North American Standards

IP rating: IP20

PROJECT		
TYPE		
SPECIFIER		
QUANTITY		
DATE		



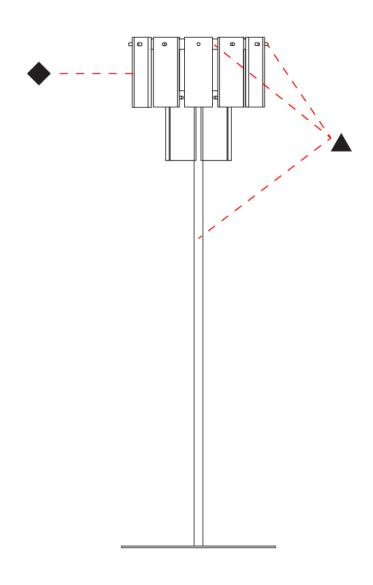






D54055-: D54055-BRA-WHA

PROJECT	
ТУРЕ	
SPECIFIER	
QUANTITY	
DATE	







QUARZ


PROJECT		
TYPE		
SPECIFIER		
QUANTITY		
DATE		

Fixture Finish

White Alabaster - WHA







Holder Finish





Digital: Not all screens are calibrated the same, and therefore, colors will appear differently between screens.

Physical: When texture is involved, there will be variations in color, character and tone within a product series and between product families.





QUARZ

PROJECT
ТҮРЕ
SPECIFIER
QUANTITY
DATE
QUANTITY

LEGEND

=	loor-mounted				
	CALL THE CALL	¥	pivotable	⊛	special LED (upon request) RGB, RGBW, tunable, gold+, meat+, art+, fashion+
× 1	vall and ceiling: recessed and surface mounted	S	rotating	0	warm dim / natural dimming LED
↑ ce	eiling-mounted and wall-mounted	Œ	illuminate tilted	0	rechargeable battery powered
→ w	vall-mounted	I	color of suspension cable	THEO	fixture with natural vivid LED (upon request)
or	omni-directional light distribution	←···	length of suspension cable	CRI	color rendering index
di	lirect light distribution	D	reflector degree selection	(K)	color temperature
di	lirect/indirect light distribution	s s	super spot	(<u>A</u>	lumen (luminous flux)
in	ndirect light distribution	*	lens	₹	efficacy (lumens per watt)
as	symmetric light distribution	8	lens pack	UGR	Unified Glare Rating (UGR) range from 5-40
au	ura light distribution	0	shine ring	€	marine grade (AISI 316 stainless steel)
₯ ro	ound wall or ceiling cut-out	\odot	integrated shine ring with diffuser	3	walk on
Sc	quare wall or ceiling cut-out		free individual colors 01-29	②	drive on
ද ි දු th	he supplied jig specifies the cutout dimensions	C	individual colors: 00 (free of charge), 01-25 (extra charge)	DSC	Dark Sky Compliance
d•₊+ m	ninimum distance (meters) lamp - object	♦	luminaire part to be colored (F1)	Ġ	Americans with Disabilities Act (less than 4" off the wall located between 27"-84" from floor)
<u></u> re	ecessed depth	lack	luminaire part to be colored (F2)		lamp protected against explosion
‡ ce	eiling thickness in mm	•	luminaire part to be colored (F3)		blown glass using traditional methods by master glass blower
1 ce	eiling thickness selection		luminaire part to be colored (F4)		acoustic material
== (st	limmable DP (phase), DV (0-10V), DD (dali), DS step-dim)		luminaire part to be colored (F5)		protection class I, protection insulation
in cc	ncluded or excluded LED driver/transformer/ ontrol gear	•	color of 3-circuit adaptor		protection class II, protection insulation
රි se	eparately switchable	\odot	indirect diffuser		ETL Certified to UL and CSA Standards
•் y se	ensor	0	direct diffuser	շ (Մ) տ	UL Certified to UL and CSA Standards
[re	emote control	0	ball-proof (upon request)	(II)	CSA Certified to UL and CSA Standards
) av	vailable upon request	9	accessory	(\mathbf{Z})	Certified for North American Standards

IP RATING

IP20	protected against ingress of solid bodies greater than 12.5mm (finger)
IP33	protected against ingress of solid bodies greater than 2.5mm protected against sprays of water up to 60 degrees from the vertical (rain)
IP40	protected against ingress of solid bodies greater than 1mm (wire) no protection against the ingress of moisture
IP43	protected against ingress of solid bodies greater than 1mm (wire) protected against sprays of water up to 60 degrees from the vertical (rain)
IP44	protected against ingress of solid bodies greater than 1mm (wire) protected against water splashed from all directions
IP54	protected against limited ingress of dust (wet rooms/covered outdoor areas) protected against water splashed from all directions
IP65	protected against ingress of dust protected against jets of water
IP66	protected against ingress of dust protected against powerful jets of water or heavy seas
IP67	protected against ingress of dust protected against immersion of water between 15cm - 1m for 30 minutes
IP68	protected against ingress of dust protected against immersion of water under pressure for long periods

IK RATING

above the surface)

IK02	above the surface)
IK03	protected against 0.35 joules impact (equivalent to 0.25kg mass dropped from 140mm above the surface)
IK04	protected against 0.5 joules impact (equivalent to 0.25kg mass dropped from 200mm above the surface)
IK05	protected against 0.7 joules impact (equivalent to 0.25kg mass dropped from 280mm above the surface)
1K06	protected against 1 joules impact (equivalent to 0.25kg mass dropped from 400mm above the surface)
IK07	protected against 2 joules impact (equivalent to 0.5kg mass dropped from 400mm above the surface) $$
IK08	protected against 5 joules impact (equivalent to 1.7kg mass dropped from 300mm above the surface)
IK09	protected against 10 joules impact (equivalent to 5.0kg mass dropped from 200mm above the surface)

protected against 20 joules impact (equivalent to 5.0kg mass dropped from 400mm above the surface)

protected against 0.14 joules impact (equivalent to 0.25kg mass dropped from 56mm

protected against 0.2 joules impact (equivalent to 0.25kg mass dropped from 80mm