

D51023-

base number

Finish Options

 $1. To \ build\ a\ product\ code\ in\ our\ configurator\ select\ the\ specify\ button\ on\ the\ base\ model\ \#\ product\ page$

2. To build a manual product code on this datasheet choose from the options listed below in blue font and add the suffix to the base model #

GENERAL

| Series: Rafia | |
|----------------------------|--|
| Brand: Fambuena | |
| Division: Design | |
| Mounting Type: Suspension | |
| Mounting Location: Ceiling | |
| Subcategory: Pendant | |

| Subcategory: Pendant |
|--|
| PHYSICAL |
| Shape: Cylinder |
| Diameter (mm): 200 |
| Diameter (in): 7 1/8 |
| Height (mm): 160 |
| Height (in): 6 ½ |
| Light Distribution: Direct |
| Diffuser: Rope Shade |
| Fixture Finish: BEI / RED / WHI |
| Fixture Material: Fabric Cord |
| Cable Details: Cable length 2000mm / 79" |
| |

| ELECTRICAL |
|----------------------------------|
| Number of Lamps: 1 |
| Lamp Type: LED Retrofit |
| Lamp Shape: A15 |
| Bulb Included: Bulb Not Included |
| Max. Wattage Per Lamp (W): 4 |
| Lamp Base: E26 |
| Input Voltage (V): 120 |
| Upon Request: 277Vac / GU24 |
| opoli Request: 211 Vac / GO24 |

LED


OPTICAL

RATINGS AND CERTIFICATIONS

Certified By: Certified for North American Standards
IP rating: IP20

| PROJECT | | |
|-----------|--|--|
| TYPE | | |
| SPECIFIER | | |
| QUANTITY | | |
| DATE | | |










D51023-

| PROJECT |
|-----------|
| TYPE |
| SPECIFIER |
| QUANTITY |
| DATE |







D51024-

base number

Options

1.To build a product code in our configurator select the specify button on the base model # product page

2. To build a manual product code on this datasheet choose from the options listed below in blue font and add the suffix to the base model #

GENERAL

| Series: Rafia | |
|----------------------------|--|
| Brand: Fambuena | |
| Division: Design | |
| Mounting Type: Suspension | |
| Mounting Location: Ceiling | |
| Subcategory: Pendant | |

PHYSICAL

| Shape: Cylinder |
|---|
| Diameter (mm): 300 |
| Diameter (in): 11 ¹³ / ₁₆ |
| Height (mm): 230 |
| Height (in): 9 ½ |
| Light Distribution: Direct |
| Diffuser: Rope Shade |
| Fixture Finish: BEI / RED / WHI |
| Fixture Material: Fabric Cord |

FI FCTDICAL

| ELECTRICAL |
|----------------------------------|
| Number of Lamps: 1 |
| Lamp Type: LED Retrofit |
| Lamp Shape: A19 |
| Bulb Included: Bulb Not Included |
| Max. Wattage Per Lamp (W): 7 |
| Lamp Base: E26 |
| Input Voltage (V): 120 |
| Upon Request: 277Vac / GU24 |
| |

LED

OPTICAL

RATINGS AND CERTIFICATIONS

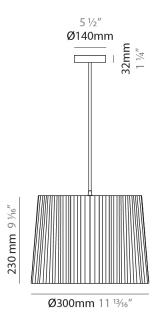
Cable Details: Cable length 2000mm / 79"

Certified By: Certified for North American Standards

IP rating: IP20





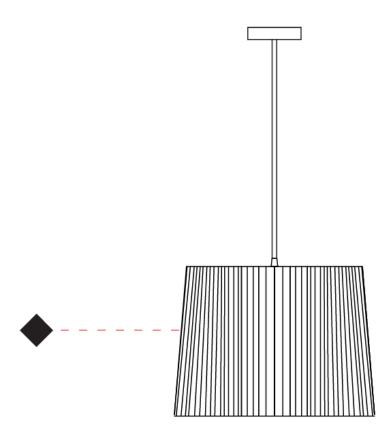






D51024-

| PROJECT |
|-----------|
| ТҮРЕ |
| SPECIFIER |
| QUANTITY |
| DATE |







D51025-

base number

Options

1.To build a product code in our configurator select the specify button on the base model # product page

2. To build a manual product code on this datasheet choose from the options listed below in blue font and add the suffix to the base model #

GENERAL

| Series: Rafia | |
|----------------------------|--|
| Brand: Fambuena | |
| Division: Design | |
| Mounting Type: Suspension | |
| Mounting Location: Ceiling | |
| Subcategory: Pendant | |

PHYSICAL

| Shape: Cylinder |
|---|
| Diameter (mm): 450 |
| Diameter (in): 17 ¹¹ / ₁₆ |
| Height (mm): 340 |
| Height (in): 13 3/8 |
| Light Distribution: Direct |
| Diffuser: Rope Shade |
| Fixture Finish: BEI / RED / WHI |
| Fixture Material: Fabric Cord |
| Cable Details: Cable length 2000mm / 79" |

ELECTRICAL

| ELECTRICAL |
|----------------------------------|
| Number of Lamps: 1 |
| Lamp Type: LED Retrofit |
| Lamp Shape: A19 |
| Bulb Included: Bulb Not Included |
| Max. Wattage Per Lamp (W): 11 |
| Lamp Base: E26 |
| Input Voltage (V): 120 |
| Upon Request: 277Vac / GU24 |

LED

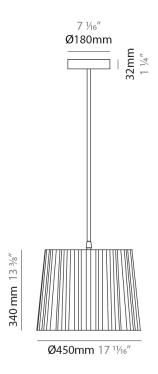
OPTICAL

RATINGS AND CERTIFICATIONS

| Certified By: | : Certified for North American Standards |
|----------------|--|
| IP rating: IP2 | 20 |

| PROJECT | | |
|-----------|--|--|
| TYPE | | |
| SPECIFIER | | |
| QUANTITY | | |
| DATE | | |



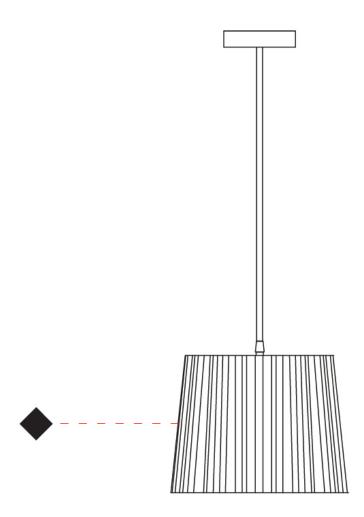






D51025-

| ROJECT | |
|----------|--|
| YPE | |
| PECIFIER | |
| UANTITY | |
| ATE | |







D51026-

base number

Finish Options

1. To build a product code in our configurator select the specify button on the base model # product page

2. To build a manual product code on this datasheet choose from the options listed below in blue font and add the suffix to the base model #

GENERAL

| Series: Rafia | |
|----------------------------|--|
| Brand: Fambuena | |
| Division: Design | |
| Mounting Type: Suspension | |
| Mounting Location: Ceiling | |
| Subcategory: Pendant | |

PHYSICAL

| Shape: Cylinder |
|---|
| Diameter (mm): 580 |
| Diameter (in): 22 ¹³ / ₁₆ |
| Height (mm): 450 |
| Height (in): 17 11/16 |
| Light Distribution: Direct |
| Diffuser: Rope Shade |
| Fixture Finish: BEI / RED / WHI |
| Fixture Material: Fabric Cord |
| Cable Details: Cable length 2000mm / 79" |
| |

FI FCTDICAL

| ELECTRICAL |
|----------------------------------|
| Number of Lamps: 1 |
| Lamp Type: LED Retrofit |
| Lamp Shape: A19 |
| Bulb Included: Bulb Not Included |
| Max. Wattage Per Lamp (W): 12 |
| Lamp Base: E26 |
| Input Voltage (V): 120 |
| Upon Request: 277Vac / GU24 |
| |

LED


OPTICAL

RATINGS AND CERTIFICATIONS

Certified By: Certified for North American Standards
IP rating: IP20

PROJECT
TYPE
SPECIFIER
QUANTITY
DATE



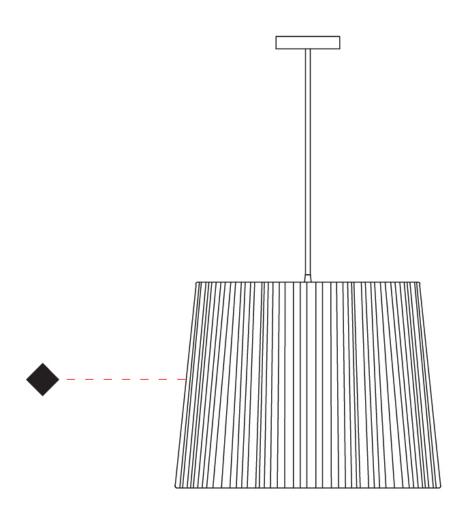






D51026-

| PROJECT |
|-----------|
| TYPE |
| SPECIFIER |
| QUANTITY |
| DATE |








RAFIA

| PROJECT | | |
|-----------|--|--|
| TYPE | | |
| SPECIFIER | | |
| QUANTITY | | |
| DATE | | |

Fixture Finish







Digital: Not all screens are calibrated the same, and therefore, colors will appear differently between screens. **Physical:** When texture is involved, there will be variations in color, character and tone within a product series and between product families.





RAFIA

LEGEND

| П | | _ | | | special LED (upon request) RGR_RGRW_tunable |
|---------------|--|-----------|--|--------------|--|
| | floor-mounted | ¥ | pivotable | ⊛ | special LED (upon request) RGB, RGBW, tunable, gold+, meat+, art+, fashion+ |
| 7 | wall and ceiling: recessed and surface mounted | S | rotating | 0 | warm dim / natural dimming LED |
| \uparrow | ceiling-mounted and wall-mounted | Œ | illuminate tilted | 0 | rechargeable battery powered |
| \rightarrow | wall-mounted | I | color of suspension cable | THESE | fixture with natural vivid LED (upon request) |
| Y | omni-directional light distribution | ↓ | length of suspension cable | CRI | color rendering index |
| | direct light distribution | | reflector degree selection | (K) | color temperature |
| X | direct/indirect light distribution | s s | super spot | (LM) | lumen (luminous flux) |
| Y | indirect light distribution | * | lens | ₩ <u></u> | efficacy (lumens per watt) |
| | asymmetric light distribution | \otimes | lens pack | UGR | Unified Glare Rating (UGR) range from 5-40 |
| X | aura light distribution | 0 | shine ring | * | marine grade (AISI 316 stainless steel) |
| R | round wall or ceiling cut-out | 0 | integrated shine ring with diffuser | 3 | walk on |
| 7 | square wall or ceiling cut-out | | free individual colors 01-29 | ② | drive on |
| 4 | the supplied jig specifies the cutout dimensions | Ĉ | individual colors: 00 (free of charge), 01-25 (extra charge) | DSC | Dark Sky Compliance |
| □+, + | minimum distance (meters) lamp - object | • | luminaire part to be colored (F1) | Ġ | Americans with Disabilities Act (less than 4" off the wall located between 27"-84" from floor) |
| $\hat{\pm}$ | recessed depth | lack | luminaire part to be colored (F2) | | lamp protected against explosion |
| | ceiling thickness in mm | | luminaire part to be colored (F3) | | blown glass using traditional methods by master glass blower |
| 1 | ceiling thickness selection | | luminaire part to be colored (F4) | ♦ ® | acoustic material |
| | dimmable DP (phase), DV (0-10V), DD (dali), DS (step-dim) | • | luminaire part to be colored (F5) | | protection class I, protection insulation |
| ₹ | included or excluded LED driver/transformer/ control gear | • | color of 3-circuit adaptor | | protection class II, protection insulation |
| 8 | separately switchable | \odot | indirect diffuser | . (1) | ETL Certified to UL and CSA Standards |
| 9 | sensor | O | direct diffuser | ։ (Մ) ու | UL Certified to UL and CSA Standards |
| | remote control | 1 | ball-proof (upon request) | (1) | CSA Certified to UL and CSA Standards |
| 9 | available upon request | 0 | accessory | (Z) | Certified for North American Standards |

IP RATING

| IP20 | protected against ingress of solid bodies greater than 12.5mm (finger) |
|------|--|
| IP33 | protected against ingress of solid bodies greater than 2.5mm protected against sprays of water up to 60 degrees from the vertical (rain) |
| IP40 | protected against ingress of solid bodies greater than 1mm (wire) no protection against the ingress of moisture |
| IP43 | protected against ingress of solid bodies greater than 1mm (wire) protected against sprays of water up to 60 degrees from the vertical (rain) |
| IP44 | protected against ingress of solid bodies greater than 1mm (wire) protected against water splashed from all directions |
| IP54 | protected against limited ingress of dust (wet rooms/covered outdoor areas) protected against water splashed from all directions |
| IP65 | protected against ingress of dust protected against jets of water |
| IP66 | protected against ingress of dust protected against powerful jets of water or heavy seas |
| IP67 | protected against ingress of dust protected against immersion of water between 15cm - 1m for 30 minutes |
| IP68 | protected against ingress of dust protected against immersion of water under pressure for long periods |

IK RATING

above the surface)

| | anaphotic (in the College of the Col |
|------|--|
| IK02 | protected against 0.2 joules impact (equivalent to 0.25kg mass dropped from 80mm above the surface) |
| ІКОЗ | protected against 0.35 joules impact (equivalent to 0.25kg mass dropped from 140mm above the surface) |
| IK04 | protected against 0.5 joules impact (equivalent to 0.25kg mass dropped from 200mm above the surface) |
| IK05 | protected against 0.7 joules impact (equivalent to 0.25kg mass dropped from 280mm above the surface) |
| IK06 | protected against 1 joules impact (equivalent to 0.25kg mass dropped from 400mm above the surface) |
| IK07 | protected against 2 joules impact (equivalent to 0.5kg mass dropped from 400mm above the surface) $$ |
| IKOB | protected against 5 joules impact (equivalent to 1.7kg mass dropped from 300mm above the surface) $$ |
| IK09 | protected against 10 joules impact (equivalent to 5.0kg mass dropped from 200mm above the surface) |

protected against 20 joules impact (equivalent to 5.0kg mass dropped from 400mm above the surface)

protected against 0.14 joules impact (equivalent to 0.25kg mass dropped from 56mm