RALPH SUSPENSION

E81395

base number

1.To build a product code in our configurator select the specify button on the base model # product page

 ${\it 2. To build a manual product code on this datasheet choose from the}\\$ options listed below in blue font and add the suffix to the base model #

GENERAL

GENERAL
Series: Ralph
Brand: Panzeri
Division: Exterior
Mounting Type: Suspension
Mounting Location: Ceiling
Subcategory: Pendant

Mounting Type: Suspe	nsion
Mounting Location: Ce	iling
Subcategory: Pendant	
PHYSICAL	
Shape: Dome	
Diameter (mm): 350	
Diameter (in): 13 ¾	
Height (mm): 250	
Height (in): 9 13/16	
Max. Overall Height (m	m): 2250
Max. Overall Height (in): 88 %
Light Distribution: Dov	vnlight
Weight (kg): 2.4850	
Weight (lbs): 5.48	
Diffuser: Metallized Bro	own Synthetic Rattan and Clear PMMA
Fixture Finish: MEB	
Fixture Material: Synth	etic Rattan
Cable Details: 4500mm with plug.	n / 177 3/16" Orange polyurethane power cable

with plug.
ELECTRICAL
Number of Lamps: 1
Lamp Type: LED Retrofit
Lamp Shape: A19
Bulb Included: Bulb Not Included
Total Output Wattage (W): 7
Max. Wattage Per Lamp (W): 7
Lamp Base: E26
Input Voltage (V): 120
LED


LED

OPTICAL

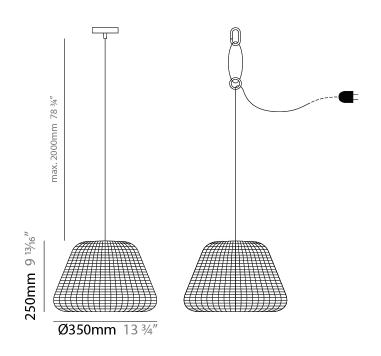
RATINGS AND CERTIFICATIONS

Certified By: CSA Certified to UL and CSA Standards

IP rating: IP65









ZANEEN_®

RALPH SUSPENSION

E81396

base number

1.To build a product code in our configurator select the specify button on the base model # product page

2. To build a manual product code on this datasheet choose from the options listed below in blue font and add the suffix to the base model #

GENERAL

GENERAL
Series: Ralph
Brand: Panzeri
Division: Exterior
Mounting Type: Suspension
Mounting Location: Ceiling
Subcategory: Pendant

Mounting Type: Suspension
Mounting Location: Ceiling
Subcategory: Pendant
PHYSICAL
Shape: Dome
Diameter (mm): 500
Diameter (in): 19 11/16
Height (mm): 340
Height (in): 13 ³ / ₈
Max. Overall Height (mm): 2340
Max. Overall Height (in): 92 ½
Light Distribution: Downlight
Weight (kg): 3.6
Weight (lbs): 8
Diffuser: Metallized Brown Synthetic Rattan and Clear PMMA
Fixture Material: Synthetic Rattan
Cable Details: 4500mm / 177 3/16" Orange polyurethane power cable with plug.

ELECTRICAL
Number of Lamps: 1
Lamp Type: LED Retrofit
Lamp Shape: A19
Bulb Included: Bulb Not Included
Total Output Wattage (W): 7
Max. Wattage Per Lamp (W): 7
Lamp Base: E26
Input Voltage (V): 120


LED

OPTICAL

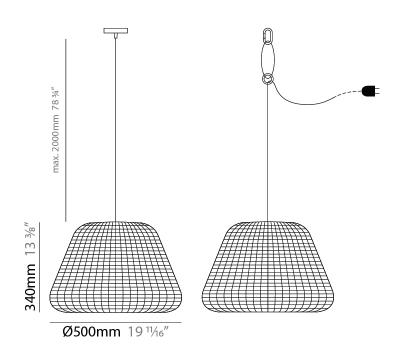
RATINGS AND CERTIFICATIONS

Certified By: CSA Certified to UL and CSA Standards

IP rating: IP65









RALPH SUSPENSION

E81432

base number

1.To build a product code in our configurator select the specify button on the base model # product page

2. To build a manual product code on this datasheet choose from the options listed below in blue font and add the suffix to the base model #

GENERAL

GENERAL
Series: Ralph
Brand: Panzeri
Division: Exterior
Mounting Type: Suspension
Mounting Location: Ceiling
Subcategory: Pendant


Mounting Location: Ceiling
Subcategory: Pendant
PHYSICAL
Shape: Dome
Diameter (mm): 900
Diameter (in): $35\frac{7}{16}$
Height (mm): 610
Height (in): 24
Max. Overall Height (mm): 2610
Max. Overall Height (in): 102 ¾
Light Distribution: Downlight
Weight (kg): 6.2
Weight (lbs): 13.67
Diffuser: Clear PMMA
Fixture Finish: MEB
Fixture Material: Synthetic Rattan
Cable Details: 2000mm / 78 3/4" Cable and 4500mm / 177 3/16" Orange polyurethane power cable with plug.

ELECTRICAL
Number of Lamps: 1
Lamp Type: LED Retrofit
Lamp Shape: A19
Bulb Included: Bulb Not Included
Total Output Wattage (W): 10
Max. Wattage Per Lamp (W): 10
Lamp Base: E26
Input Voltage (V): 120

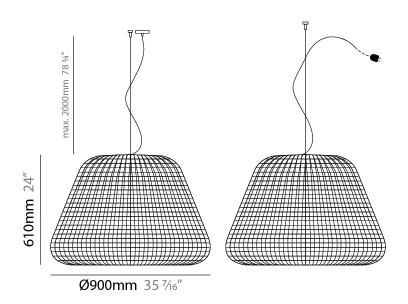
LED

OPTICAL

RATINGS AND CERTIFICATIONS







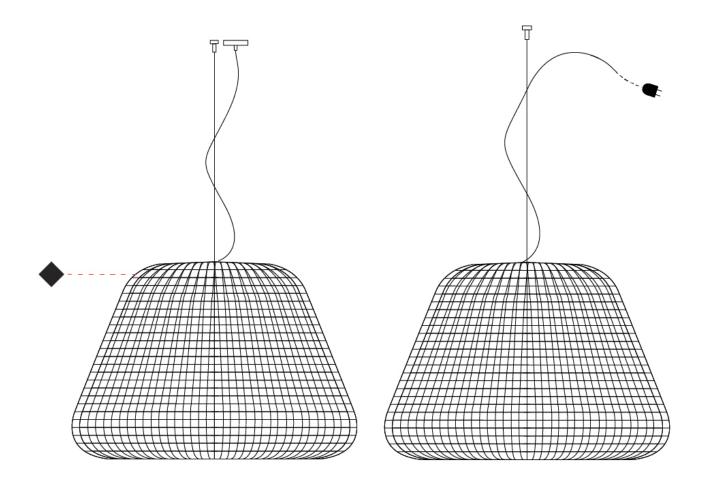




RALPH SUSPENSION

E81432

PROJECT	
TYPE	
SPECIFIER	
QUANTITY	
DATE	





RALPH PORTABLE

E84333

base number

1.To build a product code in our configurator select the specify button on the base model # product page

2. To build a manual product code on this datasheet choose from the options listed below in blue font and add the suffix to the base model #

GENERAL

	GENERAL
	Series: Ralph
	Brand: Panzeri
	Division: Exterior
	Mounting Type: Portable
	Mounting Location: Table
	Subcategory: Ambient

Mounting Location: Table
Subcategory: Ambient
PHYSICAL
Shape: Dome
Diameter (mm): 350
Diameter (in): 13 ³ / ₄
Height (mm): 580
Height (in): 22 ¹³ / ₁₆
Light Distribution: Direct / Indirect
Weight (kg): 3.36
Weight (lbs): 7.40
Diffuser: Metallized Brown Synthetic Rattan and Clear PMMA
Fixture Finish: MEB
Fixture Material: Synthetic Rattan
ELECTRICAL

ELECTRICAL	
Number of Lamps: 1	
Lamp Type: LED Retrofit	
Lamp Shape: A19	
Bulb Included: Bulb Not Included	
Total Output Wattage (W): 7	
Max. Wattage Per Lamp (W): 7	
Lamp Base: E26	
Input Voltage (V): 120Vac Direct Line	

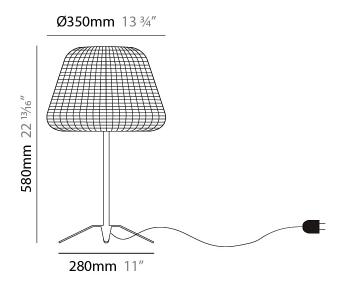
LED

OPTICAL

RATINGS AND CERTIFICATIONS









RALPH PORTABLE

E84334

base number

1.To build a product code in our configurator select the specify button on the base model # product page

2. To build a manual product code on this datasheet choose from the options listed below in blue font and add the suffix to the base model #

GENERAL

GENERAL
Series: Ralph
Brand: Panzeri
Division: Exterior
Mounting Type: Portable
Mounting Location: Floor
Subcategory: Ambient


Mounting Type: Portable
Mounting Location: Floor
Subcategory: Ambient
PHYSICAL
Shape: Dome
Diameter (mm): 350
Diameter (in): 13 ³ / ₄
Height (mm): 1150
Height (in): 45 1/4
Light Distribution: Direct / Indirect
Weight (kg): 3.41
Weight (lbs): 7.51
Diffuser: Metallized Brown Synthetic Rattan and Clear PMMA
Fixture Finish: MEB
Fixture Material: Synthetic Rattan
ELECTRICAL

Tixture Material. Synthetic Nattan
ELECTRICAL
Number of Lamps: 1
Lamp Type: LED Retrofit
Lamp Shape: A19
Bulb Included: Bulb Not Included
Total Output Wattage (W): 7
Max. Wattage Per Lamp (W): 7
Lamp Base: E26
Input Voltage (V): 120Vac Direct Line


LED

OPTICAL

RATINGS AND CERTIFICATIONS









RALPH PORTABLE

E84335

base number

1.To build a product code in our configurator select the specify button on the base model # product page

2. To build a manual product code on this datasheet choose from the $\,$ options listed below in blue font and add the suffix to the base model #

GENERAL
Series: Ralph
Brand: Panzeri
Division: Exterior
Mounting Type: Portable
Mounting Location: Floor
Subcategory: Ambient

Mounting Location: Floor
Subcategory: Ambient
PHYSICAL
Shape: Dome
Diameter (mm): 550
Diameter (in): 21 ½
Height (mm): 1900
Height (in): 74 ¹³ / ₁₆
Light Distribution: Direct / Indirect
Weight (kg): 9.25
Weight (lbs): 20.39
Diffuser: Clear PMMA
Fixture Material: Synthetic Rattan
FLECTRICAL

ELECTRICAL
Number of Lamps: 1
Lamp Type: LED Retrofit
Lamp Shape: A19
Bulb Included: Bulb Not Included
Total Output Wattage (W): 7
Max. Wattage Per Lamp (W): 7
Lamp Base: E26
Input Voltage (V): 120Vac Direct Line

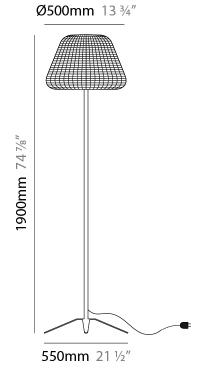
LED

OPTICAL

RATINGS AND CERTIFICATIONS

PROJECT		
TYPE		
SPECIFIER		
QUANTITY		
DATE		







RALPH PORTABLE

E84340

base number

1.To build a product code in our configurator select the specify button on the base model # product page

2. To build a manual product code on this datasheet choose from the options listed below in blue font and add the suffix to the base model #

GENERAL

GENERAL
Series: Ralph
Brand: Panzeri
Division: Exterior
Mounting Type: Portable
Mounting Location: Floor
Subcategory: Ambient


mounting Location. 1 tool
Subcategory: Ambient
PHYSICAL
Shape: Dome
Diameter (mm): 350
Diameter (in): 13 ³ / ₄
Height (mm): 1150
Height (in): 45 1/4
Light Distribution: Direct / Indirect
Weight (kg): 3.84
Weight (lbs): 8.46
Diffuser: Metallized Brown Synthetic Rattan and Clear PMMA
Fixture Finish: MEB
Fixture Material: Synthetic Rattan

ELECTRICAL	
Number of Lamps: 1	
Lamp Type: LED Retrofit	
Lamp Shape: A19	
Bulb Included: Bulb Not Included	
Total Output Wattage (W): 7	
Max. Wattage Per Lamp (W): 7	
Lamp Base: E26	
Input Voltage (V): 120Vac Direct Line	

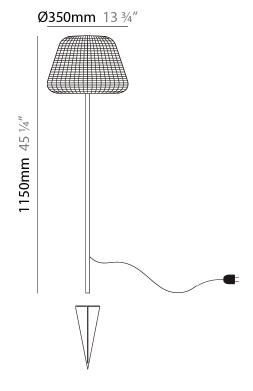
LED

OPTICAL

RATINGS AND CERTIFICATIONS











RALPH

Fixture Finish



Digital: Not all screens are calibrated the same, and therefore, colors will appear differently between screens. **Physical:** When texture is involved, there will be variations in color, character and tone within a product series and between product families.





RALPH

	PROJECT
	TYPE
	SPECIFIER
	QUANTITY
	DATE

LEGEND

<u></u>	floor-mounted	Á	pivotable	*	special LED (upon request) RGB, RGBW, tunable, gold+, meat+, art+, fashion+
7	wall and ceiling: recessed and surface mounted	C	rotating	0	warm dim / natural dimming LED
$\overline{\uparrow}$	ceiling-mounted and wall-mounted	Œ	illuminate tilted	0	rechargeable battery powered
\rightarrow	wall-mounted	I	color of suspension cable	11400	fixture with natural vivid LED (upon request)
Y	omni-directional light distribution	1	length of suspension cable	CRI	color rendering index
Ä	direct light distribution		reflector degree selection	(°K)	color temperature
X	direct/indirect light distribution	s s	super spot	LM	lumen (luminous flux)
M	indirect light distribution	*	lens	₩)	efficacy (lumens per watt)
	asymmetric light distribution	8	lens pack	UGR	Unified Glare Rating (UGR) range from 5-40
	aura light distribution	0	shine ring	*	marine grade (AISI 316 stainless steel)
R	round wall or ceiling cut-out	0	integrated shine ring with diffuser	30	walk on
Z)	square wall or ceiling cut-out		free individual colors 01-29	②	drive on
4	the supplied jig specifies the cutout dimensions	Ĉ	individual colors: 00 (free of charge), 01-25 (extra charge)	OSC	Dark Sky Compliance
Œ≯	minimum distance (meters) lamp - object	•	luminaire part to be colored (F1)	Ġ	Americans with Disabilities Act (less than 4" off the wall located between 27"-84" from floor)
$\hat{\pm}$	recessed depth		luminaire part to be colored (F2)		lamp protected against explosion
	ceiling thickness in mm		luminaire part to be colored (F3)		blown glass using traditional methods by master glass blower
1	ceiling thickness selection		luminaire part to be colored (F4)	4 ⊚	acoustic material
	dimmable DP (phase), DV (0-10V), DD (dali), DS (step-dim)		luminaire part to be colored (F5)		protection class I, protection insulation
₩¤co	included or excluded LED driver/transformer/ control gear		color of 3-circuit adaptor		protection class II, protection insulation
8	separately switchable	\odot	indirect diffuser		ETL Certified to UL and CSA Standards
• <i>y</i>	sensor	O	direct diffuser	շՄՆա	UL Certified to UL and CSA Standards
	remote control	₩	ball-proof (upon request)	® :	CSA Certified to UL and CSA Standards
J	available upon request	O	accessory	(Z)	Certified for North American Standards

IP RATING

IP20	protected against ingress of solid bodies greater than 12.5mm (finger)
IP33	protected against ingress of solid bodies greater than 2.5mm protected against sprays of water up to 60 degrees from the vertical (rain)
IP40	protected against ingress of solid bodies greater than 1mm (wire) no protection against the ingress of moisture
IP43	protected against ingress of solid bodies greater than 1mm (wire) protected against sprays of water up to 60 degrees from the vertical (rain)
IP44	protected against ingress of solid bodies greater than 1mm (wire) protected against water splashed from all directions
IP54	protected against limited ingress of dust (wet rooms/covered outdoor areas) protected against water splashed from all directions
IP65	protected against ingress of dust protected against jets of water
IP66	protected against ingress of dust protected against powerful jets of water or heavy seas
IP67	protected against ingress of dust protected against immersion of water between 15cm - 1m for 30 minutes
IP68	protected against ingress of dust protected against immersion of water under pressure for long periods

IK RATING

above the surface)

	anaphotic (in the College of the Col					
IK02	protected against 0.2 joules impact (equivalent to 0.25kg mass dropped from 80mm above the surface)					
ІКОЗ	protected against 0.35 joules impact (equivalent to 0.25kg mass dropped from 140mm above the surface)					
IK04	protected against 0.5 joules impact (equivalent to 0.25kg mass dropped from 200mm above the surface)					
IK05	protected against 0.7 joules impact (equivalent to 0.25kg mass dropped from 280mm above the surface)					
IK06	protected against 1 joules impact (equivalent to 0.25kg mass dropped from 400mm abouthe surface)					
IK07	protected against 2 joules impact (equivalent to 0.5kg mass dropped from 400mm above the surface) $$					
IKOB	protected against 5 joules impact (equivalent to 1.7kg mass dropped from 300mm above the surface) $$					
IK09	protected against 10 joules impact (equivalent to 5.0kg mass dropped from 200mm above the surface)					

protected against 20 joules impact (equivalent to 5.0kg mass dropped from 400mm above the surface)

protected against 0.14 joules impact (equivalent to 0.25kg mass dropped from 56mm