

# D113000-

base number

(Diamond) (Triangle)

1.To build a product code in our configurator select the specify button on the base model # product page

2. To build a manual product code on this datasheet choose from the options listed below in blue font and add the suffix to the base model #

### GENERAL

Series: Sento
Brand: Ole
Division: Design
Mounting Type: Surface
Mounting Location: Wall
Subcategory: Ambient

Division: Design
Mounting Type: Surface
Mounting Location: Wall
Subcategory: Ambient
PHYSICAL
Shape: Drum
Diameter (mm): 220
Diameter (in): 8 11/16
Height (mm): 140
Depth (mm): 200
Height (in): $5\frac{1}{2}$
Depth (in): 7 1/8
Max. Overall Height (mm): 154
Max. Overall Height (in): 6 1/16
Light Distribution: Direct
Diffuser: Acrylic - Opal
Fixture Finish: WHI / MBK / BEI/ MSA / OGR / MWH
Holder Finish: WHI / MBK
Fixture Material: Metal
Cable Details: 2000mm Cable


ELECTRICAL	
Number of Lamps: 1	
Lamp Type: LED Retrofit	
Lamp Shape: MR16	
Bulb Included: Bulb Not Included	
Max. Wattage Per Lamp (W): 5.5	
Lamp Base: GU10	
Input Voltage (V): 120	

### LED

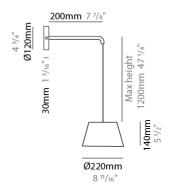
### OPTICAL

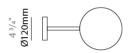
# **RATINGS AND CERTIFICATIONS**

(	Certified By: Certified for North American Standards
ī	P rating: IP20







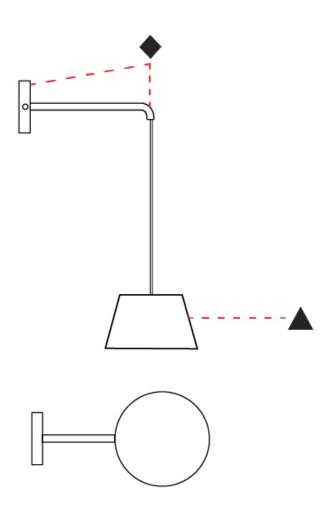






D113000-

PROJECT	
YPE	
SPECIFIER	
QUANTITY	
DATE	





# **ZANEEN**®

# **SENTO SURFACE**

### D113006-

base number

(Diamond) (Triangle)

1.To build a product code in our configurator select the specify button on the base model # product page

2. To build a manual product code on this datasheet choose from the options listed below in blue font and add the suffix to the base model #

### **GENERAL**

Series: Sento	
Brand: Ole	
Division: Design	
Mounting Type: Surface	
Mounting Location: Wall	
Subcategory: Task	

Mounting Type: Surface	
Mounting Location: Wall	
Subcategory: Task	
PHYSICAL	
Shape: Bell	
Diameter (mm): 220	
Diameter (in): 8 11/	

Width (mm): 220 Width (in): 8 11/16

Height (mm): 250 Depth (mm): 800

Height (in): 9 13/16 Depth (in): 31 1/2 Extension (mm): 610

Extension (in): 24 Light Distribution: Direct

Weight (kg): 1.5 Weight (lbs): 3.3

Diffuser: Arylic - Satin Fixture Finish: WHI / MBK / BEI/ MSA / OGR / MWH

Holder Finish: WHI / MBK Fixture Material: Metal Cable Details: 3000mm Cable

Number of Lamps: 1 Lamp Type: LED Retrofit Lamp Shape: MR16 Bulb Included: Bulb Not Included Max. Wattage Per Lamp (W): 7 Lamp Base: GU10	ELECTRICAL	
Lamp Shape: MR16 Bulb Included: Bulb Not Included Max. Wattage Per Lamp (W): 7	Number of Lamps: 1	
Bulb Included: Bulb Not Included  Max. Wattage Per Lamp (W): 7	Lamp Type: LED Retrofit	
Max. Wattage Per Lamp (W): 7	Lamp Shape: MR16	
	Bulb Included: Bulb Not Included	
Lamp Base: GU10	Max. Wattage Per Lamp (W): 7	
	Lamp Base: GU10	
Input Voltage (V): 120	Input Voltage (V): 120	

### LED

### OPTICAL

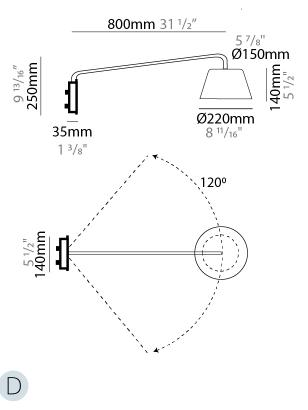
Adjustability: Rotating

### **RATINGS AND CERTIFICATIONS**

Certified By: Certified for North American Standards IP rating: IP20

PROJECT		
TYPE		
SPECIFIER		
QUANTITY		
DATE		

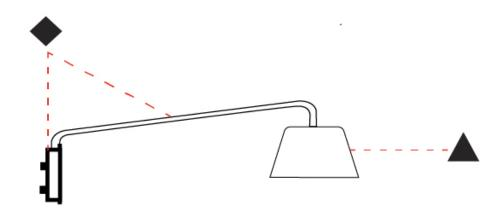


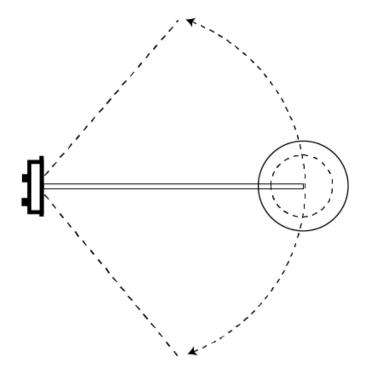




D113006-

PROJECT		
TYPE		
SPECIFIER		
QUANTITY		
DATE		







# **ZANEEN**®

# **SENTO SURFACE**

# D113008-

base number

(Diamond) (Triangle)

1.To build a product code in our configurator select the specify button on the base model # product page

2. To build a manual product code on this datasheet choose from the options listed below in blue font and add the suffix to the base model #

### GENERAL

Series: Sento	
Brand: Ole	
Division: Design	
Mounting Type: Surface	
Mounting Location: Wall	
Subcategory: Task	

Didital otc
Division: Design
Mounting Type: Surface
Mounting Location: Wall
Subcategory: Task
PHYSICAL
Shape: Bell
Diameter (mm): 310
Diameter (in): 12 <sup>3</sup> / <sub>16</sub>
Width (mm): 310
Width (in): 12 <sup>3</sup> / <sub>16</sub>
Height (mm): 250
Depth (mm): 800
Height (in): 9 13/16
Depth (in): 31 ½
Extension (mm): 655
Extension (in): 25 <sup>3</sup> / <sub>4</sub>
Light Distribution: Direct
Weight (kg): 1.7
Weight (lbs): 3.7
Diffuser: Arylic - Satin
Fixture Finish: WHI / MBK / BEI/ MSA / OGR / MWH
Holder Finish: WHI / MBK
Fixture Material: Metal
Cable Details: 3000mm Cable

ELECTRICAL
Number of Lamps: 1
Lamp Type: LED Retrofit
Lamp Shape: A19
Bulb Included: Bulb Not Included
Max. Wattage Per Lamp (W): 7
Lamp Base: E26
Input Voltage (V): 120
Upon Request: 277Vac / GU24

## LED

### OPTICAL

Adjustability: Rotating

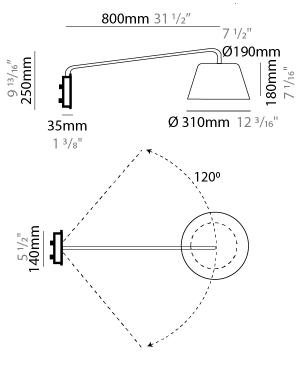
### **RATINGS AND CERTIFICATIONS**

Certified By: Certified for North American Standards

IP rating: IP20

PROJECT	
ТҮРЕ	
SPECIFIER	
QUANTITY	
DATE	



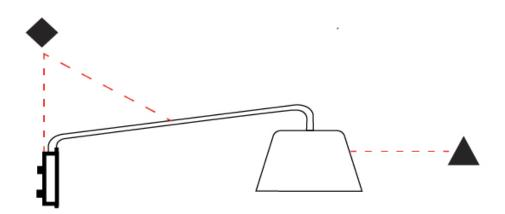


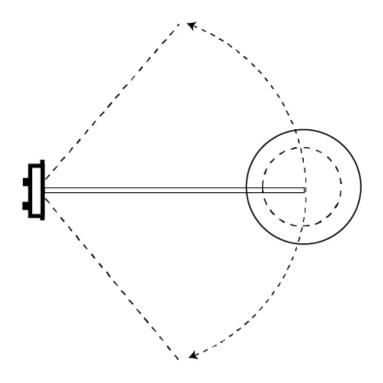




D113008-

PROJECT			
TYPE			
SPECIFIER			
QUANTITY			
DATE			







# **ZANEEN**<sub>®</sub>

# **SENTO SURFACE**

### D113009-

base number

(Diamond) (Triangle)

1.To build a product code in our configurator select the specify button on the base model # product page

2. To build a manual product code on this datasheet choose from the options listed below in blue font and add the suffix to the base model #

### **GENERAL**

Series: Sento	
Brand: Ole	
Division: Design	
Mounting Type: Surface	
Mounting Location: Wall	
Subcategory: Task	

Division. Design	
Mounting Type: Surface	
Mounting Location: Wall	
Subcategory: Task	
PHYSICAL	
Shape: Bell	
Diameter (mm): 220	
Diameter (in): 8 <sup>11</sup> / <sub>16</sub>	
Width (mm): 220	
Width (in): 8 11/16	
Height (mm): 250	
Depth (mm): 500	
Height (in): 9 <sup>13</sup> / <sub>16</sub>	
Depth (in): 19 <sup>11</sup> / <sub>16</sub>	

Extension (mm): 610 Extension (in): 24

Light Distribution: Direct Weight (kg): 1.4

Weight (lbs): 3.1 Diffuser: Arylic - Satin

Fixture Finish: WHI / MBK / BEI/ MSA / OGR / MWH

Holder Finish: WHI / MBK Fixture Material: Metal Cable Details: 3000mm Cable

Number of Lamps: 1 Lamp Type: LED Retrofit Lamp Shape: MR16 Bulb Included: Bulb Not Included Max. Wattage Per Lamp (W): 7 Lamp Base: GU10	ELECTRICAL	
Lamp Shape: MR16 Bulb Included: Bulb Not Included Max. Wattage Per Lamp (W): 7	Number of Lamps: 1	
Bulb Included: Bulb Not Included  Max. Wattage Per Lamp (W): 7	Lamp Type: LED Retrofit	
Max. Wattage Per Lamp (W): 7	Lamp Shape: MR16	
	Bulb Included: Bulb Not Included	
Lamp Base: GU10	Max. Wattage Per Lamp (W): 7	
	Lamp Base: GU10	
Input Voltage (V): 120	Input Voltage (V): 120	

## LED

### OPTICAL

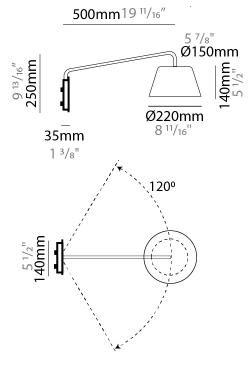
Adjustability: Rotating

### **RATINGS AND CERTIFICATIONS**

Certified By: Certified for North American Standards IP rating: IP20

PROJECT		
TYPE		
SPECIFIER		
QUANTITY		
DATE		



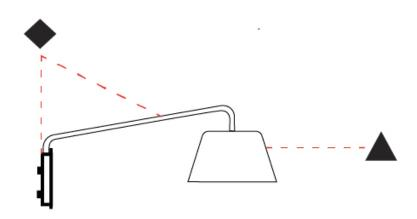


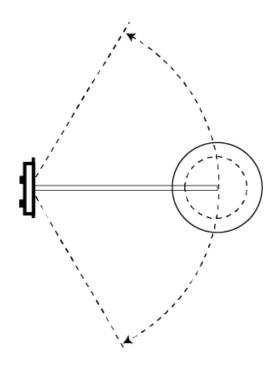




D113009-

PROJECT			
TYPE			
SPECIFIER			
QUANTITY			
DATE			







# **ZANEEN**<sub>®</sub>

# **SENTO SURFACE**

# D113014-

base number

(Diamond) (Triangle)

1.To build a product code in our configurator select the specify button on the base model # product page

2. To build a manual product code on this datasheet choose from the options listed below in blue font and add the suffix to the base model #

### GENERAL

Series: Sento	
Brand: Ole	
Division: Design	
Mounting Type: Surface	
Mounting Location: Wall	
Subcategory: Task	

bianu. Ote
Division: Design
Mounting Type: Surface
Mounting Location: Wall
Subcategory: Task
PHYSICAL
Shape: Bell
Diameter (mm): 310
Diameter (in): 12 <sup>3</sup> / <sub>16</sub>
Width (mm): 310
Width (in): 12 <sup>3</sup> / <sub>16</sub>
Height (mm): 250
Depth (mm): 500
Height (in): 9 <sup>13</sup> / <sub>16</sub>
Depth (in): 19 11/16
Extension (mm): 655
Extension (in): 25 <sup>3</sup> / <sub>4</sub>
Light Distribution: Direct
Weight (kg): 1.5
Weight (lbs): 3.3
Diffuser: Arylic - Satin
Fixture Finish: WHI / MBK / BEI/ MSA / OGR / MWH
Holder Finish: WHI / MBK

Fixture Material: Metal	
ELECTRICAL	
Number of Lamps: 1	
Lamp Type: LED Retrofit	
Lamp Shape: A19	
Bulb Included: Bulb Not Included	
Max. Wattage Per Lamp (W): 7	
Lamp Base: E26	
Input Voltage (V): 120	
Upon Request: 277Vac / GU24	

### LED

### OPTICAL

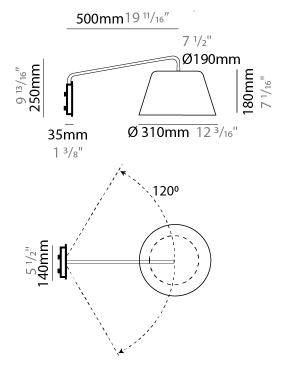
Adjustability: Rotating

# **RATINGS AND CERTIFICATIONS**

Certified By: Certified for North American Standards IP rating: IP20





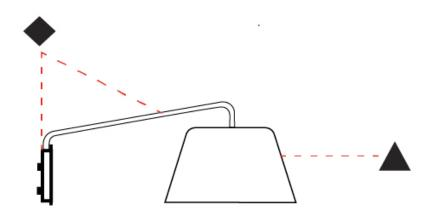


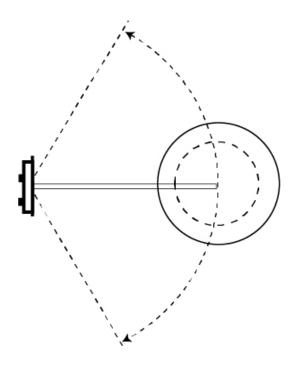




D113014-

PROJECT			
TYPE			
SPECIFIER			
QUANTITY			
DATE			









# **SENTO**

COLOR FINISH CHART

PROJECT
TYPE
SPECIFIER
QUANTITY
DATE

### **Fixture Finish**













# **Holder Finish**





**Digital:** Not all screens are calibrated the same, and therefore, colors will appear differently between screens.

Physical: When texture is involved, there will be variations in color, character and tone within a product series and between product families.





### **COLOR FINISH CHART**

PROJECT TYPE NOTES QUANTITY DATE























OLIVE - OLV Pant. 5625	

**Digital:** Not all screens are calibrated the same, and therefore, colors will appear differently between screens. **Physical:** When texture is involved, there will be variations in color, character and tone within a product series and between product families.



PROJECT	
TYPE	
NOTES	
QUANTITY	
DATE	





PROJECT	
TYPE	
NOTES	
QUANTITY	
DATE	



**Digital:** Not all screens are calibrated the same, and therefore, colors will appear differently between screens.

**Physical:** When texture is involved, there will be variations in color, character and tone within a product series and between product families.



PROJECT		
TYPE		
NOTES		
QUANTITY		
DATE		



**Digital:** Not all screens are calibrated the same, and therefore, colors will appear differently between screens.

**Physical:** When texture is involved, there will be variations in color, character and tone within a product series and between product families.



PROJECT	
TYPE	
NOTES	
QUANTITY	
DATE	











# **SENTO**

PROJECT		
TYPE		
SPECIFIER		
QUANTITY		
DATE		

# **LEGEND**

<u></u>	floor-mounted	¥	pivotable	⊛	special LED (upon request) RGB, RGBW, tunable, gold+, meat+, art+, fashion+
7	wall and ceiling: recessed and surface mounted	S	rotating	0	warm dim / natural dimming LED
$\uparrow$	ceiling-mounted and wall-mounted	Œ	illuminate tilted	0	rechargeable battery powered
$\rightarrow$	wall-mounted	I	color of suspension cable	THESE	fixture with natural vivid LED (upon request)
Y	omni-directional light distribution	<b></b>	length of suspension cable	CRI	color rendering index
À	direct light distribution	Δ	reflector degree selection	(K)	color temperature
X	direct/indirect light distribution	s s	super spot	ĹM	lumen (luminous flux)
Y	indirect light distribution	*	lens	₩	efficacy (lumens per watt)
	asymmetric light distribution	8	lens pack	UGR	Unified Glare Rating (UGR) range from 5-40
A	aura light distribution	0	shine ring	*	marine grade (AISI 316 stainless steel)
R	round wall or ceiling cut-out	0	integrated shine ring with diffuser	3	walk on
Z)	square wall or ceiling cut-out		free individual colors 01-29	<b>②</b>	drive on
4	the supplied jig specifies the cutout dimensions	<u>-</u>	individual colors: 00 (free of charge), 01-25 (extra charge)	DSC	Dark Sky Compliance
<b>□+,</b> +	minimum distance (meters) lamp - object	<b>♦</b>	luminaire part to be colored (F1)	Ġ	Americans with Disabilities Act (less than 4" off the wall located between 27"-84" from floor)
$\hat{\pm}$	recessed depth	lack	luminaire part to be colored (F2)		lamp protected against explosion
<b>1</b>	ceiling thickness in mm		luminaire part to be colored (F3)		blown glass using traditional methods by master glass blower
1	ceiling thickness selection		luminaire part to be colored (F4)	<b>√</b> ⑨	acoustic material
	dimmable DP (phase), DV (0-10V), DD (dali), DS (step-dim)	•	luminaire part to be colored (F5)		protection class I, protection insulation
<u>جه</u>	included or excluded LED driver/transformer/ control gear	•	color of 3-circuit adaptor		protection class II, protection insulation
8	separately switchable	$\odot$	indirect diffuser	. <b>(II</b> )	ETL Certified to UL and CSA Standards
<b>9</b>	sensor	0	direct diffuser	։ (Մ) ու	UL Certified to UL and CSA Standards
	remote control	$\odot$	ball-proof (upon request)	<b>(1)</b>	CSA Certified to UL and CSA Standards
J	available upon request	0	accessory	<b>(Z</b> )	Certified for North American Standards

# **IP RATING**

IP20	protected against ingress of solid bodies greater than 12.5mm (finger)
IP33	protected against ingress of solid bodies greater than 2.5mm protected against sprays of water up to 60 degrees from the vertical (rain)
IP40	protected against ingress of solid bodies greater than 1mm (wire) no protection against the ingress of moisture
IP43	protected against ingress of solid bodies greater than 1mm (wire) protected against sprays of water up to 60 degrees from the vertical (rain)
IP44	protected against ingress of solid bodies greater than 1mm (wire) protected against water splashed from all directions
IP54	protected against limited ingress of dust (wet rooms/covered outdoor areas) protected against water splashed from all directions
IP65	protected against ingress of dust protected against jets of water
IP66	protected against ingress of dust protected against powerful jets of water or heavy seas
IP67	protected against ingress of dust protected against immersion of water between 15cm - 1m for 30 minutes
IP68	protected against ingress of dust protected against immersion of water under pressure for long periods

# **IK RATING**

above the surface)

IK03	protected against 0.35 joules impact (equivalent to 0.25kg mass dropped from 140mm above the surface)
IK04	protected against 0.5 joules impact (equivalent to 0.25kg mass dropped from 200mm above the surface)
IK05	protected against 0.7 joules impact (equivalent to 0.25kg mass dropped from 280mm above the surface)
IKO6	protected against 1 joules impact (equivalent to 0.25kg mass dropped from 400mm above the surface)
IK07	protected against 2 joules impact (equivalent to 0.5kg mass dropped from 400mm above the surface)
IKOB	protected against 5 joules impact (equivalent to 1.7kg mass dropped from 300mm above the surface)
IK09	protected against 10 joules impact (equivalent to 5.0kg mass dropped from 200mm above the surface)
IK10	protected against 20 joules impact (equivalent to 5.0kg mass dropped from 400mm above the surface) $$

protected against 0.14 joules impact (equivalent to 0.25kg mass dropped from 56mm

protected against 0.2 joules impact (equivalent to 0.25kg mass dropped from 80mm above the surface)  $\,$