

SENTO SURFACE

D113006-

base number

(Diamond) (Triangle)

1.To build a product code in our configurator select the specify button on the base model # product page

2. To build a manual product code on this datasheet choose from the options listed below in blue font and add the suffix to the base model #

GENERAL

| Series: Sento | |
|-------------------------|--|
| Brand: Ole | |
| Division: Design | |
| Mounting Type: Surface | |
| Mounting Location: Wall | |
| Subcategory: Task | |

| Mounting Type: Surface |
|--|
| Mounting Location: Wall |
| Subcategory: Task |
| PHYSICAL |
| Shape: Bell |
| Diameter (mm): 220 |
| Diameter (in): 8 11/16 |
| Width (mm): 220 |
| Width (in): 8 11/16 |
| Height (mm): 250 |
| Depth (mm): 800 |
| Height (in): 9 13/16 |
| Depth (in): 31 ½ |
| Extension (mm): 610 |
| Extension (in): 24 |
| Light Distribution: Direct |
| Weight (kg): 1.5 |
| Weight (lbs): 3.3 |
| Diffuser: Arylic - Satin |
| Fixture Finish: WHI / MBK / BEI/ MSA / OGR / MWH |
| Holder Finish: WHI / MBK |
| Fixture Material: Metal |
| |

Cable Details: 3000mm Cable

| ELECTRICAL | |
|----------------------------------|--|
| Number of Lamps: 1 | |
| Lamp Type: LED Retrofit | |
| Lamp Shape: MR16 | |
| Bulb Included: Bulb Not Included | |
| Max. Wattage Per Lamp (W): 7 | |
| Lamp Base: GU10 | |
| Input Voltage (V): 120 | |
| | |

LED

OPTICAL

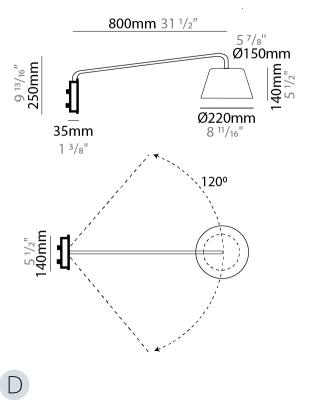
Adjustability: Rotating

RATINGS AND CERTIFICATIONS

Certified By: Certified for North American Standards IP rating: IP20

| PROJECT | |
|-----------|--|
| TYPE | |
| SPECIFIER | |
| QUANTITY | |
| DATE | |



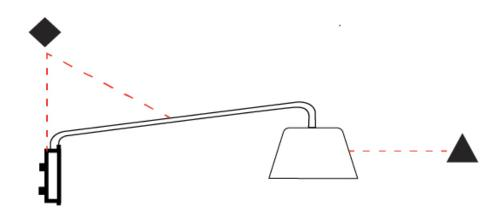


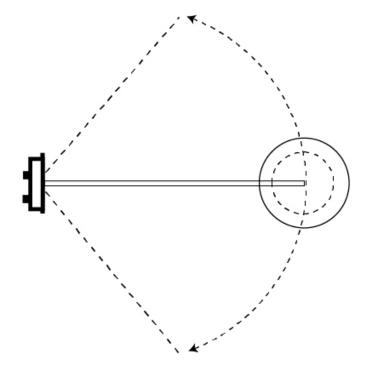


SENTO SURFACE

D113006-

| PROJECT | | |
|-----------|--|--|
| TYPE | | |
| SPECIFIER | | |
| QUANTITY | | |
| DATE | | |







ZANEEN®

SENTO SURFACE

D113008-

base number

(Diamond) (Triangle)

1.To build a product code in our configurator select the specify button on the base model # product page

2. To build a manual product code on this datasheet choose from the options listed below in blue font and add the suffix to the base model #

GENERAL

| Series: Sento | |
|-------------------------|--|
| Brand: Ole | |
| Division: Design | |
| Mounting Type: Surface | |
| Mounting Location: Wall | |
| Subcategory: Task | |

| ELECTRICAL |
|----------------------------------|
| Number of Lamps: 1 |
| Lamp Type: LED Retrofit |
| Lamp Shape: A19 |
| Bulb Included: Bulb Not Included |
| Max. Wattage Per Lamp (W): 7 |
| Lamp Base: E26 |
| Input Voltage (V): 120 |
| Upon Request: 277Vac / GU24 |
| |

LED

OPTICAL

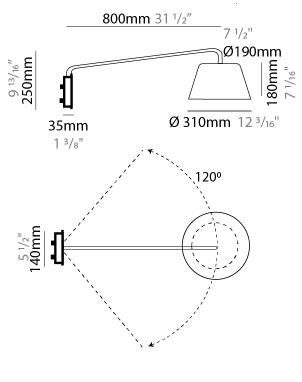
Adjustability: Rotating

RATINGS AND CERTIFICATIONS

Certified By: Certified for North American Standards IP rating: IP20

PROJECT TYPE SPECIFIER QUANTITY DATE





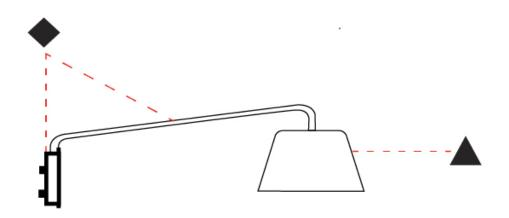


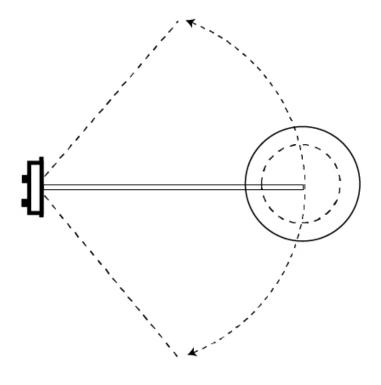


SENTO SURFACE

D113008-

| PROJECT | |
|-----------|--|
| ТҮРЕ | |
| SPECIFIER | |
| QUANTITY | |
| DATE | |









SENTO

COLOR FINISH CHART

| PROJECT |
|-----------|
| TYPE |
| SPECIFIER |
| QUANTITY |
| DATE |

Fixture Finish













Holder Finish





Digital: Not all screens are calibrated the same, and therefore, colors will appear differently between screens.





COLOR FINISH CHART

PROJECT TYPE NOTES QUANTITY DATE























| OLIVE - OLV Pant. 5625 | |
|---------------------------|--|
| | |

Digital: Not all screens are calibrated the same, and therefore, colors will appear differently between screens. **Physical:** When texture is involved, there will be variations in color, character and tone within a product series and between product families.



| PROJECT | | |
|----------|--|--|
| TYPE | | |
| NOTES | | |
| QUANTITY | | |
| DATE | | |



Digital: Not all screens are calibrated the same, and therefore, colors will appear differently between screens.



| PROJECT | |
|----------|--|
| TYPE | |
| NOTES | |
| QUANTITY | |
| DATE | |



Digital: Not all screens are calibrated the same, and therefore, colors will appear differently between screens.



| PROJECT | |
|----------|--|
| TYPE | |
| NOTES | |
| QUANTITY | |
| DATE | |



Digital: Not all screens are calibrated the same, and therefore, colors will appear differently between screens.



| PROJECT | |
|----------|--|
| TYPE | |
| NOTES | |
| QUANTITY | |
| DATE | |











SENTO

| PROJECT |
|-----------|
| TYPE |
| SPECIFIER |
| QUANTITY |
| DATE |
| |

LEGEND

| 100 | | т — | Г | _ | : LLED / DCD DCDW / LL |
|---------------|--|---------|--|-------------|--|
| <u></u> | floor-mounted | ¥ | pivotable | ⊛ | special LED (upon request) RGB, RGBW, tunable, gold+, meat+, art+, fashion+ |
| 7 | wall and ceiling: recessed and surface mounted | C | rotating | 0 | warm dim / natural dimming LED |
| \uparrow | ceiling-mounted and wall-mounted | Œ | illuminate tilted | 0 | rechargeable battery powered |
| \rightarrow | wall-mounted | I | color of suspension cable | 11-00 | fixture with natural vivid LED (upon request) |
| Y | omni-directional light distribution | 1 | length of suspension cable | CRI | color rendering index |
| | direct light distribution | | reflector degree selection | (K) | color temperature |
| X | direct/indirect light distribution | s s | super spot | LM | lumen (luminous flux) |
| Y | indirect light distribution | 漸 | lens | ₩) | efficacy (lumens per watt) |
| | asymmetric light distribution | 8 | lens pack | UGR | Unified Glare Rating (UGR) range from 5-40 |
| | aura light distribution | 0 | shine ring | * | marine grade (AISI 316 stainless steel) |
| R | round wall or ceiling cut-out | 0 | integrated shine ring with diffuser | 3 | walk on |
| Z) | square wall or ceiling cut-out | | free individual colors 01-29 | ② | drive on |
| 4 | the supplied jig specifies the cutout dimensions | Ĉ | individual colors: 00 (free of charge), 01-25 (extra charge) | DSC | Dark Sky Compliance |
| d •+ | minimum distance (meters) lamp - object | • | luminaire part to be colored (F1) | Ġ | Americans with Disabilities Act (less than 4" off the wall located between 27"-84" from floor) |
| $\hat{\pm}$ | recessed depth | | luminaire part to be colored (F2) | | lamp protected against explosion |
| 1 | ceiling thickness in mm | | luminaire part to be colored (F3) | | blown glass using traditional methods by master glass blower |
| 1 | ceiling thickness selection | | luminaire part to be colored (F4) | ● ® | 1 100 |
| | dimmable DP (phase), DV (0-10V), DD (dali), DS (step-dim) | • | luminaire part to be colored (F5) | | protection class I, protection insulation |
| ₹ | included or excluded LED driver/transformer/ control gear | • | color of 3-circuit adaptor | | protection class II, protection insulation |
| 8 | separately switchable | \odot | indirect diffuser | . . | ETL Certified to UL and CSA Standards |
| 9 | sensor | 0 | direct diffuser | շ (ՄL) us | UL Certified to UL and CSA Standards |
| | remote control | 1 | ball-proof (upon request) | ® | CSA Certified to UL and CSA Standards |
| 9 | available upon request | O | accessory | (Z) | Certified for North American Standards |

IP RATING

| IP20 | protected against ingress of solid bodies greater than 12.5mm (finger) |
|------|---|
| IP33 | protected against ingress of solid bodies greater than 2.5mm protected against sprays of water up to 60 degrees from the vertical (rain) |
| IP40 | protected against ingress of solid bodies greater than 1mm (wire) no protection against the ingress of moisture |
| IP43 | protected against ingress of solid bodies greater than 1mm (wire) protected against sprays of water up to 60 degrees from the vertical (rain) |
| IP44 | protected against ingress of solid bodies greater than 1mm (wire) protected against water splashed from all directions |
| IP54 | protected against limited ingress of dust (wet rooms/covered outdoor areas) protected against water splashed from all directions |
| IP65 | protected against ingress of dust protected against jets of water |
| IP66 | protected against ingress of dust protected against powerful jets of water or heavy seas |
| IP67 | protected against ingress of dust protected against immersion of water between 15cm - 1m for 30 minutes |
| IP68 | protected against ingress of dust protected against immersion of water under pressure for long periods |

IK RATING

| IK02 | protected against 0.2 joules impact (equivalent to 0.25kg mass dropped from 80mm above the surface) |
|-------------|---|
| ІКОЗ | protected against 0.35 joules impact (equivalent to 0.25kg mass dropped from 140mm above the surface) |
| IK04 | protected against 0.5 joules impact (equivalent to 0.25kg mass dropped from 200mm above the surface) |
| IK05 | protected against 0.7 joules impact (equivalent to 0.25kg mass dropped from 280mm above the surface) |
| 1K06 | protected against 1 joules impact (equivalent to 0.25kg mass dropped from 400mm above the surface) |
| IK07 | protected against 2 joules impact (equivalent to 0.5kg mass dropped from 400mm above the surface) $$ |
| IKOB | protected against 5 joules impact (equivalent to 1.7kg mass dropped from 300mm above the surface) |
| IK09 | protected against 10 joules impact (equivalent to 5.0kg mass dropped from 200mm above the surface) |

protected against 20 joules impact (equivalent to 5.0kg mass dropped from 400mm above the surface)

protected against 0.14 joules impact (equivalent to 0.25kg mass dropped from 56mm above the surface)