

#### D111038-

base number

Finish Options

1.To build a product code in our configurator select the specify button on the base model # product page

2. To build a manual product code on this datasheet choose from the options listed below in blue font and add the suffix to the base model #

#### GENERAL

Cardea Carda	
Series: Sento	
Brand: Ole	
Division: Design	
Mounting Type: Suspension	
Mounting Location: Ceiling	
Subcategory: Pendant	

Mounting Type: Suspension
Mounting Location: Ceiling
Subcategory: Pendant
PHYSICAL
Shape: Bell
Diameter (mm): 310
Diameter (in): 12 <sup>3</sup> / <sub>16</sub>
Height (mm): 180
Height (in): $7\frac{1}{16}$
Max. Overall Height (mm): 3180
Max. Overall Height (in): 125 $^3\!\!/_{16}$
Light Distribution: Direct
Weight (kg): 1.3
Weight (lbs): 2.9
Diffuser: Arylic - Satin
Fixture Finish: WHi / MBK / MWH
Fixture Material: Metal
Cable Details: 2000mm Cable

ELECTRICAL
Number of Lamps: 1
Lamp Type: LED Retrofit
Lamp Shape: A19
Bulb Included: Bulb Not Included
Max. Wattage Per Lamp (W): 7
Lamp Base: E26
Input Voltage (V): 120
Upon Request: 277Vac / GU24


#### LED

#### OPTICAL

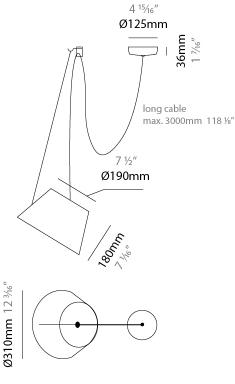
Adjustability: Tilting

### RATINGS AND CERTIFICATIONS

Certified By: Certified for North American Standards





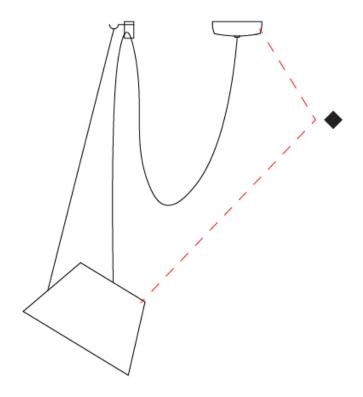






D111038-

PROJECT		
TYPE		
SPECIFIER		
QUANTITY		
DATE		







#### D111039-

base number

Finish (Triangle)

1.To build a product code in our configurator select the specify button on the base model # product page

2. To build a manual product code on this datasheet choose from the options listed below in blue font and add the suffix to the base model #

#### GENERAL

Series: Sento
Brand: Ole
Division: Design
Mounting Type: Suspension
Mounting Location: Ceiling
Subcategory: Pendant

Division. Design
Mounting Type: Suspension
Mounting Location: Ceiling
Subcategory: Pendant
PHYSICAL
Shape: Bell
Diameter (mm): 310
Diameter (in): 12 <sup>3</sup> / <sub>16</sub>
Height (mm): 180
Height (in): 7 ½
Max. Overall Height (mm): 3180
Max. Overall Height (in): 125 $\frac{3}{16}$
Light Distribution: Direct
Weight (kg): 1.3
Weight (lbs): 2.9
Diffuser: Arylic - Satin
Fixture Finish: WHI / MBK / BEI/ MSA / GRN
Fixture Material: Metal
Cable Details: 3000mm Cable
ELECTRICAL

ELECTRICAL
Number of Lamps: 1
Lamp Type: LED Retrofit
Lamp Shape: A19
Bulb Included: Bulb Not Included
Max. Wattage Per Lamp (W): 7
Lamp Base: E26
Input Voltage (V): 120
Upon Request: 277Vac / GU24

#### LED

## OPTICAL

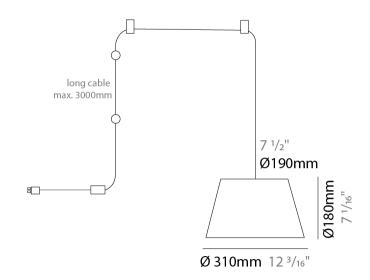
Adjustability: Fixed

#### **RATINGS AND CERTIFICATIONS**

Certified By: Certified for North American Standards





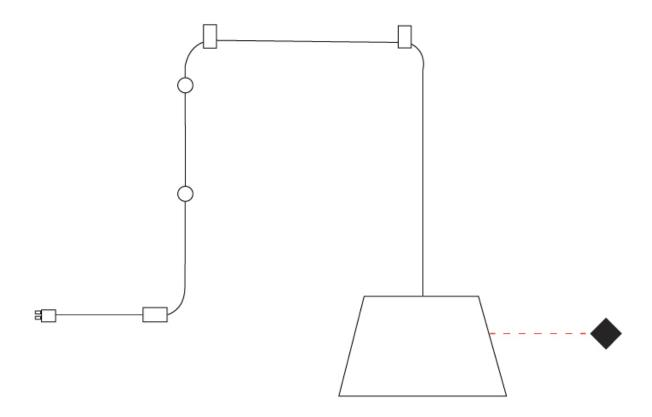






D111039-

PROJECT	
YPE	_
PECIFIER	_
QUANTITY	_
DATE	_







#### D111040-

base number

Finish Options

1.To build a product code in our configurator select the specify button on the base model # product page

2. To build a manual product code on this datasheet choose from the options listed below in blue font and add the suffix to the base model #

#### GENERAL

Series: Sento
Brand: Ole
Division: Design
Mounting Type: Suspension
Mounting Location: Ceiling
Subcategory: Pendant

Mounting Location: Ceiling
Subcategory: Pendant
PHYSICAL
Shape: Bell
Diameter (mm): 310
Diameter (in): 12 <sup>3</sup> / <sub>16</sub>
Height (mm): 180
Height (in): 7 ½
Max. Overall Height (mm): 3180
Max. Overall Height (in): 125 $\frac{3}{16}$
Light Distribution: Direct
Weight (kg): 1.8
Weight (lbs): 4
Diffuser: Arylic - Satin
Fixture Finish: WHi / MBK / MWH
Fixture Material: Metal
Cable Details: 3000mm Cable

ELECTRICAL
Number of Lamps: 2
Lamp Type: LED Retrofit
Lamp Shape: A19
Bulb Included: Bulb Not Included
Max. Wattage Per Lamp (W): 7
Lamp Base: E26
Input Voltage (V): 120
Upon Request: 277Vac / GU24

#### LED

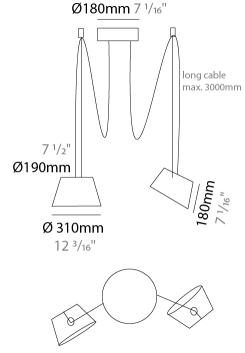
## OPTICAL

Adjustability: Tilting

## RATINGS AND CERTIFICATIONS

Certified By: Certified for North American Standards IP rating: IP20



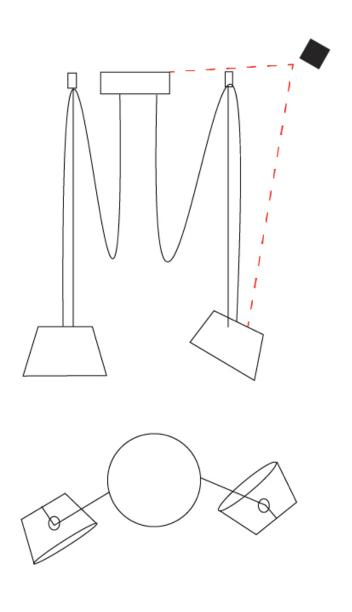






D111040-

ROJECT	
/PE	
PECIFIER	
UANTITY	
ATE	







#### D111041-

base number

Finish Options

1.To build a product code in our configurator select the specify button on the base model # product page

2. To build a manual product code on this datasheet choose from the options listed below in blue font and add the suffix to the base model #

#### GENERAL

Series: Sento
Brand: Ole
Division: Design
Mounting Type: Suspension
Mounting Location: Ceiling
Subcategory: Pendant

Mounting Location: Ceiling
Subcategory: Pendant
PHYSICAL
Shape: Bell
Diameter (mm): 310
Diameter (in): 12 <sup>3</sup> / <sub>16</sub>
Height (mm): 180
Height (in): $7\frac{1}{1_{16}}$
Max. Overall Height (mm): 3180
Max. Overall Height (in): 125 $\frac{3}{16}$
Light Distribution: Direct
Weight (kg): 2.3
Weight (lbs): 5.1
Diffuser: Arylic - Satin
Fixture Finish: WHi / MBK / MWH
Fixture Material: Metal
Cable Details: 3000mm Cable
FLECTRICAL

ELECTRICAL
Number of Lamps: 3
Lamp Type: LED Retrofit
Lamp Shape: A19
Bulb Included: Bulb Not Included
Max. Wattage Per Lamp (W): 7
Lamp Base: E26
Input Voltage (V): 120
Upon Request: 277Vac / GU24

#### LED

## OPTICAL

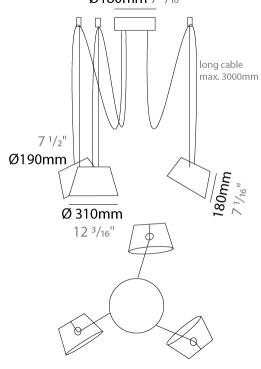
Adjustability: Tilting

## RATINGS AND CERTIFICATIONS

Certified By: Certified for North American Standards

PROJECT
TYPE
SPECIFIER
QUANTITY
DATE



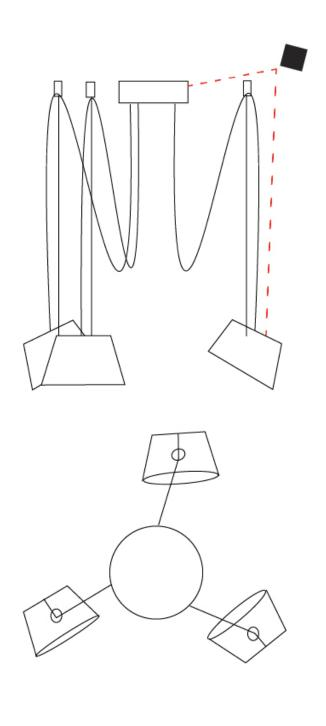






D111041-

PROJECT	
TYPE	
SPECIFIER	
QUANTITY	
DATE	







#### D111042-

base number

Finish Options

1.To build a product code in our configurator select the specify button on the base model # product page

2. To build a manual product code on this datasheet choose from the options listed below in blue font and add the suffix to the base model #

#### GENERAL

Series: Sento	
Brand: Ole	
Division: Design	
Mounting Type: Suspension	
Mounting Location: Ceiling	
Subcategory: Pendant	

Mounting Location: Ceiling Subcategory: Pendant  PHYSICAL  Shape: Bell Diameter (mm): 310 Diameter (in): 12 ³/16 Height (mm): 180 Height (in): 7 ¹/16 Max. Overall Height (mm): 3180 Max. Overall Height (in): 125 ³/16 Light Distribution: Direct Weight (kg): 2.9 Weight (lbs): 6.4 Diffuser: Arylic - Satin Fixture Finish: WHi / MBK / MWH Fixture Material: Metal Cable Details: 3000mm Cable  ELECTRICAL	· · · · · · · · · · · · · · · · · · ·
PHYSICAL  Shape: Bell  Diameter (in): 12 ½,6  Height (mm): 180  Height (in): 7 ½,6  Max. Overall Height (mm): 3180  Max. Overall Height (in): 125 ¾,6  Light Distribution: Direct  Weight (kg): 2.9  Weight (lbs): 6.4  Diffuser: Arylic - Satin  Fixture Finish: WHi / MBK / MWH  Fixture Material: Metal  Cable Details: 3000mm Cable	Mounting Location: Ceiling
Shape: Bell  Diameter (mm): 310  Diameter (in): 12 $^{3}$ / <sub>16</sub> Height (mm): 180  Height (in): 7 $^{1}$ / <sub>16</sub> Max. Overall Height (mm): 3180  Max. Overall Height (in): 125 $^{3}$ / <sub>16</sub> Light Distribution: Direct  Weight (kg): 2.9  Weight (lbs): 6.4  Diffuser: Arylic - Satin  Fixture Finish: WHi / MBK / MWH  Fixture Material: Metal  Cable Details: 3000mm Cable	Subcategory: Pendant
Diameter (mm): 310  Diameter (in): 12 $\frac{3}{1_{16}}$ Height (mm): 180  Height (in): 7 $\frac{1}{1_{16}}$ Max. Overall Height (mm): 3180  Max. Overall Height (in): 125 $\frac{3}{1_{16}}$ Light Distribution: Direct  Weight (kg): 2.9  Weight (lbs): 6.4  Diffuser: Arylic - Satin  Fixture Finish: WHi / MBK / MWH  Fixture Material: Metal  Cable Details: 3000mm Cable	PHYSICAL
Diameter (in): 12 ${}^3\!\!/_{16}$ Height (mm): 180 Height (in): 7 ${}^3\!\!/_{16}$ Max. Overall Height (mm): 3180 Max. Overall Height (in): 125 ${}^3\!\!/_{16}$ Light Distribution: Direct Weight (kg): 2.9 Weight (lbs): 6.4 Diffuser: Arylic - Satin Fixture Finish: WHi / MBK / MWH Fixture Material: Metal Cable Details: 3000mm Cable	Shape: Bell
Height (mm): 180  Height (in): 7 ½ <sub>16</sub> Max. Overall Height (mm): 3180  Max. Overall Height (in): 125 ¾ <sub>16</sub> Light Distribution: Direct  Weight (kg): 2.9  Weight (lbs): 6.4  Diffuser: Arylic - Satin  Fixture Finish: WHi / MBK / MWH  Fixture Material: Metal  Cable Details: 3000mm Cable	Diameter (mm): 310
Height (in): 7 ½ <sub>16</sub> Max. Overall Height (mm): 3180  Max. Overall Height (in): 125 ½ <sub>16</sub> Light Distribution: Direct  Weight (kg): 2.9  Weight (lbs): 6.4  Diffuser: Arylic - Satin  Fixture Finish: WHi / MBK / MWH  Fixture Material: Metal  Cable Details: 3000mm Cable	Diameter (in): $12\frac{3}{16}$
Max. Overall Height (mm): 3180  Max. Overall Height (in): 125 $^3$ / <sub>16</sub> Light Distribution: Direct  Weight (kg): 2.9  Weight (lbs): 6.4  Diffuser: Arylic - Satin  Fixture Finish: WHi / MBK / MWH  Fixture Material: Metal  Cable Details: 3000mm Cable	Height (mm): 180
Max. Overall Height (in): 125 $\frac{3}{16}$ Light Distribution: Direct Weight (kg): 2.9 Weight (lbs): 6.4 Diffuser: Arylic - Satin Fixture Finish: WHi / MBK / MWH Fixture Material: Metal Cable Details: 3000mm Cable	Height (in): 7 ½
Light Distribution: Direct Weight (kg): 2.9 Weight (lbs): 6.4 Diffuser: Arylic - Satin Fixture Finish: WHi / MBK / MWH Fixture Material: Metal Cable Details: 3000mm Cable	Max. Overall Height (mm): 3180
Weight (kg): 2.9 Weight (lbs): 6.4 Diffuser: Arylic - Satin Fixture Finish: WHi / MBK / MWH Fixture Material: Metal Cable Details: 3000mm Cable	Max. Overall Height (in): 125 $^3\!\!/_{16}$
Weight (lbs): 6.4  Diffuser: Arylic - Satin  Fixture Finish: WHi / MBK / MWH  Fixture Material: Metal  Cable Details: 3000mm Cable	Light Distribution: Direct
Diffuser: Arylic - Satin Fixture Finish: WHi / MBK / MWH Fixture Material: Metal Cable Details: 3000mm Cable	Weight (kg): 2.9
Fixture Finish: WHi / MBK / MWH Fixture Material: Metal Cable Details: 3000mm Cable	Weight (lbs): 6.4
Fixture Material: Metal Cable Details: 3000mm Cable	Diffuser: Arylic - Satin
Cable Details: 3000mm Cable	Fixture Finish: WHi / MBK / MWH
	Fixture Material: Metal
ELECTRICAL	Cable Details: 3000mm Cable
	ELECTRICAL

ELECTRICAL	
Number of Lamps: 4	
Lamp Type: LED Retrofit	
Bulb Included: Bulb Not Included	
Max. Wattage Per Lamp (W): 7	
Lamp Base: E26	
Input Voltage (V): 120	


#### LED

### OPTICAL

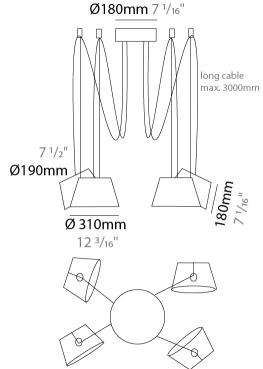
Adjustability: Tilting

#### RATINGS AND CERTIFICATIONS

Certified By: Certified for North American Standards





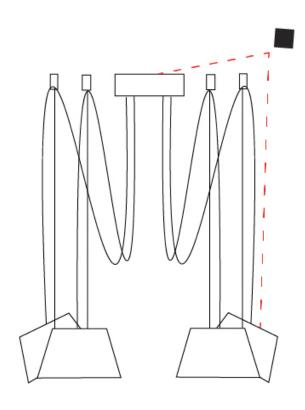


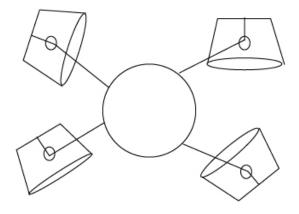




D111042-

ROJECT	
YPE	
PECIFIER	
UANTITY	
ATE	









### D111043-

base number

Finish Options

1.To build a product code in our configurator select the specify button on the base model # product page

2. To build a manual product code on this datasheet choose from the options listed below in blue font and add the suffix to the base model #

#### GENERAL

Series: Sento
Brand: Ole
Division: Design
Mounting Type: Suspension
Mounting Location: Ceiling
Subcategory: Pendant

Mounting Location: Ceiling
Subcategory: Pendant
PHYSICAL
Shape: Bell
Diameter (mm): 310
Diameter (in): 12 <sup>3</sup> / <sub>16</sub>
Height (mm): 180
Height (in): 7 ½
Max. Overall Height (mm): 3180
Max. Overall Height (in): 125 $\frac{3}{16}$
Light Distribution: Direct
Weight (kg): 3.6
Weight (lbs): 7.9
Diffuser: Arylic - Satin
Fixture Finish: WHi / MBK / MWH
Fixture Material: Metal
Cable Details: 3000mm Cable

#### ELECTRICAL

ELECTRICAL
Number of Lamps: 5
Lamp Type: LED Retrofit
Lamp Shape: A19
Bulb Included: Bulb Not Included
Max. Wattage Per Lamp (W): 7
Lamp Base: E26
Input Voltage (V): 120
Upon Request: 277Vac / GU24

#### LED

# OPTICAL

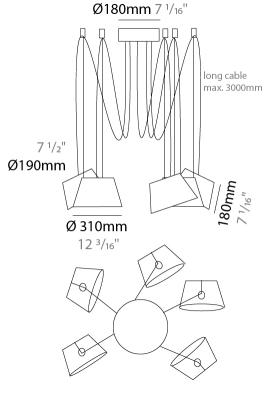
Adjustability: Tilting

## RATINGS AND CERTIFICATIONS

Certified By: Certified for North American Standards

PROJECT			
TYPE			
SPECIFIER			
QUANTITY			
DATE			









D111043-

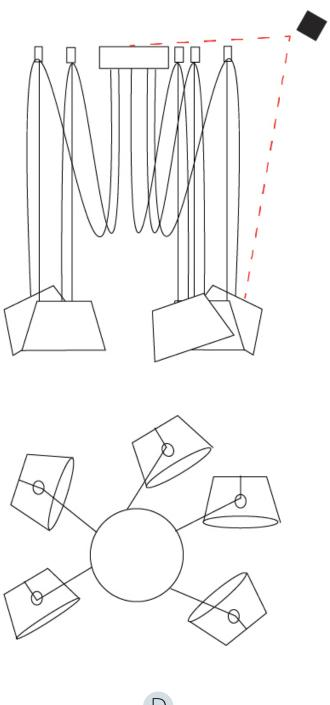
PROJECT

TYPE

SPECIFIER

QUANTITY

DATE





#### D111044-

base number

Finish Options

 $1. To \ build\ a\ product\ code\ in\ our\ configurator\ select\ the\ specify\ button\ on\ the\ base\ model\ \#\ product\ page$ 

2. To build a manual product code on this datasheet choose from the options listed below in blue font and add the suffix to the base model #

#### GENERAL

Series: Sento
Brand: Ole
Division: Design
Mounting Type: Suspension
Mounting Location: Ceiling
Subcategory: Pendant

PHYSICAL
Shape: Bell
Diameter (mm): 310
Diameter (in): 12 <sup>3</sup> / <sub>16</sub>
Height (mm): 180
Height (in): 7 ½,6
Max. Overall Height (mm): 3180
Max. Overall Height (in): 125 $\frac{3}{16}$
Light Distribution: Direct
Weight (kg): 4.5
Weight (lbs): 9.9
Diffuser: Arylic - Satin
Fixture Finish: WHi / MBK / MWH
Fixture Material: Metal
Cable Details: 3000mm Cable

#### ELECTRICAL

ELECTRICAL	
Number of Lamps: 6	
Lamp Type: LED Retrofit	
Lamp Shape: A19	
Bulb Included: Bulb Not Included	
Max. Wattage Per Lamp (W): 7	
Lamp Base: E26	
Input Voltage (V): 120	_
Upon Request: 277Vac / GU24	_

#### LED

## OPTICAL

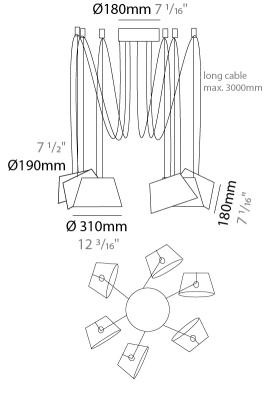
Adjustability: Tilting

## RATINGS AND CERTIFICATIONS

Certified By: Certified for North American Standards

DATE			
QUANTITY			
SPECIFIER			
TYPE			
PROJECT			





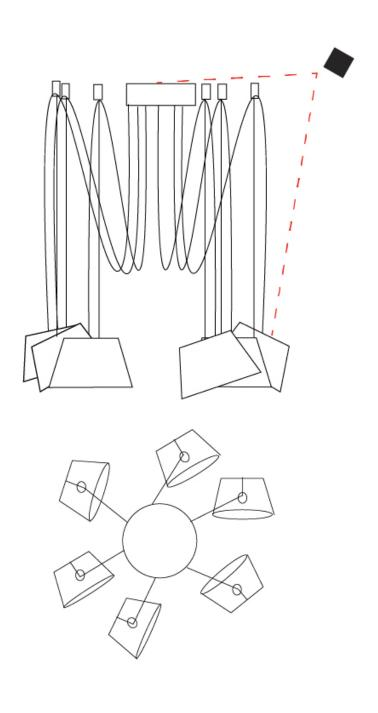




D111044-

PROJECT
TYPE

SPECIFIER
QUANTITY
DATE







## **SENTO**

	PROJECT
	TYPE
	SPECIFIER
	QUANTITY
	DATE

#### **Fixture Finish**













**Digital:** Not all screens are calibrated the same, and therefore, colors will appear differently between screens. **Physical:** When texture is involved, there will be variations in color, character and tone within a product series and between product families.





#### **COLOR FINISH CHART**

PROJECT
TYPE
NOTES
QUANTITY
DATE





















OLIVE - OLV Pant. 5625C	323
6	ALL STATES
¥	W. T.

**Digital:** Not all screens are calibrated the same, and therefore, colors will appear differently between screens. **Physical:** When texture is involved, there will be variations in color, character and tone within a product series and between product families.



PROJECT	
TYPE	
NOTES	
QUANTITY	
DATE	





PROJECT	
TYPE	
NOTES	
QUANTITY	
DATE	



**Digital:** Not all screens are calibrated the same, and therefore, colors will appear differently between screens.

**Physical:** When texture is involved, there will be variations in color, character and tone within a product series and between product families.



PROJECT		
TYPE		
NOTES		
QUANTITY		
DATE		



**Digital:** Not all screens are calibrated the same, and therefore, colors will appear differently between screens.

**Physical:** When texture is involved, there will be variations in color, character and tone within a product series and between product families.



PROJECT	
TYPE	
NOTES	
QUANTITY	
DATE	











## **SENTO**

	PROJECT
	TYPE
	SPECIFIER
	QUANTITY
	DATE

# **LEGEND**

$\downarrow$	floor-mounted	¥	pivotable	*	special LED (upon request) RGB, RGBW, tunable, gold+, meat+, art+, fashion+
氢	wall and ceiling: recessed and surface mounted	ى	rotating	0	warm dim / natural dimming LED
$\uparrow$	ceiling-mounted and wall-mounted	Œ	illuminate tilted	Ø	rechargeable battery powered
$\rightarrow$	wall-mounted	I	color of suspension cable	Index .	fixture with natural vivid LED (upon request)
Y	omni-directional light distribution	<b>↓</b>	length of suspension cable	CRI	color rendering index
Ä	direct light distribution	Δ	reflector degree selection	(°K)	color temperature
X	direct/indirect light distribution	s s	super spot	LM	lumen (luminous flux)
M	indirect light distribution	*	lens	₩	efficacy (lumens per watt)
	asymmetric light distribution	$\otimes$	lens pack	UGR	Unified Glare Rating (UGR) range from 5-40
	aura light distribution	0	shine ring	*	marine grade (AISI 316 stainless steel)
R	round wall or ceiling cut-out	0	integrated shine ring with diffuser	<b>3</b>	walk on
	square wall or ceiling cut-out		free individual colors 01-29	<b>②</b>	drive on
4	the supplied jig specifies the cutout dimensions	C	individual colors: 00 (free of charge), 01-25 (extra charge)	DSC	Dark Sky Compliance
<b>G</b> **	minimum distance (meters) lamp - object	<b>♦</b>	luminaire part to be colored (F1)	Ġ	Americans with Disabilities Act (less than 4" off the wall located between 27"-84" from floor)
$\hat{\pm}$	recessed depth		luminaire part to be colored (F2)		lamp protected against explosion
1	ceiling thickness in mm		luminaire part to be colored (F3)		blown glass using traditional methods by master glass blower
1	ceiling thickness selection		luminaire part to be colored (F4)	<b>4</b> ⊚	acoustic material
	dimmable DP (phase), DV (0-10V), DD (dali), DS (step-dim)	•	luminaire part to be colored (F5)		protection class I, protection insulation
<u></u>	included or excluded LED driver/transformer/ control gear	•	color of 3-circuit adaptor		protection class II, protection insulation
8	separately switchable	$\odot$	indirect diffuser	. <b>.</b>	ETL Certified to UL and CSA Standards
<b>9</b>	sensor	0	direct diffuser	c (Մ) us	UL Certified to UL and CSA Standards
	remote control	1	ball-proof (upon request)	<b>®</b>	CSA Certified to UL and CSA Standards
J	available upon request	0	accessory	<b>(Z</b> )	Certified for North American Standards

## **IP RATING**

IP20	protected against ingress of solid bodies greater than 12.5mm (finger)
IP33	protected against ingress of solid bodies greater than 2.5mm protected against sprays of water up to 60 degrees from the vertical (rain)
IP40	protected against ingress of solid bodies greater than 1mm (wire) no protection against the ingress of moisture
IP43	protected against ingress of solid bodies greater than 1mm (wire) protected against sprays of water up to 60 degrees from the vertical (rain)
IP44	protected against ingress of solid bodies greater than 1mm (wire) protected against water splashed from all directions
IP54	protected against limited ingress of dust (wet rooms/covered outdoor areas) protected against water splashed from all directions
IP65	protected against ingress of dust protected against jets of water
IP66	protected against ingress of dust protected against powerful jets of water or heavy seas
IP67	protected against ingress of dust protected against immersion of water between 15cm - 1m for 30 minutes
IP68	protected against ingress of dust protected against immersion of water under pressure for long periods

## **IK RATING**

100000	281990400 PA-24590400 DAVIDE STORY AND STORY A
IK02	protected against 0.2 joules impact (equivalent to 0.25kg mass dropped from 80mm above the surface)
<b>ІКОЗ</b>	protected against 0.35 joules impact (equivalent to 0.25kg mass dropped from 140mm above the surface)
IK04	protected against 0.5 joules impact (equivalent to 0.25kg mass dropped from 200mm above the surface)
IK05	protected against 0.7 joules impact (equivalent to 0.25kg mass dropped from 280mm above the surface)
1K06	protected against 1 joules impact (equivalent to 0.25kg mass dropped from 400mm above the surface)
IK07	protected against 2 joules impact (equivalent to 0.5kg mass dropped from 400mm above the surface)
IK08	protected against 5 joules impact (equivalent to 1.7kg mass dropped from 300mm above the surface)
IK09	protected against 10 joules impact (equivalent to 5.0kg mass dropped from 200mm above the surface)

protected against 20 joules impact (equivalent to 5.0kg mass dropped from 400mm above the surface)

protected against 0.14 joules impact (equivalent to 0.25kg mass dropped from 56mm above the surface)