

A37595					
base number	LED Dimming	Color	Finishes (Diamond)	Diffuser	

1.To build a product code in our configurator select the specify button on the base model # product page

2. To build a manual product code on this datasheet choose from the options listed below in blue font and add the suffix to the base model #

GENERAL

Series: Smoothy	
Subseries: Smoothy Standard	
Brand: Prolicht	
Division: Architectural	
Mounting Type: Recessed	
Mounting Location: Ceiling	
Subcategory: Ambient	

Mounting Type: Recessed	
Mounting Location: Ceiling	
Subcategory: Ambient	
PHYSICAL	
Shape: Square	
Length (mm): 392	
Length (in): 15 $\frac{7}{16}$	
Width (mm): 392	
Width (in): 15 ⁷ / ₁₆	
Height (mm): 150	
Height (in): 5 1/8	
Ceiling Thickness (mm): 10 / 12.5 / 15	/ 25
Ceiling Thickness (in): 3/8 or 1/2 or 9/2	l6 or 1
Min. Recessing Depth (mm): 160	
Min. Recessing Depth (in): 6 1/16	
Light Distribution: Direct	
Weight (kg): 4.341	
Weight (lbs): 9.57	
Diffuser: PMMA - Opal or Micro-Prism	
Fixture Finish: SSR / BKV / CWI / CRY /	HAB / UFT / ITA / RUA / FTG / MYG /

COM / ABZ / JAG / OBR / MOS / ROR

Fixture Material: Extruded Aluminum / Steel Cut-out Measurements: 375mm / 14 3/4" x 375mm / 14 3/4"

LOD / PUS / FRO / FUP / KIA / POP / BLS / SPG / MEY / GOH / GUM / CHC /

ELECTRICAL


LED	
Color Temperature (°K): 3000 / 3500 / 4000	
Max. Delivered Lumen (lm): 1380 / 1401 / 1430	
CRI: >80 CRI	
Efficiency (%): 0.827	
Lamp Life (hrs): 50000	

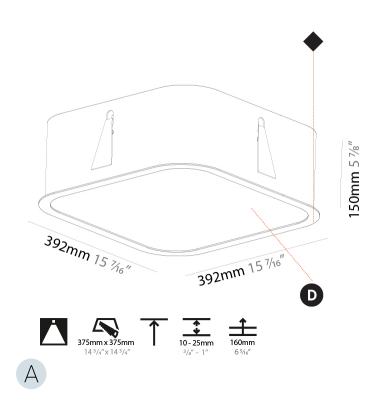
OPTICAL

RATINGS AND CERTIFICATIONS

Certified By: Certified for North American Standards IP rating: IP20

PROJECT TYPE SPECIFIER QUANTITY DATE

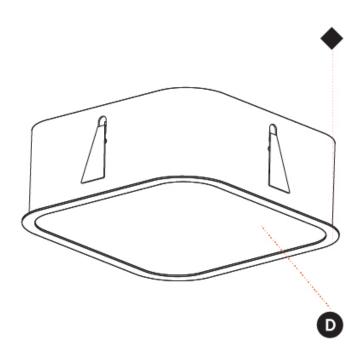






A37595-

PROJECT	
ТҮРЕ	
SPECIFIER	
QUANTITY	
DATE	







A37599	-		-	-	
base number	LED	Color	Finishes	Diffuser	_
	Dimming	Temperature	(Diamond)	Ontions	

1.To build a product code in our configurator select the specify button on the base model # product page

2. To build a manual product code on this datasheet choose from the options listed below in blue font and add the suffix to the base model #

GENERAL

Series: Smoothy	
Subseries: Smoothy Standard	
Brand: Prolicht	
Division: Architectural	
Mounting Type: Recessed	
Mounting Location: Ceiling	
Subcategory: Ambient	

Mounting Location: Ceiling
Subcategory: Ambient
PHYSICAL
Shape: Square
Length (mm): 622
Length (in): 24 ½
Width (mm): 622
Width (in): 24 ½
Height (mm): 150
Height (in): 5 1/8
Ceiling Thickness (mm): 10 / 12.5 / 15 / 25
Ceiling Thickness (in): 3/8 or 1/2 or 9/16 or 1
Min. Recessing Depth (mm): 160
Min. Recessing Depth (in): 6 1/16
Light Distribution: Direct
Weight (kg): 12.317
Weight (lbs): 27.10
Diffuser: PMMA - Opal or Micro-Prism

Fixture Finish: SSR / BKV / CWI / CRY / HAB / UFT / ITA / RUA / FTG / MYG / LOD / PUS / FRO / FUP / KIA / POP / BLS / SPG / MEY / GOH / GUM / CHC / COM / ABZ / JAG / OBR / MOS / ROR

Fixture Material: Extruded Aluminum / Steel

Cut-out Measurements: 605mm / 23 13/16" x 605mm / 23 13/16"

ELECTRICAL

Lamp Type: LED (Zhaga Standard)		
Input Wattage (W): 55		
Total Output Wattage (W): 49.7		
Dimming: Non-Dimmable		
Driver Included: Yes		
Driver Location: Integrated		
Driver Type: Constant Current - Universal		
Driver Class: Class 2		
Input Voltage (V): 120 - 277		
Constant Current (MA): 350		
Upon Request: (Not included - see components) Integral: 0-10Vdc dimming / Phase dimming 120Vac only		

LED

LED		
Color Temperature (°K): 3000 / 3500 / 4000		
Max. Delivered Lumen (lm): 5520 / 5606 / 5720		
Nominal Lumen (lm): 6680lm		
CRI: >80 CRI		
Efficiency (%): 0.827		
Lamp Life (hrs): 50000		

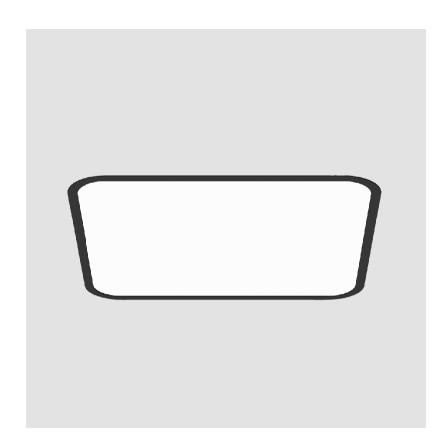
OPTICAL

RATINGS AND CERTIFICATIONS

Certified By: Certified for North American Standards

IP rating: IP20

PROJECT	
TYPE	
SPECIFIER	
QUANTITY	
DATE	



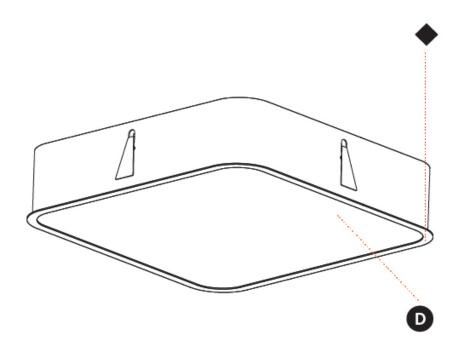






A37599-

PROJECT	
ТҮРЕ	
SPECIFIER	
QUANTITY	
DATE	







A37603	•		-	-	
base number	LED Dimming	Color	Finishes (Diamond)	Diffuser	

1.To build a product code in our configurator select the specify button on the base model # product page

2. To build a manual product code on this datasheet choose from the options listed below in blue font and add the suffix to the base model #

GENERAL

Series: Smoothy
Subseries: Smoothy Standard
Brand: Prolicht
Division: Architectural
Mounting Type: Recessed
Mounting Location: Ceiling
Subcategory: Ambient

Mounting Location: Ceiling Subcategory: Ambient PHYSICAL Shape: Square Length (mm): 1222 Length (in): 48 ½ Width (mm): 622 Width (in): 24 ½ Height (mm): 150 Height (in): 5 ½ Ceiling Thickness (mm): 10 / 12.5 / 15 / 25 Ceiling Thickness (in): 3/8 or 1/2 or 9/16 or 1 Min. Recessing Depth (in): 6 ½ Light Distribution: Direct Weight (kg): 24.4 Weight (lbs): 53.68 Diffuser: PMMA - Opal or Micro-Prism Fixture Finish: SSR / BKV / CWI / CRY / HAB / UFT / ITA / RUA / FTG / MYG /	0 /	
PHYSICAL Shape: Square Length (mm): 1222 Length (in): 48 \(^1\)_6 Width (mm): 622 Width (in): 24 \(^1\)_2 Height (mm): 150 Height (in): 5 \(^1\)_6 Ceiling Thickness (mm): 10 / 12.5 / 15 / 25 Ceiling Thickness (in): 3/8 or 1/2 or 9/16 or 1 Min. Recessing Depth (mm): 160 Min. Recessing Depth (in): 6 \(^1\)_{16} Light Distribution: Direct Weight (kg): 24.4 Weight (lbs): 53.68 Diffuser: PMMA - Opal or Micro-Prism	Mounting Location: Ceiling	
Shape: Square Length (mm): 1222 Length (in): $48^{\frac{1}{l_8}}$ Width (mm): 622 Width (in): $24^{\frac{1}{l_2}}$ Height (mm): 150 Height (in): $5^{\frac{1}{l_8}}$ Ceiling Thickness (mm): $10 / 12.5 / 15 / 25$ Ceiling Thickness (in): $3/8$ or $1/2$ or $9/16$ or 1 Min. Recessing Depth (mm): 160 Min. Recessing Depth (in): $6^{\frac{5}{l_16}}$ Light Distribution: Direct Weight (kg): 24.4 Weight (lbs): 53.68 Diffuser: PMMA - Opal or Micro-Prism	Subcategory: Ambient	
Length (mm): 1222 Length (in): $48\frac{1}{k_8}$ Width (mm): 622 Width (in): $24\frac{1}{k_2}$ Height (mm): 150 Height (in): $5\frac{7}{k_6}$ Ceilling Thickness (mm): $10 / 12.5 / 15 / 25$ Ceilling Thickness (in): $3/8$ or $1/2$ or $9/16$ or 1 Min. Recessing Depth (mm): 160 Min. Recessing Depth (in): $6\frac{5}{k_{16}}$ Light Distribution: Direct Weight (kg): 24.4 Weight (lbs): 53.68 Diffuser: PMMA - Opal or Micro-Prism	PHYSICAL	
Length (in): $48\frac{1}{8}$ Width (mm): 622 Width (in): $24\frac{1}{2}$ Height (mm): 150 Height (in): $5\frac{7}{8}$ Ceiling Thickness (mm): $10 / 12.5 / 15 / 25$ Ceiling Thickness (in): $3/8$ or $1/2$ or $9/16$ or 1 Min. Recessing Depth (mm): 160 Min. Recessing Depth (in): $6\frac{5}{16}$ Light Distribution: Direct Weight (kg): 24.4 Weight (lbs): 53.68 Diffuser: PMMA - Opal or Micro-Prism	Shape: Square	
Width (mm): 622 Width (in): $24\frac{1}{2}$ Height (mm): 150 Height (in): $5\frac{7}{8}$ Ceiling Thickness (mm): $10 / 12.5 / 15 / 25$ Ceiling Thickness (in): $3/8$ or $1/2$ or $9/16$ or 1 Min. Recessing Depth (mm): 160 Min. Recessing Depth (in): $6\frac{5}{16}$ Light Distribution: Direct Weight (kg): 24.4 Weight (lbs): 53.68 Diffuser: PMMA - Opal or Micro-Prism	Length (mm): 1222	
Width (in): $24\frac{1}{2}$ Height (mm): 150 Height (in): $5\frac{7}{8}$ Ceiling Thickness (mm): $10 / 12.5 / 15 / 25$ Ceiling Thickness (in): $3/8$ or $1/2$ or $9/16$ or 1 Min. Recessing Depth (mm): 160 Min. Recessing Depth (in): $6\frac{5}{16}$ Light Distribution: Direct Weight (kg): 24.4 Weight (lbs): 53.68 Diffuser: PMMA - Opal or Micro-Prism	Length (in): 48 ½	
Height (mm): 150 Height (in): $5\frac{7}{8}$ Ceiling Thickness (mm): $10 / 12.5 / 15 / 25$ Ceiling Thickness (in): $3/8$ or $1/2$ or $9/16$ or 1 Min. Recessing Depth (mm): 160 Min. Recessing Depth (in): $6\frac{5}{16}$ Light Distribution: Direct Weight (kg): 24.4 Weight (lbs): 53.68 Diffuser: PMMA - Opal or Micro-Prism	Width (mm): 622	
Height (in): $5\frac{7}{8}$ Ceiling Thickness (mm): $10 / 12.5 / 15 / 25$ Ceiling Thickness (in): $3/8$ or $1/2$ or $9/16$ or 1 Min. Recessing Depth (mm): 160 Min. Recessing Depth (in): $6\frac{5}{16}$ Light Distribution: Direct Weight (kg): 24.4 Weight (lbs): 53.68 Diffuser: PMMA - Opal or Micro-Prism	Width (in): 24 ½	
Ceiling Thickness (mm): 10 / 12.5 / 15 / 25 Ceiling Thickness (in): 3/8 or 1/2 or 9/16 or 1 Min. Recessing Depth (mm): 160 Min. Recessing Depth (in): 6 $\frac{5}{16}$ Light Distribution: Direct Weight (kg): 24.4 Weight (lbs): 53.68 Diffuser: PMMA - Opal or Micro-Prism	Height (mm): 150	
Ceiling Thickness (in): 3/8 or 1/2 or 9/16 or 1 Min. Recessing Depth (mm): 160 Min. Recessing Depth (in): 6 $\frac{5}{16}$ Light Distribution: Direct Weight (kg): 24.4 Weight (lbs): 53.68 Diffuser: PMMA - Opal or Micro-Prism	Height (in): 5 $\frac{7}{8}$	
Min. Recessing Depth (mm): 160 Min. Recessing Depth (in): 6 $\frac{5}{16}$ Light Distribution: Direct Weight (kg): 24.4 Weight (lbs): 53.68 Diffuser: PMMA - Opal or Micro-Prism	Ceiling Thickness (mm): 10 / 12.5 / 15 / 25	
Min. Recessing Depth (in): 6 \(\frac{5}{16} \) Light Distribution: Direct Weight (kg): 24.4 Weight (lbs): 53.68 Diffuser: PMMA - Opal or Micro-Prism	Ceiling Thickness (in): 3/8 or 1/2 or 9/16 or 1	
Light Distribution: Direct Weight (kg): 24.4 Weight (lbs): 53.68 Diffuser: PMMA - Opal or Micro-Prism	Min. Recessing Depth (mm): 160	
Weight (kg): 24.4 Weight (lbs): 53.68 Diffuser: PMMA - Opal or Micro-Prism	Min. Recessing Depth (in): 6 1/16	
Weight (lbs): 53.68 Diffuser: PMMA - Opal or Micro-Prism	Light Distribution: Direct	
Diffuser: PMMA - Opal or Micro-Prism	Weight (kg): 24.4	
·	Weight (lbs): 53.68	
Fixture Finish: SSR / BKV / CWI / CRY / HAB / UFT / ITA / RUA / FTG / MYG /	Diffuser: PMMA - Opal or Micro-Prism	
	Fixture Finish: SSR / BKV / CWI / CRY / HAB / UFT / ITA / RUA / FTG /	MYG /

COM / ABZ / JAG / OBR / MOS / ROR
Fixture Material: Extruded Aluminum / Steel

Cut-out Measurements: 1205mm / 47 7/16" x 605mm / 23 13/16"

LOD / PUS / FRO / FUP / KIA / POP / BLS / SPG / MEY / GOH / GUM / CHC /

ELECTRICAL

Lamp Type: LED (Zhaga Standard)
Input Wattage (W): 108.9
Total Output Wattage (W): 99
Dimming: Non-Dimmable
Driver Included: Yes
Driver Location: Integrated
Driver Type: Constant Current - Universal
Driver Class: Class 2
Input Voltage (V): 120 - 277
Constant Current (MA): 350
Upon Request: (Not included - see components) Integral: 0-10Vdc dimming / Phase dimming 120Vac only

LED

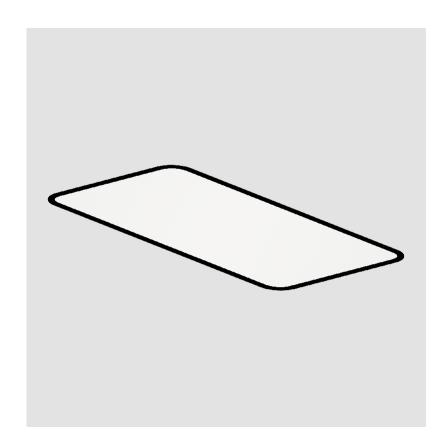
Color Temperature (°K): 3000 / 3500 / 4000	
Max. Delivered Lumen (lm): 11050 / 11221 / 11450	
CRI: >80 CRI	
Efficiency (%): 0.827	
Lamp Life (hrs): 50000	

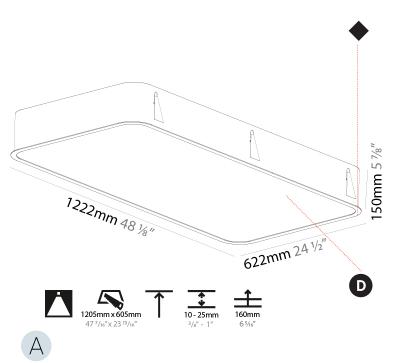
OPTICAL

RATINGS AND CERTIFICATIONS

Certified By: Certified for North American Standards
IP rating: IP20

PROJECT		
TYPE		
SPECIFIER		
QUANTITY		
DATE		



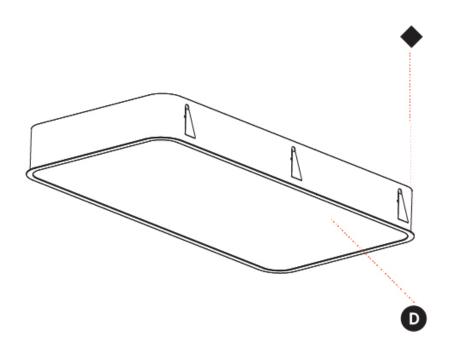


Page 5/8



A37603-

PROJECT			
TYPE			
SPECIFIER			
QUANTITY			
DATE			







SMOOTHY

COLOR FINISH CHART

PROJECT		
TYPE		
SPECIFIER		
QUANTITY		
DATE		

Fixture Finish



Digital: Not all screens are calibrated the same, and therefore, colors will appear differently between screens. **Physical:** When texture is involved, there will be variations in color, character and tone within a product series and between product families.

Gun Metal: No Gun Metal finish is alike. It combines a mixture of transparent and black color particles which ensures a highly individual effect and no luminaire being identical. Champagne Cream, Copper Mine, Ancient Bronze + Jazz Gold: These finishes have slight fading from specific powder coating production. Each luminaire will slightly vary.





SMOOTHY

PROJECT		
TYPE		
SPECIFIER		
QUANTITY		
DATE		

LEGEND

Т		_			special LED (upon request) RGR_RGRW_tunable
	floor-mounted	¥	pivotable	⊛	special LED (upon request) RGB, RGBW, tunable, gold+, meat+, art+, fashion+
7	wall and ceiling: recessed and surface mounted	S	rotating	0	warm dim / natural dimming LED
\uparrow	ceiling-mounted and wall-mounted	Œ	illuminate tilted	0	rechargeable battery powered
\rightarrow	wall-mounted	I	color of suspension cable	THESE	fixture with natural vivid LED (upon request)
Y	omni-directional light distribution	↓	length of suspension cable	CRI	color rendering index
	direct light distribution		reflector degree selection	(K)	color temperature
	direct/indirect light distribution	s s	super spot	(LM)	lumen (luminous flux)
Y	indirect light distribution	*	lens	₩ <u></u>	efficacy (lumens per watt)
	asymmetric light distribution	\otimes	lens pack	UGR	Unified Glare Rating (UGR) range from 5-40
X	aura light distribution	0	shine ring	*	marine grade (AISI 316 stainless steel)
R	round wall or ceiling cut-out	0	integrated shine ring with diffuser	3	walk on
7	square wall or ceiling cut-out		free individual colors 01-29	②	drive on
4	the supplied jig specifies the cutout dimensions	Ĉ	individual colors: 00 (free of charge), 01-25 (extra charge)	DSC	Dark Sky Compliance
□+, +	minimum distance (meters) lamp - object	•	luminaire part to be colored (F1)	Ġ	Americans with Disabilities Act (less than 4" off the wall located between 27"-84" from floor)
$\hat{\pm}$	recessed depth	lack	luminaire part to be colored (F2)		lamp protected against explosion
	ceiling thickness in mm		luminaire part to be colored (F3)		blown glass using traditional methods by master glass blower
1	ceiling thickness selection		luminaire part to be colored (F4)	♦ ®	acoustic material
	dimmable DP (phase), DV (0-10V), DD (dali), DS (step-dim)	•	luminaire part to be colored (F5)		protection class I, protection insulation
₹	included or excluded LED driver/transformer/ control gear	•	color of 3-circuit adaptor		protection class II, protection insulation
8	separately switchable	\odot	indirect diffuser	. (1)	ETL Certified to UL and CSA Standards
9	sensor	O	direct diffuser	։ (Մ) ու	UL Certified to UL and CSA Standards
	remote control	1	ball-proof (upon request)	(1)	CSA Certified to UL and CSA Standards
9	available upon request	0	accessory	(Z)	Certified for North American Standards

IP RATING

IP20	protected against ingress of solid bodies greater than 12.5mm (finger)
IP33	protected against ingress of solid bodies greater than 2.5mm protected against sprays of water up to 60 degrees from the vertical (rain)
IP40	protected against ingress of solid bodies greater than 1mm (wire) no protection against the ingress of moisture
IP43	protected against ingress of solid bodies greater than 1mm (wire) protected against sprays of water up to 60 degrees from the vertical (rain)
IP44	protected against ingress of solid bodies greater than 1mm (wire) protected against water splashed from all directions
IP54	protected against limited ingress of dust (wet rooms/covered outdoor areas) protected against water splashed from all directions
IP65	protected against ingress of dust protected against jets of water
IP66	protected against ingress of dust protected against powerful jets of water or heavy seas
IP67	protected against ingress of dust protected against immersion of water between 15cm - 1m for 30 minutes
IP68	protected against ingress of dust protected against immersion of water under pressure for long periods

IK RATING

above the surface)

100000	2819904000 PA-24598000 DEVENOUS PARTIES O
IK02	protected against 0.2 joules impact (equivalent to 0.25kg mass dropped from 80mm above the surface)
ІКОЗ	protected against 0.35 joules impact (equivalent to 0.25kg mass dropped from 140mm above the surface)
IK04	protected against 0.5 joules impact (equivalent to 0.25kg mass dropped from 200mm above the surface)
IK05	protected against 0.7 joules impact (equivalent to 0.25kg mass dropped from 280mm above the surface)
1K06	protected against 1 joules impact (equivalent to 0.25kg mass dropped from 400mm above the surface)
IK07	protected against 2 joules impact (equivalent to 0.5kg mass dropped from 400mm above the surface)
IK08	protected against 5 joules impact (equivalent to 1.7kg mass dropped from 300mm above the surface)
IK09)	protected against 10 joules impact (equivalent to 5.0kg mass dropped from 200mm above the surface)

protected against 20 joules impact (equivalent to 5.0kg mass dropped from 400mm above the surface)

protected against 0.14 joules impact (equivalent to 0.25kg mass dropped from 56mm