

## **SMOOTHY STANDARD SURFACE**

A32365	-		-	-	
base number	LED	Color	Finishes	Diffuser	_

 ${\it 1. To \ build \ a \ product \ code \ in \ our \ configurator \ select \ the \ specify \ button \ on}}$ the base model # product page

2. To build a manual product code on this datasheet choose from the options listed below in blue font and add the suffix to the base model #

#### GENERAL

Series: Smoothy	
Subseries: Smoothy Standard	
Brand: Prolicht	
Division: Architectural	
Mounting Type: Surface	
Mounting Location: Ceiling	
Subcategory: Ambient	

Division: Architectural
Mounting Type: Surface
Mounting Location: Ceiling
Subcategory: Ambient
PHYSICAL
Shape: Square
Length (mm): 370
Length (in): 14 % 16
Width (mm): 370
Width (in): 14 <sup>9</sup> / <sub>16</sub>
Height (mm): 120
Height (in): 4 <sup>3</sup> / <sub>4</sub>
Light Distribution: Direct
Weight (kg): 3.458
Weight (lbs): 7.61
Diffuser: PMMA - Opal or Micro-Prism
Fixture Finish: SSR / BKV / CWI / CRY / HAB / LAG / UFT / ITA / RUA / RUR / MIC / FTG / MYG / TWT / LOD / PUS / FRO / FUP / KIA / POP / BLS / SPG / MEY / GOH / GUM / CHC / COM / ABZ / JAG / OBR / MOS / ROR

Fixture Material: Extruded Aluminum / Steel

ELECTRICAL
Lamp Type: LED (Zhaga Standard)
Input Wattage (W): 13.2
Total Output Wattage (W): 12
Dimming: Non-Dimmable
Driver Included: Yes
Driver Location: Integrated
Driver Type: Constant Current -Universal
Driver Class: Class 2
Input Voltage (V): 120 - 277
Constant Current (MA): 350

### LED

Color Temperature (°K): 3000 / 3500 / 4000	
Max. Delivered Lumen (lm): 1380 / 1401 / 1430	
CRI: >80 CRI	
Efficiency (%): 0.867	
Lamp Life (hrs): 50000	

Upon Request: 0-10Vdc dimming / Phase dimming 120Vac only

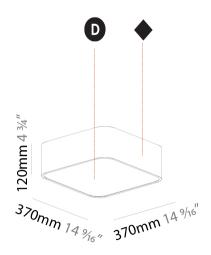
#### OPTICAL

## **RATINGS AND CERTIFICATIONS**

Certified By: Certified for North American Standards IP rating: IP20

PROJECT		
TYPE		
SPECIFIER		
QUANTITY		
DATE		





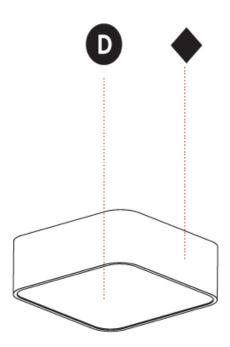




# **SMOOTHY STANDARD SURFACE**

A32365-

PROJECT
YPE
SPECIFIER
QUANTITY
DATE







# **SMOOTHY STANDARD TRIMLESS**

A36697-

base number

1.To build a product code in our configurator select the specify button on the base model # product page

2. To build a manual product code on this datasheet choose from the options listed below in blue font and add the suffix to the base model #

#### **GENERAL**

Series: Smoothy	
Subseries: Smoothy Standard	
Brand: Prolicht	
Division: Architectural	
Mounting Type: Trimless	
Mounting Location: Ceiling	
Subcategory: Ambient	

Mounting Type: Trimless
Mounting Location: Ceiling
Subcategory: Ambient
PHYSICAL
Shape: Square
Length (mm): 370
Length (in): 14 <sup>9</sup> / <sub>16</sub>
Width (mm): 370
Width (in): 14 <sup>9</sup> / <sub>16</sub>
Depth (mm): 176
Depth (in): 6 15/16
Ceiling Thickness (mm): 10 / 12.5 / 15 / 25 / 30
Ceiling Thickness (in): 3/8 or 1/2 or 9/16 or 1 or 1 3/16
Min. Recessing Depth (mm): 200
Min. Recessing Depth (in): 7 1/8
Light Distribution: Direct
Weight (kg): 4.236
Weight (lbs): 9.32
Diffuser: PMMA - Opal
Fixture Material: Extruded Aluminum / Steel

**Depth Spot Inserts** 

ELECTRICAL
Lamp Type: LED (Zhaga Standard)
Input Wattage (W): 13.2
Total Output Wattage (W): 12.4
Dimming: Non-Dimmable
Driver Included: Yes
Driver Location: Integrated
Driver Type: Constant Current - Universal
Driver Class: Class 2
Input Voltage (V): 120 - 277
Constant Current (MA): 350
Upon Request: (Not included - see components) Integral: 0-10Vdc dimming / Phase dimming 120Vac only

Cut-out Measurements: 405mm / 15 15/16" x 405mm 15 15/16" Upon Request: Unique Sizes Unique Ceiling Thickness Unique Mounting

## LED

Color Temperature (°K): 3000 / 3500 / 4000
Max. Delivered Lumen (lm): 1090 / 1107 / 1130
CRI: >80 CRI
Efficiency (%): 0.804
Lamp Life (hrs): 50000
Upon Request: RGB-W Tunable White Special Color Temperature CRI90

#### **OPTICAL**

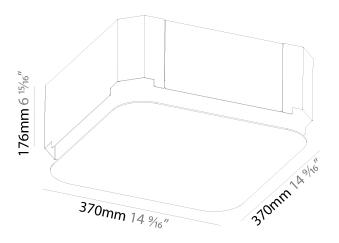
#### **RATINGS AND CERTIFICATIONS**

Certified By: Certified for North American Standards

IP rating: IP20

PROJECT	
ТҮРЕ	
SPECIFIER	
QUANTITY	
DATE	













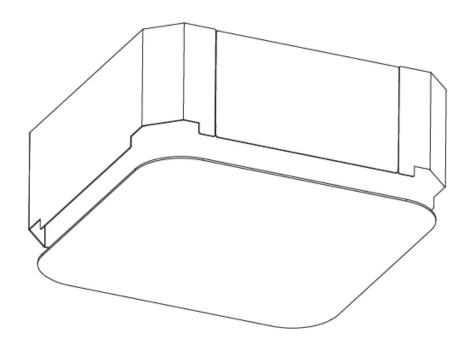




# **SMOOTHY STANDARD TRIMLESS**

A36697-

PROJECT	
ТУРЕ	
SPECIFIER	
QUANTITY	
DATE	







## **SMOOTHY STANDARD RECESSED**

A37595	-		-	-	
base number	LED	Color	Finishes	Diffuser	
	Dimming	Temperature	(Diamond)	Options	

1.To build a product code in our configurator select the specify button on the base model # product page

2. To build a manual product code on this datasheet choose from the options listed below in blue font and add the suffix to the base model #

#### **GENERAL**

Series: Smoothy
Subseries: Smoothy Standard
Brand: Prolicht
Division: Architectural
Mounting Type: Recessed
Mounting Location: Ceiling
Subcategory: Ambient

Subcategory: Ambient  PHYSICAL  Shape: Square  Length (mm): 392  Length (in): $15^{7}/_{16}$ Width (mm): $392$ Width (in): $15^{7}/_{16}$ Wight (in): $15^{7}/_{16}$ Height (mm): $150$ Height (in): $5^{7}/_{6}$ Ceiling Thickness (mm): $10/12.5/15/25$ Ceiling Thickness (in): $3/8$ or $1/2$ or $9/16$ or $1$ Min. Recessing Depth (mm): $160$ Min. Recessing Depth (in): $6^{5}/_{16}$ Light Distribution: Direct  Weight (kg): $4.341$ Weight (lbs): $9.57$ Diffuser: PMMA - Opal or Micro-Prism	Modifying Location, Centing
Shape: Square  Length (mm): 392  Length (in): $15^{7}/_{15}$ Width (mm): 392  Width (mm): 392  Width (in): $15^{7}/_{16}$ Height (mm): 150  Height (in): $5^{7}/_{8}$ Ceiling Thickness (mm): $10 / 12.5 / 15 / 25$ Ceiling Thickness (in): $3/8$ or $1/2$ or $9/16$ or $1$ Min. Recessing Depth (mm): $160$ Min. Recessing Depth (in): $6^{5}/_{16}$ Light Distribution: Direct  Weight (kg): $4.341$ Weight (lbs): $9.57$	Subcategory: Ambient
Length (mm): 392 Length (in): $15^7\!\!/_{16}$ Width (mm): 392 Width (in): $15^7\!\!/_{16}$ Height (in): $15^7\!\!/_{16}$ Height (in): $5^7\!\!/_{8}$ Ceiling Thickness (mm): $10/12.5/15/25$ Ceiling Thickness (in): $3/8$ or $1/2$ or $9/16$ or $1$ Min. Recessing Depth (mm): $160$ Min. Recessing Depth (in): $6^5\!\!/_{16}$ Light Distribution: Direct Weight (kg): $4.341$ Weight (lbs): $9.57$	PHYSICAL
Length (in): $15^7\!\!/_{16}$ Width (mm): $392$ Width (in): $15^7\!\!/_{16}$ Height (mm): $150$ Height (in): $5^7\!\!/_{8}$ Ceiling Thickness (mm): $10/12.5/15/25$ Ceiling Thickness (in): $3/8$ or $1/2$ or $9/16$ or $1$ Min. Recessing Depth (mm): $160$ Min. Recessing Depth (in): $6^5\!\!/_{16}$ Light Distribution: Direct Weight (kg): $4.341$ Weight (lbs): $9.57$	Shape: Square
Width (mm): 392 Width (in): $15^{7}/_{16}$ Height (mm): 150 Height (in): $5^{7}/_{8}$ Ceiling Thickness (mm): $10 / 12.5 / 15 / 25$ Ceiling Thickness (in): $3/8$ or $1/2$ or $9/16$ or $1$ Min. Recessing Depth (mm): $160$ Min. Recessing Depth (in): $6^{5}/_{16}$ Light Distribution: Direct Weight (kg): $4.341$ Weight (lbs): $9.57$	Length (mm): 392
Width (in): $15\frac{7}{I_{16}}$ Height (mm): $150$ Height (in): $5\frac{7}{I_8}$ Ceiling Thickness (mm): $10/12.5/15/25$ Ceiling Thickness (in): $3/8$ or $1/2$ or $9/16$ or $1$ Min. Recessing Depth (mm): $160$ Min. Recessing Depth (in): $6\frac{5}{I_{16}}$ Light Distribution: Direct Weight (kg): $4.341$ Weight (lbs): $9.57$	Length (in): 15 1/16
Height (mm): 150 Height (in): $5\frac{7}{8}$ Ceiling Thickness (mm): $10 / 12.5 / 15 / 25$ Ceiling Thickness (in): $3/8$ or $1/2$ or $9/16$ or $1$ Min. Recessing Depth (mm): $160$ Min. Recessing Depth (in): $6\frac{5}{16}$ Light Distribution: Direct Weight (kg): $4.341$ Weight (lbs): $9.57$	Width (mm): 392
Height (in): $5\frac{7}{6}$ Ceiling Thickness (mm): $10 / 12.5 / 15 / 25$ Ceiling Thickness (in): $3/8$ or $1/2$ or $9/16$ or $1$ Min. Recessing Depth (mm): $160$ Min. Recessing Depth (in): $6\frac{5}{16}$ Light Distribution: Direct Weight (kg): $4.341$ Weight (lbs): $9.57$	Width (in): 15 <sup>7</sup> / <sub>16</sub>
Ceiling Thickness (mm): $10 / 12.5 / 15 / 25$ Ceiling Thickness (in): $3/8$ or $1/2$ or $9/16$ or $1$ Min. Recessing Depth (mm): $160$ Min. Recessing Depth (in): $6\frac{5}{16}$ Light Distribution: Direct Weight (kg): $4.341$ Weight (lbs): $9.57$	Height (mm): 150
Ceiling Thickness (in): 3/8 or 1/2 or 9/16 or 1  Min. Recessing Depth (mm): 160  Min. Recessing Depth (in): $6^{5}/_{16}$ Light Distribution: Direct  Weight (kg): 4.341  Weight (lbs): 9.57	Height (in): $5\frac{7}{8}$
Min. Recessing Depth (mm): 160  Min. Recessing Depth (in): $6^{5}\!\!/_{16}$ Light Distribution: Direct  Weight (kg): 4.341  Weight (lbs): 9.57	Ceiling Thickness (mm): 10 / 12.5 / 15 / 25
Min. Recessing Depth (in): 6 $\frac{5}{16}$ Light Distribution: Direct Weight (kg): 4.341 Weight (lbs): 9.57	Ceiling Thickness (in): 3/8 or 1/2 or 9/16 or 1
Light Distribution: Direct Weight (kg): 4.341 Weight (lbs): 9.57	Min. Recessing Depth (mm): 160
Weight (kg): 4.341 Weight (lbs): 9.57	Min. Recessing Depth (in): 6 5/16
Weight (lbs): 9.57	Light Distribution: Direct
	Weight (kg): 4.341
Diffuser: PMMA - Opal or Micro-Prism	Weight (lbs): 9.57
	Diffuser: PMMA - Opal or Micro-Prism

Fixture Finish: SSR / BKV / CWI / CRY / HAB / LAG / UFT / ITA / RUA / RUR / MIC / FTG / MYG / TWT / LOD / PUS / FRO / FUP / KIA / POP / BLS / SPG / MEY / GOH / GUM / CHC / COM / ABZ / JAG / OBR / MOS / ROR

Fixture Material: Extruded Aluminum / Steel

Cut-out Measurements: 375mm / 14 3/4" x 375mm / 14 3/4"

#### ELECTRICAL

Lamp Type: LED (Zhaga Standard)
Input Wattage (W): 13.2
Total Output Wattage (W): 12
Dimming: Non-Dimmable
Driver Included: Yes
Driver Location: Integrated
Driver Type: Constant Current - Universal
Driver Class: Class 2
Input Voltage (V): 120 - 277
Constant Current (MA): 350
Upon Request: (Not included - see components) Integral: 0-10Vdc dimming / Phase dimming 120Vac only


LED	
Color Temperature (°K): 3000 / 3500 / 4000	
Max. Delivered Lumen (lm): 1380 / 1401 / 1430	
CRI: >80 CRI	
Efficiency (%): 0.827	
Lamp Life (hrs): 50000	

#### OPTICAL

## **RATINGS AND CERTIFICATIONS**

Certified By: Certified for North American Standards IP rating: IP20

PROJECT			
TYPE			
SPECIFIER			
QUANTITY			
DATE			





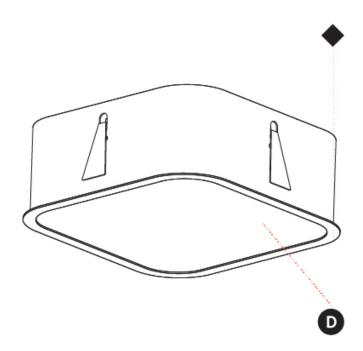




# **SMOOTHY STANDARD RECESSED**

A37595-

PROJECT	
ТҮРЕ	_
SPECIFIER	
QUANTITY	_
DATE	_







# **SMOOTHY FLAT SURFACE**

A3D050	) <b>-</b>		-
base number	LED	Color	Finishes

1.To build a product code in our configurator select the specify button on the base model # product page

2. To build a manual product code on this datasheet choose from the options listed below in blue font and add the suffix to the base model #

#### GENERAL

Series: Smoothy	
Subseries: Smoothy Flat	
Brand: Prolicht	
Division: Architectural	
Mounting Type: Surface	
Mounting Location: Ceiling	
Subcategory: Ambient	

Mounting Type: Surface
Marin I are control
Mounting Location: Ceiling
Subcategory: Ambient
PHYSICAL
Shape: Square
Length (mm): 370
Length (in): 14 % 16
Height (mm): 370
Depth (mm): 60
Height (in): 14 % 16
Depth (in): $2\frac{3}{8}$
Light Distribution: Direct
Weight (kg): 3.16
Weight (lbs): 6.94
Diffuser: PMMA - Opal
Fixture Finish: SSR / BKV / CWI / CRY / HAB / LAG / UFT / ITA / RUA / RUR / MIC / FTG / MYG / TWT / LOD / PUS / FRO / FUP / KIA / POP / BLS / SPG / MEY / GOH / GUM / CHC / COM / ABZ / JAG / OBR / MOS / ROR

ELECTRICAL
Lamp Type: LED (Zhaga Standard)
Input Wattage (W): 13.2
Total Output Wattage (W): 12
Dimming: Non-Dimmable
Driver Included: Yes
Driver Location: Integrated
Driver Type: Constant Current - Universal
Driver Class: Class 2
Input Voltage (V): 120 - 277
Constant Current (MA): 350
Upon Request: (Not included - see components) Integral: 0-10Vdc dimming / Phase dimming 120Vac only

Fixture Material: Extruded Aluminum / Steel

### LED


Color Temperature (°K): 3000 / 3500 / 4000
Max. Delivered Lumen (lm): 1200 / 1225 / 1250
CRI: >80 CRI
Lamp Life (hrs): 50000

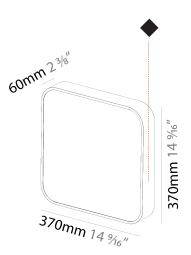
### OPTICAL

#### **RATINGS AND CERTIFICATIONS**

Certified By: Certified for North American Standards
IP rating: IP20

PROJECT	
ТҮРЕ	
SPECIFIER	
QUANTITY	
DATE	





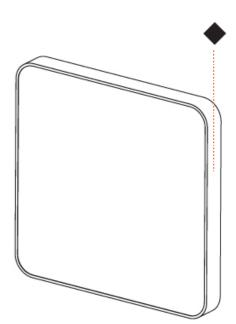




# **SMOOTHY FLAT SURFACE**

A3D050-

PROJECT			
TYPE			
SPECIFIER			
QUANTITY			
DATE			







## **SMOOTHY**

PROJECT		
TYPE		
SPECIFIER		
QUANTITY		
DATE		

#### **Fixture Finish**



Digital: Not all screens are calibrated the same, and therefore, colors will appear differently betwee Physical: When texture is involved, there will be variations in color, character and tone within a pro



and between product families.



## **SMOOTHY**

PROJECT		
TYPE		
SPECIFIER		
QUANTITY		
DATE		

# **LEGEND**

T	Mary D		a 878		special LED (upon request) PGP_PGPW_tupable
<u></u>	floor-mounted	¥	pivotable	⊛	special LED (upon request) RGB, RGBW, tunable, gold+, meat+, art+, fashion+
7	wall and ceiling: recessed and surface mounted	C	rotating	0	warm dim / natural dimming LED
$\uparrow$	ceiling-mounted and wall-mounted	Œ	illuminate tilted	0	rechargeable battery powered
$\rightarrow$	wall-mounted	I	color of suspension cable	THESE	fixture with natural vivid LED (upon request)
Y	omni-directional light distribution	↓	length of suspension cable	CRI	color rendering index
À	direct light distribution		reflector degree selection	<b>(K)</b>	color temperature
X	direct/indirect light distribution	s s	super spot	ĹM	lumen (luminous flux)
Y	indirect light distribution	*	lens	₩ <u></u>	efficacy (lumens per watt)
	asymmetric light distribution	$\otimes$	lens pack	UGR	Unified Glare Rating (UGR) range from 5-40
Ā	aura light distribution	0	shine ring	*	marine grade (AISI 316 stainless steel)
R	round wall or ceiling cut-out	0	integrated shine ring with diffuser	3	walk on
$\Box$	square wall or ceiling cut-out		free individual colors 01-29	<b>②</b>	drive on
<b>d</b> €	the supplied jig specifies the cutout dimensions	Ĉ	individual colors: 00 (free of charge), 01-25 (extra charge)	DSC	Dark Sky Compliance
<b>□</b> • <sub>*</sub> +	minimum distance (meters) lamp - object	<b>♦</b>	luminaire part to be colored (F1)	Ġ	Americans with Disabilities Act (less than 4" off the wall located between 27"-84" from floor)
$\hat{\perp}$	recessed depth		luminaire part to be colored (F2)		lamp protected against explosion
<u></u>	ceiling thickness in mm		luminaire part to be colored (F3)		blown glass using traditional methods by master glass blower
1	ceiling thickness selection		luminaire part to be colored (F4)	<b>♦</b> ®	acoustic material
	dimmable DP (phase), DV (0-10V), DD (dali), DS (step-dim)		luminaire part to be colored (F5)		protection class I, protection insulation
<b>₩</b> ₩	included or excluded LED driver/transformer/ control gear		color of 3-circuit adaptor		protection class II, protection insulation
8	separately switchable	$\odot$	indirect diffuser	. <b>(1)</b>	ETL Certified to UL and CSA Standards
<b>9</b>	sensor	O	direct diffuser	։ (Մ) ու	UL Certified to UL and CSA Standards
	remote control	(1)	ball-proof (upon request)	<b>(II</b> )	CSA Certified to UL and CSA Standards
9	available upon request	0	accessory	<b>(Z</b> )	Certified for North American Standards

## **IP RATING**

IP20	protected against ingress of solid bodies greater than 12.5mm (finger)
IP33	protected against ingress of solid bodies greater than 2.5mm protected against sprays of water up to 60 degrees from the vertical (rain)
IP40	protected against ingress of solid bodies greater than 1mm (wire) no protection against the ingress of moisture
IP43	protected against ingress of solid bodies greater than 1mm (wire) protected against sprays of water up to 60 degrees from the vertical (rain)
IP44	protected against ingress of solid bodies greater than 1mm (wire) protected against water splashed from all directions
IP54	protected against limited ingress of dust (wet rooms/covered outdoor areas) protected against water splashed from all directions
IP65	protected against ingress of dust protected against jets of water
IP66	protected against ingress of dust protected against powerful jets of water or heavy seas
IP67	protected against ingress of dust protected against immersion of water between 15cm - 1m for 30 minutes
IP68	protected against ingress of dust protected against immersion of water under pressure for long periods

## **IK RATING**

above the surface)

IK02	above the surface)
IK03	protected against 0.35 joules impact (equivalent to 0.25kg mass dropped from 140mm above the surface)
IK04	protected against 0.5 joules impact (equivalent to 0.25kg mass dropped from 200mm above the surface)
IK05	protected against 0.7 joules impact (equivalent to 0.25kg mass dropped from 280mm above the surface)
IK06	protected against 1 joules impact (equivalent to 0.25kg mass dropped from 400mm above the surface)
IK07	protected against 2 joules impact (equivalent to 0.5kg mass dropped from 400mm above the surface) $$
IKOB	protected against 5 joules impact (equivalent to 1.7kg mass dropped from 300mm above the surface)
IK09	protected against 10 joules impact (equivalent to 5.0kg mass dropped from 200mm above the surface)

protected against 20 joules impact (equivalent to 5.0kg mass dropped from 400mm above the surface)

protected against 0.14 joules impact (equivalent to 0.25kg mass dropped from 56mm

protected against 0.2 joules impact (equivalent to 0.25kg mass dropped from 80mm