SMOOTHLINE SUSPENSION

A30269	-	-	-	-	
base number	LED	Color	Finishes	Diffuser	_
	Dimming	Temperature	(Diamond)	Ontions	

1.To build a product code in our configurator select the specify button on the base model # product page

2. To build a manual product code on this datasheet choose from the options listed below in blue font and add the suffix to the base model #

GENERAL

Series: Smoothy	
Subseries: Smoothline	
Brand: Prolicht	
Division: Architectural	
Mounting Type: Suspension	
Mounting Location: Ceiling	
Subcategory: Ambient	

Mounting Type: Suspension
Mounting Location: Ceiling
Subcategory: Ambient
PHYSICAL
Shape: Oval
Length (mm): 630
Length (in): 24 ¹³ / ₁₆
Width (mm): 200
Width (in): 7 1/8
Height (mm): 120
Height (in): $4\frac{3}{4}$
Max. Overall Height (mm): 2120
Max. Overall Height (in): 82 ½
Light Distribution: Direct
Weight (kg): 5.043
Weight (lbs): 11.40
Diffuser: PMMA - Opal or Micro-Prism

Fixture Finish: SSR / BKV / CWI / CRY / HAB / UFT / ITA / RUA / FTG / MYG /

LOD / PUS / FRO / FUP / KIA / POP / BLS / SPG / MEY / GOH / GUM / CHC / COM / ABZ / JAG / OBR / MOS / ROR

Fixture Material: Extruded Aluminum / Steel Cable Details: 2000mm / 78 3/4"

ELECTRICAL

Lamp Type: LED (Zhaga Standard)

Input Wattage (W): 21

Total Output Wattage (W): 18

Dimming: Tri-Mode (Non-Dimming and Phase Dimming (120Vac only) and 0-10V Dimming)

Driver Included: Yes

Driver Location: Integrated

Driver Type: Constant Current - Universal

Driver Class: Class 2

Input Voltage (V): 120 - 277

Constant Current (MA): 500

LED

Number of LEDs: 6 x 3W

Color Temperature (°K): 3000 / 3500 / 4000

Max. Delivered Lumen (lm): 1530 / 1646 / 1680

Lamp Life (hrs): 50000

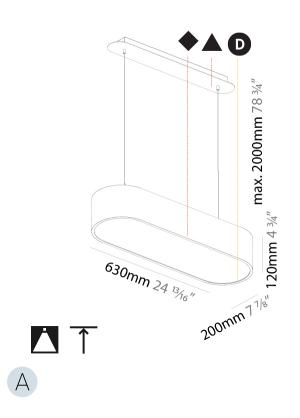
OPTICAL

RATINGS AND CERTIFICATIONS

Certified By: Certified for North American Standards

PROJECT
TYPE
SPECIFIER
QUANTITY
DATE

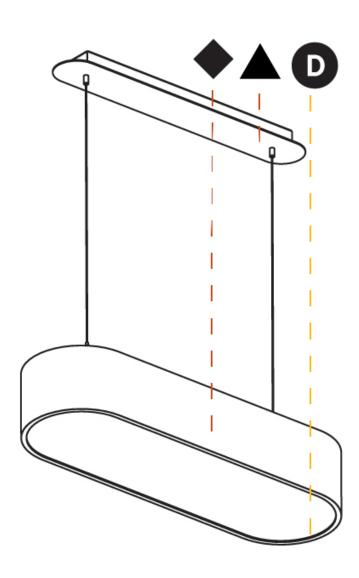






SMOOTHLINE SUSPENSION

A30269-





SMOOTHLINE SUSPENSION

A30271	-		-	-
base number	LED	Color	Finishes	Diffuser

1.To build a product code in our configurator select the specify button on the base model # product page

2. To build a manual product code on this datasheet choose from the options listed below in blue font and add the suffix to the base model #

GENERAL

Series: Smoothy	
Subseries: Smoothline	
Brand: Prolicht	
Division: Architectural	
Mounting Type: Suspension	
Mounting Location: Ceiling	
Subcategory: Ambient	

Mounting Type: Suspension
Mounting Location: Ceiling
Subcategory: Ambient
PHYSICAL
Shape: Oval
Length (mm): 930
Length (in): 36 $\frac{5}{8}$
Width (mm): 200
Width (in): 7 1/8
Height (mm): 120
Height (in): 4 ¾
Max. Overall Height (mm): 2120
Max. Overall Height (in): 82 ½
Light Distribution: Direct
Weight (kg): 6.973
Weight (lbs), 15 24

Weight (lbs): 15.34
Diffuser: PMMA - Opal or Micro-Prism

Fixture Finish: SSR / BKV / CWI / CRY / HAB / UFT / ITA / RUA / FTG / MYG / LOD / PUS / FRO / FUP / KIA / POP / BLS / SPG / MEY / GOH / GUM / CHC / COM / ABZ / JAG / OBR / MOS / ROR

Fixture Material: Extruded Aluminum / Steel

Cable Details: 2000mm / 78 3/4"

ELECTRICAL

Lamp Type: LED (Zhaga Standard)

Input Wattage (W): 31.5

Total Output Wattage (W): 27

Dimming: Tri-Mode (Non-Dimming and Phase Dimming (120Vac only) and 0-10V Dimming)

Driver Included: Yes

Driver Location: Integrated

Driver Type: Constant Current - Universal

Driver Class: Class 2

Input Voltage (V): 120 - 277

Constant Current (MA): 500

LED

Number of LEDs: 9

Color Temperature (°K): 3000 / 3500 / 4000

Max. Delivered Lumen (lm): 2190 / 2362 / 2410

Nominal Lumen (lm): 3285lm

CRI: >80 CRI

Lamp Life (hrs): 50000

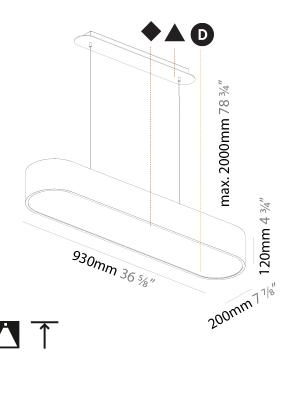
OPTICAL

RATINGS AND CERTIFICATIONS

Certified By: Certified for North American Standards

PROJECT		
TYPE		
SPECIFIER		
QUANTITY		
DATE		





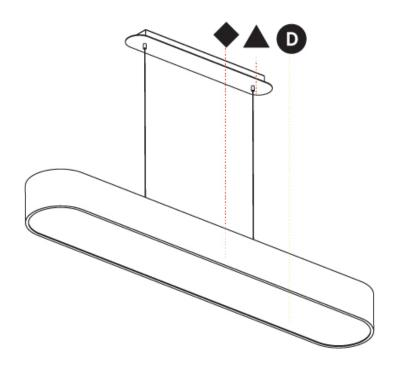




SMOOTHLINE SUSPENSION

A30271-

PROJECT
ГҮРЕ
SPECIFIER
QUANTITY
DATE





SMOOTHLINE SUSPENSION

A30273	-		-	-
base number	LED	Color	Finishes	Diffuser
	Dimming	Temperature	(Diamond)	Ontions

1.To build a product code in our configurator select the specify button on the base model # product page

2. To build a manual product code on this datasheet choose from the options listed below in blue font and add the suffix to the base model #

GENERAL

Series: Smoothy	
Subseries: Smoothline	
Brand: Prolicht	
Division: Architectural	
Mounting Type: Suspension	
Mounting Location: Ceiling	
Subcategory: Profile	

Division. All Cinecetarat
Mounting Type: Suspension
Mounting Location: Ceiling
Subcategory: Profile
PHYSICAL
Shape: Oblong
Length (mm): 1230
Length (in): 48 $\frac{7}{16}$
Width (mm): 200
Width (in): 7 1/8
Height (mm): 120
Height (in): 4 ³ / ₄
Max. Overall Height (mm): 2120
Max. Overall Height (in): 82 $\frac{1}{2}$
Light Distribution: Direct
Weight (kg): 8.855
Weight (lbs): 19.48

Fixture Finish: SSR / BKV / CWI / CRY / HAB / UFT / ITA / RUA / FTG / MYG / LOD / PUS / FRO / FUP / KIA / POP / BLS / SPG / MEY / GOH / GUM / CHC / COM / ABZ / JAG / OBR / MOS / ROR

Fixture Material: Extruded Aluminum / Steel

Cable Details: 2000mm / 78 3/4"

Diffuser: PMMA - Opal or Micro-Prism

ELECTRICAL

Lamp Type: LED (Zhaga Standard)

Input Wattage (W): 42

Total Output Wattage (W): 38

Dimming: Tri-Mode (Non-Dimming and Phase Dimming (120Vac only) and 0-10V Dimming)

Driver Included: Yes

Driver Location: Integrated

Driver Type: Constant Current - Universal

Driver Class: Class 1

Input Voltage (V): 120 - 277

Constant Current (MA): 500

LED

Number of LEDs: 12

Color Temperature (°K): 3000 / 3500 / 4000

Max. Delivered Lumen (lm): 2920 / 3146 / 3210

CRI: >80 CRI

Lamp Life (hrs): 50000

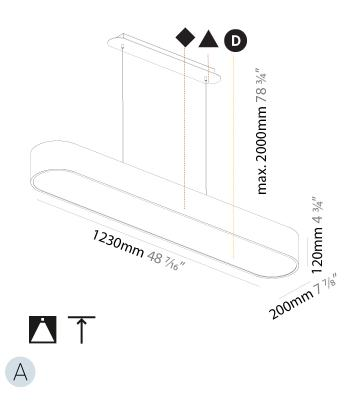
OPTICAL

RATINGS AND CERTIFICATIONS

Certified By: Certified for North American Standards

PROJECT		
TYPE		
SPECIFIER		
QUANTITY		
DATE		

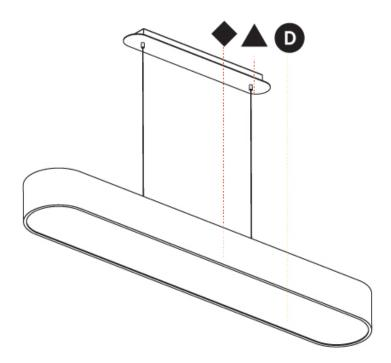






SMOOTHLINE SUSPENSION

A30273-





SMOOTHLINE SUSPENSION

A30275	-		_	-	-
base number	LED	Color	Finishes	Finishes	Diffuser
	Dimming	Temperature	(Diamond)	(Triangle)	Options

1.To build a product code in our configurator select the specify button on the base model # product page

2. To build a manual product code on this datasheet choose from the options listed below in blue font and add the suffix to the base model #

GENERAL

Series: Smoothy	
Subseries: Smoothline	
Brand: Prolicht	
Division: Architectural	
Mounting Type: Suspension	
Mounting Location: Ceiling	
Subcategory: Profile	

Mounting Type: Suspension
Mounting Location: Ceiling
Subcategory: Profile
PHYSICAL
Shape: Oblong
Length (mm): 1530
Length (in): 60 ¹ / ₄
Width (mm): 200
Width (in): 7 $\frac{7}{8}$
Height (mm): 120
Height (in): 4 ³ / ₄
Max. Overall Height (mm): 2120
Max. Overall Height (in): 82 ½
Light Distribution: Direct
Weight (kg): 10.765
Weight (lbs): 23.73
Diffuser: PMMA - Opal or Micro-Prism

Fixture Finish: SSR / BKV / CWI / CRY / HAB / UFT / ITA / RUA / FTG / MYG /

LOD / PUS / FRO / FUP / KIA / POP / BLS / SPG / MEY / GOH / GUM / CHC / COM / ABZ / JAG / OBR / MOS / ROR

Fixture Material: Extruded Aluminum / Steel

Cable Details: 2000mm / 78 3/4"

ELECTRICAL

Lamp Type: LED (Zhaga Standard)

Input Wattage (W): 52.5

Total Output Wattage (W): 45

Dimming: Tri-Mode (Non-Dimming and Phase Dimming (120Vac only) and 0-10V Dimming)

Driver Included: Yes

Driver Location: Integrated

Driver Type: Constant Current - Universal

Driver Class: Class 2

Input Voltage (V): 120 - 277

Constant Current (MA): 500

LED

Number of LEDs: 15

Color Temperature (°K): 3000 / 3500 / 4000

Max. Delivered Lumen (lm): 3650 / 3930 / 4010

CRI: >80 CRI

Lamp Life (hrs): 50000

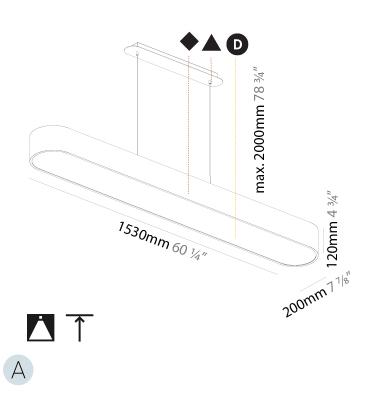
OPTICAL

RATINGS AND CERTIFICATIONS

Certified By: Certified for North American Standards

PROJECT	
ТҮРЕ	
SPECIFIER	
QUANTITY	
DATE	



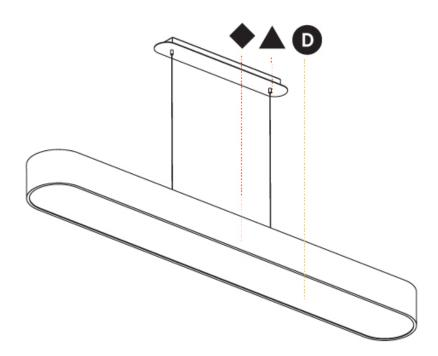




SMOOTHLINE SUSPENSION

A30275-

PROJECT
ТҮРЕ
SPECIFIER
QUANTITY
DATE





SMOOTHLINE SURFACE

A32966	-	-	-	-	
base number	LED	Color	Finishes	Diffuser	_
	Dimming	Temperature	(Diamond)	Ontions	

1.To build a product code in our configurator select the specify button on the base model # product page

2. To build a manual product code on this datasheet choose from the options listed below in blue font and add the suffix to the base model #

GENERAL

Series: Smoothy	
Subseries: Smoothline	
Brand: Prolicht	
Division: Architectural	
Mounting Type: Surface	
Mounting Location: Ceiling	
Subcategory: Ambient	

D	ivision: Architectural
М	lounting Type: Surface
М	Iounting Location: Ceiling
S	ubcategory: Ambient
P	HYSICAL
S	hape: Oval
Le	ength (mm): 630
Le	ength (in): 24 ¹³ / ₁₆
W	/idth (mm): 200
W	/idth (in): 7 1/ ₈
Н	leight (mm): 120
Н	leight (in): 4 ¾
Li	ight Distribution: Direct
W	Veight (kg): 3.403
W	/eight (lbs): 7.49
D	iffuser: PMMA - Opal or Micro-Prism
L	ixture Finish: SSR / BKV / CWI / CRY / HAB / UFT / ITA / RUA / FTG / MYG , OD / PUS / FRO / FUP / KIA / POP / BLS / SPG / MEY / GOH / GUM / CHC / OM / ABZ / JAG / OBR / MOS / ROR

Fixture Material: Extruded Aluminum / Steel

ELECTRICAL

Lamp Type: LED (Zhaga Standard)
Input Wattage (W): 21

Total Output Wattage (W): 18

Dimming: Tri-Mode (Non-Dimming and Phase Dimming (120Vac only) and 0-10V Dimming)

Driver Included: Yes

Driver Location: Integrated

Driver Type: Constant Current - Universal

Driver Class: Class 2

Input Voltage (V): 120 - 277

Constant Current (MA): 500

LED

Color Temperature (°K): 3000 / 3500 / 4000

Max. Delivered Lumen (lm): 1460 / 1568 / 1600

CRI: >80 CRI

Lamp Life (hrs): 50000

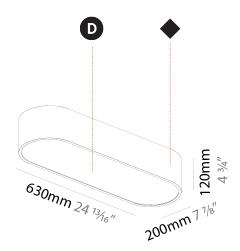
OPTICAL

RATINGS AND CERTIFICATIONS

Certified By: Certified for North American Standards





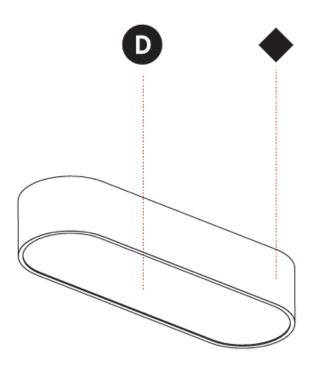






SMOOTHLINE SURFACE

A32966-





SMOOTHLINE SURFACE

A32968	-	-	-	-	
base number	LED	Color	Finishes	Diffuser	_
	Dimming	Temperature	(Diamond)	Ontions	

1.To build a product code in our configurator select the specify button on the base model # product page

2. To build a manual product code on this datasheet choose from the options listed below in blue font and add the suffix to the base model #

GENERAL

Series: Smoothy	
Subseries: Smoothline	
Brand: Prolicht	
Division: Architectural	
Mounting Type: Surface	
Mounting Location: Ceiling	
Subcategory: Ambient	

Division: Architectural
Mounting Type: Surface
Mounting Location: Ceiling
Subcategory: Ambient
PHYSICAL
Shape: Oval
Length (mm): 930
Length (in): 36 ⁵ / ₈
Width (mm): 200
Width (in): $7\frac{7}{8}$
Height (mm): 120
Height (in): 4 ³ / ₄
Light Distribution: Direct
Weight (kg): 5.108
Weight (lbs): 11.24
Diffuser: PMMA - Opal or Micro-Prism
Fixture Finish: SSR / BKV / CWI / CRY / HAB / UFT / ITA / RUA / FTG / MYG , LOD / PUS / FRO / FUP / KIA / POP / BLS / SPG / MEY / GOH / GUM / CHC /

 $\underline{\textbf{Fixture Material: Extruded Aluminum / Steel}}$

ELECTRICAL

Lamp Type: LED (Zhaga Standard)

COM / ABZ / JAG / OBR / MOS / ROR

Input Wattage (W): 31.5
Total Output Wattage (W): 27

Dimming: Tri-Mode (Non-Dimming and Phase Dimming (120Vac only) and 0-10V Dimming)

Driver Included: Yes

Driver Location: Integrated

Driver Type: Constant Current - Universal

Driver Class: Class 2

Input Voltage (V): 120 - 277

Constant Current (MA): 500

LED

Color Temperature (°K): 3000 / 3500 / 4000

Max. Delivered Lumen (lm): 2190 / 2362 / 2410

CRI: >80 CRI

Lamp Life (hrs): 50000

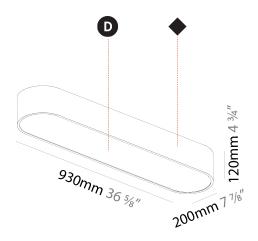
OPTICAL

RATINGS AND CERTIFICATIONS

Certified By: Certified for North American Standards





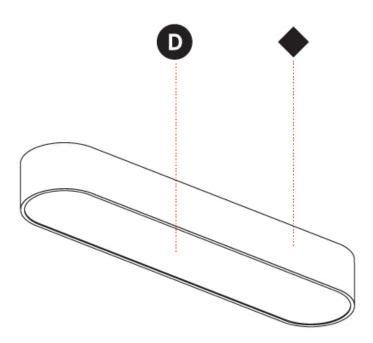






SMOOTHLINE SURFACE

A32968-





SMOOTHLINE SURFACE

A32970-	•		-	-
base number	LED	Color	Finishes	Diffuser

1.To build a product code in our configurator select the specify button on the base model # product page

2. To build a manual product code on this datasheet choose from the options listed below in blue font and add the suffix to the base model #

GENERAL

Series: Smoothy	
Subseries: Smoothline	
Brand: Prolicht	
Division: Architectural	
Mounting Type: Surface	
Mounting Location: Ceiling	
Subcategory: Ambient	

Mounting Location: Ceiling	
Subcategory: Ambient	
PHYSICAL	
Shape: Oval	
Length (mm): 1230	
Length (in): 48 ⁷ / ₁₆	
Width (mm): 200	
Width (in): 7 1/8	
Height (mm): 120	
Height (in): 4 ³ / ₄	
Light Distribution: Direct	
Diffuser: PMMA - Opal or Micro-Prism	
Fixture Finish: SSR / BKV / CWI / CRY / HAB / UFT / ITA / RUA / FTG / MY	/G

LOD / PUS / FRO / FUP / KIA / POP / BLS / SPG / MEY / GOH / GUM / CHC / COM / ABZ / JAG / OBR / MOS / ROR

Fixture Material: Extruded Aluminum / Steel

ELECTRICAL

Lamp Type: LED (Zhaga Standard)

Input Wattage (W): 42

Total Output Wattage (W): 36

Dimming: Tri-Mode (Non-Dimming and Phase Dimming (120Vac only) and 0-10V Dimming)

Driver Included: Yes

Driver Location: Integrated

Driver Type: Constant Current - Universal

Driver Class: Class 1

Input Voltage (V): 120 - 277

Constant Current (MA): 500

LED

Color Temperature (°K): 3000 / 3500 / 4000

Max. Delivered Lumen (lm): 2920 / 3146 / 3210

CRI: >80 CRI

Lamp Life (hrs): 50000

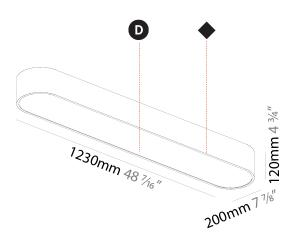
OPTICAL


RATINGS AND CERTIFICATIONS

Certified By: Certified for North American Standards

PROJECT	
TYPE	
SPECIFIER	
QUANTITY	
DATE	



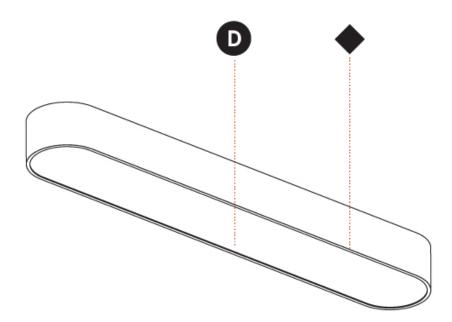






SMOOTHLINE SURFACE

A32970-





ZANEEN.

SMOOTHLINE SURFACE

A32972	-	-	-	-	
base number	LED	Color	Finishes	Diffuser	_
	Dimming	Temperature	(Diamond)	Ontions	

1.To build a product code in our configurator select the specify button on the base model # product page

2. To build a manual product code on this datasheet choose from the options listed below in blue font and add the suffix to the base model #

GENERAL

Series: Smoothy	
Subseries: Smoothline	
Brand: Prolicht	
Division: Architectural	
Mounting Type: Surface	
Mounting Location: Ceiling	
Subcategory: Ambient	

Mounting Location: Ceiling
Subcategory: Ambient
PHYSICAL
Shape: Oval
Length (mm): 1530
Length (in): 60 1/4
Width (mm): 200
Width (in): $7\frac{7}{8}$
Height (mm): 120
Height (in): 4 ³ / ₄
Light Distribution: Direct
Diffuser: PMMA - Opal or Micro-Prism

Fixture Finish: SSR / BKV / CWI / CRY / HAB / UFT / ITA / RUA / FTG / MYG / LOD / PUS / FRO / FUP / KIA / POP / BLS / SPG / MEY / GOH / GUM / CHC / COM / ABZ / JAG / OBR / MOS / ROR

Fixture Material: Extruded Aluminum / Steel

ELECTRICAL

Lamp Type: LED (Zhaga Standard)

Input Wattage (W): 52

Total Output Wattage (W): 45
Dimming: Tri-Mode (Non-Dimming and Phase Dimming (120Vac only)

and 0-10V Dimming)

Driver Included: Yes

Driver Location: Integrated

Driver Type: Constant Current - Universal

Driver Class: Class 2

Input Voltage (V): 120 - 277

Constant Current (MA): 500

LED

Color Temperature (°K): 3000 / 3500 / 4000

Max. Delivered Lumen (lm): 3650 / 3930 / 4010

CRI: >80 CRI

Lamp Life (hrs): 50000

OPTICAL

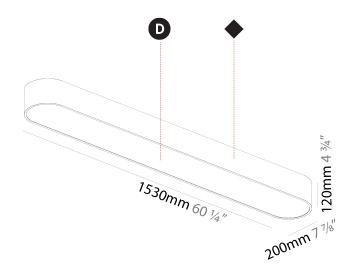
RATINGS AND CERTIFICATIONS

Certified By: Certified for North American Standards

IP rating: IP20







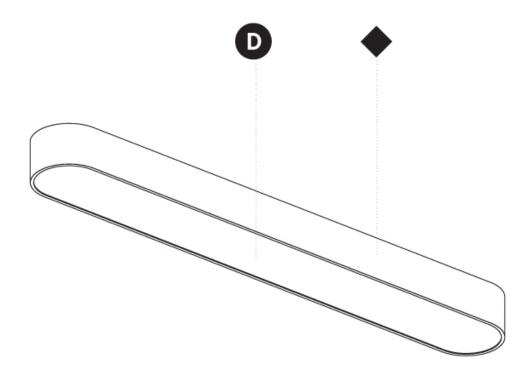


Page 15/34



SMOOTHLINE SURFACE

A32972-







A37514-

base number

LED Dimming Color Temperature

1.To build a product code in our configurator select the specify button on the base model # product page

2. To build a manual product code on this datasheet choose from the options listed below in blue font and add the suffix to the base model #

GENERAL

Series: Smoothy	
Subseries: Smoothline	
Brand: Prolicht	
Division: Architectural	
Mounting Type: Trimless	
Mounting Location: Ceiling	
Subcategory: Ambient	

Mounting Type: Trimless
Mounting Location: Ceiling
Subcategory: Ambient
PHYSICAL
Shape: Oval
Length (mm): 600
Length (in): 23 ⁵ / ₈
Width (mm): 195
Width (in): 7 11/16
Depth (mm): 165
Depth (in): 6 ½
Ceiling Thickness (mm): 10 / 12.5 / 15 / 25 / 30
Ceiling Thickness (in): 3/8 or 1/2 or 9/16 or 1 or 1 3/16
Min. Recessing Depth (mm): 180
Min. Recessing Depth (in): 7 1/16
Light Distribution: Direct
Weight (kg): 3.8
Weight (lbs): 7.6
Diffuser: PMMA - Opal
Fixture Material: Extruded Aluminum / Steel

ELECTRICAL

Depth Spot Inserts

Lamp Type: LED (Zhaga Standard)
Input Wattage (W): 20.5
Total Output Wattage (W): 18
Dimming: Tri-Mode (Non-Dimming and Phase Dimming (120Vac only) and 0-10V Dimming)
Driver Included: Yes

Upon Request: Unique Sizes Unique Ceiling Thickness Unique Mounting

Cut-out Measurements: 635mm / 25" x 230mm / 9 1/16"

Driver	Location:	Integrated

<u>Driver Type: Constant Current - Universal</u>

Driver Class: Class 2

Input Voltage (V): 120 - 277

Constant Current (MA): 500

LED

Color Temperature (°K): 3000 / 3500 / 4000

Max. Delivered Lumen (lm): 1560 / 1635 / 1710

CRI: >80 CRI

Lamp Life (hrs): 50000


Upon Request: RGB-W Tunable White Special Color Temperature CRI90

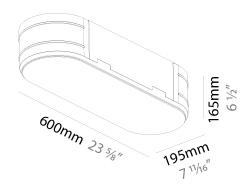
OPTICAL

RATINGS AND CERTIFICATIONS

Certified By: Certified for North American Standards

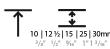
PROJECT	
ТҮРЕ	
SPECIFIER	
QUANTITY	
DATE	









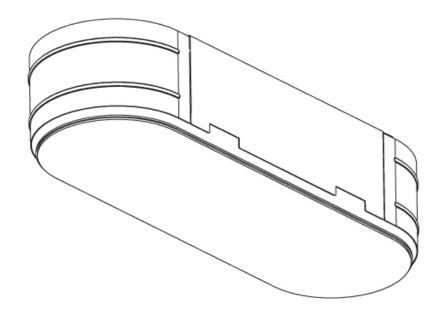






A37514-









A37516-

base number

1.To build a product code in our configurator select the specify button on the base model # product page

2. To build a manual product code on this datasheet choose from the options listed below in blue font and add the suffix to the base model #

GENERAL

Series: Smoothy	
Subseries: Smoothline	
Brand: Prolicht	
Division: Architectural	
Mounting Type: Trimless	
Mounting Location: Ceiling	
Subcategory: Ambient	

Mounting Type: Trimless
Mounting Location: Ceiling
Subcategory: Ambient
PHYSICAL
Shape: Oval
Length (mm): 900
Length (in): $35\frac{7}{16}$
Width (mm): 195
Width (in): 7 11/16
Depth (mm): 165
Depth (in): $6\frac{1}{2}$
Ceiling Thickness (mm): 10 / 12.5 / 15 / 25 / 30
Ceiling Thickness (in): 3/8 or 1/2 or 9/16 or 1 or 1 3/16
Min. Recessing Depth (mm): 180
Min. Recessing Depth (in): 7 1/16
Light Distribution: Direct
Weight (kg): 5.756
Weight (lbs): 12.66
Diffuser: PMMA - Opal
Fixture Material: Extruded Aluminum / Steel
Cut-out Measurements: 935mm / 36 15/16" x 230mm / 9 1/16"

ELECTRICAL

Depth Spot Inserts

Lamp Type: LED (Zhaga Standard)
Input Wattage (W): 31.5
Total Output Wattage (W): 27
Dimming: Tri-Mode (Non-Dimming and Phase Dimming (120Vac only) and 0-10V Dimming)
Driver Included: Yes

Upon Request: Unique Sizes Unique Ceiling Thickness Unique Mounting

Driver	Location:	Integrated

Driver Type: Constant Current - Universal

Driver Class: Class 2

Input Voltage (V): 120 - 277

Constant Current (MA): 500

Color Temperature (°K): 3000 / 3500 / 4000

Max. Delivered Lumen (lm): 2340 / 2518 / 2570

CRI: >80 CRI

Lamp Life (hrs): 50000

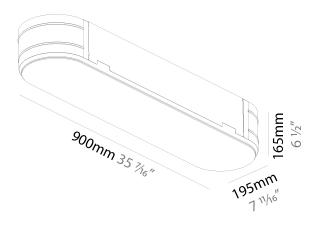
Upon Request: RGB-W Tunable White Special Color Temperature CRI90

RATINGS AND CERTIFICATIONS

Certified By: Certified for North American Standards

PROJECT		
TYPE		
SPECIFIER		
QUANTITY		
DATE		









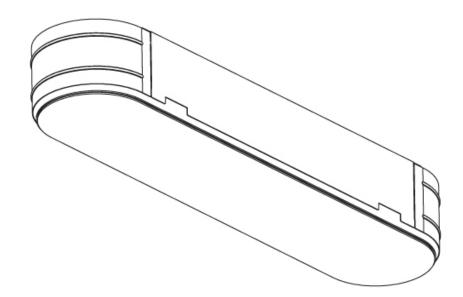






A37516-

PROJECT	
TYPE	-
SPECIFIER	_
QUANTITY	-
DATE	-







Λ	3	7	5	1	Q	_
м		•	. 1		റ	-

base number

1.To build a product code in our configurator select the specify button on the base model # product page

2. To build a manual product code on this datasheet choose from the options listed below in blue font and add the suffix to the base model #

GENERAL

Series: Smoothy	
Subseries: Smoothline	
Brand: Prolicht	
Division: Architectural	
Mounting Type: Trimless	
Mounting Location: Ceiling	
Subcategory: Ambient	

Mounting Type: Trimless Mounting Location: Ceiling Subcategory: Ambient PHYSICAL Shape: Oval Length (mm): 1200 Length (in): 47 ½ Width (mm): 195 Width (in): 7 ½ Depth (in): 6 ½ Ceiling Thickness (mm): 10 / 12.5 / 15 / 25 / 30 Ceiling Thickness (in): 3/8 or 1/2 or 9/16 or 1 or 1 3/16 Min. Recessing Depth (in): 7 ½ Light Distribution: Direct Weight (kg): 7.6 Weight (lbs): 16.72 Diffuser: PMMA - Opal Fixture Material: Extruded Aluminum / Steel Cut-out Measurements: 1235mm / 48 5/8" x 230mm / 9 1/16"	
Subcategory: Ambient PHYSICAL Shape: Oval Length (mm): 1200 Length (in): 47 ½ Width (mm): 195 Width (in): 7 ½ Depth (mm): 165 Depth (in): 6 ½ Ceiling Thickness (mm): 10 / 12.5 / 15 / 25 / 30 Ceiling Thickness (in): 3/8 or 1/2 or 9/16 or 1 or 1 3/16 Min. Recessing Depth (mm): 180 Min. Recessing Depth (in): 7 ½ Light Distribution: Direct Weight (kg): 7.6 Weight (lbs): 16.72 Diffuser: PMMA - Opal Fixture Material: Extruded Aluminum / Steel	Mounting Type: Trimless
PHYSICAL Shape: Oval Length (mm): 1200 Length (in): 47 ½ Width (mm): 195 Width (in): 7 ½ Epth (in): 6 ½ Depth (mm): 165 Depth (in): 6 ½ Ceiling Thickness (mm): 10 / 12.5 / 15 / 25 / 30 Ceiling Thickness (in): 3/8 or 1/2 or 9/16 or 1 or 1 3/16 Min. Recessing Depth (mm): 180 Min. Recessing Depth (in): 7 ½ Light Distribution: Direct Weight (kg): 7.6 Weight (lbs): 16.72 Diffuser: PMMA - Opal Fixture Material: Extruded Aluminum / Steel	Mounting Location: Ceiling
Shape: Oval Length (mm): 1200 Length (in): $47^{\frac{1}{4}}_4$ Width (mm): 195 Width (in): $7^{\frac{11}{16}}_{16}$ Depth (mm): 165 Depth (in): $6^{\frac{1}{2}}_2$ Ceilling Thickness (mm): $10 / 12.5 / 15 / 25 / 30$ Ceilling Thickness (in): $3/8$ or $1/2$ or $9/16$ or 1 or 1 $3/16$ Min. Recessing Depth (mm): 180 Min. Recessing Depth (in): $7^{\frac{1}{4}}_{16}$ Light Distribution: Direct Weight (kg): 7.6 Weight (lbs): 16.72 Diffuser: PMMA - Opal Fixture Material: Extruded Aluminum / Steel	Subcategory: Ambient
Length (mm): 1200 Length (in): $47\frac{1}{4}$ Width (mm): 195 Width (in): $7\frac{11}{16}$ Depth (mm): 165 Depth (in): $6\frac{1}{2}$ Ceiling Thickness (mm): $10 / 12.5 / 15 / 25 / 30$ Ceiling Thickness (in): $3/8$ or $1/2$ or $9/16$ or 1 or 1 $3/16$ Min. Recessing Depth (mm): 180 Min. Recessing Depth (in): $7\frac{1}{16}$ Light Distribution: Direct Weight (kg): 7.6 Weight (lbs): 16.72 Diffuser: PMMA - Opal Fixture Material: Extruded Aluminum / Steel	PHYSICAL
Length (in): $47\frac{1}{4}$ Width (mm): 195 Width (in): $7\frac{11}{16}$ Depth (mm): 165 Depth (in): $6\frac{1}{2}$ Ceiling Thickness (mm): $10 / 12.5 / 15 / 25 / 30$ Ceiling Thickness (in): $3/8$ or $1/2$ or $9/16$ or 1 or 1 $3/16$ Min. Recessing Depth (mm): 180 Min. Recessing Depth (in): $7\frac{1}{16}$ Light Distribution: Direct Weight (kg): 7.6 Weight (lbs): 16.72 Diffuser: PMMA - Opal Fixture Material: Extruded Aluminum / Steel	Shape: Oval
Width (mm): 195 Width (in): $7^{11}\!\!/_{16}$ Depth (mm): 165 Depth (in): $6^{11}\!\!/_{2}$ Ceiling Thickness (mm): $10 / 12.5 / 15 / 25 / 30$ Ceiling Thickness (in): $3/8$ or $1/2$ or $9/16$ or 1 or 1 $3/16$ Min. Recessing Depth (mm): 180 Min. Recessing Depth (in): $7^{11}\!\!/_{16}$ Light Distribution: Direct Weight (kg): 7.6 Weight (lbs): 16.72 Diffuser: PMMA - Opal Fixture Material: Extruded Aluminum / Steel	Length (mm): 1200
Width (in): $7^{11}\!\!/_{16}$ Depth (mm): 165 Depth (in): $6^{11}\!\!/_{2}$ Ceiling Thickness (mm): $10 / 12.5 / 15 / 25 / 30$ Ceiling Thickness (in): $3/8$ or $1/2$ or $9/16$ or 1 or 1 $3/16$ Min. Recessing Depth (mm): 180 Min. Recessing Depth (in): $7^{11}\!\!/_{16}$ Light Distribution: Direct Weight (kg): 7.6 Weight (lbs): 16.72 Diffuser: PMMA - Opal Fixture Material: Extruded Aluminum / Steel	Length (in): 47 1/4
Depth (mm): 165 Depth (in): 6 ½ Ceiling Thickness (mm): 10 / 12.5 / 15 / 25 / 30 Ceiling Thickness (in): 3/8 or 1/2 or 9/16 or 1 or 1 3/16 Min. Recessing Depth (mm): 180 Min. Recessing Depth (in): 7 ½ Light Distribution: Direct Weight (kg): 7.6 Weight (lbs): 16.72 Diffuser: PMMA - Opal Fixture Material: Extruded Aluminum / Steel	Width (mm): 195
Depth (in): 6 ½ Ceiling Thickness (mm): 10 / 12.5 / 15 / 25 / 30 Ceiling Thickness (in): 3/8 or 1/2 or 9/16 or 1 or 1 3/16 Min. Recessing Depth (mm): 180 Min. Recessing Depth (in): 7 ½ Light Distribution: Direct Weight (kg): 7.6 Weight (lbs): 16.72 Diffuser: PMMA - Opal Fixture Material: Extruded Aluminum / Steel	Width (in): 7 11/16
Ceiling Thickness (mm): 10 / 12.5 / 15 / 25 / 30 Ceiling Thickness (in): 3/8 or 1/2 or 9/16 or 1 or 1 3/16 Min. Recessing Depth (mm): 180 Min. Recessing Depth (in): 7 ½ Light Distribution: Direct Weight (kg): 7.6 Weight (lbs): 16.72 Diffuser: PMMA - Opal Fixture Material: Extruded Aluminum / Steel	Depth (mm): 165
Ceiling Thickness (in): 3/8 or 1/2 or 9/16 or 1 or 1 3/16 Min. Recessing Depth (mm): 180 Min. Recessing Depth (in): 7 ½6 Light Distribution: Direct Weight (kg): 7.6 Weight (lbs): 16.72 Diffuser: PMMA - Opal Fixture Material: Extruded Aluminum / Steel	Depth (in): 6 ½
Min. Recessing Depth (mm): 180 Min. Recessing Depth (in): 7 ½6 Light Distribution: Direct Weight (kg): 7.6 Weight (lbs): 16.72 Diffuser: PMMA - Opal Fixture Material: Extruded Aluminum / Steel	Ceiling Thickness (mm): 10 / 12.5 / 15 / 25 / 30
Min. Recessing Depth (in): 7 ½ Light Distribution: Direct Weight (kg): 7.6 Weight (lbs): 16.72 Diffuser: PMMA - Opal Fixture Material: Extruded Aluminum / Steel	Ceiling Thickness (in): 3/8 or 1/2 or 9/16 or 1 or 1 3/16
Light Distribution: Direct Weight (kg): 7.6 Weight (lbs): 16.72 Diffuser: PMMA - Opal Fixture Material: Extruded Aluminum / Steel	Min. Recessing Depth (mm): 180
Weight (kg): 7.6 Weight (lbs): 16.72 Diffuser: PMMA - Opal Fixture Material: Extruded Aluminum / Steel	Min. Recessing Depth (in): 7 1/16
Weight (lbs): 16.72 Diffuser: PMMA - Opal Fixture Material: Extruded Aluminum / Steel	Light Distribution: Direct
Diffuser: PMMA - Opal Fixture Material: Extruded Aluminum / Steel	Weight (kg): 7.6
Fixture Material: Extruded Aluminum / Steel	Weight (lbs): 16.72
·	Diffuser: PMMA - Opal
Cut-out Measurements: 1235mm / 48 5/8" x 230mm / 9 1/16"	Fixture Material: Extruded Aluminum / Steel
	Cut-out Measurements: 1235mm / 48 5/8" x 230mm / 9 1/16"

ELECTRICAL

Depth Spot Inserts

Lamp Type: LED (Zhaga Standard)
Input Wattage (W): 42
Total Output Wattage (W): 36
Dimming: Tri-Mode (Non-Dimming and Phase Dimming (120Vac only) and 0-10V Dimming)
Driver Included: Yes

Upon Request: Unique Sizes Unique Ceiling Thickness Unique Mounting

Driver Location: Integrated

Driver Type: Constant Current - Universal

Driver Class: Class 2

Input Voltage (V): 120 - 277

Constant Current (MA): 500

Color Temperature (°K): 3000 / 3500 / 4000

Max. Delivered Lumen (lm): 3120 / 3352 / 3420

Lamp Life (hrs): 50000


Upon Request: RGB-W Tunable White Special Color Temperature CRI90

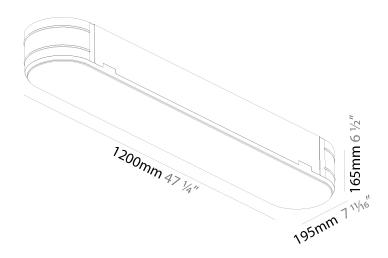
OPTICAL

RATINGS AND CERTIFICATIONS

Certified By: Certified for North American Standards

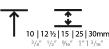
PROJECT	
ТҮРЕ	
SPECIFIER	
QUANTITY	
DATE	









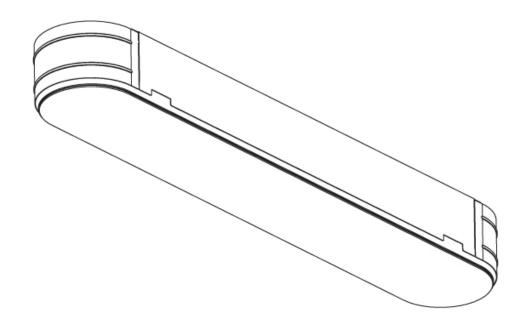






A37518-

PROJECT	
TYPE	
SPECIFIER	_
QUANTITY	_
DATE	_







A37520-

base number

1.To build a product code in our configurator select the specify button on the base model # product page

2. To build a manual product code on this datasheet choose from the options listed below in blue font and add the suffix to the base model #

GENERAL

Series: Smoothy	
Subseries: Smoothline	
Brand: Prolicht	
Division: Architectural	
Mounting Type: Trimless	
Mounting Location: Ceiling	
Subcategory: Ambient	

Mounting Type: Trimless
Mounting Location: Ceiling
Subcategory: Ambient
PHYSICAL
Shape: Oval
Length (mm): 1500
Length (in): 59 ½
Width (mm): 195
Width (in): 7 11/16
Depth (mm): 165
Depth (in): 6 ½
Ceiling Thickness (mm): 10 / 12.5 / 15 / 25 / 30
Ceiling Thickness (in): 3/8 or 1/2 or 9/16 or 1 or 1 3/16
Min. Recessing Depth (mm): 180
Min. Recessing Depth (in): 7 ½
Light Distribution: Direct
Weight (kg): 9.4
Weight (lbs): 20.68
Diffuser: PMMA - Opal
Fixture Material: Extruded Aluminum / Steel
Cut-out Measurements: 1535mm / 60 7/16" x 230mm / 9 1/16"

ELECTRICAL

Depth Spot Inserts

Lamp Type: LED (Zhaga Standard)
Input Wattage (W): 52.5
Total Output Wattage (W): 45
Dimming: Tri-Mode (Non-Dimming and Phase Dimming (120Vac only) and 0-10V Dimming)
Driver Included: Yes

Upon Request: Unique Sizes Unique Ceiling Thickness Unique Mounting

Driver Location: Integrated

Bitter Edeation integrated			
	Driver Type: Constant Current Unive		

Driver Type: Constant Current - Universal

Driver Class: Class 2 Input Voltage (V): 120 - 277

Constant Current (MA): 500

Color Temperature (°K): 3000 / 3500 / 4000

Max. Delivered Lumen (lm): 3890 / 4194 / 4280

CRI: >80 CRI


Lamp Life (hrs): 50000

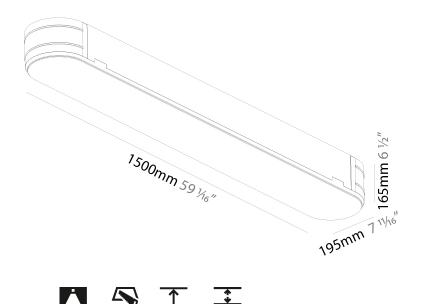
Upon Request: RGB-W Tunable White Special Color Temperature CRI90

RATINGS AND CERTIFICATIONS

Certified By: Certified for North American Standards

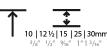
PROJECT	
TYPE	
SPECIFIER	
QUANTITY	
DATE	









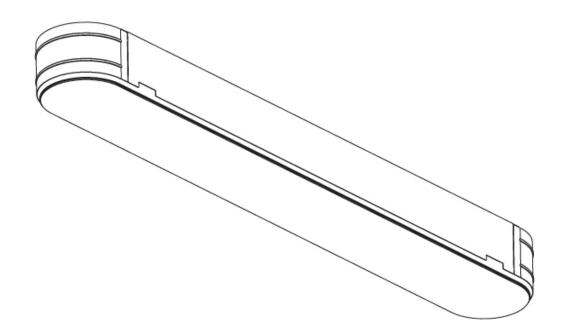






A37520-

PROJECT	
YPE	
SPECIFIER	
QUANTITY	
DATE	





SMOOTHLINE RECESSED

A37749	•	-	-	-	
base number	LED	Color	Finishes	Diffuser	

1.To build a product code in our configurator select the specify button on the base model # product page

2. To build a manual product code on this datasheet choose from the options listed below in blue font and add the suffix to the base model #

GENERAL

Series: Smoothy	
Subseries: Smoothline	
Brand: Prolicht	
Division: Architectural	
Mounting Type: Recessed	
Mounting Location: Ceiling	
Subcategory: Ambient	

Division: Architectural
Mounting Type: Recessed
Mounting Location: Ceiling
Subcategory: Ambient
PHYSICAL
Shape: Oval
Length (mm): 652
Length (in): 25 11/16
Width (mm): 222
Width (in): 8 ³ / ₄
Depth (mm): 150
Depth (in): 5 1/8
Ceiling Thickness (mm): 10 / 12.5 / 15 / 25
Ceiling Thickness (in): 3/8 or 1/2 or 9/16 or 1
Min. Recessing Depth (mm): 160
Min. Recessing Depth (in): 6 5/16
Light Distribution: Direct
Weight (kg): 4.033
Weight (lbs): 8.87
Diffuser: PMMA - Opal or Micro-Prism
Fixture Finish: SSR / BKV / CWI / CRY / HAB / UFT / ITA / RUA / FTG / MYG LOD / PUS / FRO / FUP / KIA / POP / BLS / SPG / MEY / GOH / GUM / CHC /

COM / ABZ / JAG / OBR / MOS / ROR Fixture Material: Extruded Aluminum / Steel

Cut-out Measurements: 635mm / 25" x 205mm / 8 1/16"

ELECTRICAL

Lamp Type: LED (Zhaga Standard)
Input Wattage (W): 21
Total Output Wattage (W): 18
Dimming: Tri-Mode (Non-Dimming and Phase Dimming (120Vac only) and 0-10V Dimming)
Driver Included: Yes
Driver Location: Integrated
Driver Type: Constant Current - Universal
Driver Class: Class 2
Input Voltage (V): 120 - 277
Constant Current (MA): 500

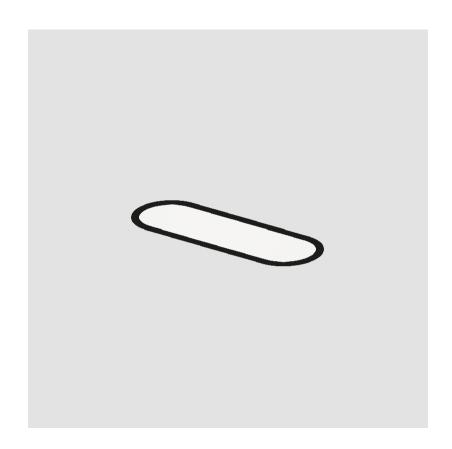
Color Temperature (°K): 3000 / 3500 / 4000 Max. Delivered Lumen (lm): 1430 / 1539 / 1570 CRI: >80 CRI Lamp Life (hrs): 50000

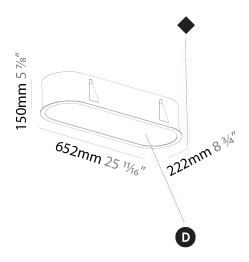
OPTICAL

RATINGS AND CERTIFICATIONS

Certified By: Certified for North American Standards IP rating: IP20

PROJECT		
TYPE		
SPECIFIER		
QUANTITY		
DATE		















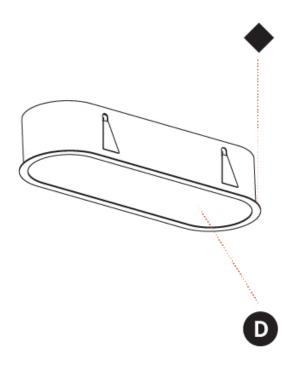




SMOOTHLINE RECESSED

A37749-

PROJECT	
TYPE	
SPECIFIER	
QUANTITY	
DATE	





SMOOTHLINE RECESSED

base number

Color Finishes Diffuser
Temperature (Diamond) Options

1.To build a product code in our configurator select the specify button on the base model # product page

2. To build a manual product code on this datasheet choose from the options listed below in blue font and add the suffix to the base model #

GENERAL

Series: Smoothy	
Subseries: Smoothline	
Brand: Prolicht	
Division: Architectural	
Mounting Type: Recessed	
Mounting Location: Ceiling	
Subcategory: Ambient	

Division: Architectural
Mounting Type: Recessed
Mounting Location: Ceiling
Subcategory: Ambient
PHYSICAL
Shape: Oval
Length (mm): 952
Length (in): 37 ½
Width (mm): 222
Width (in): 8 ³ / ₄
Depth (mm): 150
Depth (in): 5 $\frac{7}{8}$
Ceiling Thickness (mm): 10 / 12.5 / 15 / 25
Ceiling Thickness (in): 3/8 or 1/2 or 9/16 or 1
Min. Recessing Depth (mm): 160
Min. Recessing Depth (in): 6 $\frac{5}{16}$
Light Distribution: Direct
Weight (kg): 5.93
Weight (lbs): 13.05
Diffuser: PMMA - Opal or Micro-Prism
Fixture Finish: SSR / BKV / CWI / CRY / HAB / UFT / ITA / RUA / FTG / MYG / LOD / PUS / FRO / FUP / KIA / POP / BLS / SPG / MEY / GOH / GUM / CHC /

Fixture Material: Extruded Aluminum / Steel

COM / ABZ / JAG / OBR / MOS / ROR

Cut-out Measurements: 935mm / 36 13/16" x 205mm / 8 1/16"

ELECTRICAL

Lamp Type: LED (Zhaga Standard)
Input Wattage (W): 31.9
Total Output Wattage (W): 27
Dimming: Tri-Mode (Non-Dimming and Phase Dimming (120Vac only) and 0-10V Dimming)
Driver Included: Yes
Driver Location: Integrated
Driver Type: Constant Current - Universal
Driver Class: Class 2
Input Voltage (V): 120 - 277
Constant Current (MA): 500

LED

Color Temperature (°K): 3000 / 3500 / 4000

Max. Delivered Lumen (lm): 2140 / 2303 / 2350

CRI: >80 CRI

Lamp Life (hrs): 50000


OPTICAL

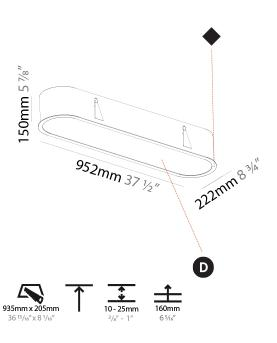
RATINGS AND CERTIFICATIONS

Certified By: Certified for North American Standards

IP rating: IP20

PROJECT		
TYPE		
SPECIFIER		
QUANTITY		
DATE		





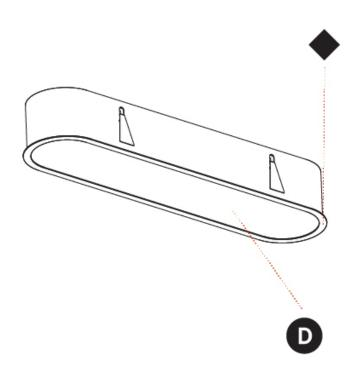






SMOOTHLINE RECESSED

A37756-





ZANEEN_®

SMOOTHLINE RECESSED

A37757	-	-	-	-	
base number	LED	Color	Finishes	Diffuser	_
	Dimming	Temperature	(Diamond)	Ontions	

 ${\it 1. To \ build \ a \ product \ code \ in \ our \ configurator \ select \ the \ specify \ button \ on}}$ the base model # product page

2. To build a manual product code on this datasheet choose from the options listed below in blue font and add the suffix to the base model #

GENERAL

Series: Smoothy	
Subseries: Smoothline	
Brand: Prolicht	
Division: Architectural	
Mounting Type: Recessed	
Mounting Location: Ceiling	
Subcategory: Ambient	

vivision: Architectural
lounting Type: Recessed
lounting Location: Ceiling
ubcategory: Ambient
HYSICAL
hape: Oval
ength (mm): 1252
ength (in): 49 ½
/idth (mm): 222
/idth (in): 8 ³ / ₄
epth (mm): 150
epth (in): 5 1/8
eiling Thickness (mm): 10 / 12.5 / 15 / 25
eiling Thickness (in): 3/8 or 1/2 or 9/16 or 1
lin. Recessing Depth (mm): 160
Iin. Recessing Depth (in): 6 ½
ight Distribution: Direct
/eight (kg): 7.634
Veight (lbs): 16.80
iffuser: PMMA - Opal or Micro-Prism
ixture Finish: SSR / BKV / CWI / CRY / HAB / UFT / ITA / RUA / FTG / MYG / OD / PUS / FRO / FUP / KIA / POP / BLS / SPG / MEY / GOH / GUM / CHC /

COM / ABZ / JAG / OBR / MOS / ROR Fixture Material: Extruded Aluminum / Steel

ELECTRICAL
Lamp Type: LED (Zhaga Standard)
Input Wattage (W): 41.8
Total Output Wattage (W): 36
Dimming: Tri-Mode (Non-Dimming and Phase Dimming (120Vac only) and 0-10V Dimming)
Driver Included: Yes
Driver Location: Integrated
Driver Type: Constant Current - Universal
Driver Class: Class 2
Input Voltage (V): 120 - 277
Constant Current (MA): 500
LED
Color Temperature (°K): 3000 / 3500 / 4000

Cut-out Measurements: 1235mm / 48 5/8" x 205mm / 8 1/16"


olor Temperature (°K): 3000 / 3500 / 4000 Max. Delivered Lumen (lm): 2860 / 3077 / 3140 CRI: >80 CRI Lamp Life (hrs): 50000

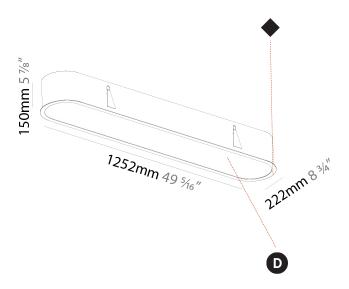
OPTICAL

RATINGS AND CERTIFICATIONS

Certified By: Certified for North American Standards IP rating: IP20

PROJECT	
ТҮРЕ	
SPECIFIER	
QUANTITY	
DATE	













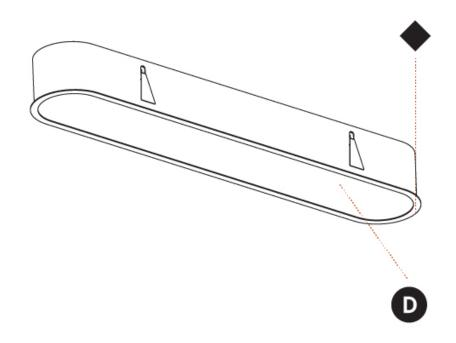






SMOOTHLINE RECESSED

A37757-





SMOOTHLINE RECESSED

A37761-	•		-	-	
base number	LED Dimming	Color	Finishes	Diffuser	

1.To build a product code in our configurator select the specify button on the base model # product page

2. To build a manual product code on this datasheet choose from the options listed below in blue font and add the suffix to the base model #

GENERAL

Series: Smoothy	
Subseries: Smoothline	
Brand: Prolicht	
Division: Architectural	
Mounting Type: Recessed	
Mounting Location: Ceiling	
Subcategory: Ambient	

=
Division: Architectural
Mounting Type: Recessed
Mounting Location: Ceiling
Subcategory: Ambient
PHYSICAL
Shape: Oval
Length (mm): 1552
Length (in): 61 1/8
Width (mm): 222
Width (in): 8 ¾
Depth (mm): 150
Depth (in): 5 1/8
Ceiling Thickness (mm): 10 / 12.5 / 15 / 25
Ceiling Thickness (in): 3/8 or 1/2 or 9/16 or 1
Min. Recessing Depth (mm): 160
Min. Recessing Depth (in): $6\frac{5}{16}$
Light Distribution: Direct
Weight (kg): 8.895
Weight (lbs): 19.57
Diffuser: PMMA - Opal or Micro-Prism
Fixture Finish: SSR / BKV / CWI / CRY / HAB / UFT / ITA / RUA / FTG / MYG / LOD / PUS / FRO / FUP / KIA / POP / BLS / SPG / MEY / GOH / GUM / CHC /

Fixture Material: Extruded Aluminum / Steel

COM / ABZ / JAG / OBR / MOS / ROR

Cut-out Measurements: 1535mm / 60 7/16" x 205mm / 8 1/16"

ELECTRICAL


Input Wa	ttage (W): 52.8
Total Ou	tput Wattage (W): 45
_	;: Tri-Mode (Non-Dimming and Phase Dimming (120Vac only) V Dimming)
Driver Inc	cluded: Yes
Driver Lo	cation: Integrated
Driver Ty	pe: Constant Current - Universal
Driver Cla	ass: Class 2
Input Vol	tage (V): 120 - 277
Constant	: Current (MA): 500


Color Temperature (°K): 3000 / 3500 / 4000 Max. Delivered Lumen (lm): 3570 / 3842 / 3920 CRI: >80 CRI Lamp Life (hrs): 50000

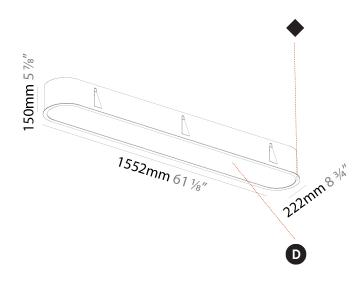
OPTICAL

RATINGS AND CERTIFICATIONS

Certified By: Certified for North American Standards IP rating: IP20

















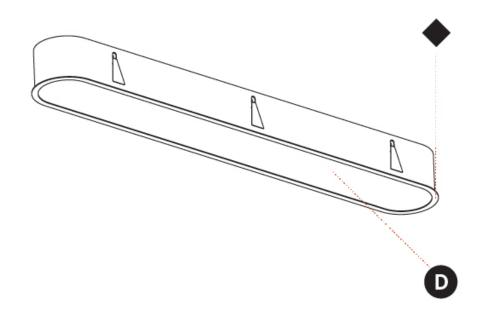




SMOOTHLINE RECESSED

A37761-

PROJECT	
TYPE	_
SPECIFIER	_
QUANTITY	_
DATE	_







SMOOTHY

COLOR FINISH CHART

PROJECT	
TYPE	
SPECIFIER	
QUANTITY	
DATE	

Fixture Finish



Digital: Not all screens are calibrated the same, and therefore, colors will appear differently between screens. **Physical:** When texture is involved, there will be variations in color, character and tone within a product series and between product families.

Gun Metal: No Gun Metal finish is alike. It combines a mixture of transparent and black color particles which ensures a highly individual effect and no luminaire being identical. **Champagne Cream, Copper Mine, Ancient Bronze + Jazz Gold:** These finishes have slight fading from specific powder coating production. Each luminaire will slightly vary.





SMOOTHY

	PROJECT
	TYPE
	SPECIFIER
	QUANTITY
	DATE

LEGEND

T T	Var tr		a NR		special LED (upon request) PGP_PGPW_tunable
<u></u>	floor-mounted	Á	pivotable	⊛	special LED (upon request) RGB, RGBW, tunable, gold+, meat+, art+, fashion+
7	wall and ceiling: recessed and surface mounted	S	rotating	0	warm dim / natural dimming LED
\uparrow	ceiling-mounted and wall-mounted	Œ	illuminate tilted	0	rechargeable battery powered
\rightarrow	wall-mounted	I	color of suspension cable	THESE	fixture with natural vivid LED (upon request)
Y	omni-directional light distribution	←	length of suspension cable	CRI	color rendering index
	direct light distribution		reflector degree selection	(K)	color temperature
	direct/indirect light distribution	s s	super spot	LM	lumen (luminous flux)
Y	indirect light distribution	*	lens	₩)	efficacy (lumens per watt)
	asymmetric light distribution	8	lens pack	UGR	Unified Glare Rating (UGR) range from 5-40
	aura light distribution	0	shine ring	*	marine grade (AISI 316 stainless steel)
R	round wall or ceiling cut-out	0	integrated shine ring with diffuser	3	walk on
Z)	square wall or ceiling cut-out	Ġ	free individual colors 01-29	②	drive on
4	the supplied jig specifies the cutout dimensions	C	individual colors: 00 (free of charge), 01-25 (extra charge)	DSC	Dark Sky Compliance
□ +,+	minimum distance (meters) lamp - object	♦	luminaire part to be colored (F1)	Ġ	Americans with Disabilities Act (less than 4" off the wall located between 27"-84" from floor)
$\hat{\perp}$	recessed depth	lack	luminaire part to be colored (F2)		lamp protected against explosion
1	ceiling thickness in mm	•	luminaire part to be colored (F3)		blown glass using traditional methods by master glass blower
1	ceiling thickness selection		luminaire part to be colored (F4)	()	acoustic material
	dimmable DP (phase), DV (0-10V), DD (dali), DS (step-dim)	•	luminaire part to be colored (F5)		protection class I, protection insulation
<u>جه</u>	included or excluded LED driver/transformer/ control gear	•	color of 3-circuit adaptor		protection class II, protection insulation
8	separately switchable	\odot	indirect diffuser	. (II)	ETL Certified to UL and CSA Standards
9	sensor	O	direct diffuser	ւ Մ) ու	UL Certified to UL and CSA Standards
	remote control	\odot	ball-proof (upon request)	(1)	CSA Certified to UL and CSA Standards
9	available upon request	0	accessory	(Z)	Certified for North American Standards

IP RATING

IP20	protected against ingress of solid bodies greater than 12.5mm (finger)
IP33	protected against ingress of solid bodies greater than 2.5mm protected against sprays of water up to 60 degrees from the vertical (rain)
IP40	protected against ingress of solid bodies greater than 1mm (wire) no protection against the ingress of moisture
IP43	protected against ingress of solid bodies greater than 1mm (wire) protected against sprays of water up to 60 degrees from the vertical (rain)
IP44	protected against ingress of solid bodies greater than 1mm (wire) protected against water splashed from all directions
IP54	protected against limited ingress of dust (wet rooms/covered outdoor areas) protected against water splashed from all directions
IP65	protected against ingress of dust protected against jets of water
IP66	protected against ingress of dust protected against powerful jets of water or heavy seas
IP67	protected against ingress of dust protected against immersion of water between 15cm - 1m for 30 minutes
IP68	protected against ingress of dust protected against immersion of water under pressure for long periods

IK RATING

above the surface)

IK02	above the surface)
IK03	protected against 0.35 joules impact (equivalent to 0.25kg mass dropped from 140mm above the surface)
IK04	protected against 0.5 joules impact (equivalent to 0.25kg mass dropped from 200mm above the surface)
IK05	protected against 0.7 joules impact (equivalent to 0.25kg mass dropped from 280mm above the surface)
IKO6	protected against 1 joules impact (equivalent to 0.25kg mass dropped from 400mm above the surface)
1K07	protected against 2 joules impact (equivalent to 0.5kg mass dropped from 400mm above the surface)
IKOB	protected against 5 joules impact (equivalent to 1.7kg mass dropped from 300mm above the surface)
IK09	protected against 10 joules impact (equivalent to 5.0kg mass dropped from 200mm above the surface)

protected against 20 joules impact (equivalent to 5.0kg mass dropped from 400mm above the surface)

protected against 0.14 joules impact (equivalent to 0.25kg mass dropped from 56mm

protected against 0.2 joules impact (equivalent to 0.25kg mass dropped from 80mm