SMOOTHLINE SUSPENSION

| A30269 | - | - | - | - | |
|-------------|---------|-------------|-----------|----------|---|
| base number | LED | Color | Finishes | Diffuser | _ |
| | Dimming | Temperature | (Diamond) | Ontions | |

1.To build a product code in our configurator select the specify button on the base model # product page

2. To build a manual product code on this datasheet choose from the options listed below in blue font and add the suffix to the base model #

GENERAL

| Series: Smoothy | |
|----------------------------|--|
| Subseries: Smoothline | |
| Brand: Prolicht | |
| Division: Architectural | |
| Mounting Type: Suspension | |
| Mounting Location: Ceiling | |
| Subcategory: Ambient | |

| Mounting Type: Suspension |
|---|
| Mounting Location: Ceiling |
| Subcategory: Ambient |
| PHYSICAL |
| Shape: Oval |
| Length (mm): 630 |
| Length (in): 24 ¹³ / ₁₆ |
| Width (mm): 200 |
| Width (in): 7 $\frac{7}{8}$ |
| Height (mm): 120 |
| Height (in): 4 ³ / ₄ |
| Max. Overall Height (mm): 2120 |
| Max. Overall Height (in): 82 $\frac{1}{2}$ |
| Light Distribution: Direct |
| Weight (kg): 5.043 |
| Weight (lbs): 11.40 |
| Diffuser: PMMA - Onal or Micro-Prism |

Diffuser: PMMA - Opal or Micro-Prism

Fixture Finish: SSR / BKV / CWI / CRY / HAB / UFT / ITA / RUA / FTG / MYG / LOD / PUS / FRO / FUP / KIA / POP / BLS / SPG / MEY / GOH / GUM / CHC /

LOD / PUS / FRO / FUP / KIA / POP / BLS / SPG / MEY / GOH / GUM / CHC COM / ABZ / JAG / OBR / MOS / ROR

Fixture Material: Extruded Aluminum / Steel

Cable Details: 2000mm / 78 3/4"

ELECTRICAL

Lamp Type: LED (Zhaga Standard)

Input Wattage (W): 21

Total Output Wattage (W): 18

Dimming: Tri-Mode (Non-Dimming and Phase Dimming (120Vac only) and 0-10V Dimming)

Driver Included: Yes

Driver Location: Integrated

Driver Type: Constant Current - Universal

Driver Class: Class 2

Input Voltage (V): 120 - 277

Constant Current (MA): 500

LED

Number of LEDs: 6 x 3W

Color Temperature (°K): 3000 / 3500 / 4000

Max. Delivered Lumen (lm): 1530 / 1646 / 1680

Lamp Life (hrs): 50000

OPTICAL

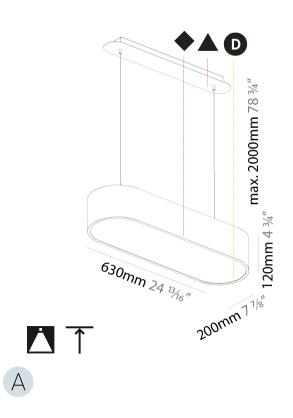
RATINGS AND CERTIFICATIONS

Certified By: Certified for North American Standards

IP rating: IP20

| PROJECT | | | |
|-----------|--|--|--|
| TYPE | | | |
| SPECIFIER | | | |
| QUANTITY | | | |
| DATE | | | |







SMOOTHLINE SUSPENSION

A30269-

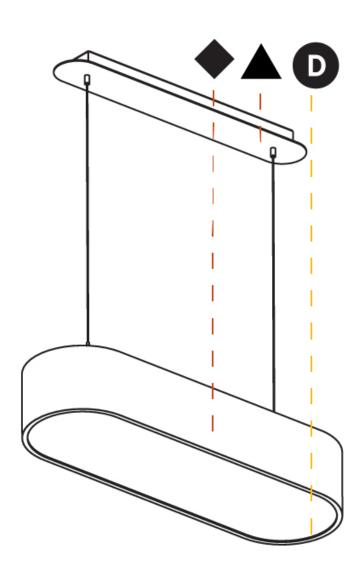
PROJECT

TYPE

SPECIFIER

QUANTITY

DATE





SMOOTHLINE SUSPENSION

| A30271 | - | | - | - |
|-------------|----------------|-------|-----------------------|----------|
| base number | LED Dimming | Color | Finishes (Diamond) | Diffuser |

1.To build a product code in our configurator select the specify button on the base model # product page

2. To build a manual product code on this datasheet choose from the options listed below in blue font and add the suffix to the base model #

GENERAL

| Series: Smoothy | |
|----------------------------|--|
| Subseries: Smoothline | |
| Brand: Prolicht | |
| Division: Architectural | |
| Mounting Type: Suspension | |
| Mounting Location: Ceiling | |
| Subcategory: Ambient | |

| mounting Type: Suspension |
|---|
| Mounting Location: Ceiling |
| Subcategory: Ambient |
| PHYSICAL |
| Shape: Oval |
| Length (mm): 930 |
| Length (in): 36 ⁵ / ₈ |
| Width (mm): 200 |
| Width (in): 7 1/8 |
| Height (mm): 120 |
| Height (in): 4 ¾ |
| Max. Overall Height (mm): 2120 |
| Max. Overall Height (in): 82 ½ |
| Light Distribution: Direct |
| Weight (kg): 6.973 |
| |

Weight (lbs): 15.34
Diffuser: PMMA - Opal or Micro-Prism

Fixture Finish: SSR / BKV / CWI / CRY / HAB / UFT / ITA / RUA / FTG / MYG / LOD / PUS / FRO / FUP / KIA / POP / BLS / SPG / MEY / GOH / GUM / CHC / COM / ABZ / JAG / OBR / MOS / ROR

Fixture Material: Extruded Aluminum / Steel

Cable Details: 2000mm / 78 3/4"

ELECTRICAL

Lamp Type: LED (Zhaga Standard)

Input Wattage (W): 31.5

Total Output Wattage (W): 27

Dimming: Tri-Mode (Non-Dimming and Phase Dimming (120Vac only) and 0-10V Dimming)

Driver Included: Yes

Driver Location: Integrated

Driver Type: Constant Current - Universal

Driver Class: Class 2

Input Voltage (V): 120 - 277

Constant Current (MA): 500

LED

Number of LEDs: 9

Color Temperature (°K): 3000 / 3500 / 4000

Max. Delivered Lumen (lm): 2190 / 2362 / 2410

Nominal Lumen (lm): 3285lm

CRI: >80 CRI

Lamp Life (hrs): 50000

OPTICAL

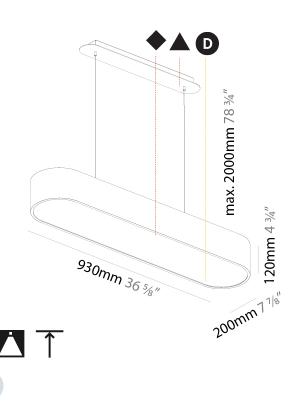
RATINGS AND CERTIFICATIONS

Certified By: Certified for North American Standards

IP rating: IP20

| PROJECT |
|-----------|
| ТҮРЕ |
| SPECIFIER |
| QUANTITY |
| DATE |





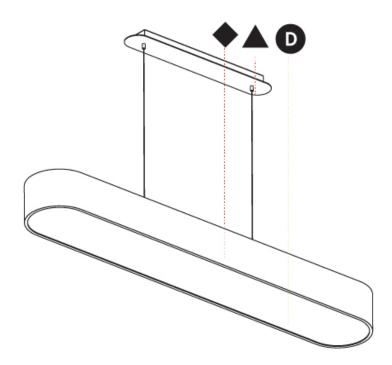
Page 3/34



SMOOTHLINE SUSPENSION

A30271-

PROJECT
TYPE
SPECIFIER
QUANTITY
DATE





SMOOTHLINE SUSPENSION

| A30273 | - | | - | - | |
|-------------|---------|-------------|-----------|----------|--|
| base number | LED | Color | Finishes | Diffuser | |
| | Dimming | Temperature | (Diamond) | Ontions | |

1.To build a product code in our configurator select the specify button on the base model # product page

2. To build a manual product code on this datasheet choose from the options listed below in blue font and add the suffix to the base model #

GENERAL

| Series: Smoothy | |
|----------------------------|--|
| Subseries: Smoothline | |
| Brand: Prolicht | |
| Division: Architectural | |
| Mounting Type: Suspension | |
| Mounting Location: Ceiling | |
| Subcategory: Profile | |

| mounting Type: Suspension | |
|--|--|
| Mounting Location: Ceiling | |
| Subcategory: Profile | |
| PHYSICAL | |
| Shape: Oblong | |
| Length (mm): 1230 | |
| Length (in): 48 ⁷ / ₁₆ | |
| Width (mm): 200 | |
| Width (in): 7 1/8 | |
| Height (mm): 120 | |
| Height (in): 4 ¾ | |
| Max. Overall Height (mm): 2120 | |
| Max. Overall Height (in): 82 ½ | |
| Light Distribution: Direct | |
| Weight (kg): 8.855 | |

Diffuser: PMMA - Opal or Micro-Prism

Fixture Finish: SSR / BKV / CWI / CRY / HAB / UFT / ITA / RUA / FTG / MYG / LOD / PUS / FRO / FUP / KIA / POP / BLS / SPG / MEY / GOH / GUM / CHC / COM / ABZ / JAG / OBR / MOS / ROR

Fixture Material: Extruded Aluminum / Steel

Cable Details: 2000mm / 78 3/4"

ELECTRICAL

Lamp Type: LED (Zhaga Standard)

Input Wattage (W): 42

Weight (lbs): 19.48

Total Output Wattage (W): 38

Dimming: Tri-Mode (Non-Dimming and Phase Dimming (120Vac only) and 0-10V Dimming)

Driver Included: Yes

Driver Location: Integrated

Driver Type: Constant Current - Universal

Driver Class: Class 1

Input Voltage (V): 120 - 277

Constant Current (MA): 500

Number of LEDs: 12

Color Temperature (°K): 3000 / 3500 / 4000

Max. Delivered Lumen (lm): 2920 / 3146 / 3210

CRI: >80 CRI

Lamp Life (hrs): 50000

OPTICAL

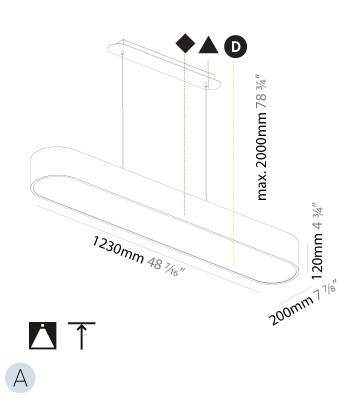
RATINGS AND CERTIFICATIONS

Certified By: Certified for North American Standards

IP rating: IP20

| PROJECT | | | |
|-----------|--|--|--|
| TYPE | | | |
| SPECIFIER | | | |
| QUANTITY | | | |
| DATE | | | |






Page 5/34



SMOOTHLINE SUSPENSION

A30273-

| PROJECT | |
|-----------|---|
| ТҮРЕ | |
| SPECIFIER | _ |
| QUANTITY | _ |
| DATE | |





SMOOTHLINE SUSPENSION

| A30275 | • | | _ | _ | - |
|-------------|---------|-------------|-----------|------------|----------|
| base number | LED | Color | Finishes | Finishes | Diffuser |
| | Dimming | Temperature | (Diamond) | (Triangle) | Options |

1.To build a product code in our configurator select the specify button on the base model # product page

2. To build a manual product code on this datasheet choose from the options listed below in blue font and add the suffix to the base model #

GENERAL

| Series: Smoothy | |
|----------------------------|--|
| Subseries: Smoothline | |
| Brand: Prolicht | |
| Division: Architectural | |
| Mounting Type: Suspension | |
| Mounting Location: Ceiling | |
| Subcategory: Profile | |

| Mounting Type: Suspension |
|---|
| Mounting Location: Ceiling |
| Subcategory: Profile |
| PHYSICAL |
| Shape: Oblong |
| Length (mm): 1530 |
| Length (in): 60 ½ |
| Width (mm): 200 |
| Width (in): 7 ⁷ / ₈ |
| Height (mm): 120 |
| Height (in): 4 $\frac{3}{4}$ |
| Max. Overall Height (mm): 2120 |
| Max. Overall Height (in): 82 ½ |
| Light Distribution: Direct |
| Weight (kg): 10.765 |
| Weight (lbs): 23.73 |
| |

Diffuser: PMMA - Opal or Micro-Prism

Fixture Finish: SSR / BKV / CWI / CRY / HAB / UFT / ITA / RUA / FTG / MYG / LOD / PUS / FRO / FUP / KIA / POP / BLS / SPG / MEY / GOH / GUM / CHC / COM / ABZ / JAG / OBR / MOS / ROR

Fixture Material: Extruded Aluminum / Steel

Cable Details: 2000mm / 78 3/4"

ELECTRICAL

Lamp Type: LED (Zhaga Standard)

Input Wattage (W): 52.5

Total Output Wattage (W): 45

Dimming: Tri-Mode (Non-Dimming and Phase Dimming (120Vac only) and 0-10V Dimming)

Driver Included: Yes

Driver Location: Integrated

Driver Type: Constant Current - Universal

Driver Class: Class 2

Input Voltage (V): 120 - 277

Constant Current (MA): 500

LED

Number of LEDs: 15

Color Temperature (°K): 3000 / 3500 / 4000

Max. Delivered Lumen (lm): 3650 / 3930 / 4010

CRI: >80 CRI

Lamp Life (hrs): 50000

OPTICAL

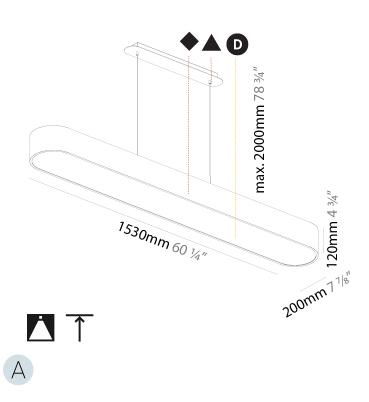
RATINGS AND CERTIFICATIONS

Certified By: Certified for North American Standards

IP rating: IP20

| PROJECT |
|-----------|
| TYPE |
| SPECIFIER |
| QUANTITY |
| DATE |



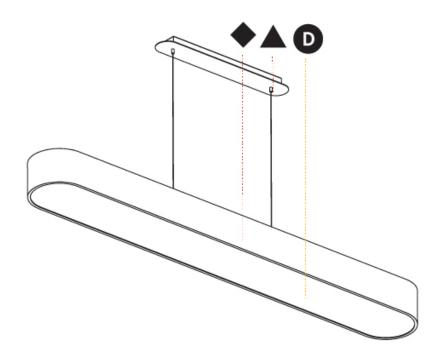




SMOOTHLINE SUSPENSION

A30275-

| PROJECT | |
|-----------|--|
| ТУРЕ | |
| SPECIFIER | |
| QUANTITY | |
| DATE | |





SMOOTHLINE SURFACE

| A32966 | - | - | - | - | |
|-------------|---------|-------------|-----------|----------|--|
| base number | LED | Color | Finishes | Diffuser | |
| | Dimming | Temperature | (Diamond) | Ontions | |

1.To build a product code in our configurator select the specify button on the base model # product page

2. To build a manual product code on this datasheet choose from the options listed below in blue font and add the suffix to the base model #

GENERAL

| Series: Smoothy | |
|----------------------------|--|
| Subseries: Smoothline | |
| Brand: Prolicht | |
| Division: Architectural | |
| Mounting Type: Surface | |
| Mounting Location: Ceiling | |
| Subcategory: Ambient | |

| Division: Architectural |
|---|
| Mounting Type: Surface |
| Mounting Location: Ceiling |
| Subcategory: Ambient |
| PHYSICAL |
| Shape: Oval |
| Length (mm): 630 |
| Length (in): 24 ¹³ / ₁₆ |
| Width (mm): 200 |
| Width (in): 7 1/8 |
| Height (mm): 120 |
| Height (in): 4 ³ / ₄ |
| Light Distribution: Direct |
| Weight (kg): 3.403 |
| Weight (lbs): 7.49 |
| Diffuser: PMMA - Opal or Micro-Prism |
| Fixture Finish: SSR / BKV / CWI / CRY / HAB / UFT / ITA / RUA / FTG / MYG / LOD / PUS / FRO / FUP / KIA / POP / BLS / SPG / MEY / GOH / GUM / CHC / |

Fixture Material: Extruded Aluminum / Steel

ELECTRICAL

Lamp Type: LED (Zhaga Standard)

COM / ABZ / JAG / OBR / MOS / ROR

Input Wattage (W): 21

Total Output Wattage (W): 18

Dimming: Tri-Mode (Non-Dimming and Phase Dimming (120Vac only) and 0-10V Dimming)

Driver Included: Yes

Driver Location: Integrated

Driver Type: Constant Current - Universal

Driver Class: Class 2

Input Voltage (V): 120 - 277

Constant Current (MA): 500

LED

Color Temperature (°K): 3000 / 3500 / 4000

Max. Delivered Lumen (lm): 1460 / 1568 / 1600

CRI: >80 CRI

Lamp Life (hrs): 50000

OPTICAL

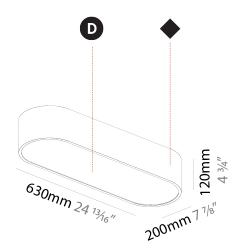
RATINGS AND CERTIFICATIONS


Certified By: Certified for North American Standards

IP rating: IP20

| PROJECT | |
|-----------|--|
| TYPE | |
| SPECIFIER | |
| QUANTITY | |
| DATE | |









SMOOTHLINE SURFACE

A32966-

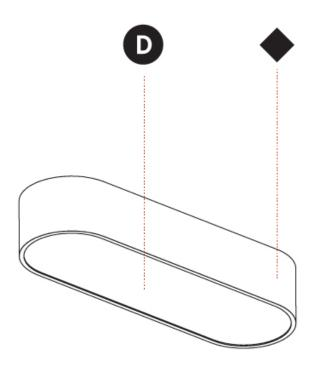
PROJECT

TYPE

SPECIFIER

QUANTITY

DATE





SMOOTHLINE SURFACE

| A32968 | - | | - | - | |
|-------------|---------|-------------|-----------|----------|---|
| base number | LED | Color | Finishes | Diffuser | _ |
| | Dimming | Temperature | (Diamond) | Ontions | |

1.To build a product code in our configurator select the specify button on the base model # product page

2. To build a manual product code on this datasheet choose from the options listed below in blue font and add the suffix to the base model #

GENERAL

| Series: Smoothy | |
|----------------------------|--|
| Subseries: Smoothline | |
| Brand: Prolicht | |
| Division: Architectural | |
| Mounting Type: Surface | |
| Mounting Location: Ceiling | |
| Subcategory: Ambient | |

| Division. Architecturat |
|--|
| Mounting Type: Surface |
| Mounting Location: Ceiling |
| Subcategory: Ambient |
| PHYSICAL |
| Shape: Oval |
| Length (mm): 930 |
| Length (in): 36 ⁵ / ₈ |
| Width (mm): 200 |
| Width (in): $7\frac{7}{8}$ |
| Height (mm): 120 |
| Height (in): 4 ³ / ₄ |
| Light Distribution: Direct |
| Weight (kg): 5.108 |
| Weight (lbs): 11.24 |
| Diffuser: PMMA - Opal or Micro-Prism |
| Fixture Finish: SSR / BKV / CWI / CRY / HAB / UFT / ITA / RUA / FTG / MYG LOD / PUS / FRO / FUP / KIA / POP / BLS / SPG / MEY / GOH / GUM / CHC / |

ELECTRICAL

Lamp Type: LED (Zhaga Standard)

Input Wattage (W): 31.5

Total Output Wattage (W): 27

Dimming: Tri-Mode (Non-Dimming and Phase Dimming (120Vac only)

and 0-10V Dimming)

Driver Included: Yes

Driver Location: Integrated

Driver Type: Constant Current - Universal

Driver Class: Class 2

Input Voltage (V): 120 - 277

Constant Current (MA): 500

LED

Color Temperature (°K): 3000 / 3500 / 4000

Max. Delivered Lumen (lm): 2190 / 2362 / 2410

CRI: >80 CRI

Lamp Life (hrs): 50000

OPTICAL

RATINGS AND CERTIFICATIONS

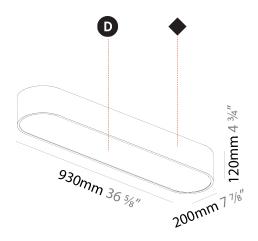
COM / ABZ / JAG / OBR / MOS / ROR
Fixture Material: Extruded Aluminum / Steel

Certified By: Certified for North American Standards
IP rating: IP20

| TYPE | | | |
|-----------|--|--|--|
| SPECIFIER | | | |
| QUANTITY | | | |
| DATE | | | |
| | | | |



PROJECT



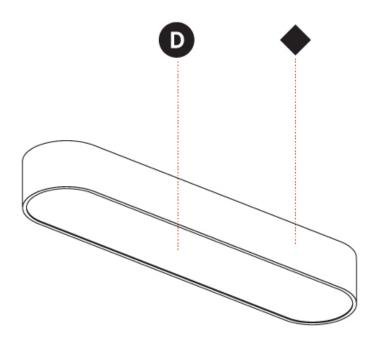




SMOOTHLINE SURFACE

A32968-

PROJECT
TYPE
SPECIFIER
QUANTITY
DATE





ZANEEN.

SMOOTHLINE SURFACE

| A32970 | • | | - | - |
|-------------|----------------|-------|----------|----------|
| base number | LED Dimming | Color | Finishes | Diffuser |

1.To build a product code in our configurator select the specify button on the base model # product page

2. To build a manual product code on this datasheet choose from the options listed below in blue font and add the suffix to the base model #

GENERAL

| Series: Smoothy | |
|----------------------------|--|
| Subseries: Smoothline | |
| Brand: Prolicht | |
| Division: Architectural | |
| Mounting Type: Surface | |
| Mounting Location: Ceiling | |
| Subcategory: Ambient | |

| Mounting Location: Ceiling |
|---|
| Subcategory: Ambient |
| PHYSICAL |
| Shape: Oval |
| Length (mm): 1230 |
| Length (in): 48 ⁷ / ₁₆ |
| Width (mm): 200 |
| Width (in): 7 1/8 |
| Height (mm): 120 |
| Height (in): 4 ³ / ₄ |
| Light Distribution: Direct |
| Diffuser: PMMA - Opal or Micro-Prism |
| Fixture Finish: SSR / BKV / CWI / CRY / HAB / UFT / ITA / RUA / FTG / MYG / LOD / PUS / FRO / FUP / KIA / POP / BLS / SPG / MEY / GOH / GUM / CHC / |

Fixture Material: Extruded Aluminum / Steel

ELECTRICAL

Lamp Type: LED (Zhaga Standard)

COM / ABZ / JAG / OBR / MOS / ROR

Input Wattage (W): 42

Total Output Wattage (W): 36

Dimming: Tri-Mode (Non-Dimming and Phase Dimming (120Vac only) and 0-10V Dimming)

Driver Included: Yes

Driver Location: Integrated

Driver Type: Constant Current - Universal

Driver Class: Class 1

Input Voltage (V): 120 - 277

Constant Current (MA): 500

LED

Color Temperature (°K): 3000 / 3500 / 4000

Max. Delivered Lumen (lm): 2920 / 3146 / 3210

CRI: >80 CRI

Lamp Life (hrs): 50000

OPTICAL

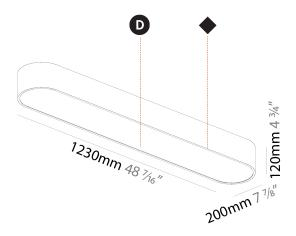
RATINGS AND CERTIFICATIONS

Certified By: Certified for North American Standards

IP rating: IP20

| PROJECT | | |
|-----------|--|--|
| TYPE | | |
| SPECIFIER | | |
| QUANTITY | | |
| DATE | | |





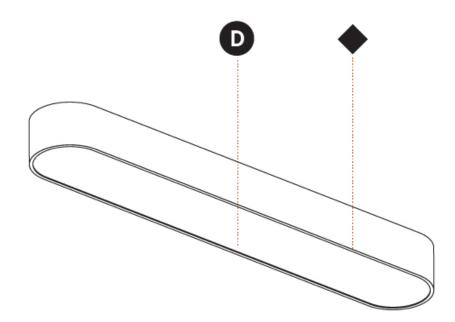




SMOOTHLINE SURFACE

A32970-

PROJECT
TYPE
SPECIFIER
QUANTITY
DATE





SMOOTHLINE SURFACE

| A32972 | - | | - | - | |
|-------------|---------|-------------|-----------|----------|---|
| base number | LED | Color | Finishes | Diffuser | _ |
| | Dimming | Temperature | (Diamond) | Ontions | |

1.To build a product code in our configurator select the specify button on the base model # product page

2. To build a manual product code on this datasheet choose from the options listed below in blue font and add the suffix to the base model #

GENERAL

| Series: Smoothy | |
|----------------------------|--|
| Subseries: Smoothline | |
| Brand: Prolicht | |
| Division: Architectural | |
| Mounting Type: Surface | |
| Mounting Location: Ceiling | |
| Subcategory: Ambient | |

| Mounting Location: Ceiling |
|--|
| Subcategory: Ambient |
| PHYSICAL |
| Shape: Oval |
| Length (mm): 1530 |
| Length (in): 60 1/4 |
| Width (mm): 200 |
| Width (in): 7 1/8 |
| Height (mm): 120 |
| Height (in): 4 ³ / ₄ |
| Light Distribution: Direct |
| Diffuser: PMMA - Opal or Micro-Prism |
| |

Fixture Finish: SSR / BKV / CWI / CRY / HAB / UFT / ITA / RUA / FTG / MYG / LOD / PUS / FRO / FUP / KIA / POP / BLS / SPG / MEY / GOH / GUM / CHC / COM / ABZ / JAG / OBR / MOS / ROR

Fixture Material: Extruded Aluminum / Steel

ELECTRICAL

Lamp Type: LED (Zhaga Standard)

Input Wattage (W): 52

Total Output Wattage (W): 45

Dimming: Tri-Mode (Non-Dimming and Phase Dimming (120Vac only) and 0-10V Dimming)

Driver Included: Yes

Driver Location: Integrated

Driver Type: Constant Current - Universal

Driver Class: Class 2

Input Voltage (V): 120 - 277

Constant Current (MA): 500

LED

Color Temperature (°K): 3000 / 3500 / 4000

Max. Delivered Lumen (lm): 3650 / 3930 / 4010

CRI: >80 CRI

Lamp Life (hrs): 50000

OPTICAL

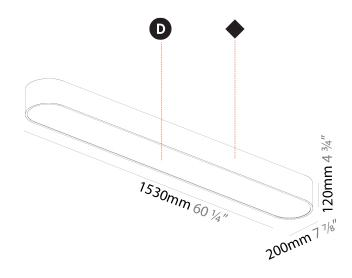
RATINGS AND CERTIFICATIONS

Certified By: Certified for North American Standards

IP rating: IP20









Page 15/34

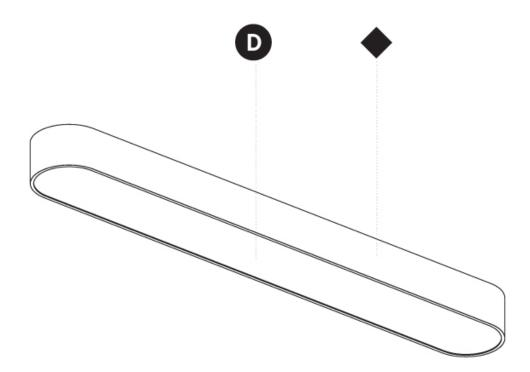


SMOOTHLINE SURFACE

A32972-

PROJECT
TYPE

SPECIFIER
QUANTITY
DATE







A37514-

base number

LED Dimming Color Temperature

1.To build a product code in our configurator select the specify button on the base model # product page

2. To build a manual product code on this datasheet choose from the options listed below in blue font and add the suffix to the base model #

GENERAL

| Series: Smoothy | |
|----------------------------|--|
| Subseries: Smoothline | |
| Brand: Prolicht | |
| Division: Architectural | |
| Mounting Type: Trimless | |
| Mounting Location: Ceiling | |
| Subcategory: Ambient | |

| Mounting Type: Trimless |
|---|
| Mounting Location: Ceiling |
| Subcategory: Ambient |
| PHYSICAL |
| Shape: Oval |
| Length (mm): 600 |
| Length (in): 23 ⁵ / ₈ |
| Width (mm): 195 |
| Width (in): 7 11/16 |
| Depth (mm): 165 |
| Depth (in): 6 ½ |
| Ceiling Thickness (mm): 10 / 12.5 / 15 / 25 / 30 |
| Ceiling Thickness (in): 3/8 or 1/2 or 9/16 or 1 or 1 3/16 |
| Min. Recessing Depth (mm): 180 |
| Min. Recessing Depth (in): 7 1/16 |
| Light Distribution: Direct |
| Weight (kg): 3.8 |
| Weight (lbs): 7.6 |
| Diffuser: PMMA - Opal |
| Fixture Material: Extruded Aluminum / Steel |

ELECTRICAL

Depth Spot Inserts

Lamp Type: LED (Zhaga Standard) Input Wattage (W): 20.5

Input Voltage (V): 120 - 277

| Total Output Wattage (W): 18 | |
|--|--|
| Dimming: Tri-Mode (Non-Dimming and Phase Dimming (120Vac only and 0-10V Dimming) | |
| Driver Included: Yes | |
| Driver Location: Integrated | |
| Driver Type: Constant Current - Universal | |
| Driver Class: Class 2 | |

Upon Request: Unique Sizes Unique Ceiling Thickness Unique Mounting

Cut-out Measurements: 635mm / 25" x 230mm / 9 1/16"

Constant Current (MA): 500 **LED**

| Color Temperature (°K): 3000 / 3500 / 4000 |
|---|
| Max. Delivered Lumen (lm): 1560 / 1635 / 1710 |
| CRI: >80 CRI |
| Lamp Life (hrs): 50000 |
| Upon Request: RGB-W Tunable White Special Color Temperature CRI90 |

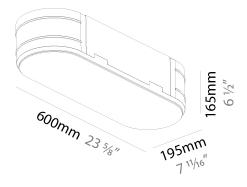
OPTICAL

RATINGS AND CERTIFICATIONS

Certified By: Certified for North American Standards
IP rating: IP20

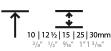
| PROJECT | | |
|-----------|--|--|
| TYPE | | |
| SPECIFIER | | |
| QUANTITY | | |
| DATE | | |









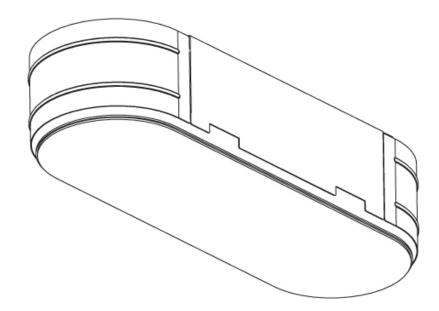






A37514-

| ROJECT | |
|----------|---|
| YPE | |
| PECIFIER | _ |
| QUANTITY | _ |
| ATE | |







A37516-

base number

LED Dimming Color Temperature

1.To build a product code in our configurator select the specify button on the base model # product page

2. To build a manual product code on this datasheet choose from the options listed below in blue font and add the suffix to the base model #

GENERAL

| Series: Smoothy | |
|----------------------------|--|
| Subseries: Smoothline | |
| Brand: Prolicht | |
| Division: Architectural | |
| Mounting Type: Trimless | |
| Mounting Location: Ceiling | |
| Subcategory: Ambient | |

| Mounting Type: Trimless |
|---|
| Mounting Location: Ceiling |
| Subcategory: Ambient |
| PHYSICAL |
| Shape: Oval |
| Length (mm): 900 |
| Length (in): 35 ⁷ / ₁₆ |
| Width (mm): 195 |
| Width (in): 7 11/16 |
| Depth (mm): 165 |
| Depth (in): 6 ½ |
| Ceiling Thickness (mm): 10 / 12.5 / 15 / 25 / 30 |
| Ceiling Thickness (in): 3/8 or 1/2 or 9/16 or 1 or 1 3/16 |
| Min. Recessing Depth (mm): 180 |
| Min. Recessing Depth (in): 7 1/16 |
| Light Distribution: Direct |
| Weight (kg): 5.756 |
| Weight (lbs): 12.66 |
| Diffuser: PMMA - Opal |
| Fixture Material: Extruded Aluminum / Steel |
| Cut-out Measurements: 935mm / 36 15/16" x 230mm / 9 1/16" |
| |

| Depth Spot Inserts |
|---|
| ELECTRICAL |
| Lamp Type: LED (Zhaga Standard) |
| Input Wattage (W): 31.5 |
| Total Output Wattage (W): 27 |
| Dimming: Tri-Mode (Non-Dimming and Phase Dimming (120Vac only) and 0-10V Dimming) |
| Driver Included: Yes |
| Driver Location: Integrated |
| Driver Type: Constant Current - Universal |
| Driver Class: Class 2 |
| |

Upon Request: Unique Sizes Unique Ceiling Thickness Unique Mounting

LED

| Color Temperature (°K): 3000 / 3500 / 4000 |
|---|
| Max. Delivered Lumen (lm): 2340 / 2518 / 2570 |
| CRI: >80 CRI |
| Lamp Life (hrs): 50000 |
| Upon Request: RGB-W Tunable White Special Color Temperature CRI90 |


OPTICAL

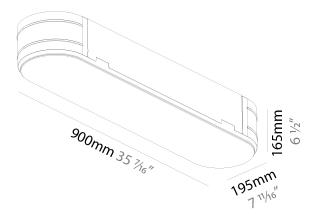
RATINGS AND CERTIFICATIONS

Input Voltage (V): 120 - 277 Constant Current (MA): 500

Certified By: Certified for North American Standards
IP rating: IP20

| PROJECT | |
|-----------|--|
| ТҮРЕ | |
| SPECIFIER | |
| QUANTITY | |
| DATE | |









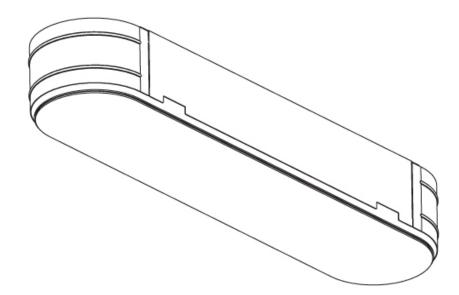






A37516-

| PROJECT | | |
|-----------|--|--|
| TYPE | | |
| SPECIFIER | | |
| QUANTITY | | |
| DATE | | |







| Λ | 3 | 7 | 5 | 1 | Q | _ |
|---|---|---|-----|---|---|---|
| м | | • | . 1 | | റ | - |

base number

LED Dimming Color Temperature

1.To build a product code in our configurator select the specify button on the base model # product page

2. To build a manual product code on this datasheet choose from the options listed below in blue font and add the suffix to the base model #

GENERAL

| Series: Smoothy | |
|----------------------------|--|
| Subseries: Smoothline | |
| Brand: Prolicht | |
| Division: Architectural | |
| Mounting Type: Trimless | |
| Mounting Location: Ceiling | |
| Subcategory: Ambient | |

ELECTRICAL

Depth Spot Inserts

Lamp Type: LED (Zhaga Standard)
Input Wattage (W): 42
Total Output Wattage (W): 36
Dimming: Tri-Mode (Non-Dimming and Phase Dimming (120Vac only) and 0-10V Dimming)
Driver Included: Yes

Upon Request: Unique Sizes Unique Ceiling Thickness Unique Mounting

Driver Location: Integrated

Driver Type: Constant Current - Universal

Driver Class: Class 2

Input Voltage (V): 120 - 277

Constant Current (MA): 500

LED

Color Temperature (°K): 3000 / 3500 / 4000

Max. Delivered Lumen (lm): 3120 / 3352 / 3420

Lamp Life (hrs): 50000

Upon Request: RGB-W Tunable White Special Color Temperature CRI90


OPTICAL

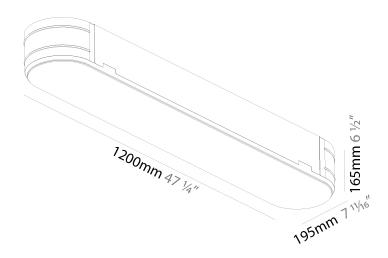
RATINGS AND CERTIFICATIONS

Certified By: Certified for North American Standards

IP rating: IP20

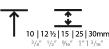
| PROJECT | |
|-----------|--|
| ТҮРЕ | |
| SPECIFIER | |
| QUANTITY | |
| DATE | |









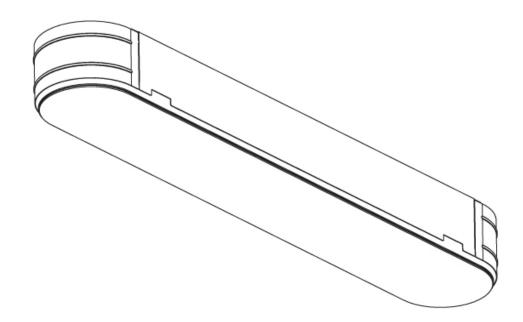






A37518-

| PROJECT | |
|-----------|---|
| TYPE | - |
| SPECIFIER | _ |
| QUANTITY | - |
| DATE | - |







| Δ | 3 | 7 | 5 | 7 | n | _ |
|---|---|---|-----|---|----|---|
| м | | | . 1 | _ | ٠, | _ |

base number

| 1.To build a product code | in our configurato | r select the specify | / button on |
|---------------------------|--------------------|----------------------|-------------|
| the base model # product | page | | |

2. To build a manual product code on this datasheet choose from the options listed below in blue font and add the suffix to the base model #

GENERAL

| Series: Smoothy | |
|----------------------------|--|
| Subseries: Smoothline | |
| Brand: Prolicht | |
| Division: Architectural | |
| Mounting Type: Trimless | |
| Mounting Location: Ceiling | |
| Subcategory: Ambient | |

| Mounting Type: Trimless |
|---|
| Mounting Location: Ceiling |
| Subcategory: Ambient |
| PHYSICAL |
| Shape: Oval |
| Length (mm): 1500 |
| Length (in): 59 $\frac{1}{16}$ |
| Width (mm): 195 |
| Width (in): 7 11/16 |
| Depth (mm): 165 |
| Depth (in): 6 ½ |
| Ceiling Thickness (mm): 10 / 12.5 / 15 / 25 / 30 |
| Ceiling Thickness (in): 3/8 or 1/2 or 9/16 or 1 or 1 3/16 |
| Min. Recessing Depth (mm): 180 |
| Min. Recessing Depth (in): 7 1/16 |
| Light Distribution: Direct |
| Weight (kg): 9.4 |
| Weight (lbs): 20.68 |
| Diffuser: PMMA - Opal |
| Fixture Material: Extruded Aluminum / Steel |
| Cut-out Measurements: 1535mm / 60 7/16" x 230mm / 9 1/16" |

ELECTRICAL

Depth Spot Inserts

| Input Wattage (W): 52.5 Total Output Wattage (W): 45 | Dimming: Tri-Mode (Non-land 0-10V Dimming) | Dimming and Phase Dimming (120Vac only) |
|--|--|---|
| Input Wattage (W): 52.5 | Total Output Wattage (W): | : 45 |
| | Input Wattage (W): 52.5 | |

Upon Request: Unique Sizes Unique Ceiling Thickness Unique Mounting

Driver Location: Integrated

Driver Type: Constant Current - Universal

Driver Class: Class 2

Input Voltage (V): 120 - 277

Constant Current (MA): 500

Color Temperature (°K): 3000 / 3500 / 4000

Max. Delivered Lumen (lm): 3890 / 4194 / 4280

CRI: >80 CRI


Lamp Life (hrs): 50000

Upon Request: RGB-W Tunable White Special Color Temperature CRI90

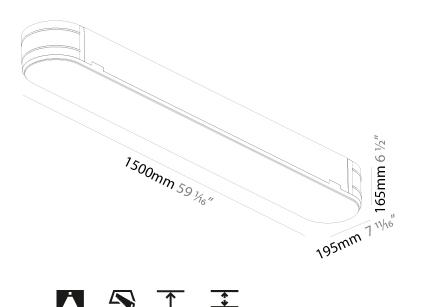
RATINGS AND CERTIFICATIONS

Certified By: Certified for North American Standards

IP rating: IP20











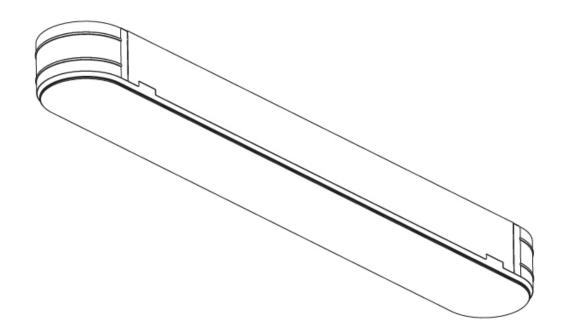






A37520-

| PROJECT | |
|-----------|--|
| YPE | |
| SPECIFIER | |
| QUANTITY | |
| DATE | |





ZANEEN_®

SMOOTHLINE RECESSED

| A37749 | - | | - | - | |
|-------------|---------|-------------|-----------|----------|--|
| base number | LED | Color | Finishes | Diffuser | |
| | Dimming | Temperature | (Diamond) | Ontions | |

1.To build a product code in our configurator select the specify button on the base model # product page

2. To build a manual product code on this datasheet choose from the options listed below in blue font and add the suffix to the base model #

GENERAL

| Series: Smoothy | |
|----------------------------|--|
| Subseries: Smoothline | |
| Brand: Prolicht | |
| Division: Architectural | |
| Mounting Type: Recessed | |
| Mounting Location: Ceiling | |
| Subcategory: Ambient | |

| Division: Architectural |
|---|
| Mounting Type: Recessed |
| Mounting Location: Ceiling |
| Subcategory: Ambient |
| PHYSICAL |
| Shape: Oval |
| Length (mm): 652 |
| Length (in): 25 11/16 |
| Width (mm): 222 |
| Width (in): 8 ³ / ₄ |
| Depth (mm): 150 |
| Depth (in): 5 $\frac{7}{8}$ |
| Ceiling Thickness (mm): 10 / 12.5 / 15 / 25 |
| Ceiling Thickness (in): 3/8 or 1/2 or 9/16 or 1 |
| Min. Recessing Depth (mm): 160 |
| Min. Recessing Depth (in): 6 5/16 |
| Light Distribution: Direct |
| Weight (kg): 4.033 |
| Weight (lbs): 8.87 |
| Diffuser: PMMA - Opal or Micro-Prism |
| Fixture Finish: SSR / BKV / CWI / CRY / HAB / UFT / ITA / RUA / FTG / MYG / |

LOD / PUS / FRO / FUP / KIA / POP / BLS / SPG / MEY / GOH / GUM / CHC / COM / ABZ / JAG / OBR / MOS / ROR

Fixture Material: Extruded Aluminum / Steel

Cut-out Measurements: 635mm / 25" x 205mm / 8 1/16"

ELECTRICAL

| Lamp Type: LED (Zhaga Standard) |
|---|
| Input Wattage (W): 21 |
| Total Output Wattage (W): 18 |
| Dimming: Tri-Mode (Non-Dimming and Phase Dimming (120Vac only) and 0-10V Dimming) |
| Driver Included: Yes |
| Driver Location: Integrated |
| Driver Type: Constant Current - Universal |
| Driver Class: Class 2 |
| Input Voltage (V): 120 - 277 |
| Constant Current (MA): 500 |
| |

LED


| Color Temperature (°K): 3000 / 3500 / 4000 | |
|---|--|
| Max. Delivered Lumen (lm): 1430 / 1539 / 1570 | |
| CRI: >80 CRI | |
| Lamp Life (hrs): 50000 | |

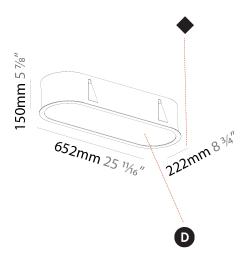
OPTICAL

RATINGS AND CERTIFICATIONS

Certified By: Certified for North American Standards IP rating: IP20

| PROJECT | |
|-----------|--|
| TYPE | |
| SPECIFIER | |
| QUANTITY | |
| DATE | |















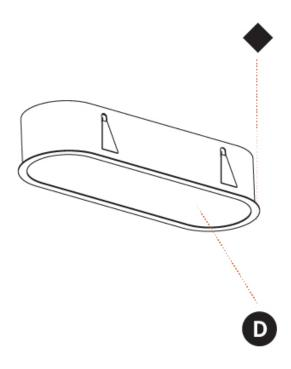




SMOOTHLINE RECESSED

A37749-

| PROJECT | | | |
|-----------|--|--|--|
| TYPE | | | |
| SPECIFIER | | | |
| QUANTITY | | | |
| DATE | | | |





ZANEEN_®

SMOOTHLINE RECESSED

| A37756 | - | - | - |
|--------|-------|----------|---|
| L | Color | Finishes | _ |

Temperature (Diamond) Options

1.To build a product code in our configurator select the specify button on the base model # product page

2. To build a manual product code on this datasheet choose from the options listed below in blue font and add the suffix to the base model #

GENERAL

| Series: Smoothy | |
|----------------------------|--|
| Subseries: Smoothline | |
| Brand: Prolicht | |
| Division: Architectural | |
| Mounting Type: Recessed | |
| Mounting Location: Ceiling | |
| Subcategory: Ambient | |

| Division: Architectural |
|---|
| Mounting Type: Recessed |
| Mounting Location: Ceiling |
| Subcategory: Ambient |
| PHYSICAL |
| Shape: Oval |
| Length (mm): 952 |
| Length (in): 37 ½ |
| Width (mm): 222 |
| Width (in): 8 ³ / ₄ |
| Depth (mm): 150 |
| Depth (in): $5\frac{7}{8}$ |
| Ceiling Thickness (mm): 10 / 12.5 / 15 / 25 |
| Ceiling Thickness (in): 3/8 or 1/2 or 9/16 or 1 |
| Min. Recessing Depth (mm): 160 |
| Min. Recessing Depth (in): 6 5/16 |
| Light Distribution: Direct |
| Weight (kg): 5.93 |
| Weight (lbs): 13.05 |
| Diffuser: PMMA - Opal or Micro-Prism |
| Fixture Finish: SSR / BKV / CWI / CRY / HAB / UFT / ITA / RUA / FTG / MYG / LOD / PUS / FRO / FUP / KIA / POP / BLS / SPG / MEY / GOH / GUM / CHC / |

COM / ABZ / JAG / OBR / MOS / ROR

Fixture Material: Extruded Aluminum / Steel Cut-out Measurements: 935mm / 36 13/16" x 205mm / 8 1/16"

ELECTRICAL

| ELECTRICAL |
|---|
| Lamp Type: LED (Zhaga Standard) |
| Input Wattage (W): 31.9 |
| Total Output Wattage (W): 27 |
| Dimming: Tri-Mode (Non-Dimming and Phase Dimming (120Vac only) and 0-10V Dimming) |
| Driver Included: Yes |
| Driver Location: Integrated |
| Driver Type: Constant Current - Universal |
| Driver Class: Class 2 |
| Input Voltage (V): 120 - 277 |
| Constant Current (MA): 500 |

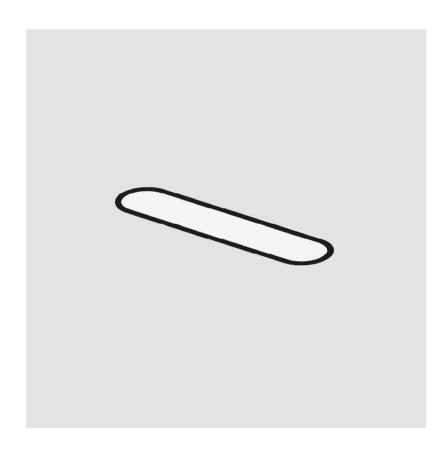
| LED | |
|---|--|
| Color Temperature (°K): 3000 / 3500 / 4000 | |
| Max. Delivered Lumen (lm): 2140 / 2303 / 2350 | |
| CRI: >80 CRI | |
| Lamp Life (hrs): 50000 | |

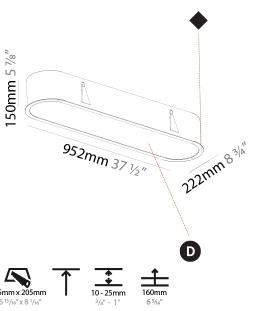
OPTICAL

RATINGS AND CERTIFICATIONS

Certified By: Certified for North American Standards IP rating: IP20

| PROJECT | | |
|-----------|--|--|
| TYPE | | |
| SPECIFIER | | |
| QUANTITY | | |
| DATE | | |









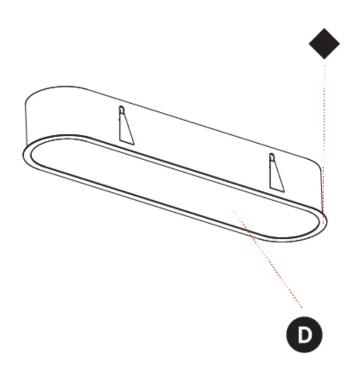




SMOOTHLINE RECESSED

A37756-

| PROJECT | | | |
|-----------|--|--|--|
| TYPE | | | |
| SPECIFIER | | | |
| QUANTITY | | | |
| DATE | | | |





SMOOTHLINE RECESSED

| A37757- | • | - | - | - | |
|-------------|-----|-------|----------|----------|--|
| base number | LED | Color | Finishes | Diffuser | |

 ${\it 1. To \ build \ a \ product \ code \ in \ our \ configurator \ select \ the \ specify \ button \ on}}$ the base model # product page

2. To build a manual product code on this datasheet choose from the options listed below in blue font and add the suffix to the base model #

GENERAL

| Series: Smoothy | |
|----------------------------|--|
| Subseries: Smoothline | |
| Brand: Prolicht | |
| Division: Architectural | |
| Mounting Type: Recessed | |
| Mounting Location: Ceiling | |
| Subcategory: Ambient | |

| Division: Architectural |
|---|
| Mounting Type: Recessed |
| Mounting Location: Ceiling |
| Subcategory: Ambient |
| PHYSICAL |
| Shape: Oval |
| Length (mm): 1252 |
| Length (in): 49 ⁵ / ₁₆ |
| Width (mm): 222 |
| Width (in): 8 3/4 |
| Depth (mm): 150 |
| Depth (in): $5\frac{7}{8}$ |
| Ceiling Thickness (mm): 10 / 12.5 / 15 / 25 |
| Ceiling Thickness (in): 3/8 or 1/2 or 9/16 or 1 |
| Min. Recessing Depth (mm): 160 |
| Min. Recessing Depth (in): 6 1/16 |
| Light Distribution: Direct |
| Weight (kg): 7.634 |
| Weight (lbs): 16.80 |
| Diffuser: PMMA - Opal or Micro-Prism |
| Fixture Finish: SSR / BKV / CWI / CRY / HAB / UFT / ITA / RUA / FTG / MYG / LOD / PUS / FRO / FUP / KIA / POP / BLS / SPG / MEY / GOH / GUM / CHC / COM / ABZ / JAG / OBR / MOS / ROR |
| |

Fixture Material: Extruded Aluminum / Steel

Cut-out Measurements: 1235mm / 48 5/8" x 205mm / 8 1/16"

| ELECTRICAL |
|---|
| Lamp Type: LED (Zhaga Standard) |
| Input Wattage (W): 41.8 |
| Total Output Wattage (W): 36 |
| Dimming: Tri-Mode (Non-Dimming and Phase Dimming (120Vac only) and 0-10V Dimming) |
| Driver Included: Yes |
| Driver Location: Integrated |
| Driver Type: Constant Current - Universal |
| Driver Class: Class 2 |
| Input Voltage (V): 120 - 277 |
| Constant Current (MA): 500 |
| LED |
| Color Temperature (°K): 3000 / 3500 / 4000 |


| Color Temperature (°K): 3000 / 3500 / 4000 | |
|---|--|
| Max. Delivered Lumen (lm): 2860 / 3077 / 3140 | |
| CRI: >80 CRI | |
| Lamp Life (hrs): 50000 | |

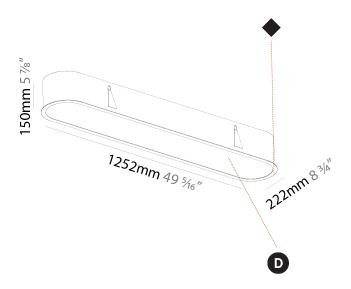
OPTICAL

RATINGS AND CERTIFICATIONS

Certified By: Certified for North American Standards IP rating: IP20

| PROJECT | | | |
|-----------|--|--|--|
| TYPE | | | |
| SPECIFIER | | | |
| QUANTITY | | | |
| DATE | | | |















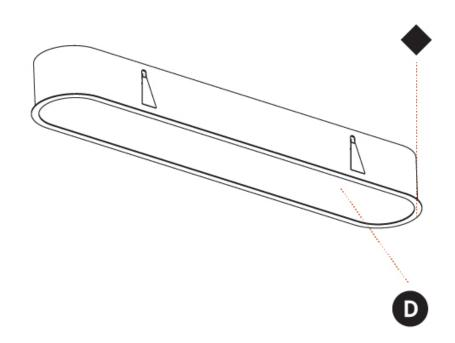




SMOOTHLINE RECESSED

A37757-

| PROJECT | |
|-----------|--|
| ТҮРЕ | |
| SPECIFIER | |
| QUANTITY | |
| DATE | |





SMOOTHLINE RECESSED

| A37761 | • | | - | - | |
|-------------|-----|-------|----------|----------|--|
| base number | LED | Color | Finishes | Diffuser | |

1.To build a product code in our configurator select the specify button on the base model # product page

2. To build a manual product code on this datasheet choose from the options listed below in blue font and add the suffix to the base model #

GENERAL

| Series: Smoothy | |
|----------------------------|--|
| Subseries: Smoothline | |
| Brand: Prolicht | |
| Division: Architectural | |
| Mounting Type: Recessed | |
| Mounting Location: Ceiling | |
| Subcategory: Ambient | |

| Division: Architectural |
|---|
| Mounting Type: Recessed |
| Mounting Location: Ceiling |
| Subcategory: Ambient |
| PHYSICAL |
| Shape: Oval |
| Length (mm): 1552 |
| Length (in): $61\frac{1}{8}$ |
| Width (mm): 222 |
| Width (in): 8 ³ / ₄ |
| Depth (mm): 150 |
| Depth (in): 5 $\frac{7}{8}$ |
| Ceiling Thickness (mm): 10 / 12.5 / 15 / 25 |
| Ceiling Thickness (in): 3/8 or 1/2 or 9/16 or 1 |
| Min. Recessing Depth (mm): 160 |
| Min. Recessing Depth (in): 6 \(\frac{5}{16} \) |
| Light Distribution: Direct |
| Weight (kg): 8.895 |
| Weight (lbs): 19.57 |
| Diffuser: PMMA - Opal or Micro-Prism |
| Fixture Finish: SSR / BKV / CWI / CRY / HAB / UFT / ITA / RUA / FTG / MYG / LOD / PUS / FRO / FUP / KIA / POP / BLS / SPG / MEY / GOH / GUM / CHC / |
| |

Fixture Material: Extruded Aluminum / Steel

COM / ABZ / JAG / OBR / MOS / ROR

Cut-out Measurements: 1535mm / 60 7/16" x 205mm / 8 1/16"

ELECTRICAL

Lamp Type: LED (Zhaga Standard) Input Wattage (W): 52.8 Total Output Wattage (W): 45 Dimming: Tri-Mode (Non-Dimming and Phase Dimming (120Vac only) and 0-10V Dimming) Driver Included: Yes Driver Location: Integrated Driver Type: Constant Current - Universal Driver Class: Class 2 Input Voltage (V): 120 - 277 Constant Current (MA): 500


Color Temperature (°K): 3000 / 3500 / 4000 Max. Delivered Lumen (lm): 3570 / 3842 / 3920 CRI: >80 CRI Lamp Life (hrs): 50000

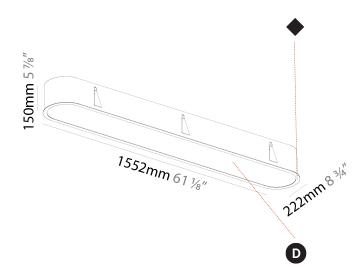
OPTICAL

RATINGS AND CERTIFICATIONS

Certified By: Certified for North American Standards IP rating: IP20

















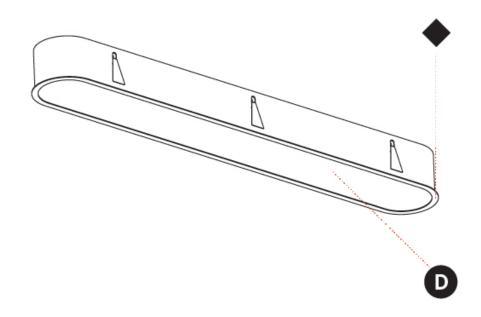




SMOOTHLINE RECESSED

A37761-

| PROJECT | |
|-----------|---|
| ТҮРЕ | _ |
| SPECIFIER | _ |
| QUANTITY | _ |
| DATE | _ |







SMOOTHY

COLOR FINISH CHART

| PROJECT | | |
|-----------|--|--|
| TYPE | | |
| SPECIFIER | | |
| QUANTITY | | |
| DATE | | |

Fixture Finish



Digital: Not all screens are calibrated the same, and therefore, colors will appear differently between screens. **Physical:** When texture is involved, there will be variations in color, character and tone within a product series and between product families.

Gun Metal: No Gun Metal finish is alike. It combines a mixture of transparent and black color particles which ensures a highly individual effect and no luminaire being identical. **Champagne Cream, Copper Mine, Ancient Bronze + Jazz Gold:** These finishes have slight fading from specific powder coating production. Each luminaire will slightly vary.





SMOOTHY

| - | PROJECT |
|---|-----------|
| - | TYPE |
| | SPECIFIER |
| (| QUANTITY |
| Ī | DATE |
| _ | |

LEGEND

| | | | | _ | |
|---------------|--|----------|--|------------------|--|
| <u></u> | floor-mounted | ¥ | pivotable | ⊛ | special LED (upon request) RGB, RGBW, tunable, gold+, meat+, art+, fashion+ |
| 7 | wall and ceiling: recessed and surface mounted | S | rotating | 0 | warm dim / natural dimming LED |
| \uparrow | ceiling-mounted and wall-mounted | X | illuminate tilted | 0 | rechargeable battery powered |
| \rightarrow | wall-mounted | T | color of suspension cable | III. | fixture with natural vivid LED (upon request) |
| Y | omni-directional light distribution | + | length of suspension cable | CRI | color rendering index |
| Δ | direct light distribution | | reflector degree selection | ℃ K | color temperature |
| X | direct/indirect light distribution | s s | super spot | LM | lumen (luminous flux) |
| Y | indirect light distribution | * | lens | ₩ | efficacy (lumens per watt) |
| | asymmetric light distribution | 8 | lens pack | UGR | Unified Glare Rating (UGR) range from 5-40 |
| X | aura light distribution | 0 | shine ring | * | marine grade (AISI 316 stainless steel) |
| R | round wall or ceiling cut-out | 0 | integrated shine ring with diffuser | 30 | walk on |
| \Box | square wall or ceiling cut-out | Ċ | free individual colors 01-29 | ② | drive on |
| 4 | the supplied jig specifies the cutout dimensions | C | individual colors: 00 (free of charge), 01-25 (extra charge) | DSC | Dark Sky Compliance |
| d *.* | minimum distance (meters) lamp - object | ♦ | luminaire part to be colored (F1) | Ġ | Americans with Disabilities Act (less than 4" off the wall located between 27"-84" from floor) |
| $\hat{\pm}$ | recessed depth | | luminaire part to be colored (F2) | | lamp protected against explosion |
| <u></u> | ceiling thickness in mm | | luminaire part to be colored (F3) | | blown glass using traditional methods by master glass blower |
| 1 | ceiling thickness selection | | luminaire part to be colored (F4) | ● ⑨ | acoustic material |
| | dimmable DP (phase), DV (0-10V), DD (dali), DS (step-dim) | • | luminaire part to be colored (F5) | | protection class I, protection insulation |
| | included or excluded LED driver/transformer/ control gear | • | color of 3-circuit adaptor | | protection class II, protection insulation |
| 8 | separately switchable | \odot | indirect diffuser | | ETL Certified to UL and CSA Standards |
| • | sensor | 0 | direct diffuser | շ (Մ) սո | UL Certified to UL and CSA Standards |
| | remote control | 0 | ball-proof (upon request) | (II) | CSA Certified to UL and CSA Standards |
| J | available upon request | 0 | accessory | (Z) | Certified for North American Standards |

IP RATING

| IP20 | protected against ingress of solid bodies greater than 12.5mm (finger) |
|------|--|
| IP33 | protected against ingress of solid bodies greater than 2.5mm protected against sprays of water up to 60 degrees from the vertical (rain) |
| IP40 | protected against ingress of solid bodies greater than 1mm (wire) no protection against the ingress of moisture |
| IP43 | protected against ingress of solid bodies greater than 1mm (wire) protected against sprays of water up to 60 degrees from the vertical (rain) |
| IP44 | protected against ingress of solid bodies greater than 1mm (wire) protected against water splashed from all directions |
| IP54 | protected against limited ingress of dust (wet rooms/covered outdoor areas) protected against water splashed from all directions |
| IP65 | protected against ingress of dust protected against jets of water |
| IP66 | protected against ingress of dust protected against powerful jets of water or heavy seas |
| IP67 | protected against ingress of dust protected against immersion of water between 15cm - 1m for 30 minutes |
| IP68 | protected against ingress of dust protected against immersion of water under pressure for long periods |

IK RATING

above the surface)

| IK02 | protected against 0.2 joules impact (equivalent to 0.25kg mass dropped from 80mm above the surface) |
|------|---|
| ІКОЗ | protected against 0.35 joules impact (equivalent to 0.25kg mass dropped from 140mm above the surface) |
| IK04 | protected against 0.5 joules impact (equivalent to 0.25kg mass dropped from 200mm above the surface) |
| IK05 | protected against 0.7 joules impact (equivalent to 0.25kg mass dropped from 280mm above the surface) |
| 1K06 | protected against 1 joules impact (equivalent to 0.25kg mass dropped from 400mm above the surface) |
| IK07 | protected against 2 joules impact (equivalent to 0.5kg mass dropped from 400mm above the surface) $$ |
| IKOB | protected against 5 joules impact (equivalent to 1.7kg mass dropped from 300mm above the surface) |
| IK09 | protected against 10 joules impact (equivalent to 5.0kg mass dropped from 200mm above the surface) |

protected against 20 joules impact (equivalent to 5.0kg mass dropped from 400mm above the surface)

protected against 0.14 joules impact (equivalent to 0.25kg mass dropped from 56mm