# **SMOOTHLINE SUSPENSION**

A30269	-	-	-	-	
base number	LED	Color	Finishes	Diffuser	_
	Dimming	Temperature	(Diamond)	Ontions	

1.To build a product code in our configurator select the specify button on the base model # product page

2. To build a manual product code on this datasheet choose from the options listed below in blue font and add the suffix to the base model #

#### **GENERAL**

Series: Smoothy	
Subseries: Smoothline	
Brand: Prolicht	
Division: Architectural	
Mounting Type: Suspension	
Mounting Location: Ceiling	
Subcategory: Ambient	

Division: Architectural
Mounting Type: Suspension
Mounting Location: Ceiling
Subcategory: Ambient
PHYSICAL
Shape: Oval
Length (mm): 630
Length (in): 24 <sup>13</sup> / <sub>16</sub>
Width (mm): 200
Width (in): 7 1/8
Height (mm): 120
Height (in): 4 1/4
Max. Overall Height (mm): 2120
Max. Overall Height (in): 82 ½
Light Distribution: Direct
Weight (kg): 5.043
Weight (lbs): 11.40
Diffuser: PMMA - Opal or Micro-Prism
Fixture Finish: SSR / BKV / CWI / CRY / HAB / LAG / UFT / ITA / RUA / RUR /

MIC / FTG / MYG / TWT / LOD / PUS / FRO / FUP / KIA / POP / BLS / SPG / MEY / GOH / GUM / CHC / COM / ABZ / JAG

Fixture Material: Extruded Aluminum / Steel

Cable Details: 2000mm / 78 3/4"

#### **ELECTRICAL**

Lamp Type: LED (Zhaga Standard)

Input Wattage (W): 21

Total Output Wattage (W): 18

Dimming: Tri-Mode (Non-Dimming and Phase Dimming (120Vac only) and 0-10V Dimming)

Driver Included: Yes

Driver Location: Integrated

Driver Type: Constant Current - Universal

Driver Class: Class 2

Input Voltage (V): 120 - 277

Constant Current (MA): 500

Number of LEDs: 6 x 3W

Color Temperature (°K): 3000 / 3500 / 4000

Max. Delivered Lumen (lm): 1530 / 1646 / 1680

Lamp Life (hrs): 50000

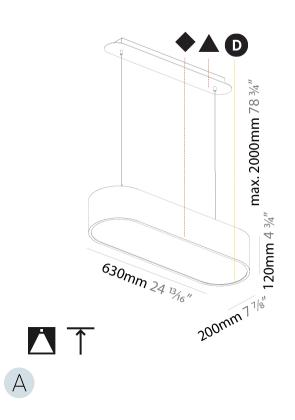
#### OPTICAL

#### **RATINGS AND CERTIFICATIONS**

Certified By: Certified for North American Standards

PROJECT
TYPE
SPECIFIER
QUANTITY
DATE



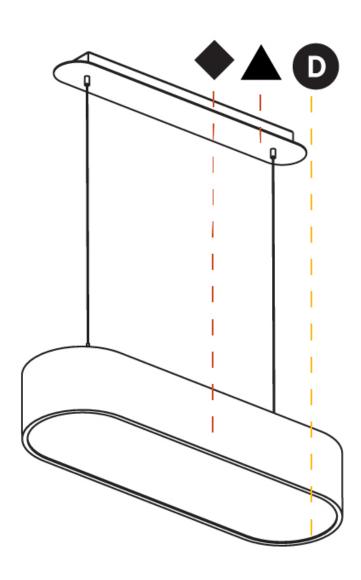




# **SMOOTHLINE SUSPENSION**

A30269-

PROJECT	
ТҮРЕ	
SPECIFIER	
QUANTITY	
DATE	





# **SMOOTHLINE SUSPENSION**

A30271-	•		-	-	
base number	LED Dimming	Color	Finishes (Diamond)	Diffuser	

1.To build a product code in our configurator select the specify button on the base model # product page

2. To build a manual product code on this datasheet choose from the options listed below in blue font and add the suffix to the base model #

#### **GENERAL**

Series: Smoothy	
Subseries: Smoothline	
Brand: Prolicht	
Division: Architectural	
Mounting Type: Suspension	
Mounting Location: Ceiling	
Subcategory: Ambient	

Mounting Type: Suspension
Mounting Location: Ceiling
Subcategory: Ambient
PHYSICAL
Shape: Oval
Length (mm): 930
Length (in): $36\frac{5}{8}$
Width (mm): 200
Width (in): 7 $\frac{7}{8}$
Height (mm): 120
Height (in): 4 <sup>3</sup> / <sub>4</sub>
Max. Overall Height (mm): 2120
Max. Overall Height (in): 82 ½
Light Distribution: Direct
Weight (kg): 6.973
Weight (lbs): 15.34

Diffuser: PMMA - Opal or Micro-Prism Fixture Finish: SSR / BKV / CWI / CRY / HAB / LAG / UFT / ITA / RUA / RUR /

MIC / FTG / MYG / TWT / LOD / PUS / FRO / FUP / KIA / POP / BLS / SPG / MEY / GOH / GUM / CHC / COM / ABZ / JAG

Fixture Material: Extruded Aluminum / Steel Cable Details: 2000mm / 78 3/4"

#### **ELECTRICAL**

Lamp Type: LED (Zhaga Standard)

Input Wattage (W): 31.5

Total Output Wattage (W): 27

Dimming: Tri-Mode (Non-Dimming and Phase Dimming (120Vac only) and 0-10V Dimming)

Driver Included: Yes

Driver Location: Integrated

Driver Type: Constant Current - Universal

Driver Class: Class 2

Input Voltage (V): 120 - 277

Constant Current (MA): 500

Number of LEDs: 9

Color Temperature (°K): 3000 / 3500 / 4000

Max. Delivered Lumen (lm): 2190 / 2362 / 2410

Nominal Lumen (lm): 3285lm

CRI: >80 CRI

Lamp Life (hrs): 50000

#### OPTICAL

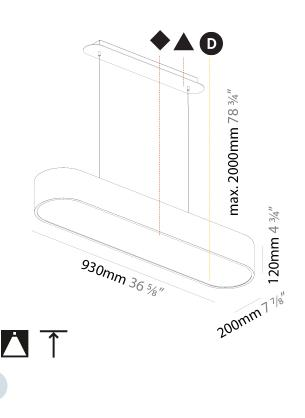
#### RATINGS AND CERTIFICATIONS

Certified By: Certified for North American Standards

IP rating: IP20

PROJECT			
TYPE			
SPECIFIER			
QUANTITY			
DATE			





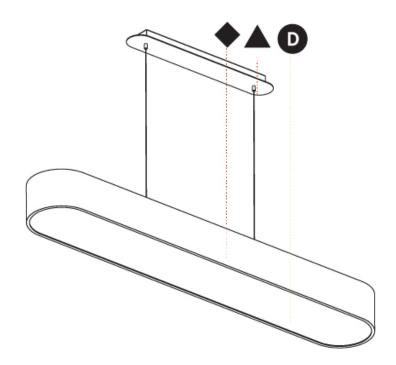
Page 3/30



# **SMOOTHLINE SUSPENSION**

A30271-

PROJECT
ГҮРЕ
SPECIFIER
QUANTITY
DATE





# **SMOOTHLINE SURFACE**

A32966	-	-	-	-	
base number	LED	Color	Finishes	Diffuser	_
	Dimming	Temperature	(Diamond)	Ontions	

1.To build a product code in our configurator select the specify button on the base model # product page

2. To build a manual product code on this datasheet choose from the options listed below in blue font and add the suffix to the base model #

#### **GENERAL**

Series: Smoothy	
Subseries: Smoothline	
Brand: Prolicht	
Division: Architectural	
Mounting Type: Surface	
Mounting Location: Ceiling	
Subcategory: Ambient	

Mounting Type: Surface  Mounting Location: Ceiling  Subcategory: Ambient  PHYSICAL  Shape: Oval  Length (mm): 630  Length (in): 24 <sup>13</sup> / <sub>16</sub> Width (mm): 200  Width (in): 7 <sup>7</sup> / <sub>8</sub> Height (mm): 120  Height (in): 4 <sup>3</sup> / <sub>4</sub> Light Distribution: Direct  Weight (kg): 3.403  Weight (lbs): 7.49  Diffuser: PMMA - Opal or Micro-Prism  Fixture Finish: SSR / BKV / CWI / CRY / HAB / LAG / UFT / ITA / RUA / RUR, MEY / GOH / GUM / CHC / COM / ABZ / JAG	Division: Architectural	
Subcategory: Ambient  PHYSICAL  Shape: Oval  Length (mm): 630  Length (in): 24 <sup>13</sup> / <sub>16</sub> Width (mm): 200  Width (in): 7 <sup>7</sup> / <sub>8</sub> Height (mm): 120  Height (in): 4 <sup>3</sup> / <sub>4</sub> Light Distribution: Direct  Weight (kg): 3.403  Weight (lbs): 7.49  Diffuser: PMMA - Opal or Micro-Prism  Fixture Finish: SSR / BKV / CWI / CRY / HAB / LAG / UFT / ITA / RUA / RUR, MIC / FTG / MYG / TWT / LOD / PUS / FRO / FUP / KIA / POP / BLS / SPG /	Mounting Type: Surface	
PHYSICAL  Shape: Oval  Length (mm): 630  Length (in): 24 13/16  Width (mm): 200  Width (in): 7 7/8  Height (mm): 120  Height (in): 4 3/4  Light Distribution: Direct  Weight (kg): 3.403  Weight (lbs): 7.49  Diffuser: PMMA - Opal or Micro-Prism  Fixture Finish: SSR / BKV / CWI / CRY / HAB / LAG / UFT / ITA / RUA / RUR, MIC / FTG / MYG / TWT / LOD / PUS / FRO / FUP / KIA / POP / BLS / SPG /	Mounting Location: Ceiling	
Shape: Oval Length (mm): 630 Length (in): 24 13/16 Width (mm): 200 Width (in): 7 1/8 Height (mm): 120 Height (in): 4 3/4 Light Distribution: Direct Weight (kg): 3.403 Weight (lbs): 7.49 Diffuser: PMMA - Opal or Micro-Prism Fixture Finish: SSR / BKV / CWI / CRY / HAB / LAG / UFT / ITA / RUA / RUR, MIC / FTG / MYG / TWT / LOD / PUS / FRO / FUP / KIA / POP / BLS / SPG /	Subcategory: Ambient	
Length (mm): 630  Length (in): 24 13/16  Width (mm): 200  Width (in): 7 1/6  Height (mm): 120  Height (in): 4 3/4  Light Distribution: Direct  Weight (kg): 3.403  Weight (lbs): 7.49  Diffuser: PMMA - Opal or Micro-Prism  Fixture Finish: SSR / BKV / CWI / CRY / HAB / LAG / UFT / ITA / RUA / RUR, MIC / FTG / MYG / TWT / LOD / PUS / FRO / FUP / KIA / POP / BLS / SPG /	PHYSICAL	
Length (in): 24 <sup>13</sup> / <sub>16</sub> Width (mm): 200  Width (in): 7 <sup>7</sup> / <sub>8</sub> Height (mm): 120  Height (in): 4 <sup>3</sup> / <sub>4</sub> Light Distribution: Direct  Weight (kg): 3.403  Weight (lbs): 7.49  Diffuser: PMMA - Opal or Micro-Prism  Fixture Finish: SSR / BKV / CWI / CRY / HAB / LAG / UFT / ITA / RUA / RUR, MIC / FTG / MYG / TWT / LOD / PUS / FRO / FUP / KIA / POP / BLS / SPG /	Shape: Oval	
Width (mm): 200 Width (in): 7 \( \frac{7}{8} \) Height (mm): 120 Height (in): 4 \( \frac{2}{4} \) Light Distribution: Direct Weight (kg): 3.403 Weight (lbs): 7.49 Diffuser: PMMA - Opal or Micro-Prism Fixture Finish: SSR / BKV / CWI / CRY / HAB / LAG / UFT / ITA / RUA / RUR, MIC / FTG / MYG / TWT / LOD / PUS / FRO / FUP / KIA / POP / BLS / SPG /	Length (mm): 630	
Width (in): 7 $\frac{7}{8}$ Height (mm): 120 Height (in): 4 $\frac{3}{4}$ Light Distribution: Direct Weight (kg): 3.403 Weight (lbs): 7.49 Diffuser: PMMA - Opal or Micro-Prism Fixture Finish: SSR / BKV / CWI / CRY / HAB / LAG / UFT / ITA / RUA / RUR, MIC / FTG / MYG / TWT / LOD / PUS / FRO / FUP / KIA / POP / BLS / SPG /	Length (in): 24 13/16	
Height (mm): 120 Height (in): 4 ¾ Light Distribution: Direct Weight (kg): 3.403 Weight (lbs): 7.49 Diffuser: PMMA - Opal or Micro-Prism Fixture Finish: SSR / BKV / CWI / CRY / HAB / LAG / UFT / ITA / RUA / RUR / MIC / FTG / MYG / TWT / LOD / PUS / FRO / FUP / KIA / POP / BLS / SPG /	Width (mm): 200	
Height (in): 4 3/4 Light Distribution: Direct Weight (kg): 3.403 Weight (lbs): 7.49 Diffuser: PMMA - Opal or Micro-Prism Fixture Finish: SSR / BKV / CWI / CRY / HAB / LAG / UFT / ITA / RUA / RUR / MIC / FTG / MYG / TWT / LOD / PUS / FRO / FUP / KIA / POP / BLS / SPG /	Width (in): 7 1/8	
Light Distribution: Direct  Weight (kg): 3.403  Weight (lbs): 7.49  Diffuser: PMMA - Opal or Micro-Prism  Fixture Finish: SSR / BKV / CWI / CRY / HAB / LAG / UFT / ITA / RUA / RUR / MIC / FTG / MYG / TWT / LOD / PUS / FRO / FUP / KIA / POP / BLS / SPG /	Height (mm): 120	
Weight (kg): 3.403 Weight (lbs): 7.49 Diffuser: PMMA - Opal or Micro-Prism Fixture Finish: SSR / BKV / CWI / CRY / HAB / LAG / UFT / ITA / RUA / RUR / MIC / FTG / MYG / TWT / LOD / PUS / FRO / FUP / KIA / POP / BLS / SPG /	Height (in): 4 <sup>3</sup> / <sub>4</sub>	
Weight (lbs): 7.49 Diffuser: PMMA - Opal or Micro-Prism Fixture Finish: SSR / BKV / CWI / CRY / HAB / LAG / UFT / ITA / RUA / RUR, MIC / FTG / MYG / TWT / LOD / PUS / FRO / FUP / KIA / POP / BLS / SPG /	Light Distribution: Direct	
Diffuser: PMMA - Opal or Micro-Prism Fixture Finish: SSR / BKV / CWI / CRY / HAB / LAG / UFT / ITA / RUA / RUR , MIC / FTG / MYG / TWT / LOD / PUS / FRO / FUP / KIA / POP / BLS / SPG /	Weight (kg): 3.403	
Fixture Finish: SSR / BKV / CWI / CRY / HAB / LAG / UFT / ITA / RUA / RUR, MIC / FTG / MYG / TWT / LOD / PUS / FRO / FUP / KIA / POP / BLS / SPG /	Weight (lbs): 7.49	
MIC / FTG / MYG / TWT / LOD / PUS / FRO / FUP / KIA / POP / BLS / SPG /	Diffuser: PMMA - Opal or Micro-Prism	
	MIC / FTG / MYG / TWT / LOD / PUS / FRO / FUP / KIA / POP / BLS / S	,

Fixture Material: Extruded Aluminum / Steel

#### ELECTRICAL

Lamp Type: LED (Zhaga Standard)

Input Wattage (W): 21

Total Output Wattage (W): 18

Dimming: Tri-Mode (Non-Dimming and Phase Dimming (120Vac only) and 0-10V Dimming)

Driver Included: Yes

Driver Location: Integrated

Driver Type: Constant Current - Universal

Driver Class: Class 2

Input Voltage (V): 120 - 277

Constant Current (MA): 500

#### LED

Color Temperature (°K): 3000 / 3500 / 4000

Max. Delivered Lumen (lm): 1460 / 1568 / 1600

CRI: >80 CRI

Lamp Life (hrs): 50000

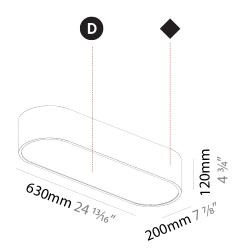
#### OPTICAL

### RATINGS AND CERTIFICATIONS

Certified By: Certified for North American Standards





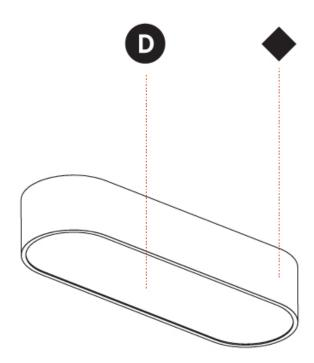






# **SMOOTHLINE SURFACE**

A32966-





# **SMOOTHLINE SURFACE**

A32968	-		-	-	
base number	LED	Color	Finishes	Diffuser	_
	Dimming	Temperature	(Diamond)	Ontions	

1.To build a product code in our configurator select the specify button on the base model # product page

2. To build a manual product code on this datasheet choose from the options listed below in blue font and add the suffix to the base model #

#### **GENERAL**

Series: Smoothy	
Subseries: Smoothline	
Brand: Prolicht	
Division: Architectural	
Mounting Type: Surface	
Mounting Location: Ceiling	
Subcategory: Ambient	

Division: Architectural
Mounting Type: Surface
Mounting Location: Ceiling
Subcategory: Ambient
PHYSICAL
Shape: Oval
Length (mm): 930
Length (in): 36 $\frac{5}{8}$
Width (mm): 200
Width (in): $7\frac{7}{8}$
Height (mm): 120
Height (in): 4 1/4
Light Distribution: Direct
Weight (kg): 5.108
Weight (lbs): 11.24
Diffuser: PMMA - Opal or Micro-Prism
Fixture Finish: SSR / BKV / CWI / CRY / HAB / LAG / UFT / ITA / RUA / RUR / MIC / FTG / MYG / TWT / LOD / PUS / FRO / FUP / KIA / POP / BLS / SPG /

MIC/FTG/MYG/TWT/LOD/PUS/FRO/FUP/KIA/POP/BLS/SPG/ MEY/GOH/GUM/CHC/COM/ABZ/JAG

Fixture Material: Extruded Aluminum / Steel

#### ELECTRICAL

Lamp Type: LED (Zhaga Standard)

Input Wattage (W): 31.5
Total Output Wattage (W): 27

Dimming: Tri-Mode (Non-Dimming and Phase Dimming (120Vac only) and 0-10V Dimming)

Driver Included: Yes

Driver Location: Integrated

Driver Type: Constant Current - Universal

Driver Class: Class 2

Input Voltage (V): 120 - 277

Constant Current (MA): 500

#### LED

Color Temperature (°K): 3000 / 3500 / 4000

Max. Delivered Lumen (lm): 2190 / 2362 / 2410

CRI: >80 CRI

Lamp Life (hrs): 50000

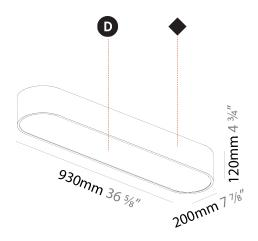
# OPTICAL


### RATINGS AND CERTIFICATIONS

Certified By: Certified for North American Standards





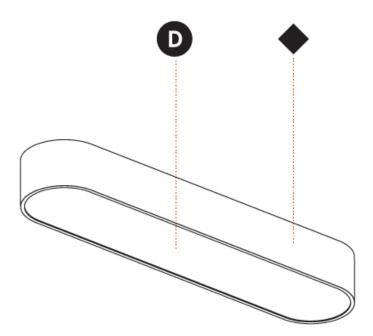






# **SMOOTHLINE SURFACE**

A32968-





# **SMOOTHLINE SURFACE**

A32970	-		-	-	
base number	LED	Color	Finishes	Diffuser	_
	Dimming	Temperature	(Diamond)	Ontions	

1.To build a product code in our configurator select the specify button on the base model # product page

2. To build a manual product code on this datasheet choose from the options listed below in blue font and add the suffix to the base model #

#### **GENERAL**

Series: Smoothy	
Subseries: Smoothline	
Brand: Prolicht	
Division: Architectural	
Mounting Type: Surface	
Mounting Location: Ceiling	
Subcategory: Ambient	

mounting Type: Surface	
Mounting Location: Ceiling	
Subcategory: Ambient	
PHYSICAL	
Shape: Oval	
Length (mm): 1230	
Length (in): 48 <sup>7</sup> / <sub>16</sub>	
Width (mm): 200	
Width (in): 7 1/8	
Height (mm): 120	
Height (in): 4 <sup>3</sup> / <sub>4</sub>	
Light Distribution: Direct	
Diffuser: PMMA - Opal or Micro-Prism	
Fixture Finish: SSR / BKV / CWI / CRY / HAB / LAG / UFT / ITA / RUA / F	RUR

Fixture Finish: SSR / BKV / CWI / CRY / HAB / LAG / UFT / ITA / RUA / RUF MIC / FTG / MYG / TWT / LOD / PUS / FRO / FUP / KIA / POP / BLS / SPG /

MEY / GOH / GUM / CHC / COM / ABZ / JAG

# Fixture Material: Extruded Aluminum / Steel

### ELECTRICAL

Lamp Type: LED (Zhaga Standard)

Input Wattage (W): 42

Total Output Wattage (W): 36

Dimming: Tri-Mode (Non-Dimming and Phase Dimming (120Vac only) and 0-10V Dimming)

Driver Included: Yes

Driver Location: Integrated

Driver Type: Constant Current - Universal

Driver Class: Class 1

Input Voltage (V): 120 - 277

Constant Current (MA): 500

#### LED

Color Temperature (°K): 3000 / 3500 / 4000

Max. Delivered Lumen (lm): 2920 / 3146 / 3210

CRI: >80 CRI

Lamp Life (hrs): 50000

#### OPTICAL

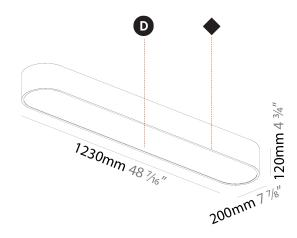
#### **RATINGS AND CERTIFICATIONS**

Certified By: Certified for North American Standards

IP rating: IP20







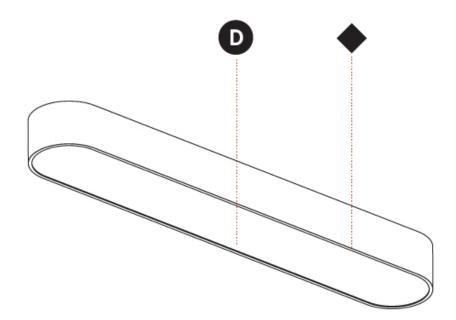


Page 9/30



# **SMOOTHLINE SURFACE**

A32970-





# **SMOOTHLINE SURFACE**

A32972	-		-	-	
base number	LED	Color	Finishes	Diffuser	_
	Dimming	Temperature	(Diamond)	Ontions	

1.To build a product code in our configurator select the specify button on the base model # product page

2. To build a manual product code on this datasheet choose from the options listed below in blue font and add the suffix to the base model #

#### **GENERAL**

Series: Smoothy	
Subseries: Smoothline	
Brand: Prolicht	
Division: Architectural	
Mounting Type: Surface	
Mounting Location: Ceiling	
Subcategory: Ambient	

Mounting Location: Ceiling
Subcategory: Ambient
PHYSICAL
Shape: Oval
Length (mm): 1530
Length (in): 60 <sup>1</sup> / <sub>4</sub>
Width (mm): 200
Width (in): $7\frac{7}{8}$
Height (mm): 120
Height (in): 4 <sup>3</sup> / <sub>4</sub>
Light Distribution: Direct
Diffuser: PMMA - Opal or Micro-Prism

Fixture Finish: SSR / BKV / CWI / CRY / HAB / LAG / UFT / ITA / RUA / RUR / MIC / FTG / MYG / TWT / LOD / PUS / FRO / FUP / KIA / POP / BLS / SPG / MEY / GOH / GUM / CHC / COM / ABZ / JAG

Fixture Material: Extruded Aluminum / Steel

### ELECTRICAL

Lamp Type: LED (Zhaga Standard)

Input Wattage (W): 52

Total Output Wattage (W): 45

Dimming: Tri-Mode (Non-Dimming and Phase Dimming (120Vac only) and 0-10V Dimming)

Driver Included: Yes

Driver Location: Integrated

Driver Type: Constant Current - Universal

Driver Class: Class 2

Input Voltage (V): 120 - 277

Constant Current (MA): 500

LED

Color Temperature (°K): 3000 / 3500 / 4000

Max. Delivered Lumen (lm): 3650 / 3930 / 4010

CRI: >80 CRI

Lamp Life (hrs): 50000

#### OPTICAL

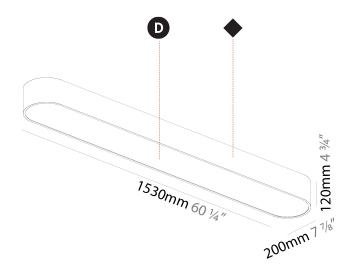
#### **RATINGS AND CERTIFICATIONS**

Certified By: Certified for North American Standards

IP rating: IP20







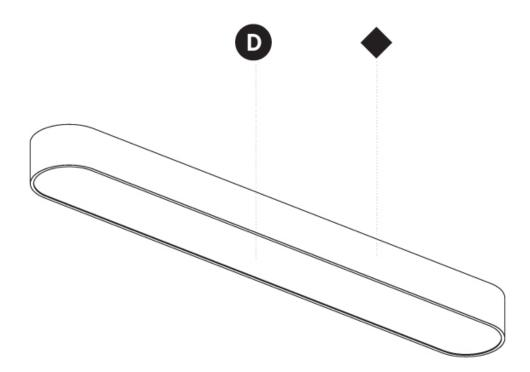


Page 11/30



# **SMOOTHLINE SURFACE**

A32972-







A37514-

base number LED

LED Dimming Color Temperature

1.To build a product code in our configurator select the specify button on the base model # product page

2. To build a manual product code on this datasheet choose from the options listed below in blue font and add the suffix to the base model #

#### **GENERAL**

Series: Smoothy	
Subseries: Smoothline	
Brand: Prolicht	
Division: Architectural	
Mounting Type: Trimless	
Mounting Location: Ceiling	
Subcategory: Ambient	

Mounting Type: Trimless
Mounting Location: Ceiling
Subcategory: Ambient
PHYSICAL
Shape: Oval
Length (mm): 600
Length (in): 23 ½
Width (mm): 195
Width (in): 7 11/16
Depth (mm): 165
Depth (in): 6 ½
Ceiling Thickness (mm): 10 / 12.5 / 15 / 25 / 30
Ceiling Thickness (in): 3/8 or 1/2 or 9/16 or 1 or 1 3/16
Min. Recessing Depth (mm): 180
Min. Recessing Depth (in): 7 1/16
Light Distribution: Direct
Weight (kg): 3.8
Weight (lbs): 7.6
Diffuser: PMMA - Opal
Fixture Material: Extruded Aluminum / Steel

Fixture Material: Extruded Aluminum / Steel
Cut-out Measurements: 635mm / 25" x 230mm / 9 1/16"
Upon Request: Unique Sizes Unique Ceiling Thickness Unique Mounting
Depth Spot Inserts
ELECTRICAL
Lamp Type: LED (Zhaga Standard)
Input Wattage (W): 20.5
Total Output Wattage (W): 18
Dimming: Tri-Mode (Non-Dimming and Phase Dimming (120Vac only)
and 0-10V Dimming)
Driver Included: Yes
Driver Location: Integrated
Driver Type: Constant Current - Universal
Driver Class: Class 2
Input Voltage (V): 120 - 277
Constant Current (MA): 500

#### LED


Color Temperature (°K): 3000 / 3500 / 4000
Max. Delivered Lumen (lm): 1560 / 1635 / 1710
CRI: >80 CRI
Lamp Life (hrs): 50000
Upon Request: RGB-W Tunable White Special Color Temperature CRI90

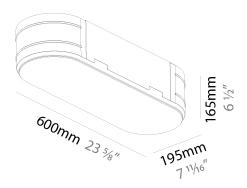
#### OPTICAL

# RATINGS AND CERTIFICATIONS

Certified By: Certified for North American Standards
IP rating: IP20

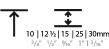
PROJECT	
ТҮРЕ	
SPECIFIER	
QUANTITY	
DATE	









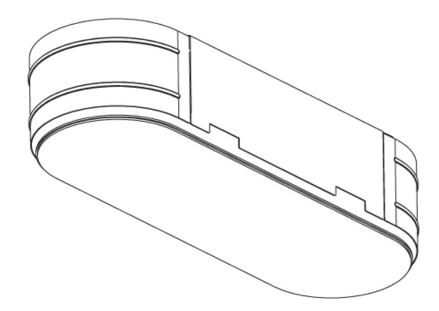






A37514-

ROJECT	
YPE	
PECIFIER	_
QUANTITY	_
ATE	







A37516-

base number

LED

Color

1.To build a product code in our configurator select the specify button on the base model # product page

2. To build a manual product code on this datasheet choose from the options listed below in blue font and add the suffix to the base model #

#### **GENERAL**

Series: Smoothy	
Subseries: Smoothline	
Brand: Prolicht	
Division: Architectural	
Mounting Type: Trimless	
Mounting Location: Ceiling	
Subcategory: Ambient	

Mounting Type: Trimless
Mounting Location: Ceiling
Subcategory: Ambient
PHYSICAL
Shape: Oval
Length (mm): 900
Length (in): $35\sqrt[7]{}_{16}$
Width (mm): 195
Width (in): 7 11/16
Depth (mm): 165
Depth (in): 6 ½
Ceiling Thickness (mm): 10 / 12.5 / 15 / 25 / 30
Ceiling Thickness (in): 3/8 or 1/2 or 9/16 or 1 or 1 3/16
Min. Recessing Depth (mm): 180
Min. Recessing Depth (in): 7 ½
Light Distribution: Direct
Weight (kg): 5.756
Weight (lbs): 12.66
Diffuser: PMMA - Opal
Fixture Material: Extruded Aluminum / Steel

### ELECTRICAL

**Depth Spot Inserts** 

Lamp Type: LED (Zhaga Standard)
Input Wattage (W): 31.5
Total Output Wattage (W): 27
Dimming: Tri-Mode (Non-Dimming and Phase Dimming (120Vac only) and 0-10V Dimming)
Driver Included: Yes

Cut-out Measurements: 935mm / 36 15/16" x 230mm / 9 1/16"

Upon Request: Unique Sizes Unique Ceiling Thickness Unique Mounting

#### - included: res

Driver	Location:	Integrated

Driver Type: Constant Current - Universal

Driver Class: Class 2

Input Voltage (V): 120 - 277

Constant Current (MA): 500

#### LED

Color Temperature (°K): 3000 / 3500 / 4000

Max. Delivered Lumen (lm): 2340 / 2518 / 2570

CRI: >80 CRI

Lamp Life (hrs): 50000


Upon Request: RGB-W Tunable White Special Color Temperature CRI90

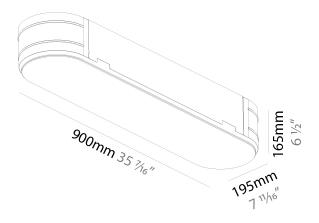
#### OPTICAL

# RATINGS AND CERTIFICATIONS

Certified By: Certified for North American Standards











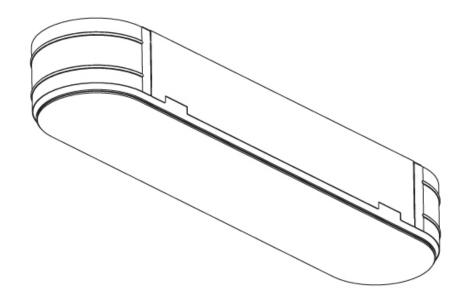






A37516-

PROJECT		
TYPE		
SPECIFIER		
QUANTITY		
DATE		







A37518-

base number

LED Dimming Color Temperature

1.To build a product code in our configurator select the specify button on the base model # product page

2. To build a manual product code on this datasheet choose from the options listed below in blue font and add the suffix to the base model #

#### **GENERAL**

Series: Smoothy	
Subseries: Smoothline	
Brand: Prolicht	
Division: Architectural	
Mounting Type: Trimless	
Mounting Location: Ceiling	
Subcategory: Ambient	

Mounting Type: Trimless
Mounting Location: Ceiling
Subcategory: Ambient
PHYSICAL
Shape: Oval
Length (mm): 1200
Length (in): 47 <sup>1</sup> / <sub>4</sub>
Width (mm): 195
Width (in): 7 11/16
Depth (mm): 165
Depth (in): 6 ½
Ceiling Thickness (mm): 10 / 12.5 / 15 / 25 / 30
Ceiling Thickness (in): 3/8 or 1/2 or 9/16 or 1 or 1 3/16
Min. Recessing Depth (mm): 180
Min. Recessing Depth (in): $7\frac{1}{16}$
Light Distribution: Direct
Weight (kg): 7.6
Weight (lbs): 16.72
Diffuser: PMMA - Opal
Fixture Material: Extruded Aluminum / Steel
Cut-out Measurements: 1235mm / 48 5/8" x 230mm / 9 1/16"

### ELECTRICAL

**Depth Spot Inserts** 

Lamp Type: LED (Zhaga Standard)	
Input Wattage (W): 42	
Total Output Wattage (W): 36	
Dimming: Tri-Mode (Non-Dimming and Phase Dimming (120Va and 0-10V Dimming)	c only)

Upon Request: Unique Sizes Unique Ceiling Thickness Unique Mounting

### Driver Included: Yes

Driver Type: Constant Current - Universal

Driver Class: Class 2

Input Voltage (V): 120 - 277

Constant Current (MA): 500

#### LED

Color Temperature (°K): 3000 / 3500 / 4000

Max. Delivered Lumen (lm): 3120 / 3352 / 3420

Lamp Life (hrs): 50000


Upon Request: RGB-W Tunable White Special Color Temperature CRI90

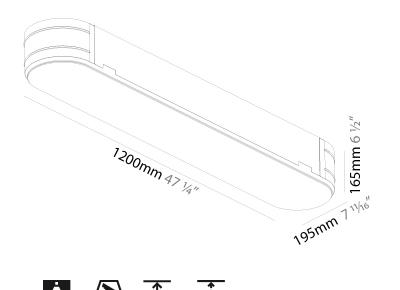
#### OPTICAL

# RATINGS AND CERTIFICATIONS

Certified By: Certified for North American Standards


PROJECT	
TYPE	
SPECIFIER	
QUANTITY	
DATE	









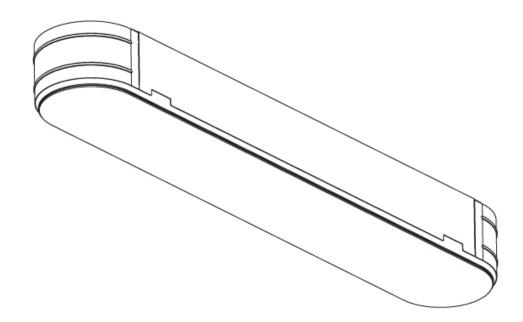






A37518-

ROJECT	
YPE	_
PECIFIER	_
UANTITY	_
ATE	_







A37520-

base number

1.To build a product code	in our configurato	r select the specify	/ button on
he base model # product	page		

2. To build a manual product code on this datasheet choose from the options listed below in blue font and add the suffix to the base model #

#### **GENERAL**

Series: Smoothy	
Subseries: Smoothline	
Brand: Prolicht	
Division: Architectural	
Mounting Type: Trimless	
Mounting Location: Ceiling	
Subcategory: Ambient	

Mounting Location: Ceiling Subcategory: Ambient  PHYSICAL  Shape: Oval  Length (mm): 1500  Length (in): 59 ½  Width (mm): 195  Width (in): 7 ½  Eppth (in): 6 ½  Ceiling Thickness (mm): 10 / 12.5 / 15 / 25 / 30  Ceiling Thickness (in): 3/8 or 1/2 or 9/16 or 1 or 1 3/16  Min. Recessing Depth (mm): 180  Min. Recessing Depth (in): 7 ½  Light Distribution: Direct  Weight (kg): 9.4  Weight (lbs): 20.68  Diffuser: PMMA - Opal  Fixture Material: Extruded Aluminum / Steel  Cut-out Measurements: 1535mm / 60 7/16" x 230mm / 9 1/16"	Mounting Type: Trimless
PHYSICAL Shape: Oval Length (mm): 1500 Length (in): 59 ½ 6 Width (mm): 195 Width (in): 7 ½ 6 Depth (mm): 165 Depth (in): 6½ Ceiling Thickness (mm): 10 / 12.5 / 15 / 25 / 30 Ceiling Thickness (in): 3/8 or 1/2 or 9/16 or 1 or 1 3/16 Min. Recessing Depth (mm): 180 Min. Recessing Depth (in): 7 ½ 6 Light Distribution: Direct Weight (kg): 9.4 Weight (lbs): 20.68 Diffuser: PMMA - Opal Fixture Material: Extruded Aluminum / Steel	Mounting Location: Ceiling
Shape: Oval  Length (mm): 1500  Length (in): 59 ½ <sub>16</sub> Width (mm): 195  Width (in): 7 ½ <sub>16</sub> Depth (mn): 165  Depth (in): 6½  Ceiling Thickness (mm): 10 / 12.5 / 15 / 25 / 30  Ceiling Thickness (in): 3/8 or 1/2 or 9/16 or 1 or 1 3/16  Min. Recessing Depth (mm): 180  Min. Recessing Depth (in): 7 ½ <sub>16</sub> Light Distribution: Direct  Weight (kg): 9.4  Weight (lbs): 20.68  Diffuser: PMMA - Opal  Fixture Material: Extruded Aluminum / Steel	Subcategory: Ambient
Length (mm): 1500  Length (in): $59\frac{1}{1_{16}}$ Width (mm): 195  Width (in): $7\frac{11}{1_{16}}$ Depth (mm): 165  Depth (in): $6\frac{1}{1_{2}}$ Ceiling Thickness (mm): $10 / 12.5 / 15 / 25 / 30$ Ceiling Thickness (in): $3/8$ or $1/2$ or $9/16$ or $1$ or $1$ $3/16$ Min. Recessing Depth (mm): $180$ Min. Recessing Depth (in): $7\frac{1}{1_{16}}$ Light Distribution: Direct  Weight (kg): $9.4$ Weight (lbs): $20.68$ Diffuser: PMMA - Opal  Fixture Material: Extruded Aluminum / Steel	PHYSICAL
Length (in): $59\frac{1}{16}$ Width (mm): $195$ Width (in): $7\frac{11}{16}$ Depth (mm): $165$ Depth (in): $6\frac{1}{2}$ Ceiling Thickness (mm): $10 / 12.5 / 15 / 25 / 30$ Ceiling Thickness (in): $3/8$ or $1/2$ or $9/16$ or $1$ or $13/16$ Min. Recessing Depth (mm): $180$ Min. Recessing Depth (in): $7\frac{1}{16}$ Light Distribution: Direct Weight (kg): $9.4$ Weight (lbs): $20.68$ Diffuser: PMMA - Opal Fixture Material: Extruded Aluminum / Steel	Shape: Oval
Width (mm): 195 Width (in): $7^{13}_{16}$ Depth (mm): 165 Depth (in): $6^{13}_{2}$ Ceiling Thickness (mm): $10 / 12.5 / 15 / 25 / 30$ Ceiling Thickness (in): $3/8$ or $1/2$ or $9/16$ or $1$ or $1$ $3/16$ Min. Recessing Depth (mm): $180$ Min. Recessing Depth (in): $7^{13}_{16}$ Light Distribution: Direct Weight (kg): $9.4$ Weight (lbs): $20.68$ Diffuser: PMMA - Opal Fixture Material: Extruded Aluminum / Steel	Length (mm): 1500
Width (in): $7^{11}/_{16}$ Depth (mm): 165 Depth (in): $6^{1/2}/_{2}$ Ceiling Thickness (mm): $10 / 12.5 / 15 / 25 / 30$ Ceiling Thickness (in): $3/8$ or $1/2$ or $9/16$ or $1$ or $1$ $3/16$ Min. Recessing Depth (mm): $180$ Min. Recessing Depth (in): $7^{1/2}/_{16}$ Light Distribution: Direct Weight (kg): $9.4$ Weight (lbs): $20.68$ Diffuser: PMMA - Opal Fixture Material: Extruded Aluminum / Steel	Length (in): 59 ½
Depth (mm): 165  Depth (in): 6 ½  Ceiling Thickness (mm): 10 / 12.5 / 15 / 25 / 30  Ceiling Thickness (in): 3/8 or 1/2 or 9/16 or 1 or 1 3/16  Min. Recessing Depth (mm): 180  Min. Recessing Depth (in): 7 ½  Light Distribution: Direct  Weight (kg): 9.4  Weight (lbs): 20.68  Diffuser: PMMA - Opal  Fixture Material: Extruded Aluminum / Steel	Width (mm): 195
Depth (in): 6 ½  Ceiling Thickness (mm): 10 / 12.5 / 15 / 25 / 30  Ceiling Thickness (in): 3/8 or 1/2 or 9/16 or 1 or 1 3/16  Min. Recessing Depth (mm): 180  Min. Recessing Depth (in): 7 ½  Light Distribution: Direct  Weight (kg): 9.4  Weight (lbs): 20.68  Diffuser: PMMA - Opal  Fixture Material: Extruded Aluminum / Steel	Width (in): 7 <sup>11</sup> / <sub>16</sub>
Ceiling Thickness (mm): 10 / 12.5 / 15 / 25 / 30 Ceiling Thickness (in): 3/8 or 1/2 or 9/16 or 1 or 1 3/16 Min. Recessing Depth (mm): 180 Min. Recessing Depth (in): 7 ½ Eight Distribution: Direct Weight (kg): 9.4 Weight (lbs): 20.68 Diffuser: PMMA - Opal Fixture Material: Extruded Aluminum / Steel	Depth (mm): 165
Ceiling Thickness (in): 3/8 or 1/2 or 9/16 or 1 or 1 3/16  Min. Recessing Depth (mm): 180  Min. Recessing Depth (in): 7 ½  Light Distribution: Direct  Weight (kg): 9.4  Weight (lbs): 20.68  Diffuser: PMMA - Opal  Fixture Material: Extruded Aluminum / Steel	Depth (in): 6 ½
Min. Recessing Depth (mm): 180  Min. Recessing Depth (in): 7 ½,6  Light Distribution: Direct  Weight (kg): 9.4  Weight (lbs): 20.68  Diffuser: PMMA - Opal  Fixture Material: Extruded Aluminum / Steel	Ceiling Thickness (mm): 10 / 12.5 / 15 / 25 / 30
Min. Recessing Depth (in): 7 ½,5 Light Distribution: Direct Weight (kg): 9.4 Weight (lbs): 20.68 Diffuser: PMMA - Opal Fixture Material: Extruded Aluminum / Steel	Ceiling Thickness (in): 3/8 or 1/2 or 9/16 or 1 or 1 3/16
Light Distribution: Direct Weight (kg): 9.4 Weight (lbs): 20.68 Diffuser: PMMA - Opal Fixture Material: Extruded Aluminum / Steel	Min. Recessing Depth (mm): 180
Weight (kg): 9.4 Weight (lbs): 20.68 Diffuser: PMMA - Opal Fixture Material: Extruded Aluminum / Steel	Min. Recessing Depth (in): 7 ½
Weight (lbs): 20.68 Diffuser: PMMA - Opal Fixture Material: Extruded Aluminum / Steel	Light Distribution: Direct
Diffuser: PMMA - Opal Fixture Material: Extruded Aluminum / Steel	Weight (kg): 9.4
Fixture Material: Extruded Aluminum / Steel	Weight (lbs): 20.68
	Diffuser: PMMA - Opal
Cut-out Measurements: 1535mm / 60 7/16" x 230mm / 9 1/16"	Fixture Material: Extruded Aluminum / Steel
, , , , , , , , , , , , , , , , , , , ,	Cut-out Measurements: 1535mm / 60 7/16" x 230mm / 9 1/16"

### **ELECTRICAL**

**Depth Spot Inserts** 

Lamp Type: LED (Zhaga Standard)
Input Wattage (W): 52.5
Total Output Wattage (W): 45
Dimming: Tri-Mode (Non-Dimming and Phase Dimming (120Vac only)
and 0-10V Dimming)
Driver Included: Yes

Upon Request: Unique Sizes Unique Ceiling Thickness Unique Mounting

# Driver Location: Integrated

2	zocaciom megracea	
Drivor	Type: Constant Current	

# Driver Type: Constant Current - Universal

Driver Class: Class 2

Input Voltage (V): 120 - 277

Constant Current (MA): 500

Color Temperature (°K): 3000 / 3500 / 4000

Max. Delivered Lumen (lm): 3890 / 4194 / 4280

CRI: >80 CRI


Lamp Life (hrs): 50000

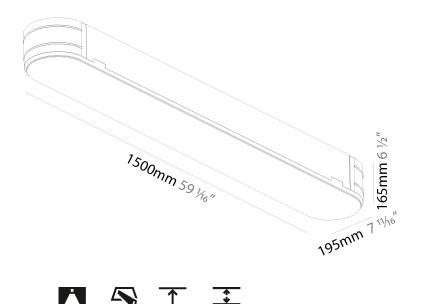
Upon Request: RGB-W Tunable White Special Color Temperature CRI90

# **RATINGS AND CERTIFICATIONS**

Certified By: Certified for North American Standards

TYPE SPECIFIER
SPECIFIER
QUANTITY
DATE









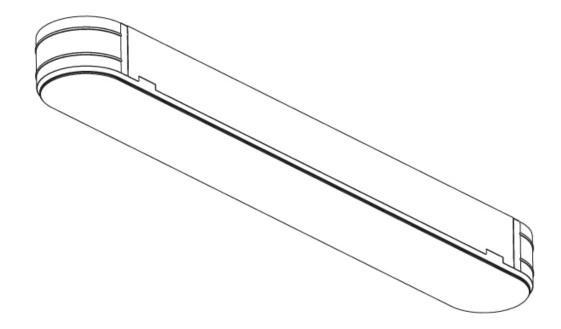






A37520-

PROJECT	
ТҮРЕ	
SPECIFIER	
QUANTITY	
DATE	





# **SMOOTHLINE RECESSED**

A37749	•	-	-	-	
base number	LED	Color	Finishes	Diffuser	

1.To build a product code in our configurator select the specify button on the base model # product page

2. To build a manual product code on this datasheet choose from the options listed below in blue font and add the suffix to the base model #

#### **GENERAL**

Series: Smoothy	
Subseries: Smoothline	
Brand: Prolicht	
Division: Architectural	
Mounting Type: Recessed	
Mounting Location: Ceiling	
Subcategory: Ambient	

Division: Architectural
Mounting Type: Recessed
Mounting Location: Ceiling
Subcategory: Ambient
PHYSICAL
Shape: Oval
Length (mm): 652
Length (in): 25 11/16
Width (mm): 222
Width (in): 8 <sup>3</sup> / <sub>4</sub>
Depth (mm): 150
Depth (in): $5\frac{7}{8}$
Ceiling Thickness (mm): 10 / 12.5 / 15 / 25
Ceiling Thickness (in): 3/8 or 1/2 or 9/16 or 1
Min. Recessing Depth (mm): 160
Min. Recessing Depth (in): 6 5/16
Light Distribution: Direct
Weight (kg): 4.033
Weight (lbs): 8.87
Diffuser: PMMA - Opal or Micro-Prism
Fixture Finish: SSR / BKV / CWI / CRY / HAB / LAG / UFT / ITA / RUA / RUR / MIC / FTG / MYG / TWT / LOD / PUS / FRO / FUP / KIA / POP / BLS / SPG /

MEY / GOH / GUM / CHC / COM / ABZ / JAG

Fixture Material: Extruded Aluminum / Steel

Cut-out Measurements: 635mm / 25" x 205mm / 8 1/16"

#### **ELECTRICAL**

Input	Wattage (W): 21
Total	Output Wattage (W): 18
	ning: Tri-Mode (Non-Dimming and Phase Dimming (120Vac only -10V Dimming)
Driver	r Included: Yes
Driver	r Location: Integrated
Driver	r Type: Constant Current - Universal
Driver	r Class: Class 2
Input	Voltage (V): 120 - 277
Const	ant Current (MA): 500

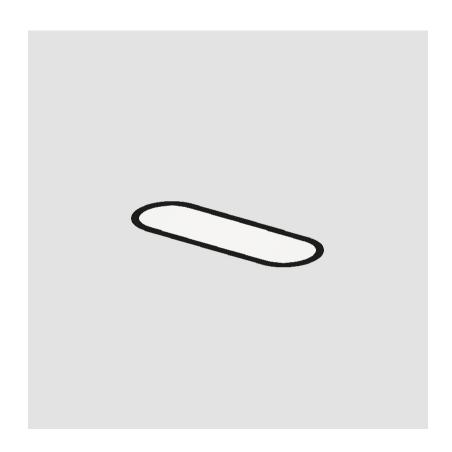
Color Temperature (°K): 3000 / 3500 / 4000 Max. Delivered Lumen (lm): 1430 / 1539 / 1570 CRI: >80 CRI Lamp Life (hrs): 50000

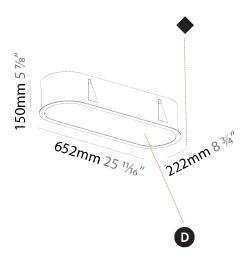
#### OPTICAL

#### **RATINGS AND CERTIFICATIONS**

Certified By: Certified for North American Standards IP rating: IP20

PROJECT		
TYPE		
SPECIFIER		
QUANTITY		
DATE		















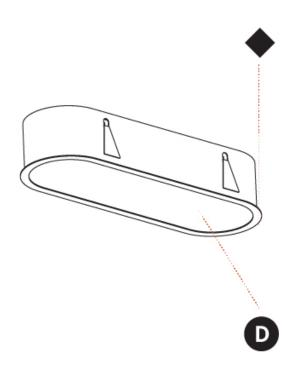




# **SMOOTHLINE RECESSED**

A37749-

PROJECT			
TYPE			
SPECIFIER			
QUANTITY			
DATE			





# **SMOOTHLINE RECESSED**

<b>A2</b>	77	E	C
A.5		3	<b>0</b> -

base number

Temperature (Diamond)

1.To build a product code in our configurator select the specify button on the base model # product page

2. To build a manual product code on this datasheet choose from the options listed below in blue font and add the suffix to the base model #

#### **GENERAL**

Series: Smoothy	
Subseries: Smoothline	
Brand: Prolicht	
Division: Architectural	
Mounting Type: Recessed	
Mounting Location: Ceiling	
Subcategory: Ambient	

Division: Architectural
Mounting Type: Recessed
Mounting Location: Ceiling
Subcategory: Ambient
PHYSICAL
Shape: Oval
Length (mm): 952
Length (in): 37 ½
Width (mm): 222
Width (in): 8 <sup>3</sup> / <sub>4</sub>
Depth (mm): 150
Depth (in): 5 $\frac{7}{8}$
Ceiling Thickness (mm): 10 / 12.5 / 15 / 25
Ceiling Thickness (in): 3/8 or 1/2 or 9/16 or 1
Min. Recessing Depth (mm): 160
Min. Recessing Depth (in): 6 1/16
Light Distribution: Direct
Weight (kg): 5.93
Weight (lbs): 13.05
Diffuser: PMMA - Opal or Micro-Prism
Fixture Finish: SSR / BKV / CWI / CRY / HAB / LAG / UFT / ITA / RUA / RUR

MEY / GOH / GUM / CHC / COM / ABZ / JAG Fixture Material: Extruded Aluminum / Steel

Cut-out Measurements: 935mm / 36 13/16" x 205mm / 8 1/16"

MIC / FTG / MYG / TWT / LOD / PUS / FRO / FUP / KIA / POP / BLS / SPG /

#### ELECTRICAL


Lamp Type: LED (Zhaga Standard) Input Wattage (W): 31.9 Total Output Wattage (W): 27 Dimming: Tri-Mode (Non-Dimming and Phase Dimming (120Vac only) and 0-10V Dimming) Driver Included: Yes Driver Location: Integrated Driver Type: Constant Current - Universal Driver Class: Class 2 Input Voltage (V): 120 - 277 Constant Current (MA): 500


Color Temperature (°K): 3000 / 3500 / 4000 Max. Delivered Lumen (lm): 2140 / 2303 / 2350 CRI: >80 CRI Lamp Life (hrs): 50000

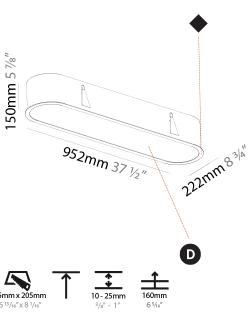
#### OPTICAL

#### RATINGS AND CERTIFICATIONS

Certified By: Certified for North American Standards IP rating: IP20











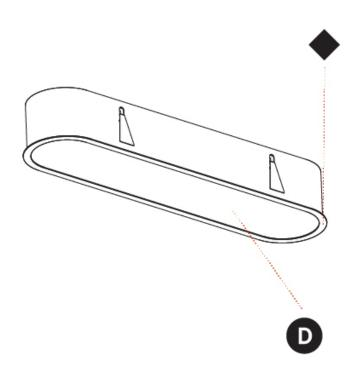




# **SMOOTHLINE RECESSED**

A37756-

ROJECT	
YPE	
PECIFIER	_
QUANTITY	_
ATE	





# **SMOOTHLINE RECESSED**

A37757	-		-	-
base number	LED	Color	Finishes	Diffuser
	Dimming	Temperature	(Diamond)	Ontions

1.To build a product code in our configurator select the specify button on the base model # product page

2. To build a manual product code on this datasheet choose from the options listed below in blue font and add the suffix to the base model #

#### **GENERAL**

Series: Smoothy	
Subseries: Smoothline	
Brand: Prolicht	
Division: Architectural	
Mounting Type: Recessed	
Mounting Location: Ceiling	
Subcategory: Ambient	

Division: Architectural	
Mounting Type: Recessed	
Mounting Location: Ceiling	
Subcategory: Ambient	
PHYSICAL	
Shape: Oval	
Length (mm): 1252	
Length (in): 49 <sup>5</sup> / <sub>16</sub>	
Width (mm): 222	
Width (in): 8 <sup>3</sup> / <sub>4</sub>	
Depth (mm): 150	
Depth (in): 5 1/8	
Ceiling Thickness (mm): 10 / 12.5 / 15 / 25	
Ceiling Thickness (in): 3/8 or 1/2 or 9/16 or 1	
Min. Recessing Depth (mm): 160	
Min. Recessing Depth (in): 6 1/16	
Light Distribution: Direct	
Weight (kg): 7.634	
Weight (lbs): 16.80	
Diffuser: PMMA - Opal or Micro-Prism	
Fixture Finish: SSR / BKV / CWI / CRY / HAB / LAG / UFT / ITA / RUA / MIC / FTG / MYG / TWT / LOD / PUS / FRO / FUP / KIA / POP / BLS / S	,

MEY / GOH / GUM / CHC / COM / ABZ / JAG Fixture Material: Extruded Aluminum / Steel

Cut-out Measurements: 1235mm / 48 5/8" x 205mm / 8 1/16"

#### ELECTRICAL

ELECTRICAL
Lamp Type: LED (Zhaga Standard)
Input Wattage (W): 41.8
Total Output Wattage (W): 36
Dimming: Tri-Mode (Non-Dimming and Phase Dimming (120Vac only) and 0-10V Dimming)
Driver Included: Yes
Driver Location: Integrated
Driver Type: Constant Current - Universal
Driver Class: Class 2
Input Voltage (V): 120 - 277
Constant Current (MA): 500
IED

#### LED


Color Temperature (°K): 3000 / 3500 / 4000	
Max. Delivered Lumen (lm): 2860 / 3077 / 3140	
CRI: >80 CRI	
Lamp Life (hrs): 50000	

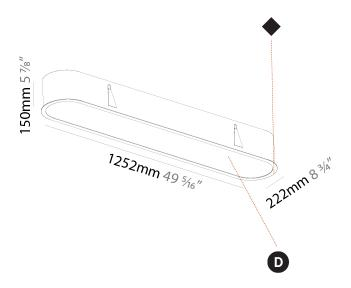
#### OPTICAL

#### **RATINGS AND CERTIFICATIONS**

Certified By: Certified for North American Standards IP rating: IP20

PROJECT			
TYPE			
SPECIFIER			
QUANTITY			
DATE			













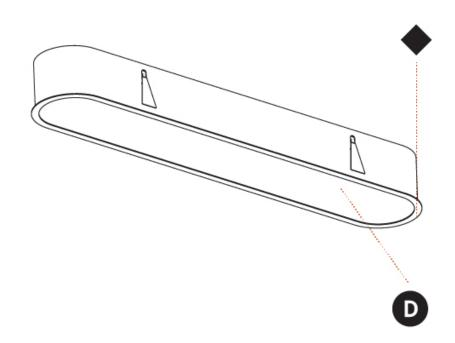






# **SMOOTHLINE RECESSED**

A37757-





# **SMOOTHLINE RECESSED**

A37761	•		_	-	
base number	LED	Color	Finishes	Diffuser	

 ${\it 1. To \ build \ a \ product \ code \ in \ our \ configurator \ select \ the \ specify \ button \ on}}$ the base model # product page

2. To build a manual product code on this datasheet choose from the options listed below in blue font and add the suffix to the base model #

#### **GENERAL**

Series: Smoothy	
Subseries: Smoothline	
Brand: Prolicht	
Division: Architectural	
Mounting Type: Recessed	
Mounting Location: Ceiling	
Subcategory: Ambient	

Division: Architectural
Mounting Type: Recessed
Mounting Location: Ceiling
Subcategory: Ambient
PHYSICAL
Shape: Oval
Length (mm): 1552
Length (in): $61\frac{1}{8}$
Width (mm): 222
Width (in): 8 <sup>3</sup> / <sub>4</sub>
Depth (mm): 150
Depth (in): 5 1/8
Ceiling Thickness (mm): 10 / 12.5 / 15 / 25
Ceiling Thickness (in): 3/8 or 1/2 or 9/16 or 1
Min. Recessing Depth (mm): 160
Min. Recessing Depth (in): 6 5/16
Light Distribution: Direct
Weight (kg): 8.895
Weight (lbs): 19.57
Diffuser: PMMA - Opal or Micro-Prism
Fixture Finish: SSR / BKV / CWI / CRY / HAB / LAG / UFT / ITA / RUA / RUR MIC / FTG / MYG / TWT / LOD / PUS / FRO / FUP / KIA / POP / BLS / SPG /

MEY / GOH / GUM / CHC / COM / ABZ / JAG Fixture Material: Extruded Aluminum / Steel

Cut-out Measurements: 1535mm / 60 7/16" x 205mm / 8 1/16"

#### **ELECTRICAL**

Lamp Type: LED (Zhaga Standard)
Input Wattage (W): 52.8
Total Output Wattage (W): 45
Dimming: Tri-Mode (Non-Dimming and Phase Dimming (120Vac only) and 0-10V Dimming)
Driver Included: Yes
Driver Location: Integrated
Driver Type: Constant Current - Universal
Driver Class: Class 2
Input Voltage (V): 120 - 277
Constant Current (MA): 500

# LED


Color Temperature (°K): 3000 / 3500 / 4000	
Max. Delivered Lumen (lm): 3570 / 3842 / 3920	
CRI: >80 CRI	
Lamp Life (hrs): 50000	

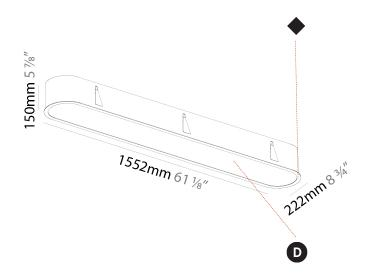
#### OPTICAL

#### **RATINGS AND CERTIFICATIONS**

Certified By: Certified for North American Standards IP rating: IP20

PROJECT			
TYPE			
SPECIFIER			
QUANTITY			
DATE			













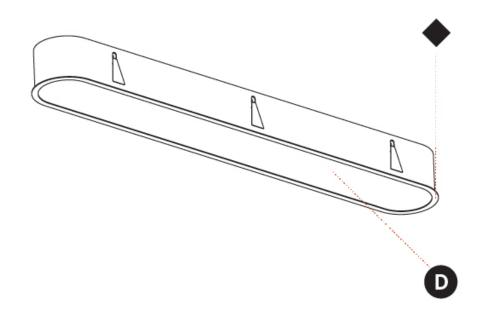






# **SMOOTHLINE RECESSED**

A37761-







# **SMOOTHY**

COLOR FINISH CHART

PROJECT		
TYPE		
SPECIFIER		
QUANTITY		
DATE		

#### **Fixture Finish**



**Digital:** Not all screens are calibrated the same, and therefore, colors will appear differently between screens. **Physical:** When texture is involved, there will be variations in color, character and tone within a product series and between product families.

Gun Metal: No Gun Metal finish is alike. It combines a mixture of transparent and black color particles which ensures a highly individual effect and no luminaire being identical. Champagne Cream, Copper Mine, Ancient Bronze + Jazz Gold: These finishes have slight fading from specific powder coating production. Each luminaire will slightly vary.





# **SMOOTHY**

PROJECT
TYPE
SPECIFIER
QUANTITY
DATE

# **LEGEND**

T T	Var tr		a × n		special LED (upon request) PGP_PGPW_tunable
<u></u>	floor-mounted	Á	pivotable	⊛	special LED (upon request) RGB, RGBW, tunable, gold+, meat+, art+, fashion+
7	wall and ceiling: recessed and surface mounted	S	rotating	0	warm dim / natural dimming LED
$\uparrow$	ceiling-mounted and wall-mounted	Œ	illuminate tilted	0	rechargeable battery powered
$\rightarrow$	wall-mounted	T	color of suspension cable	THESE	fixture with natural vivid LED (upon request)
Y	omni-directional light distribution	<b>←</b> …	length of suspension cable	CRI	color rendering index
	direct light distribution		reflector degree selection	(K)	color temperature
	direct/indirect light distribution	s s	super spot	LM	lumen (luminous flux)
Y	indirect light distribution	*	lens	₩)	efficacy (lumens per watt)
	asymmetric light distribution	8	lens pack	UGR	Unified Glare Rating (UGR) range from 5-40
	aura light distribution	0	shine ring	*	marine grade (AISI 316 stainless steel)
R	round wall or ceiling cut-out	0	integrated shine ring with diffuser	3	walk on
Z)	square wall or ceiling cut-out		free individual colors 01-29	<b>②</b>	drive on
4	the supplied jig specifies the cutout dimensions	Ċ	individual colors: 00 (free of charge), 01-25 (extra charge)	DSC	Dark Sky Compliance
<b>□</b> +,+	minimum distance (meters) lamp - object	<b>•</b>	luminaire part to be colored (F1)	Ġ	Americans with Disabilities Act (less than 4" off the wall located between 27"-84" from floor)
$\hat{\perp}$	recessed depth		luminaire part to be colored (F2)		lamp protected against explosion
1	ceiling thickness in mm		luminaire part to be colored (F3)		blown glass using traditional methods by master glass blower
1	ceiling thickness selection		luminaire part to be colored (F4)	<b>(</b> )	acoustic material
	dimmable DP (phase), DV (0-10V), DD (dali), DS (step-dim)	•	luminaire part to be colored (F5)		protection class I, protection insulation
<u>جه</u>	included or excluded LED driver/transformer/ control gear	•	color of 3-circuit adaptor		protection class II, protection insulation
8	separately switchable	$\odot$	indirect diffuser	. <b>(II</b> )	ETL Certified to UL and CSA Standards
<b>9</b>	sensor	O	direct diffuser	։ (Մ) «s	UL Certified to UL and CSA Standards
	remote control	1	ball-proof (upon request)	<b>(1)</b>	CSA Certified to UL and CSA Standards
9	available upon request	O	accessory	<b>(Z</b> )	Certified for North American Standards

# **IP RATING**

IP20	protected against ingress of solid bodies greater than 12.5mm (finger)
IP33	protected against ingress of solid bodies greater than 2.5mm protected against sprays of water up to 60 degrees from the vertical (rain)
IP40	protected against ingress of solid bodies greater than 1mm (wire) no protection against the ingress of moisture
IP43	protected against ingress of solid bodies greater than 1mm (wire) protected against sprays of water up to 60 degrees from the vertical (rain)
IP44	protected against ingress of solid bodies greater than 1mm (wire) protected against water splashed from all directions
IP54	protected against limited ingress of dust (wet rooms/covered outdoor areas) protected against water splashed from all directions
IP65	protected against ingress of dust protected against jets of water
IP66	protected against ingress of dust protected against powerful jets of water or heavy seas
IP67	protected against ingress of dust protected against immersion of water between 15cm - 1m for 30 minutes
IP68	protected against ingress of dust protected against immersion of water under pressure for long periods

# **IK RATING**

above the surface)

100000	281994000 PA-24598000 DEVENOUS PARTIES O
IK02	protected against 0.2 joules impact (equivalent to 0.25kg mass dropped from 80mm above the surface)
ІКОЗ	protected against 0.35 joules impact (equivalent to 0.25kg mass dropped from 140mm above the surface)
IK04	protected against 0.5 joules impact (equivalent to 0.25kg mass dropped from 200mm above the surface)
IK05	protected against 0.7 joules impact (equivalent to 0.25kg mass dropped from 280mm above the surface)
1K06	protected against 1 joules impact (equivalent to 0.25kg mass dropped from 400mm above the surface)
IK07	protected against 2 joules impact (equivalent to 0.5kg mass dropped from 400mm above the surface)
IK08	protected against 5 joules impact (equivalent to 1.7kg mass dropped from 300mm above the surface)
IK09)	protected against 10 joules impact (equivalent to 5.0kg mass dropped from 200mm above the surface)

protected against 20 joules impact (equivalent to 5.0kg mass dropped from 400mm above the surface)

protected against 0.14 joules impact (equivalent to 0.25kg mass dropped from 56mm