SPILLO 1 ROD RECESSED

_

D46004-

| base number | Color | Finish |
|-------------|-------------|---------|
| | Temperature | Options |

1.To build a product code in our configurator select the specify button on the base model # product page

2. To build a manual product code on this datasheet choose from the options listed below in blue font and add the suffix to the base model #

GENERAL

| Subseries: Spillo 1 RodBrand: IconeDivision: DesignMounting Type: RecessedMounting Location: WallSubcategory: AmbientPHYSICALShape: RectangleWidth (mm): 33Width (in): 1 $\frac{5}{16}$ Height (mm): 226Height (in): 8 $\frac{7}{8}$ Min. Recessing Depth (mm): 30Min. Recessing Depth (in): 1 $\frac{3}{16}$ Light Distribution: AdjustableFixture Finish: WHI / BLK / CHR / BGDFixture Material: BrassELECTRICALLamp Type: LEDTotal Output Wattage (W): 2.64Dimming: 0-10V Dimming |
|--|
| Division: DesignMounting Type: RecessedMounting Location: WallSubcategory: AmbientPHYSICALShape: RectangleWidth (mm): 33Width (in): $1 \frac{5}{1_{16}}$ Height (mm): 226Height (in): $8 \frac{7}{8}$ Min. Recessing Depth (mm): 30Min. Recessing Depth (in): $1 \frac{3}{1_{16}}$ Light Distribution: AdjustableFixture Finish: WHI / BLK / CHR / BGDFixture Material: BrassELECTRICALLamp Type: LEDTotal Output Wattage (W): 2.64 |
| Mounting Type: RecessedMounting Location: WallSubcategory: AmbientPHYSICALShape: RectangleWidth (mm): 33Width (in): $1 \frac{7}{16}$ Height (in): $1 \frac{7}{16}$ Height (in): $3 \frac{7}{8}$ Min. Recessing Depth (mm): 30Min. Recessing Depth (in): $1 \frac{7}{16}$ Light Distribution: AdjustableFixture Finish: WHI / BLK / CHR / BGDFixture Material: BrassELECTRICALLamp Type: LEDTotal Output Wattage (W): 2.64 |
| Mounting Location: WallSubcategory: AmbientPHYSICALShape: RectangleWidth (mm): 33Width (in): $1 \frac{3}{16}$ Height (in): 226 Height (in): $8 \frac{7}{8}$ Min. Recessing Depth (mm): 30Min. Recessing Depth (in): $1 \frac{3}{16}$ Light Distribution: AdjustableFixture Finish: WHI / BLK / CHR / BGDFixture Material: BrassELECTRICALLamp Type: LEDTotal Output Wattage (W): 2.64 |
| Subcategory: Ambient PHYSICAL Shape: Rectangle Width (mm): 33 Width (in): $1 \frac{3}{1_{16}}$ Height (mm): 226 Height (in): $8 \frac{7}{8}$ Min. Recessing Depth (mm): 30 Min. Recessing Depth (in): $1 \frac{3}{1_{16}}$ Light Distribution: Adjustable Fixture Finish: WHI / BLK / CHR / BGD Fixture Material: Brass ELECTRICAL Lamp Type: LED Total Output Wattage (W): 2.64 |
| PHYSICAL Shape: Rectangle Width (mm): 33 Width (in): $1\frac{5}{16}$ Height (mm): 226 Height (in): $8\frac{7}{6}$ Min. Recessing Depth (mm): 30 Min. Recessing Depth (in): $1\frac{3}{16}$ Light Distribution: Adjustable Fixture Finish: WHI / BLK / CHR / BGD Fixture Material: Brass ELECTRICAL Lamp Type: LED Total Output Wattage (W): 2.64 |
| Shape: Rectangle Width (mm): 33 Width (in): $1\frac{5}{T_{16}}$ Height (mm): 226 Height (in): $8\frac{7}{8}$ Min. Recessing Depth (mm): 30 Min. Recessing Depth (in): $1\frac{3}{T_{16}}$ Light Distribution: Adjustable Fixture Finish: WHI / BLK / CHR / BGD Fixture Material: Brass ELECTRICAL Lamp Type: LED Total Output Wattage (W): 2.64 |
| Width (mm): 33Width (mm): 33Width (in): $1 \frac{5}{\chi_{16}}$ Height (mm): 226Height (in): $8 \frac{7}{\kappa}$ Min. Recessing Depth (mm): 30Min. Recessing Depth (in): $1 \frac{3}{\chi_{16}}$ Light Distribution: AdjustableFixture Finish: WHI / BLK / CHR / BGDFixture Material: BrassELECTRICALLamp Type: LEDTotal Output Wattage (W): 2.64 |
| Width (in): $1 \frac{3}{1_{16}}$ Height (in): 226 Height (in): $3 \frac{7}{8}$ Min. Recessing Depth (mn): 30 Min. Recessing Depth (in): $1 \frac{3}{16}$ Light Distribution: AdjustableFixture Finish: WHI / BLK / CHR / BGDFixture Material: BrassELECTRICALLamp Type: LEDTotal Output Wattage (W): 2.64 |
| Height (mm): 226 Height (in): $8 \frac{7}{8}$ Min. Recessing Depth (mm): 30 Min. Recessing Depth (in): $1 \frac{7}{16}$ Light Distribution: Adjustable Fixture Finish: WHI / BLK / CHR / BGD Fixture Material: Brass ELECTRICAL Lamp Type: LED Total Output Wattage (W): 2.64 |
| Height (in): $8 \frac{7}{6}$ Min. Recessing Depth (mm): 30 Min. Recessing Depth (in): $1 \frac{7}{16}$ Light Distribution: Adjustable Fixture Finish: WHI / BLK / CHR / BGD Fixture Material: Brass ELECTRICAL Lamp Type: LED Total Output Wattage (W): 2.64 |
| Min. Recessing Depth (mm): 30 Min. Recessing Depth (in): 1 $\frac{3}{1_{16}}$ Light Distribution: Adjustable Fixture Finish: WHI / BLK / CHR / BGD Fixture Material: Brass ELECTRICAL Lamp Type: LED Total Output Wattage (W): 2.64 |
| Min. Recessing Depth (in): 1 $\frac{3}{1_{16}}$ Light Distribution: Adjustable Fixture Finish: WHI / BLK / CHR / BGD Fixture Material: Brass ELECTRICAL Lamp Type: LED Total Output Wattage (W): 2.64 |
| Light Distribution: Adjustable Fixture Finish: WHI / BLK / CHR / BGD Fixture Material: Brass ELECTRICAL Lamp Type: LED Total Output Wattage (W): 2.64 |
| Fixture Finish: WHI / BLK / CHR / BGD Fixture Material: Brass ELECTRICAL Lamp Type: LED Total Output Wattage (W): 2.64 |
| Fixture Material: Brass ELECTRICAL Lamp Type: LED Total Output Wattage (W): 2.64 |
| ELECTRICAL Lamp Type: LED Total Output Wattage (W): 2.64 |
| Lamp Type: LED Total Output Wattage (W): 2.64 |
| Total Output Wattage (W): 2.64 |
| |
| Dimming: 0-10V Dimming |
| |
| Driver Included: No |
| Driver Location: Remote |
| Driver Type: Constant Voltage - 120 / 277Vac |
| Driver Class: Class 2 |
| |

Output Voltage (V): 12

| Upon Request: (Not included, see components) 0-10Vdc dimming / |
|--|
| 277Vac |
| |

LED

| Color Temperature (°K): 2700 / 3000 | |
|-------------------------------------|--|
| Nominal Lumen (lm): 220 | |
| CRI: >90 CRI | |
| Lamp Life (hrs): 50000 | |

OPTICAL

Adjustability: Tilt 120°

| RATINGS AND CERTIFICATIONS |
|--|
| Certified By: Certified for North American Standards |
| |

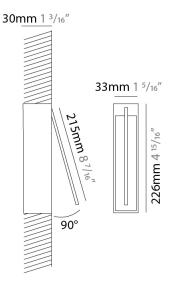
IP rating: IP20

PROJECT

QUANTITY DATE

TYPE SPECIFIER



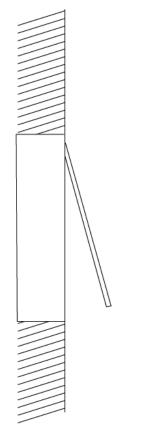


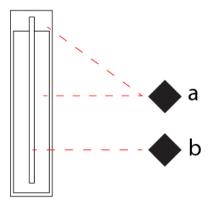
D

SPILLO 1 ROD RECESSED

D46004-

| PROJECT | | | |
|-----------|--|--|--|
| TYPE | | | |
| SPECIFIER | | | |
| QUANTITY | | | |
| DATE | | | |
| | | | |





Zaneen Group Inc. © 2024, T 1800-388-3382, F 416-247-9319, www.zaneen.com

ZANEEN_®

SPILLO 1 ROD RECESSED

_

D46012-

| base number | Color | Finish |
|-------------|-------------|---------|
| | Temperature | Options |

1. To build a product code in our configurator select the specify button on the base model # product page

2. To build a manual product code on this datasheet choose from the options listed below in blue font and add the suffix to the base model #

GENERAL

| Series: Spillo |
|---|
| Subseries: Spillo 1 Rod |
| Brand: Icone |
| Division: Design |
| Mounting Type: Recessed |
| Mounting Location: Wall |
| Subcategory: Ambient |
| PHYSICAL |
| Shape: Rectangle |
| Width (mm): 50 |
| Width (in): 1 ¹⁵ / ₁₆ |
| Height (mm): 200 |
| Height (in): $7\frac{7}{8}$ |
| Light Distribution: Adjustable |
| Fixture Finish: WHI / BLK / CHR / BGD |
| Fixture Material: Brass |
| |

ELECTRICAL

| Lamp Type: LED |
|--|
| Total Output Wattage (W): 2.64 |
| Dimming: 0-10V Dimming |
| Driver Included: No |
| Driver Location: Remote |
| Driver Type: Constant Voltage - 120 / 277Vac |
| Driver Class: Class 2 |
| Input Voltage (V): 120 - 277 |
| Output Voltage (V): 12 |
| Upon Request: (Not included, see components) 0-10Vdc dimming / |
| 277Vac |
| LED |

Color Temperature (°K): 2700 / 3000

| Nominal Lumen (lm): 220 | |
|-------------------------|--|
| CRI: >90 CRI | |
| Lamp Life (hrs): 50000 | |
| ODTICAL | |

OPTICAL

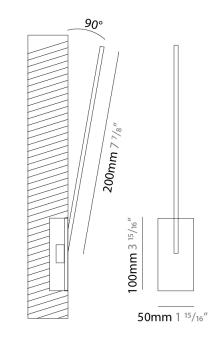
Adjustability: Tilt 120°

RATINGS AND CERTIFICATIONS

| Certified By: Certified for North American Standards | |
|--|--|
| IP rating: IP20 | |

| DATE | | | |
|-----------|--|--|--|
| QUANTITY | | | |
| SPECIFIER | | | |
| TYPE | | | |
| PROJECT | | | |





Zaneen Group Inc. © 2024, T 1800-388-3382, F 416-247-9319, www.zaneen.com

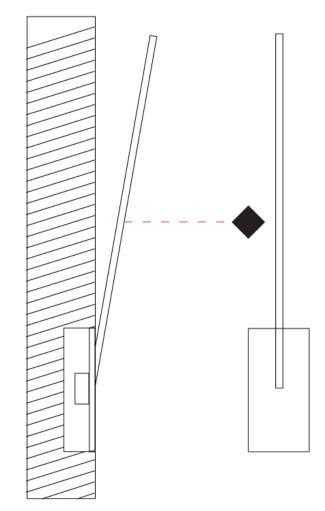
Available for International specifications by adding 'INT' at the end of the existing Model #. For assistance on 'custom' specifications, contact zteam@zaneen.com.

In a constant effort to supply the best product, we reserve the right to change specifications or materials without notice. The most recent specification sheets are found at zaneen.com

SPILLO 1 ROD RECESSED

D46012-

| PROJECT | | | |
|-----------|--|--|--|
| TYPE | | | |
| SPECIFIER | | | |
| QUANTITY | | | |
| DATE | | | |
| | | | |



Zaneen Group Inc. © 2024, T 1800-388-3382, F 416-247-9319, www.zaneen.com

Available for International specifications by adding 'INT' at the end of the existing Model #. For assistance on 'custom' specifications, contact zteam@zaneen.com.

ZANEEN_®

SPILLO 1 ROD RECESSED

-

D46020-

| base number | Color | Finish |
|-------------|-------------|---------|
| | Temperature | Options |

1. To build a product code in our configurator select the specify button on the base model # product page

2. To build a manual product code on this datasheet choose from the options listed below in blue font and add the suffix to the base model #

GENERAL

| Series: Spillo |
|---|
| Subseries: Spillo 1 Rod |
| Brand: Icone |
| Division: Design |
| Mounting Type: Recessed |
| Mounting Location: Wall |
| Subcategory: Ambient |
| PHYSICAL |
| Shape: Rectangle |
| Width (mm): 50 |
| Width (in): 1 ¹⁵ / ₁₆ |
| Height (mm): 200 |
| Height (in): 7 $\frac{7}{8}$ |
| Light Distribution: Adjustable |
| Fixture Finish: WHI / BLK / CHR / BGD |
| Fixture Material: Brass |
| |

ELECTRICAL

| Lamp Type: LED |
|--|
| Total Output Wattage (W): 2.64 |
| Dimming: 0-10V Dimming |
| Driver Included: No |
| Driver Location: Remote |
| Driver Type: Constant Voltage - 120 / 277Vac |
| Driver Class: Class 2 |
| Input Voltage (V): 120 - 277 |
| Output Voltage (V): 12 |
| Upon Request: (Not included, see components) 0-10Vdc dimming / |
| 277Vac |
| LED |

Color Temperature (°K): 2700 / 3000

| Lamp Life (hrs): 50000 | |
|-------------------------|--|
| CRI: >90 CRI | |
| Nominal Lumen (lm): 220 | |

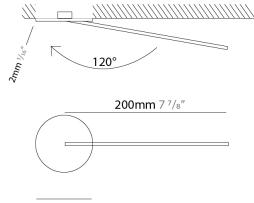
Adjustability: Tilt 120°

RATINGS AND CERTIFICATIONS

| Certified By: Certified for North American Standards | |
|--|--|
| IP rating: IP20 | |

| DATE | | | |
|-----------|--|--|--|
| QUANTITY | | | |
| SPECIFIER | | | |
| TYPE | | | |
| PROJECT | | | |





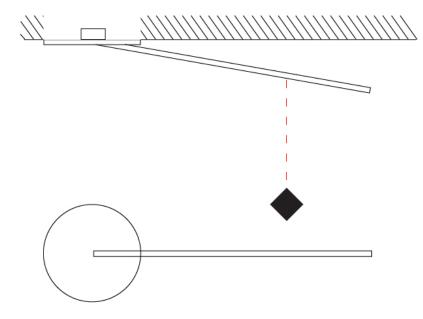
80mm 3 1/8"

Available for International specifications by adding 'INT' at the end of the existing Model #. For assistance on 'custom' specifications, contact zteam@zaneen.com.

SPILLO 1 ROD RECESSED

D46020-

| PROJECT | |
|-----------|--|
| ТҮРЕ | |
| SPECIFIER | |
| QUANTITY | |
| DATE | |



Zaneen Group Inc. © 2024, T 1800-388-3382, F 416-247-9319, www.zaneen.com



SPILLO

| PROJECT | |
|-----------|--|
| ТҮРЕ | |
| SPECIFIER | |
| QUANTITY | |
| DATE | |
| | |

Fixture Finish

White - WHI







Digital: Not all screens are calibrated the same, and therefore, colors will appear differently between screens. Physical: When texture is involved, there will be variations in color, character and tone within a product series and between product families.

Zaneen Group Inc. © 2024, T 1800-388-3382, F 416-247-9319, www.zaneen.com

SPILLO

PROJECT

TYPE

SPECIFIER

QUANTITY DATE

LEGEND

| _↓_ | floor-mounted | ¥ | pivotable | \circledast | special LED (upon request) RGB, RGBW, tunable, gold+, meat+, art+, fashion+ |
|-------------------------|--|---------|--|---------------|--|
| 7 | wall and ceiling: recessed and surface mounted | U | rotating | 0 | warm dim / natural dimming LED |
| \uparrow | ceiling-mounted and wall-mounted | Œ | illuminate tilted | Ø | rechargeable battery powered |
| \rightarrow | wall-mounted | T | color of suspension cable | 1111 1140 | fixture with natural vivid LED (upon request) |
| Y | omni-directional light distribution | + | length of suspension cable | CRI | color rendering index |
| À | direct light distribution | \Box | reflector degree selection | °К | color temperature |
| X | direct/indirect light distribution | s s | super spot | LM | lumen (luminous flux) |
| $\overline{\mathbf{Y}}$ | indirect light distribution | * | lens | ₩. | efficacy (lumens per watt) |
| | asymmetric light distribution | Ð | lens pack | UGR | Unified Glare Rating (UGR) range from 5-40 |
| | aura light distribution | 0 | shine ring | 318 | marine grade (AISI 316 stainless steel) |
| R | round wall or ceiling cut-out | \odot | integrated shine ring with diffuser | ٢ | walk on |
| 5 | square wall or ceiling cut-out | Ċ | free individual colors 01-29 | ۲ | drive on |
| d d | the supplied jig specifies the cutout dimensions | Ċ | individual colors: 00 (free of charge), 01-25 (extra charge) | BSC | Dark Sky Compliance |
| (++) | minimum distance (meters) lamp - object | ۲ | luminaire part to be colored (F1) | Ġ | Americans with Disabilities Act (less than 4" off the wall located between 27"-84" from floor) |
| £ | recessed depth | | luminaire part to be colored (F2) | | lamp protected against explosion |
| [↓ | ceiling thickness in mm | | luminaire part to be colored (F3) | | blown glass using traditional methods by master glass blower |
| | ceiling thickness selection | | luminaire part to be colored (F4) | (ه) | |
| | dimmable DP (phase), DV (0-10V), DD (dali), DS (step-dim) | ۲ | luminaire part to be colored (F5) | | protection class I, protection insulation |
| 6 | included or excluded LED driver/transformer/ control gear | • | color of 3-circuit adaptor | | protection class II, protection insulation |
| У | separately switchable | \odot | indirect diffuser | | ETL Certified to UL and CSA Standards |
| シリ | sensor | D | direct diffuser | c (UL) us | UL Certified to UL and CSA Standards |
| () [®] | remote control | \odot | ball-proof (upon request) | <u>ج</u> | CSA Certified to UL and CSA Standards |
| 2 | available upon request | U | accessory | \mathbb{Z} | Certified for North American Standards |

IP RATING

| IP20 | protected against ingress of solid bodies greater than 12.5mm (finger) |
|------|--|
| IP33 | protected against ingress of solid bodies greater than 2.5mm protected against sprays of water up to 60 degrees from the vertical (rain) |
| IP40 | protected against ingress of solid bodies greater than 1mm (wire) no protection against the ingress of moisture |
| IP43 | protected against ingress of solid bodies greater than 1mm (wire) protected against sprays of water up to 60 degrees from the vertical (rain) |
| IP44 | protected against ingress of solid bodies greater than 1mm (wire) protected against water splashed from all directions |
| IP54 | protected against limited ingress of dust (wet rooms/covered outdoor areas) protected against water splashed from all directions |
| IP65 | protected against ingress of dust protected against jets of water |
| IP66 | protected against ingress of dust protected against powerful jets of water or heavy seas |
| IP67 | protected against ingress of dust protected against immersion of water between 15cm - 1m for 30 minutes |
| IP68 | protected against ingress of dust protected against immersion of water under pressure for long periods |

IK RATING

| КО1 | protected against 0.14 joules impact (equivalent to 0.25kg mass dropped from 56mm above the surface) |
|------|---|
| IK02 | protected against 0.2 joules impact (equivalent to 0.25kg mass dropped from 80mm above the surface) |
| КОЗ | protected against 0.35 joules impact (equivalent to 0.25kg mass dropped from 140mm above the surface) |
| IK04 | protected against 0.5 joules impact (equivalent to 0.25kg mass dropped from 200mm above the surface) |
| КО5 | protected against 0.7 joules impact (equivalent to 0.25kg mass dropped from 280mm above the surface) |
| КОб | protected against 1 joules impact (equivalent to 0.25kg mass dropped from 400mm above the surface) |
| IK07 | protected against 2 joules impact (equivalent to 0.5kg mass dropped from 400mm above the surface) |
| КОВ | protected against 5 joules impact (equivalent to 1.7kg mass dropped from 300mm above the surface) |
| IK09 | protected against 10 joules impact (equivalent to 5.0kg mass dropped from 200mm above the surface) |
| IK10 | protected against 20 joules impact (equivalent to 5.0kg mass dropped from 400mm above the surface) |